

Updated:

9/21/15 @ 12:30pm

Added Communications for Items:

Item 1 - Special Use Permit for Rock Chalk Drive, 6100 Rock Chalk Dr Items 2A & 2B - Preliminary Dev Plan & Final Plat for Morgan Addition, 800 Monterey Way Item 4 - Preliminary Plat for Dream Haven, 2910 Peterson Rd Added Draft August 24, 2015 Planning Commission Minutes

9/15/15 @ 5:00pm

The Draft August 24, 2015 Planning Commission Minutes will be added when available.

LAWRENCE-DOUGLAS COUNTY METROPOLITAN PLANNING COMMISSION CITY HALL, 6 EAST 6TH STREET, CITY COMMISSION MEETING ROOM AGENDA FOR PUBLIC & NON-PUBLIC HEARING ITEMS SEPTEMBER 21 & 23, 2015 6:30PM - 10:30PM

GENERAL BUSINESS:

PLANNING COMMISSION MINUTES

Receive and amend or approve the minutes from the Planning Commission meeting of August 24, 2015.

COMMITTEE REPORTS

Receive reports from any committees that met over the past month.

COMMUNICATIONS

- a) Receive written communications from the public.
- b) Receive written communications from staff, Planning Commissioners, or other commissioners.
- c) Receive written action of any waiver requests/determinations made by the City Engineer.
- d) Disclosure of ex parte communications.
- e) Declaration of abstentions from specific agenda items by commissioners.

AGENDA ITEMS MAY BE TAKEN OUT OF ORDER AT THE COMMISSION'S DISCRETION

REGULAR AGENDA (SEPTEMBER 21, 2015) MEETING PUBLIC HEARING ITEMS:

ITEM NO. 1 SPECIAL USE PERMIT FOR ROCK CHALK PARK; 6100 ROCK CHALK DR (MKM)

SUP-15-00334: Consider a Special Use Permit for an *Active Recreation* use, an indoor/outdoor KU Tennis Facility, at Rock Chalk Park, located at 6100 Rock Chalk Drive (associated with 100 Rock Chalk Lane). Submitted by Paul Werner Architects, for RCP LLC (City of Lawrence equitable owner, IRB), property owner of record.

ITEM NO. 2A PRELIMINARY DEVELOPMENT PLAN FOR 6th & MONTEREY WAY PCD MORGAN ADDITION; 800 MONTEREY WAY (MKM)

PDP-15-00378: Consider a revised Preliminary Development Plan for a multi-use development consisting of multi-dwelling structures, a detached dwelling, and construction sales and services and associated variance from building setback requirement. 6th & Monterey Way PCD Morgan Addition, located on approximately 2.5 acres at 800 Monterey Way. Submitted by Allen Belot Architect, for Robert J. and Beverly G. Morgan, property owners of record.

NON-PUBLIC HEARING ITEMS:

ITEM NO. 2B FINAL PLAT FOR MORGAN ADDITION; 800 MONTEREY WAY (MKM)

PF-15-00380: Consider a Final Plat for Morgan Addition, a 2 lot subdivision on approximately 2.5 acres located at 800 Monterey Way. Submitted by Landplan Engineering, for Robert J. and Beverly G. Morgan, property owners of record.

ITEM NO. 3 FINAL DEVELOPMENT PLAN FOR BAUER FARM CREDIT UNION; 4851 BAUER FARM DR (SLD)

FDP-15-00373: Consider a Final Development Plan for Bauer Farm Credit Union, located at 4851 Bauer Farm Dr. Submitted by Landplan Engineering, for Free State Holdings, Inc., property owner of record.

ITEM NO. 4 PRELIMINARY PLAT FOR DREAM HAVEN; 2910 PETERSON RD (MKM)

PP-15-00067: Consider a Preliminary Plat for Dream Haven, a 7 lot residential subdivision containing approximately 9.3 acres, located at 2910 Peterson Road and adjacent parcels, and associated variances from the lot design and right-of-way width requirements in Section 20-810 of the Subdivision Regulations. Submitted by Treanor Architects, for David A. and Anne K. Gnojek and Dream Haven II LLC, property owners of record.

RESUME PUBLIC HEARING:

ITEM NO. 5 ISSUE ACTION REPORT FROM H2020/COMP PLAN UPDATE STEERING COMMITTEE (JSC)

Consider accepting the Issue Action Report from the Horizon 2020/Comprehensive Plan Update Steering Committee to provide the base for completing a new comprehensive plan. Adopt PC Resolution PCR-15-00414, and initiate Comprehensive Plan Amendment to make changes per Issue Action Report's direction if appropriate.

MISCELLANEOUS NEW OR OLD BUSINESS

Consideration of any other business to come before the Commission.

MISC NO. 1 PC INVOLVEMENT WITH OTHER POLICY BOARDS

Discussion about Planning Commission involvement with other policy boards.

ADJOURN

CALENDAR

Augu	ıst			2015			
Sun	Mon	Tue	Wed	Thu	Fri	Sat	
						1	
2	3	4	5	6	7	8	

Sept	ember					
Sun	Mon	Tue	Wed	Thu	Fri	Sat
		1	2	3	4	5
6	7	8	9	10	11	12

Octo	October 2015)15
Sun	Mon	Tue	Wed	Thu	Fri	Sat
				1	2	3
4	5	6	7	8	9	10

PCCM Meeting: (Generally 2nd Wednesday of each month, 7:30am-9:00am)

Sign up to receive the Planning Commission agenda or weekly Planning Submittals via email: http://www.lawrenceks.org/subscriptions

2015 LAWRENCE-DOUGLAS COUNTY METROPOLITAN PLANNING COMMISSION MID-MONTH & REGULAR MEETING DATES

Mid-Month Meetings, Wednesdays 7:30 – 9:00 AM (*Friday Meeting)	Mid-Mont	h Topics	Mee 6:30	Commission Stings D PM, & Wed
Jan 14	Work Plan & To	ppics for 2015	Jan 26	Jan 28
Feb 11	Entrepreneur Ind	cubator Spaces	Feb 23	Feb 25
Mar 11	Legal Review – Open Meetings & Communication Issues		Mar 23	Mar 25
Apr 8	Article 9 - Parkin	Article 9 - Parking Amendments		
May 6	Article 9 – Parking Amendments	APA Conference Updates	May 18	May 20
Jun 10	Discussion of Future Land Uses at Iowa Street/K-10 interchange	Health Impact Assessments - Charlie Bryan, LDCHD		Jun 24
Jul 8	Article 9 - Parking Amendments		Jul 20	Jul 22
Aug 12*	CANCE	CANCELLED		Aug 26
Sep 9	Sustainability -	Sep 21	Sep 23	
Oct 9**	PC Orientation -	Oct 19	Oct 21	
Nov 4	Cultural Plan – Porter Arneill			Nov 18
Dec 2	TB	Dec 14	Dec 16	

Suggested topics for future meetings:

How City/County Depts interact on planning issues
Stormwater Stds Update – Stream Setbacks
Overview of different Advisory Groups – potential overlap on planning issues
Joint meeting with other Cities' Planning Commissions
Joint meeting with other Cities and Townships – UGA potential revisions
New County Zoning Codes
Tour City/County Facilities
Water Resources

Communication Towers – Stealth Design, # of co-locations, notice area WiFi Connectivity & Infrastructure Planning
Oread Overlay Districts & Design Guidelines
Comprehensive Plan – Goals & Policies
Sustainability
Affordable Housing
Retail Market Impacts
Cultural Plan/gh Street Corridor
Case Studies

Meeting Locations

The Planning Commission meetings are held in the City Commission meeting room on the 1^{st} floor of City Hall, 6^{th} & Massachusetts Streets, unless otherwise noticed.

Planning & Development Services | Lawrence-Douglas County Planning Division | 785-832-3150 | www.lawrenceks.org/pds

	2015 PLA	NNING	COMMI	SSION /	TTENDA	ANCE			
	Jan 26 2015	Feb 23 2015	March 23 2015	April 20 2015	May 18 2015	June 22 2015	July 22 2015	Aug 24 2015	Sept 21 2015
Britton	Yes	Yes	Yes	Yes	Yes	Yes	Yes	Yes	
Butler				Yes	No	Yes	Yes	Yes	
Culver	Yes	No	Yes	Yes	Yes	No	Yes	Yes	
Denney	Yes	Yes	Yes	Yes	Yes	Yes	No	Yes	
Graham	Yes	Yes	Yes	No	Yes	Yes	No	No	
Josserand	Yes	Yes	Yes	Yes	Yes	No		Yes	
Kelly	Yes	Yes	No	Yes	Yes	Yes	Yes	Yes	
Liese	Yes	Yes	Yes	Yes	Yes	No	Yes	Yes	
Sands							Yes	Yes	
Struckhoff	Yes	Yes	Yes	Yes	Yes	Yes	Yes	Yes	
von Achen	Yes	Yes	Yes	Yes	Yes	Yes	Yes	Yes	
	201	15 MID-N	MONTH	ATTEN	DANCE				
	Jan 14 2015	Feb 11 2015	March 11 2015	April 8 2015	May 6 2015	June 10 2015	July 8 2015	Aug Cancelled	Sept 9 2015
Britton	Yes	Yes	No	Yes	Yes	Yes	Yes		Yes
Butler					No	Yes	No		No
Culver	Yes	Yes	Yes	Yes	Yes				Yes
Denney	Yes	Yes	Yes	Yes	Yes	Yes	Yes		Yes
Graham	No	No	No	Yes	Yes	No	No		No
Josserand	No	No	Yes	No	Yes				
Kelly	Yes	No	Yes	Yes	Yes	Yes	Yes		Yes
Liese	Yes	Yes	No	No	Yes	Yes	No		Yes
Sands									Yes
Struckhoff	Yes	Yes	Yes	No	Yes	Yes	Yes		Yes
von Achen	Yes	Yes	Yes	Yes	Yes	Yes	Yes		Yes



PLANNING COMMISSION MEETING August 24, 2015 Meeting Minutes

August 24, 2015 - 6:30 p.m.

Commissioners present: Butler, Britton, Culver, Denney, Kelly, Liese, Sands, Struckhoff, von Achen

Staff present: McCullough, Stogsdill, Crick, Day, Larkin, A. Miller, Pepper, Ewert

PLANNING COMMISSION MINUTES

Receive and amend or approve the minutes from the Planning Commission meeting of July 22, 2015.

Motioned by Commissioner Kelly, seconded by Commissioner Sands, to approve the July 22, 2015 Planning Commission minutes.

Motion carried 6-0-2, with Commissioners Denney & Liese abstaining.

COMMITTEE REPORTS

Receive reports from any committees that met over the past month.

Commissioner Britton said the Horizon 2020 committee had not met since the last meeting.

Commissioner Denney said the Metropolitan Planning Organization (MPO) met last week and approved the Transportation Improvement Program (TIP) amendment for budgeting.

EX PARTE / ABSTENTIONS / DEFERRAL REQUEST

Ex parte:

Commissioner Britton said he had a brief phone conversation with Mr. Pat Watkins related to the Southpoint item.

Commissioner Struckhoff said he received an email from Mr. Patrick Watkins and Mr. Doug Brown. He said he also received a phone call from Mr. Steve Schwada regarding Southpoint.

Commissioner Culver said he met with Mr. Pat and Dan Watkins regarding Southpoint. He said he also had a discussion with Mr. Steve Schwada.

Commissioner Kelly said he spoke with Ms. Allison Vance Moore regarding Southpoint.

Commissioner Sands said he spoke with Ms. Helen Myers regarding Southpoint.

No abstentions.

ITEM NO. 1 COMPREHENSIVE PLAN AMENDMENT TO HORIZON 2020 CHAPTERS 6 & 14 (JSC)

CPA-15-00335: Consider a Comprehensive Plan Amendment to *Horizon 2020* Chapter 6 to change the designation from Auto-Related Commercial to Regional Commercial, and Chapter 14 (*Revised Southern Development Plan*) to revise the future land use designations from medium-density residential, traditional neighborhood design, open space, and auto-related commercial uses to commercial use at the southeast corner of the intersection of South Lawrence Trafficway and US-59. Submitted by Landplan Engineering, P.A. for Armstrong Management L.C. and Grisham Management L.C., owners of record.

ITEM NO. 2A RS10 TO CR; 63.89 ACRES; SE CORNER SLT & US-59 (JSC)

Z-15-00327: Consider a request to rezone approximately 63.89 acres from RS10 (Single-Dwelling Residential) District to CR (Regional Commercial) District, located at the southeast corner of the South Lawrence Trafficway and US-59. Submitted by Landplan Engineering P.A., on behalf of Armstrong Management L.C. and Grisham Management L.C., property owners of record.

ITEM NO. 2B RS10 TO OS; 2.61 ACRES; SE CORNER SLT & US-59 (JSC)

Z-15-00328: Consider a request to rezone approximately 2.61 acres from RS10 (Single-Dwelling Residential) District to OS (Open Space) District, located at the southeast corner of the South Lawrence Trafficway and US-59. Submitted by Landplan Engineering P.A. on behalf of Armstrong Management L.C. and Grisham Management L.C., property owners of record.

STAFF PRESENTATION

Mr. Jeff Crick presented items 1, 2A, and 2B together.

APPLICANT PRESENTATION

Mr. Chris Challis, Collett, said the new proposal tried to address comments from last time. He said the project was scaled down and within city limits. He said the completion of the South Lawrence Trafficway was a significant public investment. He said the property was easily accessible. He said the development was an aesthetically pleasing gateway to Lawrence. He said they wanted to capture sales tax that was being spent in other cities.

Mr. Korb Maxwell, Polsinelli Law Firm, went over the golden factors and why the project met each of them. He stated the character of the neighborhood was retail and commercial. He said the property had zero suitability for its current zoning of residential. He said if the current restriction of single family residential was removed it would have a positive impact to nearby land owners. He stated commercial retail was a better use for wetlands than heavy auto related commercial. He said the property was never meant to be single-family residential. He said the project met and exceeded all eight golden factors.

PUBLIC HEARING

<u>Ms. Bonnie Johnson</u> said there was already a plan in place for the area and that they should stick with the plan for that area. She wanted to protect her property value and the area she lived in. She asked Planning Commission to vote no to the development.

Mr. Stan Rasmussen endorsed development at this location. He stated the planning of the South Lawrence Trafficway & Iowa intersection foresaw this type of development going there. He said it was a major intersection and they needed high quality revenue generating opportunities there. He said he could not envision apartments or homes at this location because it was too high traffic and too commercial. He said this was the second time the proposal was recommended by staff. He encouraged Planning Commission to support the project.

Mr. Brad Finkeldei said he was on the committee and Planning Commission that passed the Southern Development Plan and they looked at this area. He said they looked across the city for auto related centers to add more car dealerships because at that time there weren't many car dealerships. He said they put into the plan auto related commercial because at the time they could envision another auto dealership. He said what had changed since then was the auto dealerships started growing in place by remodeling and expanding. He said the area needed for auto related was not necessary now. He stated the plan says they should encourage commercial and auto related uses geared toward traffic from K-10 Hwy, which sounded like a truck stop to pull people off the highway. He felt this should be a gateway to Lawrence and they do not want an auto related use or truck stop there.

Mr. Trevor Marrongelli inquired about right-of-way. He felt there should be an accurate plan before approving the rezoning. He wondered who would pay to run infrastructure to the site. He felt the guidelines of Horizon 2020 should be followed.

Ms. Mary Jo Shaney, attorney on behalf of K-10/40 Development LLC, opposed the project. She said they were being asked to change fundamental long range plans in Horizon 2020 and doing so in breakneck speed. She felt amending the Comprehensive Plan was premature. She said the project would change the character of the location forever to heavy commercial uses that were not envisioned by the long range policies. She said the project would dictate what long range planning goals were supposed to be. She said K-10 Hwy was a barrier to these types of uses.

Mr. Jim Bowers, White Goss Law Firm, on behalf of Tanglewood LLC and Hanover Place LLC, said the right-of-way owned by KDOT property was included in the application. He said unless the right-of-way property became property of the applicant the development could not be built. He felt rezoning was premature until Horizon 2020 issues were dealt with first.

<u>Mr. Kirk McClure</u> said the timing of the development was important. He felt this project was bad for the community. He said sales taxes were paid by consumers, not the vendor. He said there would only be a slight bump in property taxes. He said regarding the pull factor the market study was flawed. He said jobs were dependent on spending.

<u>Mr. Michael Almon</u> opposed the Comprehensive Plan Amendment and rezoning. He felt it should be zoned to Open Space. He said this was in the wrong place for land planning reasons in the Comprehensive Plan. He said K-10 Hwy provided a physical barrier. He felt this item should not be at Planning Commission until a nodal plan was done for the area.

<u>Ms. Candice Davis</u>, Lawrence Association of Neighborhoods, opposed the project. She did not feel the plan should be changed for an individual investor. She felt it would negatively impact existing commercial on the Iowa Street corridor. She said infrastructure costs should not be at the City's expense.

Mr. Gary Rexroad said they should try and find a way to help an investor that wanted to come to Lawrence. He felt most of the questions brought up tonight were issues that should be addressed by City Commission and that Planning Commission should only address land use. He felt this intersection of highways was the perfect location for this development. He said the community would benefit from a really good retail development. He stated Horizon 2020 had been amended multiple times, including for the benefit of Mercato. He supported the Southpoint project.

Ms. Ruby Armstrong owned the tract of land that was being sold and she approved the sale.

APPLICANT CLOSING COMMENT

Mr. Maxwell said the reason he went through the golden factors was because this was governed by statute and regulations. He felt that some of the opposition was using the CPA request to block the rezoning for protectionist reasons. He said the existing plan already says heavy commercial. He said this was the 50th master plan amendment that had come before Planning Commission, and interestingly enough the 48th request was Mercato. He said there had been multiple conversations with KDOT regarding the right-of-way process and it would be improved because they were going to swap right-of-way.

COMMISSION DISCUSSION

Commissioner von Achen said she forgot to mention at the beginning of the meeting that she received a call from Ms. Marilyn Bittenbender, Colliers International. She asked staff to discuss the property to the east between Baker Wetlands and the proposed development site.

Mr. McCullough said it was currently designated for residential purposes.

Commissioner von Achen inquired about the advantage and/or disadvantage of Planned Development Overlay.

Mr. McCullough said a Planned Development Overlay was used in the context of the surroundings. He said staff encouraged the applicant to use the PD Overlay to understand more about the project. He said it was mostly used by applicants because it provided certain variances to development and could bring in commercial uses to residential projects. He said mostly PD Overlays benefit the developer.

Commissioner von Achen inquired about the greenspace on the south end of this. She asked if it was going to be 2 acres or 6 acres of Open Space.

Mr. McCullough said at one point the Open Space zoning was closer to 2.61 acres and it was changed to 6 acres. He said the Open Space would be passive recreation, such as trails.

Commissioner von Achen inquired about access to the property.

Mr. McCullough said the staff and the developer had preliminary discussions with KDOT about access. He said the discussions involved taking the outer frontage road down to the middle of the property. He said an issue KDOT was mindful of was the access point distance from the new ramps to K-10.

Commissioner Britton said Mr. Almon mentioned the nodal plan requirements.

Mr. McCullough said the revised Southern Development Plan stood as the sector plan for the property.

Commissioner Culver said regarding the right-of-way in the rezoning application it looked like the proposed CR zoning was for the SLT land.

Mr. McCullough said in the Code zoning districts go to the center line of right-of-way.

Commissioner Culver asked if KDOT needed to be involved in the rezoning process with property they own.

Mr. McCullough said not necessarily. He said the Development Code makes that a matter of fact that when rezoning property.

Commissioner Sands inquired about Open Space in the floodplain and mitigation factors of 50% or greater

Mr. McCullough said the Open Space zoning actually protects it more than floodplain regulations would. He said staff works with the applicant to get amount of Open Space as large as possible.

Commissioner Sands asked if the size of the Open Space was the mitigation factor for the floodplain.

Mr. McCullough said that was correct. He said those types of things would be applied to the site plan.

Commissioner Kelly said several public comments talked about opening the door for other properties within the same area. He asked about the process for that.

Mr. McCullough said it would be the similar process. He said the only property he could think of was the property immediately west, which was smaller and had more floodplain. He said there were also some redevelopment parcels north of K-10 that could seek development. He said the property immediately east would be vacant until development.

Commissioner Kelly asked if staff saw the floodplain as a boundary for further development south.

Mr. McCullough said for practical purposes he did not see any more development until south of the Wakarusa River and the floodway/foodplain. He said staff owed the community a South of the Wakarusa Plan. The proposed project had a sector plan but the South of Wakarusa Plan would be new opportunity which would need to be assessed.

Commissioner Struckhoff inquired about Mr. Almon's comment that a nodal plan was required.

Mr. McCullough said staff believed there was already a plan that had gone through the process and spoke to the designation.

Commissioner Liese said there had been about arguments for golden factors being met versus not being met. He said he was confident staff had met the golden factors in the staff report.

Commissioner Britton inquired about the Comprehensive Plan Amendment that Mr. Finkeldei talked about with the pull factor of cars.

Mr. McCullough said staff would have to research the pull factor of cars.

Commissioner Denney inquired about Horizon 2020 consideration that would address this point and sections involved.

Commissioner Britton said they had not talked about that section of the plan yet.

Mr. McCullough said they had discussions about retail. He said the conclusion in the issue action report was the processing of applications should not necessarily change.

Commissioner Kelly said they had not looked at individual sectors. He said there would always be conflict in the Comprehensive Plan. He said he struggled with the idea that because they had not completed the Horizon 2020 review they should not look at any Comprehensive Plan amendments. He stated there was nothing happening in the Horizon 2020 review that would prevent them from making an amendment to the plan.

Commissioner Liese said they should never worry about whether or not to amend it but rather if it would benefit the community.

Commissioner Britton said if all people had to do was to check to see if something complied with the Comprehensive Plan and Development Code there wouldn't be a need for Planning Commission or City Commission. He said their job was to exercise judgement beyond the page and from time to time it requires an amendment.

Commissioner Sands said the majority of commercial policies were not affected.

Commissioner Liese said he was not convinced any of the golden factors were violated, just like property taxes were not included in the golden factors.

Commissioner Kelly asked where "nearby" properties extended to.

Mr. McCullough said it was a measure of impacts but it wasn't exclusive.

Commissioner Britton said the health of the retail market played into golden factor 6.

Commissioner Liese said the cannibalism claim is speculation. He inquired about the impact from Rock Chalk Park, Lawrence Sports Pavilion.

Mr. McCullough said there was a report generated recently that he would have to review.

Commissioner Liese asked about the pull factor and how it cannot pull equally from the city.

Ms. Amy Miller, Assistant Planning Director, said the pull factor report was produced by the Kansas Department of Revenue for the city as a whole, not different sectors.

Commissioner Liese inquired about pull factors per neighborhood.

Ms. Miller said staff did not have that data. She said the best way to do that would be to look at credit card receipts by zip code and that retailers often do that on their own.

Commissioner Denney said it was absolutely reasonable to consider whether what they were doing was affecting an area or region.

Commissioner Sands inquired about the traffic into and out of the complex.

Mr. McCullough said the applicant submits the traffic impact study and the City and KDOT review it.

Commissioner Sands asked if the main entrance would require a traffic signal.

Mr. McCullough said it was likely and the developer would incur the cost since it benefited them.

Commissioner Sands wondered how a traffic signal would affect north and south bound traffic.

Mr. McCullough said it would be looked at.

Commissioner Denney asked who would pay for infrastructure.

Mr. McCullough said the cost would be on the developer. He said the City may contribute for certain roads that the community would benefit from.

Commissioner Culver inquired about the limitation of a regional commercial center.

Mr. McCullough said it was over the 1.5 million. He said this was one of two corridors that the city has for community regional. He said this exists today as a commercial designation. He said they were not necessarily adding new commercial to the plan, but changing the form and type of commercial.

Commissioner Sands asked if they should refrain from discussing the impacts if not a designated regional center.

Commissioner Britton said they do not have to compare regional commercial centers to regional commercial centers. He said the impact to any property would be relevant.

Commissioner Liese asked Mr. Maxwell about the term he used of protectionistic.

Mr. Maxwell said there were public comments made about stymied competition instead of looking at nearby properties and golden factors.

Commissioner Julia Butler arrived at the meeting at 9:00pm.

Commissioner von Achen inquired about K-10 providing a physical barrier.

Commissioner Kelly said he heard the thought earlier that it was just an extension of what was currently on south Iowa and he disagreed with that because it does jump and creates a new neighborhood. He felt K-10 was a significant line but felt the project may be appropriate for the intensive use designated in the plan for the other side of K-10. He wondered if they were ready to leap over K-10.

Mr. McCullough said except for auto related commercial. He said it was typical for the intersection of two state highways to have some amount of commercial on all four corners. He said staff believed the K-10 line had already been crossed with the sector plan as being designated for auto related commercial center. He said a use such as a truck stop was a very real possibility in terms of what the Code allows. He said if this project does not win on merit, then one could assume that the community wants an auto related use. He said to assume it would stay agriculture forever was a poor assumption. He said the property was within the city today and the SLT was being built, which were triggers pushing it toward development.

ACTION TAKEN on Item 1

Motioned by Commissioner Liese, seconded by Commissioner Denney, to approve the Comprehensive Plan Amendment (CPA-15-00335) to *Horizon 2020* Chapter 6 to change the designation from Auto-Related Commercial to Regional Commercial, and Chapter 14 (*Revised Southern Development Plan*) to revise the future land use designations from medium-density residential, traditional neighborhood design, open space, and auto-related commercial uses to commercial use at the southeast corner of the intersection of South Lawrence Trafficway and US-59.

Commissioner Britton felt this came down to two issues; did it make sense to change in terms from auto related to retail commercial and what would it do to the retail market. He did not feel this was a big change but felt it was an improvement over the auto related use. He did not feel the retail numbers were cause for huge concern. He did not feel this would hurt downtown or other areas of the community. He was confident that the golden factors were met in large part. He said he would vote to support the motion.

Commissioner Sands thanked the public for their comments. He felt the overall development fell within the Comprehensive Plan amendment.

Commissioner Struckhoff said he was torn on this. He felt this was a dramatic departure from Horizon 2020. He was supportive of Collett and the businesses themselves but was not supportive of violating the Comprehensive Plan. He said he would not support the motion.

Commissioner von Achen said she struggled with this. She felt it violated the Comprehensive Plan and wondered how it would affect other commercial developments. She said she didn't worry about the impact on downtown because it was considerably different. She said it helped to hear Mr. Finkeldei's comments and perspective. She said she would support this despite her reservations primarily because she would rather see retail development than auto related development at that location.

Commissioner Liese asked Commissioner Struckhoff about his comments regarding a dramatic departure from Horizon 2020.

Commissioner Struckhoff said the possible auto related use was not needed anymore. He said the Comprehensive Plan did not support increasing the size and adding retail centers. He said the current policies have worked so far. He said they planned for retail in the northwest corridor because there was more traffic coming in through that area.

Commissioner Kelly said he was reluctant to change Comprehensive Plan and sector plans unless there was good public dialogue. He felt like they had received good public dialogue and he felt more comfortable changing the plan. He said there would be a public process for other development in the area. He said he was supportive of the motion because it was a good opportunity to create a gateway to community.

Commissioner Culver said key words such as "nearby" could have multiple interpretations. He was concerned about a very concentrated retail section in the southern corridor. He said he would vote against the motion because they needed to plan for the future and this would deviate from current plans. He said there was no requirement for the businesses to be new to the market so it had the potential to create additional vacancies in the community.

Commissioner Denney said the proposed property was no longer agriculture. He said it was in the floodplain and at the intersection of major highways. He said to see it as a residential area was unrealistic. He felt this was the perfect place for this project. He said he was inclined to vote in favor of the motion. He said Horizon 2020 did not consider what might happen here when it was created.

Commissioners Britton and Struckhoff thanked staff and the public.

Motion approved 6-2, with Commissioners Culver and Struckhoff voting in opposition. (Commissioner Julia Butler arrived at the meeting late and did not vote on this item)

Motioned by Commissioner Liese, seconded by Commissioner Denney, to authorize the Chair to sign Planning Commission Resolution PCR-15-00366.

Motion carried 7-1, with Commissioner Culver voting in opposition. (Commissioner Julia Butler arrived at the meeting late and did not vote on this item)

ACTION TAKEN on Item 2A

Motioned by Commissioner Liese, seconded by Commissioner Sands, to approve the rezoning of 59.80 acres from RS10 (Single-Dwelling Residential) District to CR (Regional Commercial) District, and forwarding it to the City Commission with a recommendation for approval based on the findings of fact found in this staff report.

Commissioner Liese said he thought they had an enormous amount of properties available for residential, which would be good for infill.

Motion carried 6-2, with Culver and Struckhoff voting in opposition.

Complete audio & video from this meeting can be found online: http://www.lawrenceks.org/boards/planning-commission/agendas

ACTION TAKEN on Item 2B

Motioned by Commissioner Liese, seconded by Commissioner Denney, to approve the request to rezone 6.07 acres from RS10 (Single-Dwelling Residential) District to OS (Open Space), located at the southeast corner of the South Lawrence Trafficway and US-59 Highway based on the findings presented in this staff report, and forwarding it to the City Commission with a recommendation for approval, subject to the following condition:

- 1. The following uses shall be prohibited:
 - a. Public and Civic Use Groups:
 - i. Community Facilities; Cemetery, Cultural Center/Library and Funeral and Interment, Utility Minor, and Utility Major
 - ii. Recreation Facilities; Active Recreation and Entertainment & Spectator Sports, Limited
 - b. Commercial Use Groups:
 - i. Transient Accommodation; Campground
 - ii. Parking; Accessory Parking
 - c. Other Use Groups
 - i. Communication Facilities; Amateur & Receive-Only Antennas, Telecommunications Antenna, Telecommunications Tower and Satellite Dish
 - ii. Recycling Facilities; Small Collection Recycling Facilities

Motion carried 7-1, with Commissioner Struckhoff voting in opposition.

ITEM NO. 3A RS7, RM12, PUD TO RM24-PD OVERLAY; 51.85 ACRES; 1800, 1809, 2021 CROSSGATE DR (SLD)

Z-14-00552: Consider a request to rezone approximately 51.85 acres from RS7 (Single-Dwelling Residential) District, RM12 (Multi-Dwelling Residential) District, and PUD [Alvamar] (Planned Unit Development) District to RM24-PD Overlay (Multi-Dwelling Residential Planned Development Overlay) District including property located at 1800, 1809, and 2021 Crossgate Dr. Submitted by Paul Werner Architects on behalf of Alvamar Inc, property owner of record. *Deferred by Planning Commission on 2/23/15.*

ITEM NO. 3B SPECIAL USE PERMIT FOR ALVAMAR; 1800 & 1809 CROSSGATE DR (SLD)

SUP-15-00389: Consider a Special Use Permit for *Active Recreation* uses in the Alvamar Planned Development, 1800 and 1809 Crossgate Drive, proposed lots 1 and 3, including tennis courts, swimming pools, and accessory structures to community recreation uses. Submitted by Paul Werner Architects, for Alvamar Inc, property owner of record.

ITEM NO. 3C PRELIMINARY DEVELOPMENT PLAN FOR ALVAMAR; 1809 CROSSGATE DR (SLD)

PDP-15-00247: Consider a Preliminary Development Plan for Alvamar, containing approximately 50 acres and located at 1809 Crossgate Drive. The plan proposes the construction of a new entrance road from Bob Billings Parkway, *Multi-Dwelling Structures* containing 292 dwelling units, *Active and Passive Recreation* uses including a new clubhouse and event center, and *Assisted and Independent Living* uses containing 124 dwelling units. Submitted by Paul Werner Architects, for Alvamar Inc, property owner of record.

STAFF PRESENTATION

Ms. Sandra Day presented items 3A-3C together.

APPLICANT PRESENTATION

Mr. Paul Werner, Paul Werner Architects, said this plan would allow Alvamar to continue as a viable operation. He said the project was unique because it was as much about buying a business as it was land use. He said running and operating a golf course was difficult and that Alvamar had to compete with Eagle Bend, which pays little for land and water. He showed a concept plan on the overhead. He said some of the key pieces were a new clubhouse, new banquet facility, new wellness/fitness center, 2 new pools, and several ponds to deal with irrigation. He said a new street was proposed to Bob Billings Parkway. He stated nothing was being added, other than the 24 guest rooms. He said all the components being replaced or improved were already there today. He said they had no intention of a nightclub but that the City did not have language for a banquet facility. He stated they did eventually hope to develop cabins. He said not everything on the plan was answered but that they would agree to bring the Final Development Plan back to Planning Commission to allow for public comment. He said regarding staff report condition 1b for the Rezoning the office use was too specific. He said he was fine with the staff report conditions for the Special Use Permit. He said regarding the staff report conditions for the Preliminary Development Plan 1d he would like to cross out the word *approval*. He said regarding condition 1e he understood that sidewalks were required

on each side of the street unless a waiver was obtained. He said regarding condition 1g (iii) he felt should be revised to not be so specific with the pool language. He felt condition 1h should be eliminated and was duplicated with 1d. He also felt that condition 1n should be eliminated.

PUBLIC HEARING

Mr. Doug Lawrence, 2106 Greenbrier Drive, said he understood the issue of return on investment. He said the greater share of his net worth was in his home and he wanted a good rate of return on it. He said he was not against the project but was concerned about safety, security, and access to the center of the golf course. He felt no construction should take place until there was another access road off of Bob Billings Parkway. He stated the density of the project and the nature of construction would put a terrible hardship on those living in the neighborhood.

Mr. Paul Davis, attorney representing the Woodfield Meadows West Home Owners Association and Woodfield Meadows Condominium Association, said his clients were concerned about increased traffic and activity on their road. He said they were supportive of the new entrance to Alvamar off of Bob Billings Parkway and said the developer had been good to work with regarding that issue. He expressed concern about the existing access from Crossgate Drive onto Bob Billings Parkway. He would like that access closed. He said his clients also had concerns about construction traffic. He stated there were also existing drainage issues in the neighborhood.

Ms. Lori Haesty, 1901 Quail Run, was glad this version of the plan included the PD Overlay. She expressed concern regarding lot 1 and the setbacks. She felt the overall zoning with PD Overlay was the right direction to go. She expressed concern about the shared access and wondered how that would look. She also wondered about the phasing of development. She said she supported the rezoning with PD Overlay.

Mr. Steve Koger, 2004 Crossgate Dr, expressed concern about water drainage issues. He also expressed concern about bright lighting for parking.

Mr. Bob Johnson, 957 Coving Dr, said the shareholders group did not have the energy or resources to move Alvamar into the future as it should be moved. He felt the shareholders group had done a pretty good job of finding a new owner and felt it was the best move for Alvamar and the community.

APPLICANT CLOSING COMMENT

Mr. Werner said he understood the concerns regarding construction traffic and said most of it could be sent down the south side of Crossgate. He did not think the new road could be built at the same time but that there may be other options for access. He said he would work on a construction plan with staff.

COMMISSION DISCUSSION

Commissioner Denney asked where the street Crossgate was public and where it was private.

Ms. Day showed a map on the overhead. She said streets listed in red were private and streets listed in black were public. She said Crossgate Drive was a unique piece of access that had a public street segment that extended into a private street. She said the segment of Crossgate Drive that was north of the clubhouse all the way to Bob Billings Parkway was private.

Commissioner von Achen asked if they would have to come back for RM24 development for all four lots.

Ms. Day said that was correct. She said there was a provision in the Development Code that potentially allowed additional density above what was approved but that was not part of this project.

Commissioner Culver said one of the public speakers mentioned the private access drive of Quail Run. He inquired about access to that drive.

Mr. McCullough said it would be addressed with the Preliminary Development Plan.

Ms. Day said it would also be addressed through the Subdivision Plat.

Commissioner Britton inquired about the timing of construction for the new road.

Mr. Werner said he would prefer to have some density and activity revenue.

Commissioner Butler asked what he meant by timing.

Mr. Werner said he meant a phasing plan with a threshold of what could be occupied before the road was done and usable.

Mr. McCullough said staff's starting point is the road goes in first and then development. He felt at least a construction type road should be in place.

Commissioner Britton was optimistic that they could work out the timing of the road construction.

ACTION TAKEN on Item 3A

Motioned by Commissioner Kelly, seconded by Commissioner Liese, to approve the request to rezone (Z-14-00552) approximately 51.85 acres from RS7 (Single-Dwelling Residential) District, RM12 (Multi-Dwelling Residential) District, and PUD [Alvamar] (Planned Unit Development) District to RM24-PD (Multi-Dwelling Residential Planned Development Overlay) District based on the findings presented in the staff report subject to the following conditions:

- 1. Only the following non-residential uses shall be allowed as reflected in the Preliminary Development Plan:
 - a. Retail Uses as accessory to the golf course;
 - Office uses accessory to the direct operation of the golf course and banquet facility or management of accessory uses directly associated with the golf course;
 - c. Eating and Drinking Establishments to include a Nightclub (to be operated as a banquet/reception facility only, Fast Order Food; Quality Restaurant; and Accessory Bar uses.
 - d. Transient Accommodations to include a Hotel with not more than 24 quest rooms.

Motion unanimously approved 9-0.

ACTION TAKEN on Item 3B

Motioned by Commissioner Kelly, seconded by Commissioner Liese, to approve a Special Use Permit (SUP-15-00389) for Active Recreation uses to be incorporated in the Alvamar PD located at 1800 and 1809 Crossgate Drive, proposed Lot 3 Alvamar Preliminary Development Plan, including, swimming pools and accessory structures to community recreation uses and forwarding the request to the City Commission with a recommendation of approval.

Motion unanimously approved 9-0.

ACTION TAKEN on Item 3C

Motioned by Commissioner Kelly, seconded by Commissioner Liese, to approve the Alvamar Preliminary Development Plan (also serving as the Preliminary Plat) based upon the findings of fact presented in the body of the staff report and forwarding a recommendation for approval to the City Commission subject to the following conditions:

- 1. Provision of a revised Preliminary Development Plan to include the following notes and changes:
 - a. Proposed Zoning for all lots should be listed as "RM24-PD".
 - b. A complete list of allowed uses, as reflected in this report, shall be added to the face of the Preliminary Development Plan.
 - c. Revise plan to include a note regarding property owners waiving rights to protest changes to the plan. Lacking such note, all property owners will be required to participate in any future application or change to the approved plan.
 - d. Revised plan shall include a note that states the applicant shall submit a complete drainage study for review and approval by the City Stormwater Engineer concurrent with each Final Development Plan application for any lot or phase of the development.
 - e. Revised plan shall include a note that states sidewalks shall be required on both sides of all public and private streets.
 - f. Provision of a note on the face of the plan stating that the property owner shall maintain common open space.
 - q. Provision of a revised plan to include specific notes regarding proposed Lot 2:
 - i. Sheet two shall be revised and parking summary updated to correctly reflect total proposed units 292 residential units and 422 bedrooms for Lot 2.
 - ii. Provision of a site summary for Lot 2 that includes existing and proposed building cover, surface coverage, and open space.
 - iii. Provision of a note that states that the required recreational open space for residential uses on Lot 2 shall be satisfied with the final development plan.
 - h. Provision of a note on the plan that indicates that the Final Development Plans for this property are required to be presented to the Planning Commission for approval following the notice requirements of Section 20-1301(q).
 - i. Revision of the Preliminary Development Plan to include a note that a phasing plan shall be submitted with the first Final Development Plan for demolition of the existing clubhouse on Lot 1, construction of improvements proposed on Lots 2 and 3, and street and utility installation. Said phasing plan shall address construction routes to the development areas.
 - j. Provision of a note on the plan that shared parking review and final parking space requirements will occur with review of each Final Development Plan submission.
 - k. Provision of a note on the plan that states the banquet/reception facility shall only be used for conventional banquet/reception uses. The *Nightclub* use assigned to this facility for

- Development Code purposes shall not provide a right to use the facility as a *Bar or Nightclub* operation.
- I. Provision of a note that states a revised Traffic Impact Study, stating proposed uses, shall be required with the submission of a future application for a Preliminary Development Plan for Lot 1 and Lot 4.
- m. Provision of a revised plan to show and/or note that private parking along the golf course holes will be screened from errant golf balls per Staff approval.
- 2. The following notes and changes are required to meet minimum Subdivision Requirements:
 - a. Revise right-of-way for Crossgate Extension to show 60' of right-of-way for a local street.
 - b. Revise plan to add a note that roundabouts will need to be designed appropriately with Public Improvement Plans to support turning truck traffic and pedestrian crossings.
 - c. Revise drawing to show access connection to existing parking lot on Lot 1 and connection to Quail Run, the existing private street on the west side of the Crossgate Drive extension.
 - d. Revise drawing to clearly show proposed lot boundaries and existing lot boundaries of the Jayhawk Golf Training Center Addition and include a note stating the lot will be replatted with a future Final Plat that includes Lot 2 and/or Lot 3, whichever occurs first.

Motion unanimously approved 9-0.

ITEM NO. 4A CN2 TO CS; 4.87 ACRES; 2100 W 25TH ST & 2435 IOWA ST (SLD)

Z-15-00329: Consider a request to rezone approximately 4.87 acres from CN2 (Neighborhood Commercial Center) District to CS (Commercial Strip) District, located at 2100 W 25th St & 2435 Iowa St. Submitted by Landplan Engineering, for Holiday Lawrence LLC and 2435 Iowa Partners LLC, property owners of record.

ITEM NO. 4B CN2 TO CS; 7.26 ACRES; 2525 IOWA ST (SLD)

Z-15-00330: Consider a request to rezone approximately 7.26 acres from CN2 (Neighborhood Commercial Center) District to CS (Commercial Strip) District, located at 2525 Iowa St. Submitted by Landplan Engineering, for 2525 Iowa LLC, property owner of record.

STAFF PRESENTATION

Ms. Sandra Day presented 4A-4B together.

APPLICANT PRESENTATION

CL Maurer, Landplan Engineering, was present for questioning.

PUBLIC HEARING

No public comment.

ACTION TAKEN on Item 4A

Motioned by Commissioner Liese, seconded by Commissioner Denney, to approve the request to rezone, Z-15-00329, approximately 4.87 Acres, from CN2 (Neighborhood Commercial) District to CS (Commercial Strip) District based on the findings presented in the staff report and forwarding it to the City Commission with a recommendation for approval.

Unanimously approved 9-0.

ACTION TAKEN on Item 4B

Motioned by Commissioner Liese, seconded by Commissioner Denney, to approve the request to rezone, Z-15-00330, approximately 7.26 acres, from CN2 (Neighborhood Commercial Center) District to CS (Commercial Strip) District based on the findings presented in the staff report and forwarding it to the City Commission with a recommendation for approval.

Unanimously approved 9-0.

ITEM NO. 5 IG TO IL; 2.66 ACRES; 808 E 28TH ST (BJP)

Z-15-00332: Consider a request to rezone approximately 2.66 acres from IG (General Industrial) District to IL (Limited Industrial) District, located at 808 E 28th St. Submitted by Allen Belot Architect, for Glenn E Bohmann Trustees, property owner of record.

STAFF PRESENTATION

Ms. Becky Pepper presented the item.

APPLICANT PRESENTATION

Mr. Allen Belot was present for questioning.

PUBLIC HEARING

No public comment.

ACTION TAKEN

Motioned by Commissioner von Achen, seconded by Commissioner Sands, to approve the request to rezone, Z-15-00332, approximately 2.66 acres, from IG (General Industrial) District to IL (Limited Industrial) District based on the findings presented in the staff report and forwarding it to the City Commission with a recommendation for approval.

Unanimously approved 9-0.



ITEM NO. 6 TEXT AMENDMENT FOR PARKING & ACCESS STANDARDS (SMS)

TA-13-00235: Continue discussion related to proposed Text Amendments to the City of Lawrence Land Development Code, Article 9 and related sections of Chapter 20, for comprehensive revisions to parking and access standards. Discussion will focus on defining types of Major Recreational Equipment and identifying permitted parking locations for this equipment on residential properties. Action on this item will not occur until after the commission completes their discussion on several of the elements of the code language and a final draft is available for their review.

ACTION TAKEN

Moved by Commissioner Britton, seconded by Commissioner Denney, deferred since they did not have time to consider.

Motion carried 9-0



ITEM NO. 7 SPECIAL USE PERMIT FOR ROCK CHALK PARK; 100 ROCK CHALK LN (MKM)

SUP-15-00334: Consider a Special Use Permit for an indoor/outdoor KU Tennis Facility at Rock Chalk Park, located at 100 Rock Chalk Lane. Submitted by Paul Werner Architects, for RCP LLC, property owner of record.

Item No. 7 was deferred prior to the meeting.



MISCELLANEOUS NEW OR OLD BUSINESS

Consideration of any other business to come before the Commission.

MISC NO. 1 INITIATE TEXT AMENDMENT (JSC)

Initiate a Text Amendment to the City of Lawrence Land Development Code, Chapters 4, 5, 9 and 17, to define and create an *Event Center* use.

PUBLIC HEARING

No public comment

ACTION TAKEN

Motioned by Commissioner Sands, seconded by Commissioner Britton, to initiate a Text Amendment to the City of Lawrence Land Development Code, Chapters 4, 5, 9 and 17 to define and create an *Event Center* use.

Motion carried 9-0.



MISC NO. 2 MINOR SUBDIVISION VARIANCE FOR UNIVERSITY FIELD SUBDIVISION NO. 6; 1745 W 19TH TERR (SLD)

Minor Subdivision, MS-15-00342, variance request to reduce the right-of-way radii for an existing cul-de-sac and to allow subdivision to exclude construction of public sidewalks along W. 19th Terrace per section 20-813(g) of the Land Development Code for University Field Subdivision No. 6 , located at 1745 W. 19th Terrace. Submitted by Matthew and Jessica Douglas for Mountain Top LLC, owners of record.

STAFF PRESENTATION

Ms. Sandra Day presented the item.

PUBLIC HEARING

No public comment

ACTION TAKEN

Motioned by Commissioner Sands, seconded by Commissioner Butler, to approve the variance request for Minor Subdivision (MS-15-00342) to reduce the right-of-way radii for an existing cul-desac and to allow subdivision to exclude construction of public sidewalks along W. 19th Terrace.

Motion carried 9-0.



Planning Commission Key Links



Plans & Documents

- o Horizon 2020
- o Sector/Area Plans
- o <u>Transportation 2040</u>
- o 2012 Retail Market Study

Development Regulations

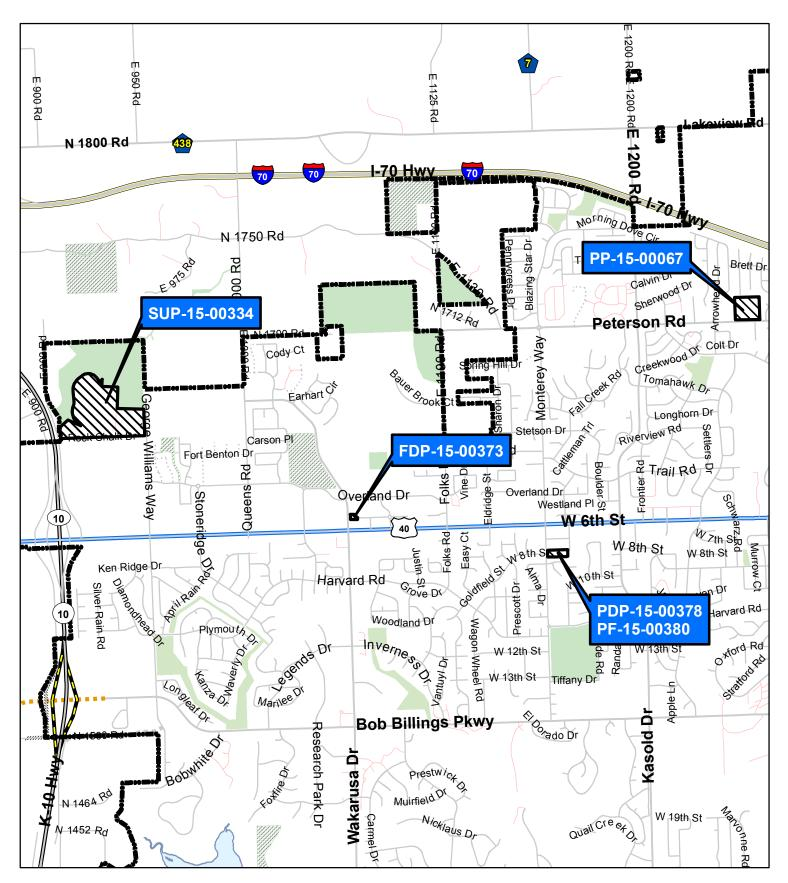
- o Community Design Manual
- o County Zoning Regulations
- o Land Development Code
- o Subdivision Regulations

Online Mapping

- o City of Lawrence Interactive GIS Map
- o Douglas Co. Map Viewer
- o Submittals to the Planning Office

Planning Commission

- o **Bylaws**
- o Mid-Months & Special Meetings
- o <u>Minutes</u>
- o Planning Commission Schedule/Deadlines



Lawrence-Douglas County Planning Commission September 2015 Public & Non-Public Hearing Agenda Items



PLANNING COMMISSION REPORT REGULAR AGENDA — PUBLIC HEARING ITEM

PC Staff Report 9/21/15

ITEM NO 1: SPECIAL USE PERMIT FOR ROCK CHALK PARK; 6100 ROCK CHALK

DR (MKM)

SUP-15-00334: Consider a Special Use Permit for an *Active Recreation* use, an indoor/outdoor KU Tennis Facility, at Rock Chalk Park, located at 6100 Rock Chalk Drive (associated with 100 Rock Chalk Lane). Submitted by Paul Werner Architects, for RCP LLC (City of Lawrence equitable owner, IRB), property owner of record.

STAFF RECOMMENDATION:

Staff recommends approval of the Special Use Permit for the additional *Active Recreation* use at Rock Chalk Park subject to the following conditions:

- 1. Provision of an executed Site Plan Performance Agreement.
- 2. Dedication of utility easement by separate instrument for the sanitary sewer main.
- 3. Provision of a revised plan with the following changes:
 - a. Addition of the following note: "The KU tennis court lights shall be shut off no later than 10:30 PM Sunday through Thursday and no later than 11:00 PM on Friday and Saturday nights; unless there is a tournament that runs past that time."
 - b. The plan should note the type of screening to be used for the trash receptacles/dumpsters and mechanical equipment.
 - c. Revised water and sanitary sewer lines per the City Utility Department's approval.
 - d. Show and label the 20 ft Landscape Easement on the south side of Rock Chalk Drive right-of-way.
 - e. Show the easement for the sanitary sewer main and note the Recording Information (Book and Page Number).

Applicant's Reason for Request:

"To add University of Kansas tennis facilities."

FACTORS TO CONSIDER

- Procedural requirements of Section 20-1306; Special Use Permits
- Conditions applied to the Special Use Permit with Ordinance No. 8833
- The tennis facility was reflected conceptually with the approval of the initial Special Use Permit, SUP-12-00225.

ATTACHMENTS

Attachment A: Special Use Permit Plan

Attachment B: Parking Study

ASSOCIATED CASE

SUP-12-00225: Special Use Permit for Rock Chalk Park, approved by the City Commission on January 15, 2013 with adoption of Ordinance No. 8833.

OTHER ACTION REQUIRED

- City Commission approval of Special Use Permit and publication of ordinance in newspaper.
- Submittal and approval of building plans prior to release of building permits for development.

Item No. 1 - 2

• A stormwater pollution prevention plan (SWP3) must be provided and approved prior to any construction activity occurring on site.

PLANS AND STUDIES REQUIRED

- Downstream Sanitary Sewer Analysis Facilities proposed with this project were included in the area considered in the November 14, 2012 DSSA provided by Landplan Engineering that was reviewed and accepted for the Rock Chalk Park project to satisfy the criteria required for the downstream sanitary sewer analysis as outlined in Administrative Policy 76.
- *Drainage Study* Drainage Study provided with the original Special use Permit, SUP-12-00225 included the tennis courts.
- *Traffic Impact Study* The Traffic Impact Study accepted with the original Special Use Permit, SUP-12-00225 included the tennis courts.

PUBLIC COMMENT

Property owners to the east expressed concern with the additional sports lighting and requested that the courts be lit only when they are in use and that the courts have the same operating hours as the tennis courts at the City Recreation Center.

GENERAL INFORMATION

Current Zoning and Land Use:

GPI (General Public and Institutional Use) District; Rock Chalk Park, *General Entertainment and Spectator Sports, Active Recreation*, Passive Recreation.

Surrounding Zoning and Land Use:

To the north and east:

OS-FP (Open Space with Floodplain Management Regulations Overlay) and GPI (General Public and Institutional Use) Districts; City parkland with Sports Pavilion Lawrence, *Participant Sports and Recreation* and *Open Space*.

To the east:

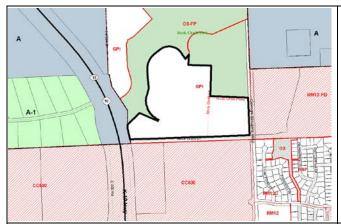
RM12-PD (Multi-Dwelling Residential with a Planned Development Overlay) District; *Agriculture* and wooded open space, development plans for Multi-Dwelling development with accessory golf course have preliminary approval.

To the south:

CC600 (Community Commercial) District; *Crop Agriculture*, development plans for commercial development as part of the Mercato development have preliminary approval.

To the west:

OS-FP (Open Space with Floodplain Management Regulations Overlay) District, City parkland, *Open Space;* A (County-Agricultural) District; K10 right-of-way, and A-1 (County-Suburban Home) District; platted rural residential subdivision west of K-10.



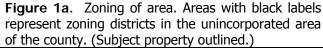




Figure 1b. Land use in area. Green-shaded area is City parkland. (Approximate location of tennis facility marked with a star.)

SITE SUMMARY	Existing	Proposed	Change
Land Use:	Entertainment and Spectator Sports, General; Active Recreation; Passive Recreation	Active Recreation	
Land Area:	2,480,943 sq ft (56.96 acres)	2,480,943 sq ft (56.96 acres)	
Building Area:	77,937 sq ft	136,794 sq ft	+58,857 sq ft
Pavement Area:	594,375 sq ft	645,839 sq ft	+51,464 sq ft
Impervious Area:	672,312 sq ft	782,247 sq ft (%)	+ 109,935 sq ft
Pervious Area:	1,808,631 sq ft	1,698,696 sq ft	- 109,935 sq ft

SUMMARY OF SPECIAL USE

Development on properties in the GPI Zoning District that are over 10 acres must be master-planned with an Institutional Development Plan. The SUP approved for this development in 2012, SUP-12-00225 serves as the Institutional Development Plan for the development of a sport/recreation/entertainment facility at this site.

One of the conditions of the Institutional Development Plan SUP is that development proposals for the 'future uses' shown on the plan requires the submittal of a Special Use Permit plan and a public hearing before the Planning Commission. The subject site plan was submitted for the KU Tennis indoor/outdoor tennis courts which were shown on the Institutional Development Plan SUP as 'future uses'.

The site plan being considered by the Planning Commission reflects the locations of the primary structure, outdoor courts and lighting. The tennis facility is located in the area shown on the original SUP as future tennis courts.

A 77,937 sq ft structure housing 6 indoor tennis courts and an elevated gallery viewing area will be constructed adjacent to and south of the access drive south of the soccer field parking lot. The structure will be approximately 51 ft in height. (Figure 2) The tennis courts will be to the south of the building.

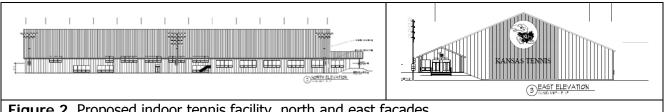


Figure 2. Proposed indoor tennis facility, north and east facades.

SITE PLAN REVIEW

Review and Decision-Making Criteria (20-1306(i))

WHETHER THE PROPOSED USE COMPLIES WITH ALL APPLICABLE PROVISIONS 1. OF THIS DEVELOPMENT CODE

The proposed use, Active Recreation, is classified in the Development Code as an Active Recreation use, which is an allowed use in the GPI (General Public and Institutional Use) District. Standards for the GPI District include parking requirements in Article 9, landscaping in Article 10, density and dimensional in Article 6, and standards specific to the GPI District in Section 20-1307.

Parking

Tennis courts are classified as Active Recreation uses. Off-street parking requirements for Active Recreation are calculated using Off-Street Parking Schedule D. Per Section 20-905(a) of the Development Code, upon receiving an application for a use subject to 'Schedule D' standards, the Planning Director shall apply the off-street parking standard specified for the listed use that is deemed the most similar to the proposed use or shall establish minimum off-street parking requirements based on a parking study provided by the applicant. Based on information provided by the applicant, the Planning Director established the following parking requirements for this use:

- One parking space per person per court (doubles) 4 people per court X 12 courts = 48 spaces
- Parking at a rate of 1 space per 500 sq ft of Common Area 12,000 sq ft Common Area/500 = 24 spaces
- Total parking required: 72 spaces.

All activities at Rock Chalk Park and Sports Pavilion Lawrence, the City recreation center, utilize shared parking. The parking table below includes parking requirements for all uses and the total parking provided:

PARKING SUMMARY

(revised figures based on the Tennis Facility are shown in red)

Use	Requirement	Required Parking
Lot 2-City		
Active Recreation	Per Schedule D, based on parking study	3
	provided by applicant.	Study projected 218 vehicles on
		typical day, 640 on tournament.
		640 spaces

Passive Recreation	Per Schedule D, based on parking study provided by applicant.	Trails. Use would occur in conjunction with other uses, no additional parking required. 0 spaces			
Lot 1-KU					
Entertainment and Spectator Sports (general)	1 space per 3 seats	2500 seats soccer 1000 seats softball 10,000 Track & field 13,500 seats / 3 = 4,500 4,500 spaces			
Training Areas accessory to the Spectator Sports	1 space per 500 sq ft of customer or activity area	Training areas: 28,000 sq ft training 14,000 sq indoor softball 42,000/500=84 84 spaces			
Passive Recreation	Per Schedule D, based on parking study provided by applicant.	Trails. Use would occur in conjunction with other uses, no additional parking required. 0 spaces			
Active Recreation Indoor/Outdoor Tennis	Per Schedule D, Planning Director established the following minimum requirement: 1 per maximum players on courts (4) PLUS 1 per 500 sq ft of customer or activity area	12 courts=48 12,000 sq ft / 500 = 24 Total= 72 spaces 72 spaces			
		Total: 5,296 spaces*			
Provided: 1,454 paved/concrete spaces 700 unpaved overflow spaces 2,154 total spaces	30 ADA spaces	149 bike spaces			
Table 1. Parking requirements, Section 20-902 Off-Street Parking Scheduled A.					

*While the parking requirement of 5,296 spaces noted in the parking table is based on the heaviest intensity of use at all facilities occurring simultaneously, it is understood that this will not be the case, and in most instances several of the facilities will be dormant while one or two of the facilities are in use. The parking study provided by the applicant notes the projected parking requirements for typical use scenarios in the following table:

Shared Parking—Projected Parking			
Typical Recreation Center Daily Usage + Soccer Event + Tennis	590 cars		
Large Basketball Tournament + Reduced Recreation Center (20% Usage) + Soccer Event or Softball Event+ Tennis	1,054 cars		
Large Volleyball Tournament + Reduced Recreation Center (20% usage) + Soccer Event or Softball Event + Tennis	1,054 cars		
Parking Available Overall: 1,454 paved spaces, 700 unpaved overflow spaces, 2,154 total spaces			

Based on this information, adequate parking is provided on site for typical uses. Large Event Parking was addressed with the Institutional Development Plan SUP and will be accommodated with additional parking off-site through shuttle service.

LANDSCAPING:

Bufferyard on the south.

Alternative Compliance was approved with the Institutional Development Plan SUP to allow the stand of trees along the south property line to serve as the bufferyard. The plan notes that the existing landscaping is being retained to meet this bufferyard requirement and notes that additional trees may be planted within this bufferyard per the City Horticulture Manager's specifications if the vegetation is damaged. In addition to the street trees, an additional 23 evergreen trees (Norway Spruce, Green Giant Arborvitae, or White Pine) will be planted along the north side of Rock Chalk Drive to provide additional screening of the tennis court from the street.

Other

Trash receptacles and mechanical equipment must be screened per the requirements in Section 20-1006. The plan should show the location of the mechanical equipment, if known, with the screening proposed.

The GPI District standards in 20-1307 require that sidewalks be provided on both sides of the streets and that bicycle lanes or recreational paths shall be provided for sites that include public facilities such as recreation centers. A variance from the requirement that sidewalks be provided along both sides of streets was approved with the preliminary plat based in part on the fact that a shared use path would be installed on the north side. The shared use path on the north side of Rock Chalk Drive is shown on the plan.

The setbacks in the GPI District are 40 ft adjacent to street right-of-way or adjacent residential property and 15 ft adjacent to non-residential property. The plan observes these setbacks. The maximum height in the GPI District is 60 ft. The height of the indoor tennis facility is noted on the plan as 51 ft 1 in. The maximum impervious lot cover permitted in the GPI District is 75%. The impervious lot coverage for this property at 32.0% complies with this requirement.

Staff Finding – With the approved Alternative Compliance, and as conditioned, the site plan complies with the requirements set out in the Development Code.

2. WHETHER THE PROPOSED USE IS COMPATIBLE WITH ADJACENT USES IN TERMS OF SCALE, SITE DESIGN, AND OPERATING CHARACTERISTICS, INCLUDING HOURS OF OPERATION, TRAFFIC GENERATION, LIGHTING, NOISE, ODOR, DUST AND OTHER EXTERNAL IMPACTS

The proposed development is located at the south boundary of the site, and is adjacent to the Rock Chalk Drive right-of-way on the south. (Figure 1) Property to the north has been developed with the KU soccer field, a part of the Rock Chalk Park. Property to the west is shown for future development of additional parking and a possible arena on the approved Institutional Development Plan SUP but is currently undeveloped. Property to the east is also within the development and has been developed with a grassy overflow parking area. Given the traffic generation expected with the tennis courts, paving the overflow parking area will not be required with this project but may be required when a more substantial project is submitted.

The property to the south, across Rock Chalk Drive, was rezoned from residential zoning districts to the CC600 Districts in 2014 and commercial development is anticipated. Property to the east of George Williams Way, adjacent to the overall development, is not developed at this time but a Final Development Plan and Final Plat have been submitted and are under review for *Multi-Dwelling Residential*.

Lighting

Section 20-1103(e) of the Development Code contains the following lighting standards for outdoor recreational uses:

- 1) Lights at outdoor recreation uses may not exceed a maximum permitted post height of 60 feet.
- 2) No flickering or flashing lights are permitted.
- 3) Lights may not be illuminated after 11:30 p.m.
- 4) As-built lighting and photometric plans are required.
- 5) Lighting shall be designed, to the maximum extent feasible, to minimize adverse impacts on traffic safety and nuisance impacts on R-zoned property. Mitigation can be required via extra landscaping, earlier shut-off times for the lights, cutoff fixtures (where feasible) and other techniques.

The outdoor recreation lighting will be installed on 50 ft posts. The light fixtures proposed for the tennis courts are similar to the lights used at the city's Sport Pavilion Lawrence courts. (Figure 3) The city courts have a shut-off time of 10:30 Sunday through Thursday and 11:00 PM on Friday and Saturday to minimize the impact on nearby residences. The KU Courts should have a similar time frame, with exceptions for tournaments that might run past these times.

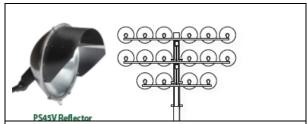
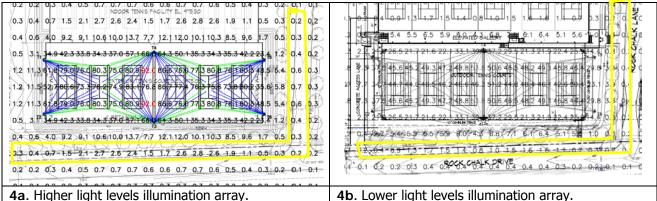


Figure 3. Type of lighting fixtures and shielding being proposed.

The tennis courts will have two levels of lighting with the lower level being used for typical events and the higher level being used when play is filmed or televised. The higher level of lighting will utilize all the light fixtures and will maintain an average lighting level of 75 footcandles on the courts. The lower level will utilize a portion of the light fixtures and will maintain an average lighting level of 46 footcandles on the courts. The point-by-point illumination arrays show the lighting levels at the property lines with both the higher and lower level of lighting. The light levels at the property lines do not exceed the 3 footcandles that is permitted by Code. (Figure 4)



Figures within the yellow outlines are the lighting levels at the right-of-way line for Rock Chalk Drive and adjacent to Rock Chalk Lane. Per Code, lighting levels for non-sports lighting is limited to no more than 3 foot candles at the street right-of-way. While sports lighting is exempt from these standards, this lighting is compliant with the light levels to insure safety on the adjacent street and access drive.

There are currently no buildings in the line of sight for the residences to the northeast/east, but the tennis facility will be approximately 51 ft high and will be located in the sightline. The facility should

block the view of some of the tennis court lights as they will be on 50 ft tall poles. (Figure 4) The residence to the northeast is at an elevation of approximately 960 while the tennis facilities will be built at approximately 980. Deciduous trees in the area are, for the most part, located in a ravine between the subject property and the residential property; however, the trees where the land is at an elevation of 950 to 960 should provide an effective buffer during the seasons when they are leafed out. The outdoor tennis courts will be south of the facility. The location of the indoor tennis facility in the sightline from the residence to the northeast should help reduce the visibility of the tennis court lights from the nearby residences. (Figures 5 and 6)

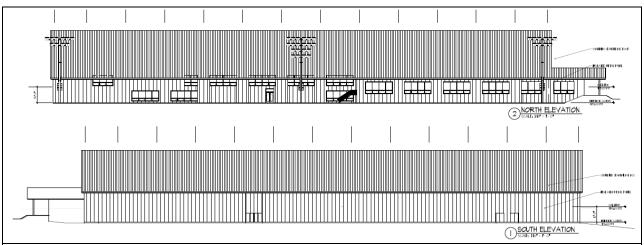


Figure 5. The lights are not visible from the front elevation, and are shown as shorter than the building from the south. When viewed from an angle, some of the southern lights will be visible.

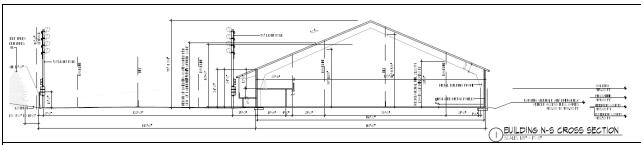


Figure 6. North south cross-section shows the height of the building to the north, and the height of the tennis courts lights.

The property to the south of Rock Chalk Drive will be buffered from the lighting with the existing vegetation along Rock Chalk Drive. A 20 ft Landscape Easement was dedicated on the south side of the right-of-way for Rock Chalk Drive to facilitate the protection of as much of the vegetation as possible. This easement should be shown on the plan. In addition,

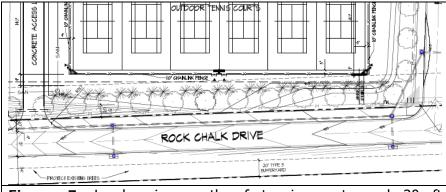


Figure 7. Landscaping south of tennis courts and 20 ft bufferyard.

evergreen trees will be planted along the southern border of the outdoor tennis courts (Figure 4).

The Code limits sport lighting to no taller than 60 ft and recommends the following measures to mitigate the impact of sports lighting: extra landscaping, earlier shut-off times for the lights, cutoff fixtures (where feasible) and other techniques. The lighting fixtures used for the tennis courts will be the same type of fixtures used for the City tennis courts, will be installed on 50 ft tall posts, and will utilize shields to minimize glare. The facility is oriented so the building will shield much of the lighting from the nearby residence to the northeast. In addition, two levels of lighting will be used. The lower lighting will be used for standard play and the higher lighting when needed for televising or filming. The light levels at the right-of-way line with both levels of lighting comply with the standards set by Code for non-sport lighting.

The proposed project is compatible with uses in the nearby area.

Use Restriction

Per the conditions of the Institutional Development Plan SUP, sport activities may occur on the property at any time while non-sport related activities are required to obtain a Special Event Permit. This provides an opportunity for non-sport related activities to occur while the off-site impacts are evaluated on a case-by-case basis. Potential impacts of such events include high traffic volumes, lights, and noise.

Staff Finding – The tennis facility is located on the south side of the site adjacent to Rock Chalk Drive. Evergreen landscaping has been added to the south property line to provide additional screening from the street. The building will provide a barrier between the existing residences to the east and northeast and should minimize the visibility of the outdoor sport lighting. Limited operating hours placed will minimize negative impacts to nearby properties.

3. WHETHER THE PROPOSED USE WILL CAUSE SUBSTANTIAL DIMINUTION IN VALUE OF OTHER PROPERTY IN THE NEIGHBORHOOD IN WHICH IT IS TO BE LOCATED

The proposed use was approved in context with the original SUP for Rock Chalk Park and Sport Pavilion Lawrence. With the measures recommended in the previous section to ensure compatibility with residential uses in the area, the proposed use should not cause a diminution in value of other property in the area.

Staff Finding – There is no evidence to support a finding that the proposed use would cause a diminution in value of other property in the area.

4. WHETHER PUBLIC SAFETY, TRANSPORTATION AND UTILITY FACILITIES AND SERVICES WILL BE AVAILABLE TO SERVE THE SUBJECT PROPERTY WHILE MAINTAINING SUFFICIENT LEVELS OF SERVICE FOR EXISTING DEVELOPMENT

Utilities are available to serve the subject property. The City Utilities Department requested minor changes to the waterline and sanitary sewer lines. These are included as conditions of approval.

The Fire Code officials have discussed the proposed development with the applicant and have found the project to be acceptable. The property was included in the original Traffic Impact Study and no additional improvements to the transportation network are necessary to accommodate the proposed use.

Staff Finding – Safety, transportation and utility facilities are available to serve the subject property with the revisions noted in the conditions of approval.

5. WHETHER ADEQUATE ASSURANCES OF CONTINUING MAINTENANCE HAVE BEEN PROVIDED

Staff Finding – The site plan will function as the enforcement document to assure that maintenance and use of the property is consistent with the approval. In addition, a recorded maintenance agreement outlines responsibilities for maintenance of the properties.

6. WHETHER THE USE WILL CAUSE SIGNIFICANT ADVERSE IMPACTS ON THE NATURAL ENVIRONMENT

Per City Code Chapter IX Article 9-903(B), a Stormwater Pollution Prevention plan (SWP3) must be provided for this project prior to construction activity, including soil disturbance or removal of vegetation. This project will not be released for building permits until an approved SWP3 has been obtained.

Staff Finding – With the submittal of a Stormwater Pollution Prevention Plan, the proposed use should not cause significant adverse impacts on the natural environment.

7. WHETHER IT IS APPROPRIATE TO PLACE A TIME LIMIT ON THE PERIOD OF TIME THE PROPOSED USE IS TO BE ALLOWED BY SPECIAL USE PERMIT AND, IF SO WHAT THAT TIME PERIOD SHOULD BE.

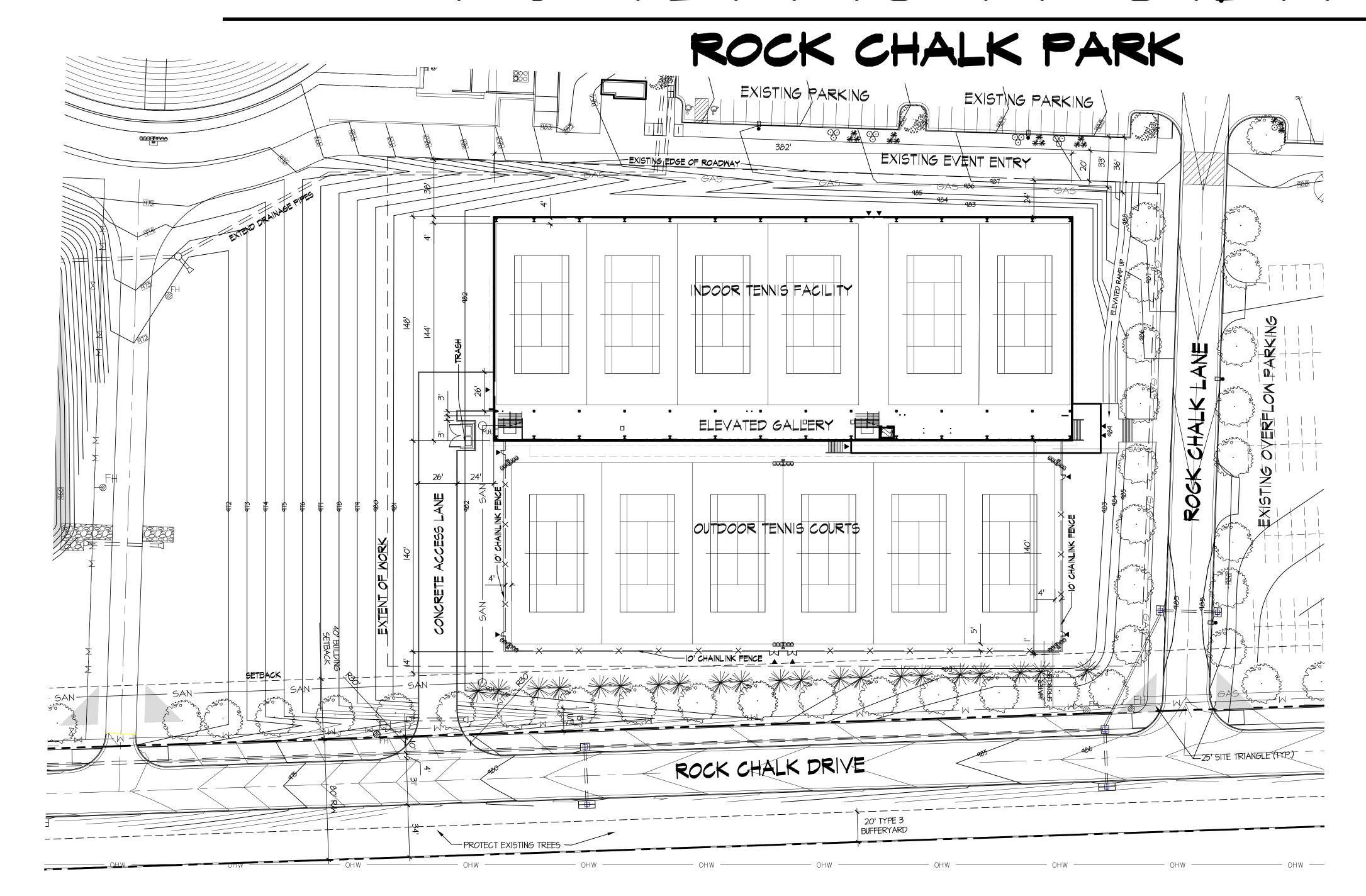
Time limits are established on Special Use Permits to permit a periodic review to determine if the use remains compliant with the area or if a rezoning would be appropriate. The proposed use is intended to provide ongoing sports, recreation, and entertainment opportunities for the community in conjunction with the remainder of Rock Chalk Park. It would not be appropriate to place a time limit on this Special Use Permit.

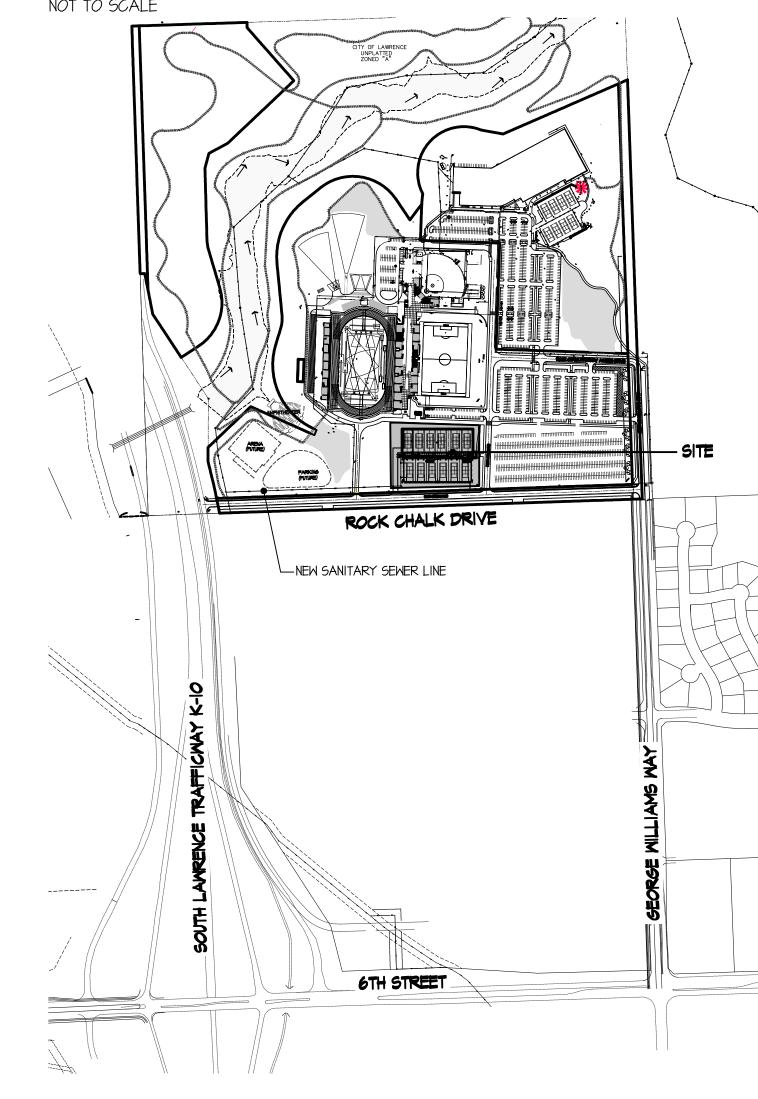
Staff Finding – The project provides ongoing sports, recreation, and entertainment opportunities for the community; therefore, it would not be appropriate to place a time limit on this Special Use Permit.

Conclusion

The proposed *Active Recreation* use, KU indoor/outdoor tennis facility, is compatible with, and appropriate for, this location and staff recommends approval of the Special Use Permit with the conditions noted.

KU TENNIS FACILITY





KU TENNIS FACILITIES SCALE: I" = 40'-0"

UNIVERSITY OF KANSAS ENDOWMENT - LOT I

PROJECT SUMMARY:

I.I CURRENT ZONING:

1.2 PROPOSED ZONING:

1.3 CURRENT USE: GENERAL ENTERTAINMENT & SPECTATOR SPORTS, ACTIVE + PASSIVE RECREATION FACILITY

I.4 PROPOSED USE: GENERAL ENTERTAINMENT & SPECTATOR SPORTS,

ACTIVE + PASSIVE RECREATION FACILITY 1.5 LAND AREA: 56.955 ACRES (2,480,943 SQ. FT. +/-) 1.6 PROJECT PROPOSED: SPORTS USES FOR THE UNIVERSTIY OF KANSAS

I.9 THE SHARED PARKING AGREEMENT AND MAINTENANCE RESPONSIBILITIES ARE PROVIDED IN A DEVELOPMENT

I.IO BUFFERYARD - EXISTING VEGETATION WHERE INDICATED ON THE PLAN CAN SERVE AS THE BUFFERYARD LANDSCAPING ALONG ROCK CHALK DRIVE. IN THE EVENT THE EXISTING LANDSCAPING IS REMOVED OR DAMAGED THE CITY HORTICULTURE MANGER WILL DETERMINE IF IT NEEDS REPLACED PER SECTION 20-1005. NEW TREES MAY BE PLANTED WITHIN THE SOUTHERN BUFFERYARD TO CREATE A NEW TREE ROW PER THE CITY FORESTRY MANAGERS'S SPECIFICATIONS.

I.II THE TENNIS COURT LIGHTS SHALL BE SHUT OFF NO LATER THAN II:30 PM

I.I4 EXTERIOR GROUND-MOUNTED OR BUILDING-MOUNTED EQUIPMENT INCLUDING, BUT NOT LIMITED TO, MECHANICAL EQUIPMENT, UTILITY BOXES AND METERS, SHALL BE FULLY SCREENED FROM VIEW OF ADJACENT PROPERTIES AND FROM STREET RIGHTS-OF-WAY (AS MEASURED 6 FT ABOVE GROUND LEVEL). SCREENING SHALL BE IN THE FORM OF LANDSCAPE PLANTING OR AN ARCHITECTURAL TREATMENT COMPATIBLE WITH THE ARCHITECTURE OF THE THE PRINCIPAL BUILDING.

I.I6 ALCOHOL SALES AND CONSUMPTION ARE PERMITTED ON THE PREMISES WITH APPROPRIATE LIQUOR LICENSING.

I.I7 SITE PLAN HAS BEEN DESIGNED TO COMPLY WITH THE PROVISIONS OF THE AMERICANS WITH DISABILITIES ACT ACCESSIBILITY GUIDELINES (ADAAG) FOR BUILDINGS AND FACILITIES, APPENDIX A TO 28CFR PART 36.

PROPERTY OWNERS OF RECORD:

RCP, LLC

PO BOX 928 LAWRENCE, KS 66044

LEGAL DESCRIPTION:

ROCK CHALK PARK ADDITION NO. I, LOT I, IN DOUGLAS COUNTY, KANSAS.

ADDITIONAL EVERGREENS TO BE PLACED BETWEEN EXISTING STREET TREES ALONG ROCK CHALK DRIVE. ACCEPTABLE SPECIES WOULD BE, PICEA ABIES (NORWAY SPRUCE), THUHA PLICATA (GREEN GIANT ABORVITAE), PINUS STROBUS (WHITE PINE).

REFER TO LIGHTING PLAN SUBMITTED SEPARATELY.

PROJECT SITE: 56.955 ACRES (2,480,943 SQ. FT. +/-)

EXISTING SUMMARY:

PROPERTY SURFACE SUMMARY:

SUMMARY AFTER INITIAL PHASE PROJECT COMPLETION TOTAL PAVEMENT: TOTAL PAVEMENT: 645*,*839 14.830 672,312 1,808,631 TOTAL IMPERVIOUS: 15.434 TOTAL IMPERVIOUS: 782,247 TOTAL PERVIOUS: TOTAL PERVIOUS: TOTAL PROPERTY AREA: 2,480,943 TOTAL PROPERTY AREA:

IMPERVIOUS SURFACE INCREASES FROM 27% TO 32%

BUILDING AREA SUMMARY:

EXISTING BUILDINGS ON LOT 1: SOFTBALL, <u>Existing</u> TRACK&FIELD/SOCCER, FACILITIES BLDG., INDOOR BUILDING AREA: SOFTBALL, TICKETING AND ENTRY.

TENNIS FACILITY

PARKING INFORMATION:

- 2.1 PARKING REQUIRED: ACTIVE RECREATION FACILITY
- REFER TO PARKING REQUIREMENT MEMO SUBMITTED SEPARATELY.

2.2 THERE ARE NO ADDITIONAL PARKING SPACES PLANNED FOR THE TENNIS FACILITY

- 2.3 NON-SPORT AND NON-ATHLETIC RELATED EVENTS, LOCATED WITHIN THE FACILITIES OR IN THE
 - PARKING LOTS, SHALL REQUIRE APPROVAL THROUGH THE CITY'S SPECIAL EVENT PERMIT PROCESS. NON-SPORT AND NON-ATHLETIC RELATED ACTIVES INCLUDE, BUT ARE NOT LIMITED TO:

LOCATION MAP:

- A. MUSIC CONCERTS, B. FESTIVALS,
- C. FAIRS,
- D. BBQ COOK-OFFS,
- E. FARMERS' MARKETS F. RACING AND VEHICLE EXHIBITIONS: BMX AND MOTOCROSS RACING, TRUCK AND TRACTOR
- 2.4 ALL FACILITIES WILL NOT BE USED SIMULTANEOUSLY.
- 2.5 THE PLANNING DIRECTOR SHALL APPROVE THE NUMBER OF PARKING SPACES PROVIDED ON THE PLAN AND THE USE OF SHARED PARKING.
- 2.6 A DETAILED PARKING/SHUTTLE BUS PLAN WILL BE PROVIDED AND WILL BE DEVELOPED BETWEEN KU AND THE CITY FOR LARGER EVENTS.

SUP-15-00334

REVISION TO SUP-12-00225

Approved and Released Approval Date:_ Release Date:_ City of Lawrence Douglas County Asst./Director:

123 W. 8th STREET LAWRENCE, KS 66044 OFFICE: 785.832.0804 FAX: 785.832.0890

© PAUL WERNER ARCHITECTS, L.L.C THIS DRAWING IS COPYRIGHTED WORK BY PAUL WERNER ARCHITECTS L.L.C. THIS DRAWING MAY NOT BE PHOTOGRAPHED WITHOUT THE WRITTEN PERMISSION OF PAL WERNER ARCHITECTS L.L.C.

PROJECT # 215-410 MAY II, 2015

RELEASE: REL. I.O 7.08.2015 7.13.2015 REL. I.I REL. I.2 8.12.2015 REL. 2.0 8.27.2015

123 W. 8th STREET SUITE B2 LAWRENCE, KS 66044 OFFICE: 785.832.0804 FAX: 785.832.0890

© PAUL WERNER ARCHITECTS, L.L.C.
THIS DRAWING IS COPYRIGHTED WORK BY
PAUL WERNER ARCHITECTS L.L.C. THIS
DRAWING MAY NOT BE PHOTOGRAPHED,
TRACED OR COPIED IN ANY MANNER
WITHOUT THE WRITTEN PERMISSION OF PAUL WERNER ARCHITECTS L.L.C.

TENNIS ROCK CHAL

PROJECT # 215-410 MAY II, 2015

X

RELEASE: REL. I.O 7.08.2015 REL. I.I 7.13.2015 REL. 1.2 8.12.2015 REL. 2.0 8.27.2015



MEMORANDUM

From: Paul Werner

To : Scott McCullough

Re : Lawrence Sports Village – Parking

Date: November 26, 2012 – Revised August 26, 2015

CC : Mary Miller

Thomas Fritzel John Wilkins

This information was taken from Gould Evans memo to City Staff dated June 11, 2012. It has been revised based on Rock Chalk Park configuration.

Parking

We analyzed the site based on anticipated usage. It should be noted that we did not evaluate based on the largest anticipated events such as the Kansas Relays, where the total capacity could be 10,000 people, or more.

Number of Cars Projected

Typical Recreation Center Daily Usage (Non-Tournament)	218
Basketball Tournament (8 Courts; 1,920 Fixed Seats; at 1 Car/3 Seats)	640
Volleyball Tournament (16 Courts; 1,920 Fixed Seats; at 1 Car/3 Seats)	640
Soccer Event (Avg. KU League Attendance 900; at 1 Car/3 Seats)	300
Track Event (Avg. KU League Attendance 4,000; at 1 Car/3 Seats)	1,333
Recreation Center at 20% Usage During a Large Tournament	42
Softball Event (Avg. KU League Attendance 900; at 1 Car/3 Seats)	300
Tennis (Per memo dated 06.30.15; 72 spaces required)	72

Provide paved parking spots to accommodate any of the following three scenarios:

•		Current	With Tennis
•	Typical Recreation Center Daily Usage + Soccer Event	518	590
•	Large Basketball Tournament + Reduced Recreation Center (20% Usage) +	982	1,054
	Soccer Event or Softball Event		
•	Large Volleyball Tournament + Reduced Recreation Center (20% Usage) +	982	1,054
	Soccer Event or Softball Event		

Recommendation

- 1. Provide 1,100 paved parking spaces.
- 2. Provide additional overflow parking (lawn) of 600 +/- to accommodate an average track event plus a typical recreation center daily usage.



MEMORANDUM

From: Paul Werner

To Scott McCullough

Re Lawrence Sports Village - Parking

Date June 30, 2015

CC Mary Miller, Thomas Fritzel

This information is in addition to the memorandum from Gould Evans to City Staff dated June 11, 2012 and a memorandum dated November 26, 2012.

This memorandum is to address parking requirements for a new Tennis Center located at RCP.

The Tennis Facility will consist of 6 indoor and 6 outdoor courts. In addition to this being KU's home court, this facility will be open to the public through memberships.

The City's Development Code is not clear on what the parking count should be for this facility.

Our recommendation is the following:

4 people per court = $4 \times 12 = 48$. Common area of 12,000 sq ft @ 1/500 sq ft = 24 Total parking required.... 72 spaces.

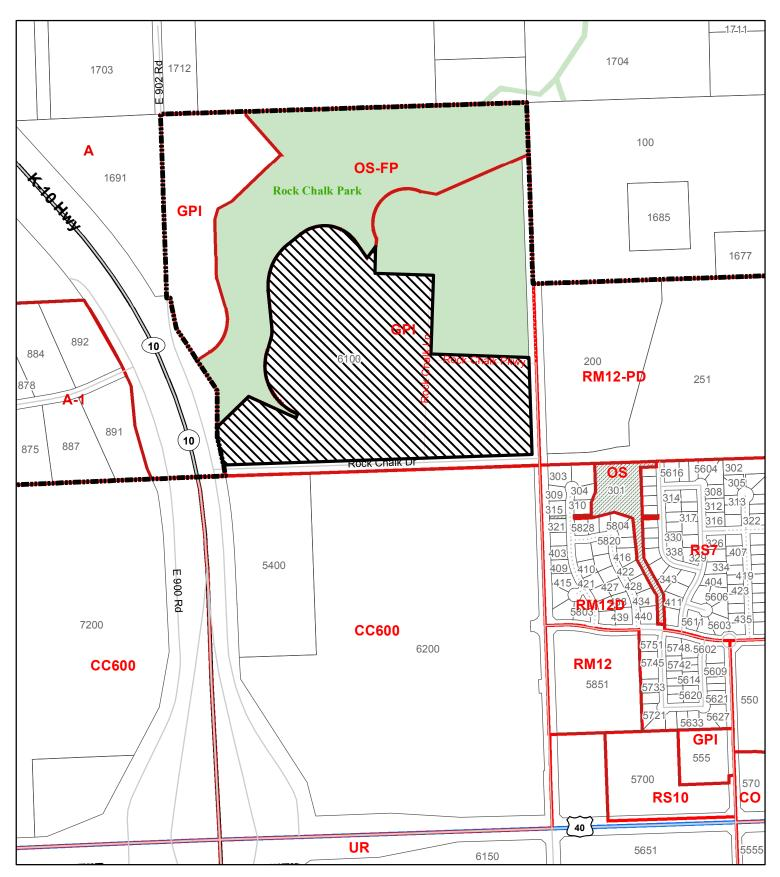
Parking

The Memorandum dated November 26th, 2012 recommended that we provide 1100 paved parking spaces and an additional 600 overflow, grass spaces.

All of the information provided as far as parking acknowledges that for the Kansas Relays there will not be enough parking and that it will take an organized effort of shuttles or additional locations to park and provide spectators a shuttle to ride to the event.

Onsite there is currently 1394 paved parking spaces and 700 overflow, grass, parking spaces available.

In our opinion the addition of tennis does not currently warrant any additional paved parking spaces.



SUP-15-00334: Special Use Permit for an Indoor/Outdoor KU Tennis Center Located at 6100 Rock Chalk Drive





PETEFISH, IMMEL, HEEB & HIRD, LLP

Attorneys at Law

Est. 1915

John J. Immel* Richard W. Hird** Thomas H. Johnson** Cheryl L. Denton** Terence E. Leibold**

Olin K. Petefish (1912-2001) Jeffrey O. Heeb (retired) 842 Louisiana Street P.O. Box 485 Lawrence, KS 66044-0485 (785) 843-0450 Tel (785) 843-0407 Fax www.petefishlaw.com rhird@petefishlaw.com

September 17, 2015

Lawrence/Douglas County Planning Commission c/o Scott McCullough, Director Planning and Development Services

Via email: smccullough@lawrenceks.org

Re: SUP-15-00334

Special use Permit for Rock Chalk Park Tennis Facility

Dear Chairman Britton and Commissioners,

I represent Jack Graham, who resides at 1685 E 1000 Road, Lawrence, Kansas 66044, which is adjacent to part of the East property line of Rock Chalk Park. I am writing to express my client's concerns with the lighting plan for the proposed KU Tennis Facility, as set forth in SUP-15-00334.

The ambient light, and particularly the glare, from the lights around the stadiums in Rock-Chalk Park are significant problems for my client, but the glare from the City's tennis court lights is even worse. Because of this experience, my client asks that the Planning Commission carefully consider its duty to mitigate the adverse impacts of the tennis court lights to the maximum extent feasible. The Staff Report (p.7) correctly recites the obligation of the City to mitigate adverse impacts of lighting, as set forth in Section 20-1103(e)(5) of the Development Code:

Lighting shall be designed, to the maximum extent feasible, to minimize adverse impacts on traffic safety and nuisance impacts on R-zoned property. Mitigation can be required via extra landscaping, earlier shut-off times for the lights, cutoff fixtures (where feasible) and other techniques.

My client appreciates and supports Staff's position that the hours of operation should be limited to the same hours of operation for the City tennis courts (10:30 p.m. Sunday through Thursday and 11:00 p.m. on Friday and Saturday). The exception for "... unless there is a tournament that runs past that time" could be worded more precisely, but is acceptable in theory.

However, issuance of the SUP should be further conditioned upon the applicant demonstrating that the shields on the lighting fixtures are the best available shields to mitigate glare to "the maximum

^{*}Admitted in Kansas

^{**}Admitted in Kansas and Missouri

extent feasible." The Staff Report indicates the lighting fixtures and shields are the same type that were installed on the City tennis courts, but the Staff Report does not indicate whether the applicant or Staff has investigated whether there are other, more effective fixture shields available. My client respectfully submits that under Section 20-1103(e)(5) of the Development Code, the City has the obligation to make that inquiry before approving the proposed lighting. The fact that the fixtures are the same as the fixtures used on the City tennis courts does not satisfy the requirement of the Development Code unless the City investigated and determined that at that time, no other, more effective shields were available, and that since that approval, no other, better shields have become available.

Thank you for your service to the community. Should you have any questions, please do not hesitate to contact me.

Sincerely,

Richard W. Hird

Petefish, Immel, Heeb & Hird, LLP

cc: Mary Miller (via email)

PLANNING COMMISSION REPORT Regular Agenda -Public Hearing Item

PC Staff Report 9/21/15

ITEM NO. 2A: PRELIMINARY DEVELOPMENT PLAN FOR 6th & MONTEREY WAY PCD MORGAN ADDITION; 800 MONTEREY WAY (MKM)

PDP-15-00378: Consider a revised Preliminary Development Plan for a multi-use development consisting of *Multi-Dwelling Structures*, a *Detached Dwelling*, and *Construction Sales and Services* and associated variance from building setback requirement. 6th & Monterey Way PCD Morgan Addition, located on approximately 2.5 acres at 800 Monterey Way. Submitted by Allen Belot Architect, for Robert J. and Beverly G. Morgan, property owners of record.

STAFF RECOMMENDATION ON VARIANCE: Planning Staff recommends approval of the variance from the side setback and the rear and peripheral setback to allow the following to be located within the required setbacks:

- 1. The existing residence and proposed addition located within 12 ft 4 in of the east property line.
- 2. The proposed shop to be located within 21 ft of the south property line, subject to the following condition:
 - a. Installation of a 6 ft privacy fence to the south of the shop and associated access drive to provide screening from the residential property to the south.

STAFF RECOMMENDATION ON PRELIINARY DEVELOPMENT PLAN: Planning Staff recommends approval of the Preliminary Development Plan based upon the findings of fact presented in the body of the staff report and subject to the following conditions:

- 1. If the City Commission approves the connection of the shared access drive to Comet Lane, the sidewalk along the shared access drive will be extended to Comet Lane, the shared access drive shall be named, and the shared drive will be constructed to connect with Comet Lane.
- 2. Provision of a revised Preliminary Development Plan with the following changes:
 - a. Include a listing of the uses which are permitted in the PDP with the revised uses in the A-2 Phase: *Detached Dwelling* and *Construction Sales and Services*.
 - b. Show the complete PCD in the Preliminary Development Plan or provide a copy of the most recently approved PDP along with the revised PDP for this property.
 - c. If the City Commission approves the connection to Comet Lane, list the name of the shared access (private street) and show the shared access/private street and sidewalk being extended to connect to Comet Lane.
 - d. Revise the Interior Parking Lot Landscaping requirement.
 - e. Make revisions to the sanitary sewer and water lines/easements per the City Utilities Department's approval.
 - f. Note the amount of Common Open Space that is being provided and the percentage of the total site area that it includes and revise the pervious surface figure in the site summary.
 - g. If the variance from the southern setback is approved, show and label a fence to the south of the shop and associated access drive.

Applicant's Reason for Request: "This is the last undeveloped parcel remaining in the Sixth & Monterey PCD which was originally approved two decades ago. The property owners under this application were the same owners under the original approval and all subsequent revisions now desire to develop their property."

KEY POINTS

- The property is one of a few remaining undeveloped parcels in the 6th & Monterey Way PCD. (Figure 1)
- The property was included in the previous Preliminary Development Plans for the 6th & Monterey Way PCD, with the first PDP being approved by the City Commission in 1988 and the most recently revised PDP being approved on October 12, 2004. As the development began prior to the adoption of the 2006 Development Code it is being processed under the requirements of the pre-2006 Code.
- The Sixth & Monterey Development was divided into phases, and the Preliminary Development Plans list permitted uses per each phase. Prior to the adoption of the 2006 Development Code, it was necessary to rezone to change the permitted uses. The 2006 Development Code allows changes to be made with a revised Preliminary Development Plan unless the uses were restricted by Zoning Ordinance. As the use restrictions were listed only on the Development Plans, this revised Preliminary Development Plan will revise the permitted uses as well as provide the site layout.
- The property owners in the overall Planned Commercial Development did not waive their right to approve or disapprove of changes to the development; therefore their written approval of the revised PDP is required. This has been provided.
- The City Commission denied the subject property access to Comet Lane with the approval of the benefit district for the improvement of 7th Street from Comet Lane to Monterey Way and Comet Lane south of W 6th Street on February 8, 2000. Staff is requesting the City Commission to reverse this decision and allow the proposed development to have access to Comet Lane to improve traffic circulation through the area and provide 2 access points for emergency vehicles.



Figure 1. Area within the 6th and Monterey Way PCD is outlined. The subject property is highlighted. Area between access drive and end of Comet Lane is circled.

FACTORS TO CONSIDER

- Compliance with the *City of Lawrence Land Development Code*, including the purpose of Planned Developments (Section 20-701).
- Conformance with Horizon 2020.

ASSOCIATED CASE

• PF-15-00380: Final Plat for Morgan Addition. The Preliminary Development Plan serves as the Preliminary Plat. A Final Plat has been submitted concurrently with the Preliminary

Development Plan and is being considered by the Planning Commission at the September meeting.

OTHER ACTION REQUIRED

- City Commission approval of the Preliminary Development Plan.
- Planning Commission approval of the Final Plat.
- City Commission acceptance of dedications shown on the Final Plat.
- Submittal of a Final Development Plan for Planning Commission approval.
- Recording of Final Development Plan with the Douglas County Register of Deeds.
- Building permits must be obtained prior to construction.

PUBLIC COMMENT

Several public comments were received regarding this development prior to the printing of this staff report. Concerns raised included: green space buffer and trees along Monterey Way and the South side of the property for the existing residences on Elizabeth Ct; impact of lighting on nearby properties; possibly switching the development so the parking is on the south side of the property; height of buildings, preference stated for two-story rather than three-story buildings; increased traffic; drainage.

The applicant discussed these concerns with the property owners and made several changes to the plan. The apartments were revised from three-story to two-story buildings. The buildings are pulled back from Monterey Way approximately 46 ft, but a stormwater detention pond is required in this location so it isn't possible to protect many of the trees in this area. The applicant provided a tree protection and replacement plan on the Development Plan to insure mature trees on the south side of the property are protected as much as possible. Lighting issues will be addressed with the submittal and review of the Photometric Plan with the Final Development Plan.

GENERAL INFORMATION

Current Zoning and Land Use: PCD-[6th & Monterey Way] (Planned Commercial

Development) District; Construction Sales and Services, Detached Dwelling. Property has development approval for Multi-Dwelling Structure.

Surrounding Zoning and Land Use: To the north:

PCD-[6th & Monterey Way] (Planned Commercial Development) District; *Multi-Dwelling Structures*.

To the west:

RS7 (Single-Dwelling Residential) District; *Detached Dwellings*.

To the east:

PCD-[6th & Monterey Way] (Planned Commercial Development) District; *Construction Sales and Services*,

To the south:

RM24 (Multi-Dwelling Residential) District; *Duplex*

residences.(Figure 2)

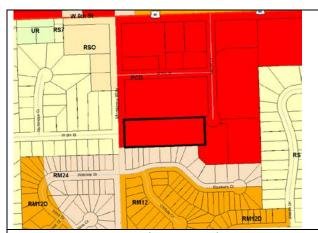


Figure 2a. Zoning in the area. Subject property is outlined.



Figure 2b. Land use in the area. Subject property is outlined.

Area

Gross Area 2.29 acres (99,980 sq ft)

Right-of-Way

No additional right-of-way being dedicated with this project

or the associated Morgan Addition Final Plat

Net Area 2.29 acres (99,980 sq ft)

Lot 1 Block 1, Morgan Addition; pending approval of Morgan

Addition Final Plat.

Legal Description Section 34 Township 12S Range 19E Beginning at point 881

ft south of NW Corner of NE 1/4 Ten east 580 ft, north 185

ft, west 580 ft, then south S to point of beginning.

SITE SUMMARY	Y Existing Prope		Change		
Land Use:	Detached Dwelling, Construction Sales and Service	Multi-Dwelling Structure; Detached Dwelling; Construction Sales and Service	Change in use		
Land Area:	99,980 sq ft	99,980 sq ft			
Building Area:	4,630 sq ft	16,640 sq ft	+12,010 sq ft		
Pavement Area:	5,350 sq ft	30,815 sq ft	+25,465 sq ft		
Impervious Area:	9,980 sq ft	47,455 sq ft (47.5%)	+37,475 sq ft		
Pervious Area:	90,000 sq ft	52,525 sq ft	- 37,475 sq ft		

Parking Summary					
Use	Use Req. per Article 9 Parking Required		Parking Provided		
Detached Dwelling	2 spaces per dwelling unit	2 spaces	2 spaces		
Multi-Dwelling Structure	1 space per bedroom PLUS 1 space per 10 units for guest parking	 21 one-bedroom apts 12 two-bedroom apts (45 bedrooms / 33 units) 49 spaces 	49 spaces		
Construction Sales & Services	1 space per each 500 sq ft of floor area PLUS 1 space per acre of outdoor storage or4 assembly	 1200 sq ft building/3 spaces No outdoor storage or assembly area 3 spaces 	3 spaces		
TOTAL		54 spaces	54 spaces		
ADA Accessible Spaces	Detached Dwelling: not required Multi-Dwelling: parking lot with 51-75 spaces requires 3 ADA spaces with 1 being van accessible Construction Sales & Services: none required as business does not include customer activity on site	3 ADA spaces with 1 being van accessible	3 ADA spaces all van accessible		
Bicycle Parking	Detached Dwelling: no requirement Construction Sales & Services: 1 per 10 auto spaces Multi-Dwelling Structure: 1 per 4 auto spaces	Construction Sales & Services: 1 Multi-Dwelling Structure: 13 spaces	Construction Sales & Services: 1 Multi-Dwelling Structure: 12 spaces		

STAFF ANALYSIS

The subject property, addressed as 800 Monterey Way, contains approximately 2.5 acres and is located south of W 6th Street and east of Monterey Way. This property has been part of the Sixth & Monterey Way PCD since its inception. The original plan intended for this area to be developed with apartments; however, the plans now include retaining the existing residence located at the eastern edge of the property. The existing contractor shop will be demolished and a combination automobile garage for the residence and contractors shop will be constructed to the west of the existing house. The remainder of the property will be developed with the previously approved multi-family dwellings.

The previously approved Preliminary Development Plans divided the development by Phases and listed the permitted uses per Phase. The subject property was listed as Phase A-2 in the Preliminary Development Plans. The Development Plan provided this list of permitted uses for this Phase:

Use Group 4. Residential – Multi-Family: Medium and high density multi-family residences.

1. Residential Uses Multi-family dwelling, including duplex

Rooming and/or boarding house Single-family attached dwelling (row house or townhouse) Bed & Breakfast Establishment

3. Accessory Uses

Use Group 9. Professional Offices

Offices for medical, professional and governmental purposes and accessory use, not including retail sales to the public, that are of a nature that may be located adjacent to combined with residential uses without harmful effects to said residential uses.

- 1. Medical and Related Offices
- 2. Professional and Governmental Offices
- 3. Veterinarian
- 4. Financial Institutions
- 5. Other Offices
- 6. Accessory Uses

This revised Preliminary Development Plan proposes a revision to this list of permitted uses to include *Detached Dwelling* and *Construction Sales and Services*. These uses are both permitted in the PCD-2 District and were not restricted through the zoning ordinance; therefore, the permitted uses can be revised with a revised Preliminary Development Plan. The plan should include a revised sheet showing the uses which are permitted/proposed in the A-2 Phase.

The most recently approved PDP shows 4 two-story multi-dwelling buildings on the south side of the property with parking to the north. This plan keeps the general building layout but reduces the number of structures to 3 with a total of 33 dwelling units. Per Section 20-701(f)(3)(ii) of the Development Code, residential density for Planned Developments is calculated based on the number of bedrooms in each apartment. With this calculation, the density of a 12 unit apartment building would be greater for a building with 12 four-bedroom apartments, than 12 one-bedroom apartments. The residential density of this development would be calculated as: 21 one-bedroom units x .4 dwelling unit = 8.4 dwelling units; 12 two-bedroom units x .6 dwelling unit=7.2 dwelling units for a total of 15.6 or 16 dwelling units.

As noted earlier, the plan modifies the lot layout to add the *Detached Dwelling* and *Construction Sales and Services* uses.

The proposed Preliminary Development Plan has been evaluated based upon findings of fact and conclusions per Section 20-1304(d)(9) of the Development Code for the City of Lawrence, requiring consideration of the following nine items:

1) The Preliminary Development Plan's consistency with the Comprehensive Plan of the City.

This planned development was zoned and received preliminary approval prior to the adoption of the Comprehensive Plan for Lawrence, Horizon 2020. The Future Land Use Map, (page 3-4) shows this area as Medium Density/High Density Residential and Commercial. The proposed development will consist of a mix of uses: medium density residential (apartments); commercial (construction shop); and low density residential (detached dwelling). The area is adjacent to multi-dwelling or commercial uses within the PCD to the north and east and to medium density residential to the south. Low density residential uses are located west of the property across Monterey Way.

Recommendations from *Horizon 2020* related to this development are listed below with staff discussion following in red.

Residential Land Use Goals and Policies; Medium and Higher Density Residential Land Use

Goal 2: Create a Functional and Aesthetic Living Environment.

Policy 2.1: Preserve natural features such as natural drainageways, ridgelines and stands of mature trees through sensitive site layout and design.

Policy 2.3 Higher-density residential areas shall be screened from lower-density areas. Where possible, natural barriers and dense vegetation and/or berms shall be used.

Multi-Dwelling development was previously approved on this site. The development is being located in the same area and general configuration as shown on the previously approved plans with the exception of approximately .6 acres on the eastern portion of the property. The existing house will remain on this .6 acres and a combination contractor shop/garage will be constructed. The current plan utilizes two story buildings which will be set back approximately 47 ft from Monterey Way. The buildings will be oriented so the side of one building faces Monterey Way. The parking lot will be screened with a continuous hedge of evergreen shrubs and street trees will be planted along Monterey Way.

The applicant designated an area along the south property line as an area for 'tree protection' and noted the steps to be taken during construction to maintain the trees in this area. Some of these trees, however, are located within a 10 ft utility easement. It is the goal of the applicant to maintain all the trees along the south property line, but if utility work is required in this area, trees within or near the utility easement may be damaged or removed. The plan notes that if trees identified for preservation are destroyed or damaged they shall be replaced by similar trees on a 1:1 basis. It will be necessary to locate replacement trees out of any utility easements.

Policy 5.4 Ensure Adequate Ingress and Egress

The site design of a residential development should accommodate multiple points of access (direct and indirect), with attention to directing vehicular traffic to and from a development to collector and/or arterial street/roads.

The original development plan included a shared access easement connecting Monterey Way to Comet Lane. However, the property was not included in the Benefit District for improvements to extend Comet Lane and the City Commission minutes for the Benefit District note that the subject property was not permitted to have access to Comet Lane. (See Attachment) Staff and the applicant are requesting that the City Commission reverse this decision and allow the subject property access to Comet Lane to improve traffic circulation and provide multiple points of access for Fire/Emergency vehicles.

<u>Staff Finding</u> – The proposed development complies with the general residential land use provisions found in *Horizon 2020*.

2) Preliminary Development Plan's consistency with the Planned Development Standards of Section 20-701 including the statement of purpose.

The purpose statement includes the following (staff comments follow in *italics*):

a) Ensure development that is consistent with the comprehensive plan.

As discussed previously, the development is consistent with the comprehensive plan.

- b) Ensure that development can be conveniently, efficiently and economically served by existing and planned utilities and services.

 City utilities and services currently serve the area and can be conveniently and economically extended to serve the proposed development.
- c) Allow design flexibility which results in greater public benefits than could be achieved using conventional zoning district regulations.

 This area was zoned and partially developed as a Planned Commercial District prior to the adoption of the 2006 Development Code. The property is being developed per the standards of the Development Code and the standards for Planned Developments in the pre-2006 Code. The development consists of a mix of uses which would not be possible under conventional zoning district regulations but is in keeping with the remainder of the planned development.
- d) Preserve environmental and historic resources.

 There are mature trees on the property. The plan proposes to protect trees along the south side of the property as much as possible, given that the southern 10 ft lies within a Utility Easement.
- e) Promote attractive and functional residential, nonresidential, and mixed-use developments that are compatible with the character of the surrounding area. The development will utilize 2 story apartments, similar to those approved with the previous PDPs. This is similar to the development to the north. Development to the south consists of single story duplex residences. The project will maintain a back-to-back orientation with these residences. (Figure 3)



Figure 3. Development in the area. Two story multi-dwelling development to the north, single-story duplex development to the south, and a mix of one- and two- story single-dwelling residences to the west of Monterey Way. Other structures in the area include a contractors shop to the east.

The proposed development, as conditioned, meets the standards for a Planned Development in Section 20-701.

Section 20-701(d) states that all of the standards of the Development Code apply to development within a PD District except as expressly authorized by regulations of Section 20-701. The dimensional standards of the PCD-[6th and Monterey Way] District are:

Minimum Lot Area	4,000 sq ft
Minimum Lot Width	40 ft
Front Setback	15 ft
Side Setback	10 ft between buildings
	20 ft from property line for detached or
	semi-detached buildings
Rear Setback	25 ft for residential
	35 ft for commercial
Peripheral Boundary	30 ft*
Common Open Space	20% of site
Maximum Height	As approved by Planning Commission

^{*}The peripheral boundary applies to the perimeter of the Planned Development but does not apply where a planned development is proposed adjacent to an existing planned development which provides the minimum peripheral setback.

The structures comply with these setbacks with the exception of the detached home and the proposed single-story shop. The applicant is requesting a variance from the setback requirements to allow the existing detached home to maintain the existing 12 ft 4 in setback from the east property line and to allow the proposed single story shop to extend to within 21 ft of the south property line. This would encroach into the required peripheral and rear setbacks. The applicant indicated that the proposed design will provide room for vehicles with equipment to maneuver in and out of the shop without impacting the required parking. Locating the shop behind the garage keeps it behind the existing residence and proposed apartment building to the west and creates a more aesthetically pleasing site. Per Section 20-1007(E) of the pre-2006 Code, the Planning Commission may approve lesser setbacks, provided that special building code requirements apply if buildings are to be located closer than 10 ft apart. The buildings will maintain or exceed the 10 ft separation.

Sidewalks are required along both sides of streets, public or private. A sidewalk is provided along the south side of the shared access; however it does not extend east of the multi-dwelling residences. The applicant requested that the sidewalk not be required to be extended further to the east if there is no connection permitted to Comet Lane. However, if access to Comet Lane is permitted, the sidewalk will be extended to connect to Comet Lane to the east.

The landscaping requirements in Article 10 of the Development Code apply to this project. Landscaping is reviewed generally with the Preliminary Development Plan, but is reviewed in greater detail with the Final Development Plan. The required number of street trees is being provided along Monterey Way. The plan lists an interior landscape requirement of 60 sq ft of landscaping per parking space. The Code was revised to require 40 sq ft of landscaping per parking spaces. The plan should be revised to note that the 49 parking spaces would require 1960 sq ft of landscaping. The amount of interior parking lot landscaping provided exceeds that required by Code.

The amount of perimeter parking lot landscaping provided meets the Code requirements, but isn't listed on the plan. The species should be revised to create a continuous hedge of evergreen shrubs. These changes can be made on the Final Development Plan.

The Development Code requires bufferyard landscaping between uses in different zoning districts. The property has commercial zoning but the portion that is adjacent to other zoning districts is being developed with *Multi-Dwelling Structures*. The required bufferyard will be calculated based on the proposed use, rather than the zoning. The property to the south is zoned for Multi-Dwelling use and is developed with *duplex* residences. The property to the west is zoned for Single-Dwelling use and is developed with *detached dwellings*. Based on the existing zoning and land uses, a Type 1 Bufferyard is required along the west property line. A 25 ft wide Type 1 Bufferyard requires 2 trees and 5 shrubs per 100 linear ft of frontage. The west side of the property has 185 ft of frontage, therefore 4 trees are required and 10 shrubs. Street trees may count toward bufferyard landscaping; however, at least half of the trees and shrubs are required to be evergreen species. As street trees are shade trees, 1 evergreen tree is required in addition to the street trees and 5 evergreen shrubs should be located in the bufferyard area as well. This will be provided with the Final Development Plan.

The shop represents a more commercial or industrial use and will encroach into the required rear setback and peripheral setback. Additional screening landscaping along the rear of the property may not be possible given the utility easement in this location. Staff recommends the installation of a fence behind the shop and its access drive to provide buffering between this use and the adjacent residence to the south.

The parking provided is compliant with the Development Code, as shown in the parking table

<u>Staff Finding</u> – The proposed Preliminary Development Plan is consistent with the Statement of Purpose of Planned Developments and, with the requested variances and as conditioned, is consistent with the standards of Section 20-701 of the Development Code.

3) The nature and extent of the common open space in the Planned Development. Per Section 20-701(j), at least 20% of the total site area shall be designated as Common Open Space. Common Open Space is area that is designed for the use and enjoyment of all tenants, residents, or users of a site. 50% of the Common Open Space is to be developed as Recreational Open Space which can include picnic tables, ball fields, walking areas, pedestrian seating, etc.

The Common Open Space shown on the plan covers more than 20% of the site. The plan should note the area within the Common Open Space and the percentage of the site. The Common Open Space is large enough to facilitate recreational uses and the placement of picnic tables and other amenities. (Figure 4)

<u>Staff Finding</u> – The proposed Preliminary Development Plan provides Common Open Space which has been determined to fulfill the purpose and intent of the Planned Development Standards.

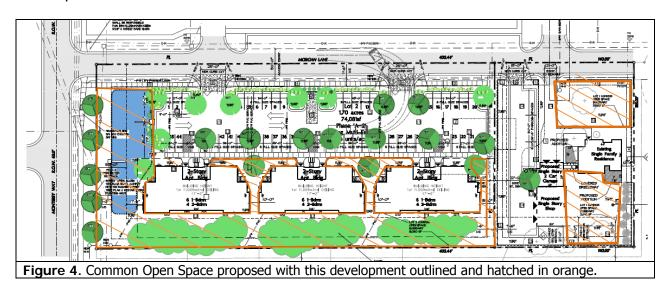
4) The reliability of the proposals for maintenance and conservation of the common open space.

<u>Staff Finding</u> –The property owner will maintain the common open space in conjunction with the required landscaping on the property.

5) The adequacy or inadequacy of the amount and function of the common open space in terms of the densities and dwelling types proposed in the plan.

The common open space is provided in large enough areas to serve as recreational open space and to provide open space for the residents on the property.

<u>Staff Finding</u> – The amount and function of the common open space is adequate for this development.



6) Whether the Preliminary Development Plan makes adequate provisions for public services, provides adequate control over vehicular traffic, and furthers the amenities of light and air, recreation and visual enjoyment.

The plan proposes connections to the public utilities which are available to serve the development in the area. Access into the site will be taken from the shared access drive to the west. Parking is located on the north side of the buildings. Landscaped setbacks and landscaping within the interior and perimeter of the parking lots will further the amenities while accommodating the mixed use development.

<u>Staff Finding</u> – Adequate provisions for public services, vehicular traffic, light, air, and visual enjoyment have been provided.

7) Whether the plan will measurably and adversely impact development or conservation of the neighborhood area by:

a) doubling or more the traffic generated by the neighborhood;

The project will increase traffic in this area as development on the property will increase. The previously approved development plan permitted 36 dwelling units on this property with an unspecified number of bedrooms but if 3 or 4 bedroom apartments were used there would be 108 to 144 bedrooms. The current plan proposes one detached home, 30 dwelling units with a total of 42 bedrooms, and a construction shop. The amount of traffic being proposed should be very similar to that which would occur with the development on the previously approved plans.

b) proposing housing types, building heights or building massings that are incompatible with the established neighborhood pattern; or

The development proposes two story apartment buildings, a single story construction shop and an existing single story detached residence. The buildings will be oriented away from the residences to the south and separated by a 30 ft peripheral boundary. The building types, heights and massings are compatible with the established neighborhood pattern.

c) increasing the residential density 34% or more above the density of adjacent residential properties.

The property to the west of Monterey Way has a maximum density of 7,000 sq ft lots or 6.2 dwelling units an acre. The property to the south of the subject property is permitted a maximum density of 24 dwelling units an acre but has been developed to an approximate density of 6 dwelling units per acre. The revised development plan proposes a residential density of 16 dwelling units (when calculated with the weighted density provision in Section 20-701) on 1.7 acres or 9.4 dwelling units per acre. This equates to 33 dwelling units under the standard calculations or 19.4 dwelling units per acre. This is more than 34% increase above the density of adjacent residential properties; however, it is less than is currently approved for this property. As the proposed revised plan reduces the density by reducing the number of buildings and dwelling units, it is seen as more compatible with the adjacent residential properties than the currently approved plan.

<u>Staff Finding</u>-- The Preliminary Development Plan is not expected to have measurable and adverse impact on the development or conservation of the neighborhood area.

8) Whether potential adverse impacts have been mitigated to the maximum practical extent.

The use is similar to adjacent uses. A photometric plan will be provided and reviewed with the Final Development Plan to insure that spillover light onto the right-of-way or other properties is within the limits set by Code. The development will utilize an existing shared access drive and will not require any new access points to the adjacent street network. Potential adverse impacts have been mitigated as much as possible.

<u>Staff Finding</u> – As the use is a mixed use within a developed mixed use area, little adverse impact is anticipated. Exterior lighting will comply with the Development Code lighting standards and no new access points are required on the adjacent streets.

9) The sufficiency of the terms and conditions proposed to protect the interest of the public and the residents of the Planned Unit Development in the case of a plan that proposes development over a period of years.

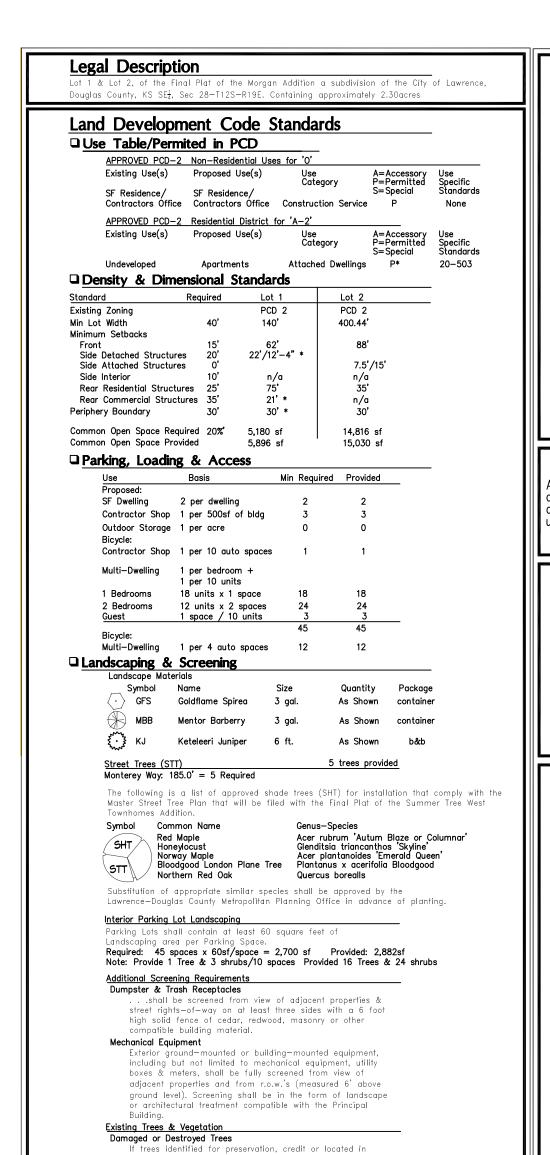
Staff Finding- A phased development has not been proposed.

Staff Review and Conclusion

The proposed Preliminary Development Plan varies from the previously approved development plan by reducing the number of apartment buildings from 4 to 3 so the existing residence can remain and a new contractor shop/garage be constructed to the west of the house. The property will be divided into 2 lots with the Morgan Addition Final Plat so the home, garage, and contractor shop are on one lot and the apartments are on another lot. The revised Preliminary Development Plan, with the variance requested and as conditioned, is compliant with the Development Code and will result in a development that is compatible with the land uses in the area.

There are minor technical landscaping and other details that will be finalized with the Final Development Plan, but the Final Development Plan will conform to the Preliminary Development Plan. Any substantial changes would require submittal of a revised Preliminary Development Plan.





☐ General Development Standards

ornamental & evergreen trees.

20-1103 Outdoor Lighting Outdoor lighting fixtures shown thus 👑 = 175W H.I.D. Wall Paks Outdoor/security lighting shall be restricted to wall mount units as shown & shall confine light emitted by each fixture to the site on which they are Any Pole mounted or higher wattage than specified above lighting shall be prohibited prior to submission & approval of a revised site plan including

photometrics for proposed revised lighting. Fixtures shall be screened to

easements are destroyed or damaged, they shall be replaced by similar trees on a 1:1 basis. Replacement trees shall be

minimum 4" caliper for deciduous or 8 feet in height for

prevent off-site glare. ☐ Stormwater Management

Impervious Surfaces	Existing		Proposed	d Lot 1	Proposed	Lot 2	TOTAL	_
Buildings	4,630	GSF	3,590	GSF	13,050	GSF	16,640	GS
Pavement	5,350	GSF	7,640	GSF	21,547	GSF	29,187	GSI
	Sub-total: 9,980	GSF	11,230	GSF	34,597	GSF	47,455	GS
Pervious	90,000	GSF	14,670	GSF	39,484	GSF	52,526	GS
	99,980	GSF	25,900	GSF	74,081	GSF	99,981	GSF
7								

 \bigcirc = direction of storm water run-off Per City Code, a Stormwater Pollution Prevention Plan (SWP3) shall be provided for this project and shall not be released for building permits until an SWP3 has been approved.

□ General Notes

Americans With Disabilities Act Compliance

This site has been designed to comply with the provisions of the Americans With Disabilities Act (ADAAG) Accessibility Guidelines for Buildings & Facilities, Appendix A The Architect has used reasonable professional efforts to interpret & comply with applicable ADAAG requirements as they relate to this document. However, since the requirements of the ADAAG are subject to various and possibly contradictory interpretations, the Architect cannot and does not warrant or guarantee that this document will comply with all interpretations that may occur and revisions may be required to comply with those interpretations.

The utility locations/sizes/types shown on this document are for general reference only. The Owner or Owner's agent shall be responsible for contacting the utility location service(s) for exact locations/sizes/types

Key Notes

1 Existing concrete paved street access to remain Existing 2,400 sf two story frame structure to be removed from site Existing concrete paving to be removed

Existing 6' cedar fence to remain

5 F&I New 6' cedar screen fence

F&I 5" concrete approach to City Standard detail & specifications

F&I 5"x10'x20' concrete trash truck pad & inside dumpster enclosure similar to City Standard approach detail & specifications

8 F&l 5'wide x 4" reinf. concrete sidewalk with ADA ramps as shown per City Standard detail & specifications and ADAGG F&I 7'-4" high masonry wall trash enclosure (14'x12' inside dimension min.) per Sanitation Dept. design guidlines as shown Stripe universal parking space & provide 'van accessible' sign in accordance with ADAAG Standards

11 Stripe parking spaces to dimensions shown

12 Bicycle parking x 4

13 Bicycle parking x 1

14 F&I reinf. concrete driveway 4" min.

F&l 2" asphalt paving over 5" granular rock base compacted.
Unless otherwise noted. 16 Existing mature landscaping to remain as shown Ground mounted a/c compressors: See ADDITIONAL SCREENING REQUIREMENTS above.

Fire Department connection

Storm Water Detention Structure: REF: Grading Plan & Storm Water Dentention Study Prepared by Landplan Engineering, PA

Variance

Variance: encroachment into perimeter boundary, 9'x30', for builiding only

Variance: Existing Residence 20' required to 12'-4" side setback

All

COPYRIGHT 2015 All drawn and written information duplicated disclosed or otherwise appearing herein shall not be used without written consent of ALLEN BELOT ARCHITECT

PRELIMIN/ay L

| PROJECT # **1511** DATE: 20JULY15 DRAWN BY: CHECKED BY: REVISIONS: 24AUG15

O2SEPI5

S

REVISED PRELIMINARY DEVELOPEMENT **PLAN**

Sheet

of Sheets

Moved by Kennedy, seconded by Henry, to approve a fifty percent (50%) tax abatement for the expansion of the Reuter Organ Company estimated to be \$3,000,000.00. Motion carried unanimously. (19)

Mayor Hodges called a public hearing on the proposed benefit districts for improvement of 7th Street from Comet Lane to Monterey Way and Comet Lane south of West 6th Street.

George Williams, Public Works Director, presented schematic drawings of the benefit districts and tracts included in each district. The method of assessment was based upon the gross area in the benefit district and assumptions he made about the areas of each tract that was benefited. The Morgan property was included in the benefit district for Comet Lane even though they did not have direct access to Comet Lane at the present time.

Dunfield asked if the Preliminary Development Plan showed access to the Morgan property from Comet Lane.

Linda Finger, Planning Director, said the Preliminary Development Plan did show access to the Morgan property from Comet Lane.

Rundle asked if staff would require access to the Morgan property from Comet Lane because of the development.

Finger said assess would be based upon the size and type of the development.

At this time, access may not be required off of Comet Lane.

Steve Snavely, 100 Lawrence Ave., speaking on behalf of the Daugherty's, opposed the formation of the benefit district for West 7th Street. Any cost of acquiring land from the Daugherty's would be assessed back specifically to that property. Because the property was long and narrow, the uses for the property would be limited and the cost of the benefits would outweigh any advantages or benefit from the street. The marketability of the property would be severely damaged. It would be an extremely

large assessment for a relatively small lot. Snavely said the Daugherty's did sign the agreement for the PCD and its changes without legal council.

Ernest Haley, 1045 East 945 Road, asked the method of assessment for the benefit district.

Williams said the assessment was based upon the total gross area of the benefit district and his estimated percentages of benefit.

Phil Strubble, Landplan Engineering, said the City Commission required as a condition on a previous portion of this PCD, the construction of 7th Street and Comet Lane. He supported the formation of the benefit districts as presented and encouraged the City Commission to proceed with the benefit district. Strubble said all the property in the area would have a benefit from these improvements.

Dunfield asked if there were any specific development plans for the Morgan property.

Strubble said at the present time there were none and the proposed concept of apartments was developed through a brain storming session conducted in 1988 or 1989. It was only a conceptual.

Beverly Morgan, 800 Monterey Way, said they should not be in the benefit district for Comet Lane because they do not have access to that street. They have access from Monterey Way and have paid special assessments for that improvement. They do not want to access Comet Lane. They were willing to sign anything saying they would not take access from Comet Lane.

Moved by Kennedy, seconded by Henry, to close the public hearing. Motion carried unanimously.

Dunfield asked if there was any legal way to recoup funds from the Morgan property if they were excluded from the benefit district and in the future a connection was made.

David Corliss, Legal Services Director, said the City could not go back retroactively and increase the size of the benefit district or charge a connection fee as they do with water or sewer. Corliss said the City Commission could put property that did not directly connect with the improvements in the benefit district. The City would need to show the benefit of that particular tract and why they excluded others from the district.

Moved by Hodges, seconded by Henry, to delete the Morgan property from the Comet Lane benefit district. Motion carried unanimously. (20)

The City Commission concurred to direct staff to not plan any access to the Morgan property from Comet Lane.

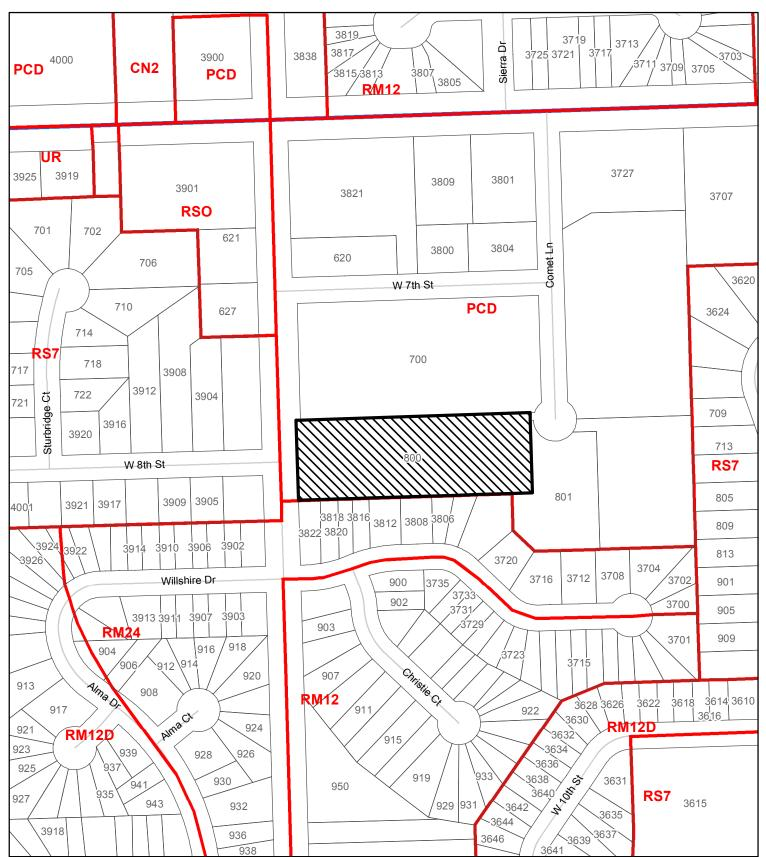
Dunfield asked about the acquisition of right-of-way being assigned back to a specific parcel and not the entire benefit district.

Mike Wildgen, City Manager, said that was the typical procedure. It was allowed by State Statute and it was assumed those people dedicating or giving right-of-way should not be penalized monetarily by their donation or dedication.

Moved by Hodges, seconded by Dunfield, to direct staff to prepare the necessary Resolutions on the formation of a benefit district for the improvement of Comet Lane, south of West 6th Street as presented by staff with the exclusion of the Morgan property from the benefit district. Motion carried unanimously.

Moved by Hodges, seconded by Dunfield, to direct staff to prepare the necessary Resolutions for the formation of a benefit district for the improvement of 7th Street from Comet Lane to Monterey Way. Motion carried unanimously.

Margene Swarts, Community Development Manager, presented the staff report on the substantial amendment to the Investment Summary of the City's Consolidated Plan on the Community Drop-In Center Office Spacer Renovation located at 214 West 10th Street in the amount of \$35,000.00. The Community Drop-In Center submitted a



PDP-15-00378: Preliminary Development Plan for a Mixed-Use Development consisting of Multi-Dwelling Residential Structures, a Detached Dwelling and Construction Sales & Services Located at 800 Monterey Way, which is in the 6th & Monterey Way PCD on the West side of Monterey Way South of West 6th Street



From: Chad Simpson
To: Mary Miller

 Subject:
 PDP-15-00378 / PF-15-00380 Morgan Addition

 Date:
 Saturday, September 19, 2015 11:40:24 PM

Mary

I have concerns about the development of this property and how it impacts my neighbors and my property values and our quality of living and comfort in each of our own homes. All of us bordering the southern property line have bedrooms with large glass doors opening into our back yards and my primary concern is that as much of a buffer as possible is established between the new Apartment buildings and the existing homes so that we can continue to enjoy the outdoor space in our back yards and ensure that rows of windows are not starring directly into our bedrooms each evening. If we could be ensured that mature trees, (possibly evergreen) could be established along the South Property line. I suggested flipping the layout so that the apartments are further north and the parking lot be closer to the property line but most people feel that this layout would bring more noise and lights and people directly into the space adjacent to our back fence. Since it appears that having the buildings directly there would block the majority of the noise of people outside I just want to be assured that as much as possible can be done to eliminate line of sight views into our bedrooms. I do greatly appreciate that the plan has been altered to only have 2 stories instead of the earlier plan of having 3 story buildings to contend with.

I am also very concerned with the increase in potential for crime with so many new non-homeowner neighbors 30 feet from my back fence I would like to know if there can be a fence on that side of the utility easement that will make it more difficult for people to access my property. I for one have a gate that opens into the utility easement and cannot afford to have someone come over and let my dogs out of my back yard and / or break into my home.

Although I am concerned about the potential for increased crime, I would like to be assured that there are no tall bright lights going to be set up that are visible from my back yard or bedroom. Once again we all have large windows facing that direction and bright lights at night would be unbearable.

I am also wondering if the drive on the North of the new parking lot is going to be finished that would allow these additional residence to Access Comet Ln. on the East of the property and ease some of the congestion on Monterey Way at rush hour times or is all of this additional traffic going to be forced to get onto Monterey Way and further back up the traffic at the 6th Street and Monterey Way intersection? It would make a lot of sense to finish the last 10 feet of this road so that these cars can directly access Comet Ln. to the east please.

Sincerely,

Chad Simpson 3820 Elizabeth Ct. Lawrence, KS. 66049

PLANNING COMMISSION REPORT Non-Public Hearing Item

PC Staff Report 09/212015

ITEM NO. 2B: FINAL PLAT FOR MORGAN ADDITION; 800 MONTEREY WAY

(MKM)

PF-15-00380: Consider a Final Plat for Morgan Addition, a 2 lot subdivision on approximately 2.5 acres located at 800 Monterey Way. Submitted by Landplan Engineering, for Robert J. and Beverly G. Morgan, property owners of record.

STAFF RECOMMENDATION: Planning staff recommends approval of the Final Plat for the Morgan Addition and forwarding it to the City Commission for acceptance of easements and rights-of-way, subject to the following conditions:

- 1. Provision of revised, executed Master Street Tree Plan with revised species and minor technical changes for recording.
- 2. Pinning of lots in accordance with Section 20-811(k) of the Subdivision Regulations.
- 3. Provision of a revised Final Plat with the following change:
 - a. Endorsements revised to reflect that the Planning Commission approved the Final Plat and the signature blank revised to 'Clay Britton, Planning Chair'.
 - b. Signature blanks for mayor and city clerk updated.
 - c. Easements revised, if necessary, to reflect those shown on the approved Preliminary Development Plan.

Applicant's Reason for Request: Subdivision is necessary prior to development.

KEY POINTS

- The property is part of a Planned Commercial Development (6th and Monterey Way PCD). The Preliminary Development Plan, PDP-15-000378 serves as the Preliminary Plat.
- This application was submitted concurrently with a Preliminary Development Plan for a mixed use development consisting of a *Multi-Dwelling Structure* development on proposed Lot 2, and a *Detached Dwelling* and *Construction Sales and Services* use on proposed Lot 1.

SUBDIVISION CITATIONS TO CONSIDER

 This application is being reviewed under the Subdivision Regulations for Lawrence and Unincorporated Douglas County, effective Jan 1, 2007 but requires Planning Commission approval. The 2007 Subdivision Regulations include an administrative approval process for final plats; however, the 6th and Monterey Planned Development is following the process laid out in the 1966 Subdivision Regulations as it was partially developed prior to the adoption of the 2007 Subdivision Regulations.

ASSOCIATED CASES

• PDP-15-00378, Preliminary Development Plan for the subject property, Phase A-2 of the 6th and Monterey Planned Commercial Development. This plan is also on the September 21, 2015 Planning Commission agenda for consideration.

OTHER ACTION REQUIRED

- City Commission acceptance of dedication of easements as shown on the final plat.
- Submittal and approval of Public Improvement Plans and provision and acceptance of means of assurance of completion prior to the recording of the final plat at the Douglas County Register of Deeds.
- Recordation of final plat at the Douglas County Register of Deeds.
- Final Development Plans must be approved prior to development. As applications for this property are processed under the Planned Unit Development processes in the pre-2006 Code, the Final Development Plan will require approval of the Planning Commission.
- Recordation of the Final Development Plan with the Douglas County Register of Deeds.
- Building Permits must be obtained prior to construction activity.

GENERAL INFORMATION

Current Zoning and Land Use:

PCD-Γ6th and Monterey Way] (Planned Commercial Development) District; Detached Dwelling, Construction Sales and Services, and Undeveloped.

Use:

Surrounding Zoning and Land To the west: RS7 (Single-Dwelling Residential) District; Detached Dwellings.

> To the north: PCD-[6th and Monterey Way] (Planned Commercial Development) District: Multi-Dwelling Structures.

> To the east: PCD-[6th and Monterey Way] (Planned Commercial Development) District; Construction Sales and Services.

> To the south: RM24 (Multi-Dwelling Residential) District;

Duplexes. (Figure 1)



Figure 1a Zoning in the area. Subject property is outlined.



Figure 1b. Land use in the area.

Site Summary

107,375 sq ft (2.47 acres) Site Area:

Number of lots proposed: 2

> 25,900 sq ft (.59 acres) Lot 1: Lot 2: 74,081 sq ft (1.70 acres)

Right-of Way: none

STAFF REVIEW

The Morgan Addition Final Plat will complete the platting of the 6th & Monterey Way Planned Commercial Development. (Figure 2) This property was shown as one lot on the previously approved Preliminary Development Plans, but is divided into two lots with the Preliminary Development Plan that was submitted concurrently with this Final Plat, PDP-15-00378.



Figure 2. 6th & Monterey Way Planned Commercial Development outlined. The highlighted areas are properties that have approved Final Plats. The subject property is marked with an X.

The 6th and Monterey Way Preliminary Development Plan, which also serves as the preliminary plat, was originally submitted prior to the adoption of the 2006 Development Code. The Final Plat has been placed on the Planning Commission's agenda for approval, per the process in the pre-2006 Code and will be forwarded to the City Commission for acceptance of dedication of easements and rights-of-way.

Street and Access

The property has frontage on Monterey Way, a public street, and Morgan Avenue, a private street on the north side of the property. The property abuts right-of-way for Comet Lane to the east. No access is proposed on Monterey Way. Direct access will be taken to the private street to the north, Morgan Avenue. The City Engineer recommends connection to Comet Lane; however, the City Commission prohibited this connection when they approved the Benefit District in 2000. Staff is requesting that this restriction be removed so Morgan

Avenue can connect with Comet Lane to provide traffic circulation and connectivity through the area as well as provide an additional access for emergency vehicles.

Master Street Tree Plan

The Master Street Tree Plan and graphic includes the required number of trees along Monterey Way and shows them being located outside the utility easement. The Master Street Tree Plan should be revised with smaller species to accommodate the overhead power lines and to make minor technical changes.

Utilities and Infrastructure

The utilities and infrastructure being provided with the final plat coincide with the Preliminary Development Plan. The Preliminary Development Plan will be revised to meet the City Utilities specifications and the Final Plat will be revised to match, if necessary.

Public Improvements

Public improvements necessary for this project include the extension of sanitary sewer and water mains to serve the development. If the City Commission allows Morgan Avenue to connect to Comet Lane, the extension of Comet Lane and the associated sidewalk will also be a public improvement. Public Improvement Plans for these improvements must be submitted and approved and the means of assurance of completion of improvements (letter of credit, funds in escrow, etc.) prior to the recording of the final plat with the Register of Deeds.

Easements and Rights-of-Way

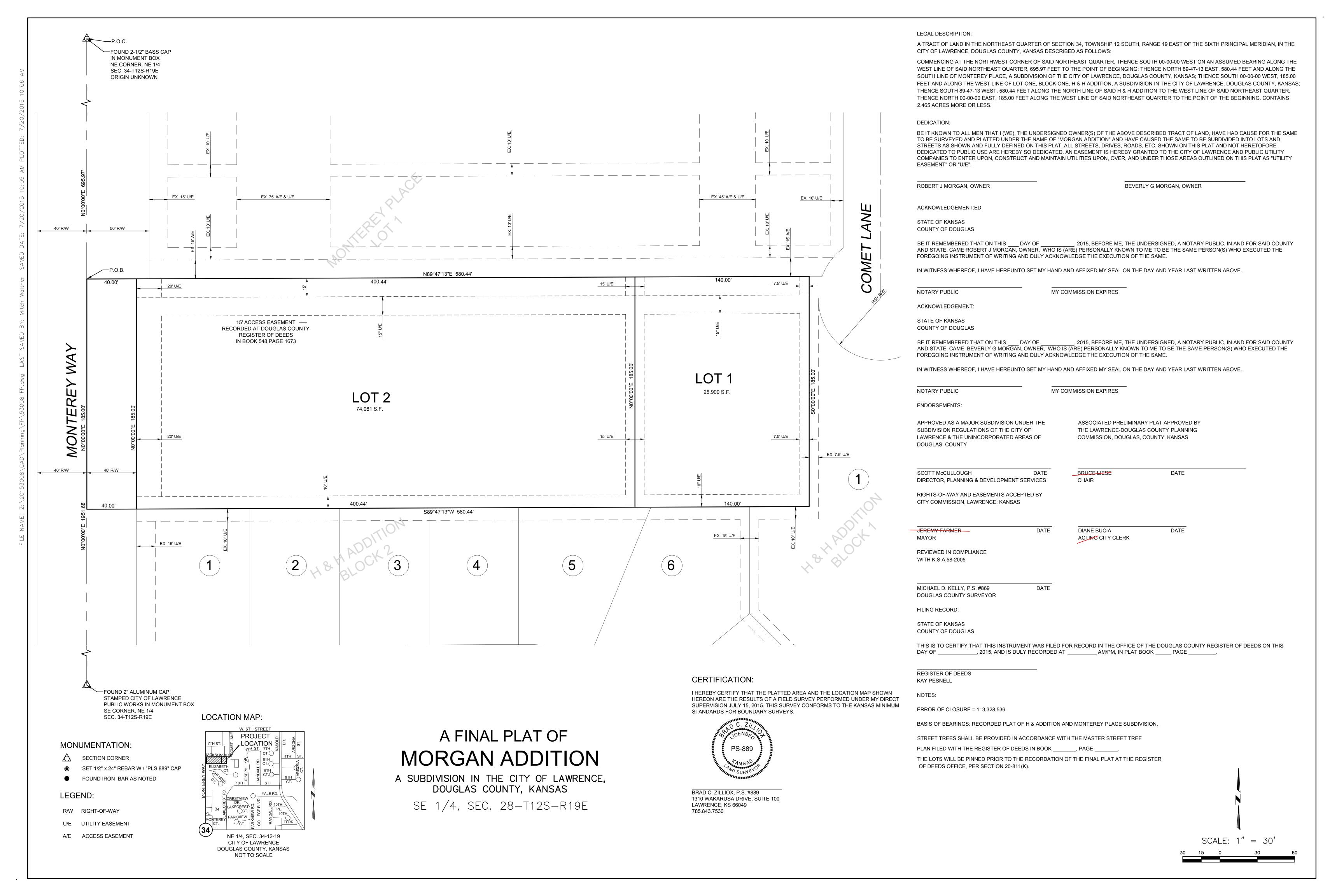
Easements are being dedicated as shown on the Preliminary Development Plan with the exception of the 20 ft utility easement adjacent to the Access Easement on the north side of the property. A 7.5 ft utility easement is shown on the Preliminary Development Plan. The Preliminary Development Plan will be revised to provide easements per the City Utilities Department's approval and the easements on the final plat will be revised to match, if necessary.

Compliance with Preliminary Plat

The final plat conforms to the Preliminary Development Plan [PDP-15-00378] with the revisions to easements noted above.

Summary

The proposed subdivision is in conformance with the minimum lot area and dimension requirements for the Planned Commercial Development in the 1966 Zoning Ordinance. The final plat, as submitted, is consistent with the requirements of the subdivision regulations.



From: Chad Simpson
To: Mary Miller

 Subject:
 PDP-15-00378 / PF-15-00380 Morgan Addition

 Date:
 Saturday, September 19, 2015 11:40:24 PM

Mary

I have concerns about the development of this property and how it impacts my neighbors and my property values and our quality of living and comfort in each of our own homes. All of us bordering the southern property line have bedrooms with large glass doors opening into our back yards and my primary concern is that as much of a buffer as possible is established between the new Apartment buildings and the existing homes so that we can continue to enjoy the outdoor space in our back yards and ensure that rows of windows are not starring directly into our bedrooms each evening. If we could be ensured that mature trees, (possibly evergreen) could be established along the South Property line. I suggested flipping the layout so that the apartments are further north and the parking lot be closer to the property line but most people feel that this layout would bring more noise and lights and people directly into the space adjacent to our back fence. Since it appears that having the buildings directly there would block the majority of the noise of people outside I just want to be assured that as much as possible can be done to eliminate line of sight views into our bedrooms. I do greatly appreciate that the plan has been altered to only have 2 stories instead of the earlier plan of having 3 story buildings to contend with.

I am also very concerned with the increase in potential for crime with so many new non-homeowner neighbors 30 feet from my back fence I would like to know if there can be a fence on that side of the utility easement that will make it more difficult for people to access my property. I for one have a gate that opens into the utility easement and cannot afford to have someone come over and let my dogs out of my back yard and / or break into my home.

Although I am concerned about the potential for increased crime, I would like to be assured that there are no tall bright lights going to be set up that are visible from my back yard or bedroom. Once again we all have large windows facing that direction and bright lights at night would be unbearable.

I am also wondering if the drive on the North of the new parking lot is going to be finished that would allow these additional residence to Access Comet Ln. on the East of the property and ease some of the congestion on Monterey Way at rush hour times or is all of this additional traffic going to be forced to get onto Monterey Way and further back up the traffic at the 6th Street and Monterey Way intersection? It would make a lot of sense to finish the last 10 feet of this road so that these cars can directly access Comet Ln. to the east please.

Sincerely,

Chad Simpson 3820 Elizabeth Ct. Lawrence, KS. 66049

PLANNING COMMISSION REPORT Non-Public Hearing Item

PC Staff Report 09/21/2015

ITEM NO. 3 FINAL DEVELOPMENT PLAN FOR BAUER FARM CREDIT UNION; 4851 BAUER FARM DR (SLD)

FDP-15-00373: Consider a Final Development Plan for Bauer Farm Credit Union, located at 4851 Bauer Farm Dr. Submitted by Landplan Engineering, for Free State Holdings, Inc., property owner of record.

STAFF RECOMMENDATION: Planning staff recommends approval of the Final Development Plan based upon the findings of fact presented in the body of the Staff Report, subject to the following conditions:

- 1. Applicant shall submit a photometric plan including a point by point illumination array to show the lighting levels and fixture type are compliant with the standards in Section 20-1103(d)(3) prior to release of the Final Development Plan for issuance of a building permit.
- 2. Applicant shall submit a copy of the written permission from the adjacent property owner for shared access along the south property line prior to the release of the Final Development Plan.

Reason for Request: The contract purchaser of the property intends to develop this site into a full-service branch building for Mid America Credit Union. In addition to the typical interior office and customer service areas, the 2,110 GSF building will also feature two (2) drive-through teller lands and one (1) drive-through ATM lane. The site will feature one curb cut on Bauer Farm Drive and a connection to the CVS Pharmacy parking lot to the south. The site will provide twelve (12) automobile parking spaces, two (2) bicycle parking spaces and a pedestrian connection to the existing sidewalk located on the south side of Bauer Farm Drive.

Attachment:

- A. Proposed Final Development Plan.
- B. Existing Land Use and Zoning Exhibit.
- C. Drive-thru exhibit and summary.

Design Standards to Consider

- Consistency with approved Preliminary Development Plan, PDP-14-00055.
- Consistency with Article 10 of the 1966 Zoning Code and the standards contained in the 2006 Land Development Code.

KEY POINTS:

- Final Development Plans for projects with preliminary approvals prior to the adoption of the 2006 Land Development Code require Planning Commission approval.
- A revised Preliminary Development Plan for Bauer Farms [PDP-14-00055] was approved by the Planning Commission on April 21, 2014 and by the City Commission on May 6, 2014.
- The proposed development revises the use of the lot from an *automotive service* use to a *bank* use, permitted in an alternative location per the approved Preliminary Development Plan.

ASSOCIATED CASES

- PDP-14-00055; Bauer Farm Preliminary Development Plan.
- PF-05-04-08; Final Plat Bauer Farms First Plat.

OTHER ACTION REQUIRED

- Applicant's submittal of a revised development plan addressing the conditions of approval for recording at the Douglas County Register of Deeds Office.
- Applicant shall apply for and obtain Building Permits prior to development.

PUBLIC COMMENT

No public comment was received prior to the printing of this staff report.

PLANS AND STUDIES REQUIRED

- Traffic Study a Revised Traffic Impact Study (TIS) was provided and accepted.
- Downstream Sanitary Sewer Analysis 2. The March 7, 2007 DSSA was updated on January 20, 2010 with the PDP-01-01-10 submittal. Subsequent submittals have not required additional revisions to this DSSA so the January 20, 2010 DSSA is acceptable for this project.
- *Drainage Study* The drainage letter dated 7-20-2015 meets the specified requirements and is approved.
- Retail Market Study Not applicable to application.

GENERAL INFORMATION

Current Zoning and Land Use: PCD [Bauer Farm] (Planned Commercial Development)

District; *Undeveloped*.

Surrounding Zoning: To the north and South:

PCD [Bauer Farm] (Planned Commercial Development) District. A *Car Wash* facility is located on the north side of Bauer Farm Drive. A *Retail Sales, General* use building

located to the south known as CVS Pharmacy.

To the northeast:

PCD [Bauer Farm Northwest] (Planned Commercial Development) located on the north side of Bauer Farm Drive; existing and developing *Retail Sales* uses, known as Sprouts and future multi-tenant retail commercial building.

To the west:

PCD [6Wak] (Planned Commercial Development) located

on the west side of Wakarusa Drive; Undeveloped.

STAFF SUMMARY

This Final Development Plan proposes the development of a 2,110 sq ft single story *bank* use with drive-thru lanes including an ATM lane on approximately 22,119 sq ft parcel located on the southeast corner of Bauer Farm Drive and Wakarusa Drive. The property is platted. Access to the site will be taken from Bauer Farm Drive. This plan includes a new driveway connection between the proposed development and the existing commercial development to the south.

Figure 1 compares the lot layout on the approved Preliminary Development Plan (1A) and the proposed layout with the Final Development Plan (1B). The bank use was originally included in the Bauer Farm Planned Development as use in the POD portion of the development on the southwest corner of Bauer Farm Drive and Folks Road. This application relocates the use to the west end of the Planned Development. The previous plan shows this lot developed for an auto service use such as a quick lube type business.



Figure 1A. Development as shown on most recent approved Preliminary Development Plan, PDP-14-00055

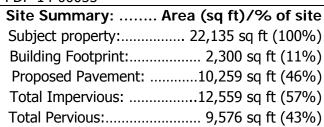


Figure 1B. Development as shown on subject Final Development Plan, FDP-15-00373

Site Summary:.... Area (sq ft)/% of site Subject property:22,119 sq ft (100%) Building Footprint:2,110 sq ft (10%) Proposed Pavement:12,598 sq ft (56%) Total Impervious:14,708 sq ft (66%) Total Pervious:7,411 sq ft (34%)

The approved Preliminary Development Plan included a bank use located on Lot 5, Block 9 with 5,000 sq ft, 3 drive-thru lanes, 1 ATM lane and 42 parking spaces. This application reduces the intensity of the planned bank use and relocates it to the west side (PCD) of the Bauer Farm Planned Development.

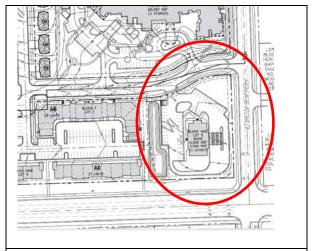


Figure 2. Bank Location in approved PDP, 6th Street and Folks Road.

STAFF REVIEW

The Bauer Farm Development was proposed and planned as a New Urbanism type of development which would utilize several Traditional Neighborhood Design concepts. The waivers which were approved by the Planning Commission were necessary to accommodate these TND concepts such as smaller lots, narrower rights-of-way, and reduced peripheral setbacks. Several Development Plans have been approved for both the commercial and residential portions of the development. The Planning Commission approved revised waivers with their consideration of the 2014 revised Preliminary Development Plan, PDP-14-00055, based on the type of development being proposed. The revised waivers are listed on the plan.

Off-Street Parking

In the pre-2006 Zoning Code off-street parking is calculated at a different ratio and an alternative methodology was specifically applicable to planned Developments. Per the 1966 Code ,parking was based on net square feet of building space rather than gross square feet in the current Code. Additionally, Planned Development off-street parking was calculated at a rate of 1 space per 200 net square feet regardless of use. The following table summarizes and compares the off-street parking for the subject property between the approved Preliminary Development Plan and the proposed Final Development Plan.

Parking Summary:		
Approved Preliminary Development Plan	Proposed Final Development Plan	
Auto Sales and Service	Financial, Insurance and Real Estate	
Parking Requirements: 1 SP/per 200 sq ft	Parking Requirements:1 SP/ per 300 sq ft	
(All Uses in Planned Development)	(Parking Requirements: 1 SP/200 sq ft (PUD))	
	Required Parking: 2,110 sq ft/300 sq ft: 8 SP	
Required Parking: 1,610 sq ft/200 sq ft: 9 SP	(Required Parking: 2,110 sq ft/200 sq ft: 11 SP (PUD))	
Proposed Parking: 15 Spaces	Proposed Parking: 12 Spaces	

The proposed parking is less intensive than the previously approved use shown on the Preliminary Development Plan. Based on off-street parking requirements, the intensity of the use is less for the *Financial, Insurance and Real Estate* (bank) use than the *Auto Sales and Service Use* (auto service) use shown on the Preliminary Development Plan.

Variation from Approved Preliminary Development Plan [PDP-14-00055]

The items on the Final Development Plan which vary from the approved Preliminary Development Plan include the following:

- 1. Change in use from *Automotive Sales and Service Use* to *Financial, Insurance, Real Estate Office Use*.
- 2. Reduction of the overall building size from 2,300 sq ft to 2,110 sq ft.
- 3. Reduction of overall off-street parking from '9 required/15 provided' to '8 required/12 provided'.
- 4. Addition of cross access between subject property and commercial development to the south.

The Planning Commission is responsible for the final decision-making of a Final Development Plan of the pre-2006 Code. Applications submitted for Final Development Plan approval must be in substantial compliance with the approved Preliminary Development Plan. This section of the report provides a summary of the proposed development's "substantial compliance the approved Preliminary Development Plan" based on the 1966 Zoning Code for which it was originally approved and for the current Land Development Code standards.

Section 20-1013 (b) of the 1966 Zoning Code states that a plan submitted for final approval shall be in substantial compliance with the plan previously given preliminary approval and that modifications may not:

- 1. Increase gross residential density or intensity by more than 5% or involve a reduction in the area set aside for common open space.
- 2. Increase the total floor area proposed for non-residential or commercial uses by more than 10%.
- 3. Increase the total ground area covered by a building by more than 5% or involves a substantial change in the height of buildings.

The proposed modification:

- 1. Does not impact the residential density. Land use intensity is reduced based on the offstreet parking requirement between the two uses.
- 2. Reduces the total building area with this application.
- 3. Reduces the total area covered by a building by this application.

The proposed development meets the requirements of being in substantial compliance with the plan previously given preliminary approval. The approved Preliminary Development Plan included a bank use. This application relocates that use from the Planned Office Development portion of the project to the Planned Commercial Development portion.

An application that meets the definition of a Major Change per Section 20-1305 (e) (iv) of the Land Development Code requires "rehearing and reapproval by the Planning Commission." Major changes are those that result the following:

- a. An increase in the residential density or intensity of use by more than 5%.
- b. Result in a reduction of area set aside for common open space in general or recreational open space in particular.
- c. Increases the floor area of non-residential uses by more than 10%.
- d. Increases the ground covered by a building by more than 5%.
- e. Change a residential use or building type.
- f. Increases the height of a building by more than 5'.
- g. Represent a change to the PDP that creates a substantial adverse impact on surrounding land owners.
- h. Change the residential building type or non-residential structure by more than 10% in size.

The proposed Modifications:

- a. Does not impact the residential density. Land use intensity is reduced based on the offstreet parking requirement between the two uses.
 - b. Does not alter the Common Open Space or Recreational Open Space within the development. Common Open Space¹ in the original development was not a defined element for the PCD in the original Planned Development.
 - c. Does not increase the building floor area. It is reduced in this application.

¹ Included "private or public courts, gardens, or parking for open space uses but not streets and parking spaces."

- d. Reduces the ground area covered by the development.
- e. Residential buildings are not altered by this application.
- f. Building Height was not specified in the approved Preliminary Development Plan other than to indicate that the Auto Service use would be the equivalent of 1 story. Specific building elevations were not available. The proposed building is one story with architectural features to meet the Commercial Design Guidelines. Overall building height is comparable to the approved Preliminary Development Plan.
- g. The proposed Final Development Plan does not represent a change that will be substantially adverse to the surrounding land owners. The use was approved within the development but located on the east side of the development.
- h. The overall building is smaller than the approved building footprint for this lot.

This application complies with both the 1966 Zoning Code and the Land Development Code for consideration of a Final Development Plan. While, in staff's opinion, a new public hearing is not required the 1966 Code requires the Planning Commission to approve a Final Development Plan as the determining authority.

Drive thru Uses in Bauer Farm Planned Development

A significant feature of the Traditional Neighborhood Design concept is the limited number of vehicle oriented uses, specifically drive-thru uses. The development plan, including all the areas zoned PCD, PRD and POD, was modified in 2008 to restrict drive-thru uses to the following mix:

- 3 restaurant uses (3)
- One Bank (1)
- One other non-restaurant such as a pharmacy (1)

The plan included automotive service uses that did not count toward these "drive-thru" restrictions.

The CVS, 4841 Bauer Farm Drive, and Taco Bell, 4721 Bauer Farm Drive, buildings were the first in the area to be developed with a drive-thru. To date, two other restaurant uses have been developed with a drive-thru.

- 4701 Bauer Farm Drive, Starbucks
- 4671 Bauer Farm Drive, Burger King

Approval of this request consumes the last remaining drive-thru use, excluding automotive service uses, within the Bauer Farm Planned Development (inclusive). The drive-thru associated with a bank use is being swapped from the approved POD to the PCD portion of the development plan. See Attachment C.

Common Open Space

A minimum of 20% of the area in the Planned Development is required to be placed into Common Open Space. The majority of common open space for the Bauer Farm Planned Development is located within the residential portions of the project. The site includes 34% of the total area as pervious (green space). This application increases the area of open space in the northwest corner of the site from the previous plan.

Access and Circulation

Vehicular access to this site is provided from Bauer Farm Drive and is consistent with that approved on the Preliminary Development Plan. Adequate bicycle parking is being provided and is being located near the main entrance. In addition to the access to Bauer Farm Drive this site includes a new access between the subject property and the adjacent commercial property to the south. This increases the internal site circulation. A condition of approval related to the access is to revise the plan to include a reference to the shared access easement between the two properties.

Pedestrian Connectivity

A pedestrian walkway connects the building with the sidewalks on Bauer Farm Drive. The walkway provides access to the building entrance.

Lighting

A photometric plan including a point by point illumination array is required to show the lighting levels and fixture type are compliant with the standards in Section 20-1103(d)(3). This requirement is reflected as a condition of approval.

Landscaping

Peripheral boundaries are not required between PUDs in the same development. Parking lots are also required to be screened. This application revises the parking lot design to orient spaces to the interior of the site. The previous plan included parking along Bauer Farm Drive. Interior parking lot islands are provided. Current design standards require 480 SF of interior green space. The proposed plan includes 907 SF of green space. This application exceeds the minimum required interior green space.

The plan notes that all mechanical equipment will be building mounted and will be screened per City Code.

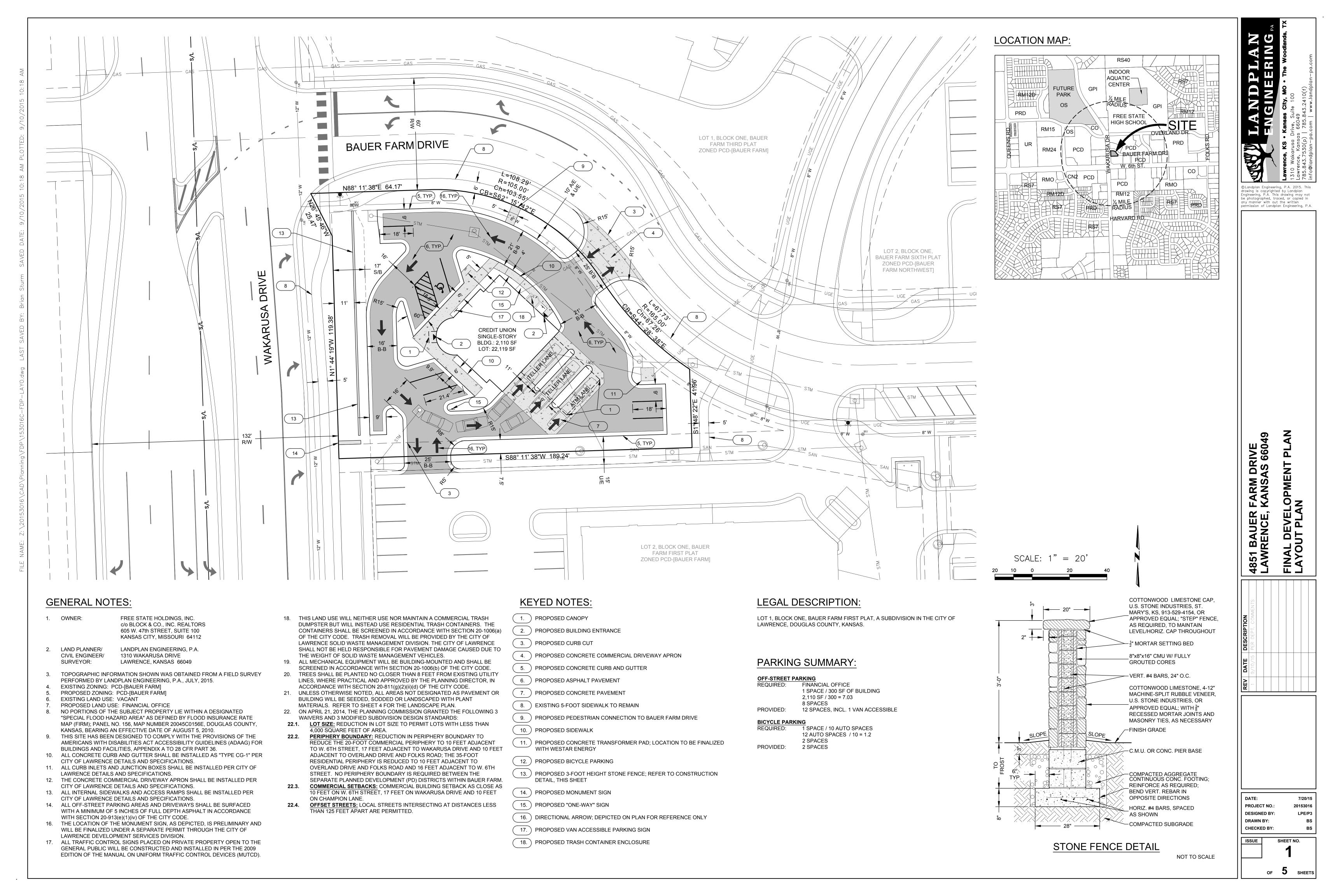
Solid Waste is typically stored in a screened dumpster area designated on the property. This use, typical of other financial institutions, will not include a traditional dumpster. Instead solid waste will be provided in residential style service. A future change of use that needs a traditional commercial type service would require a revision to the plan to include an appropriately located dumpster and enclosure. This site includes excess parking spaces that could accommodate a future dumpster if necessary.

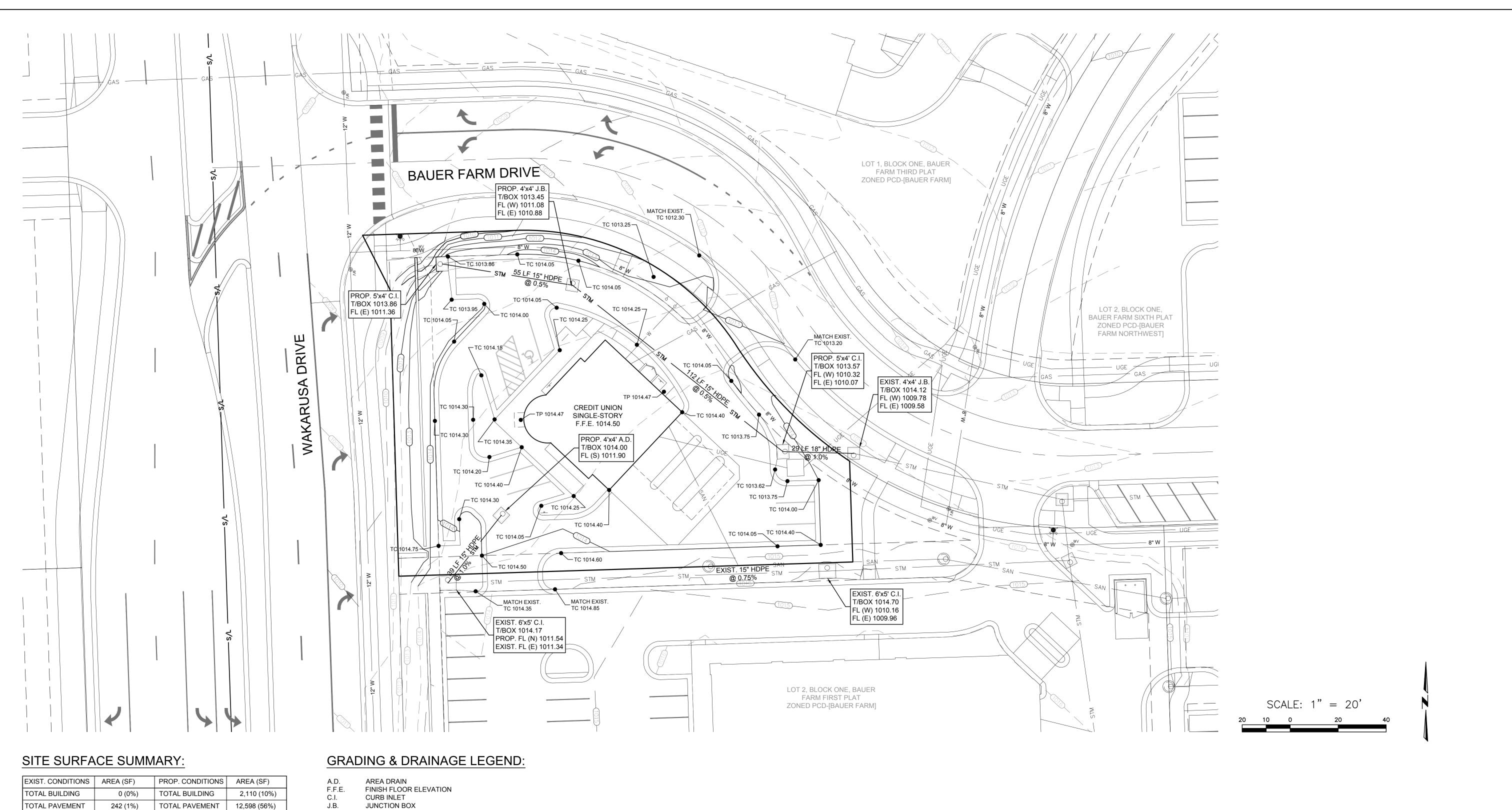
Commercial Design Guidelines

Planned Developments provide the developer greater flexibility to achieve their desired design and development. They also allow for greater control over the aesthetics of a site. Proposed Building elevations include variation in material, building planes, and a strongly defined main entry. The proposed building meets the intent of the Design Guidelines.

Conclusion

The development proposed with this Final Development Plan is consistent with the intent of the development that was approved with the Preliminary Development Plan and is compliant with the provisions of the Development Code.

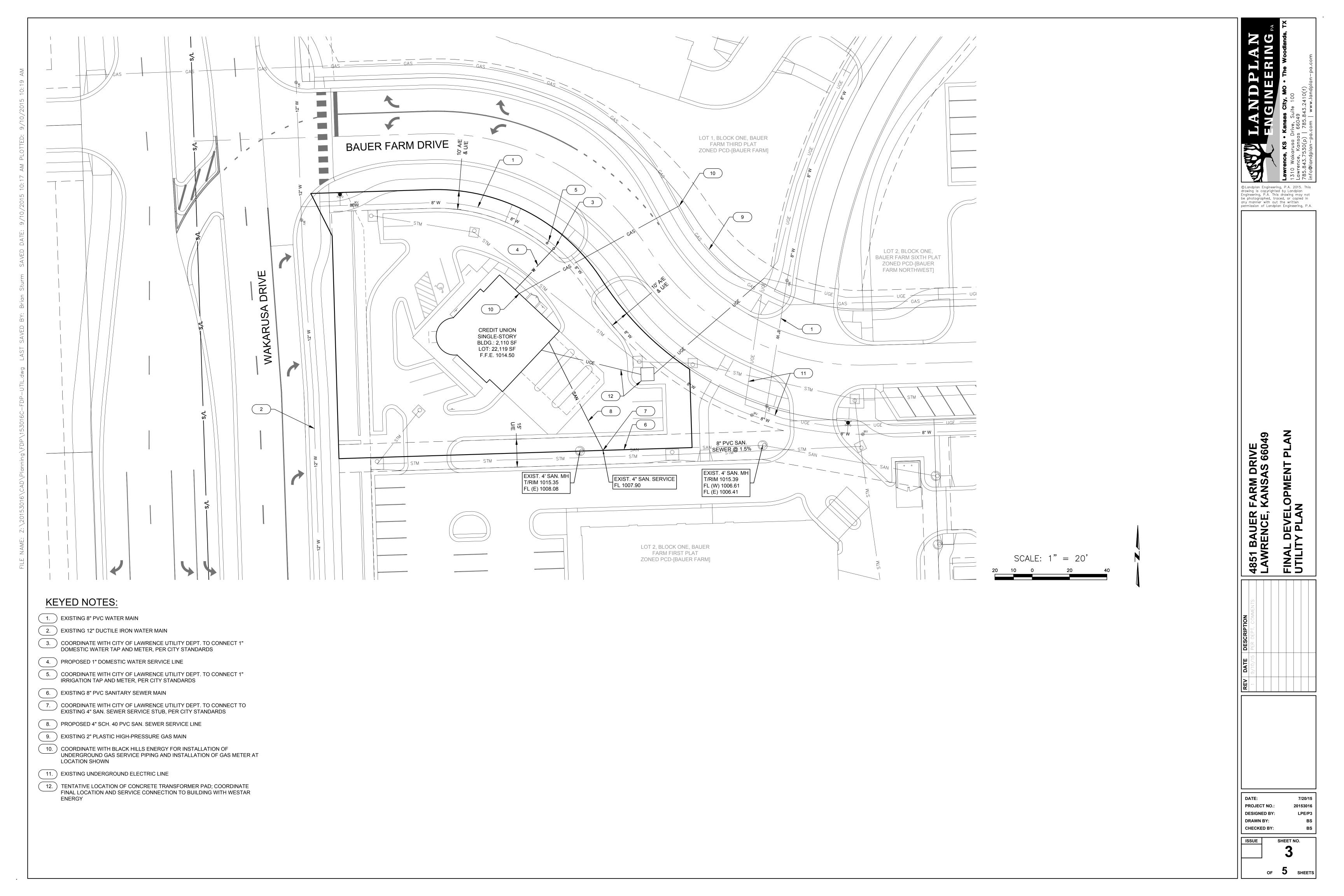


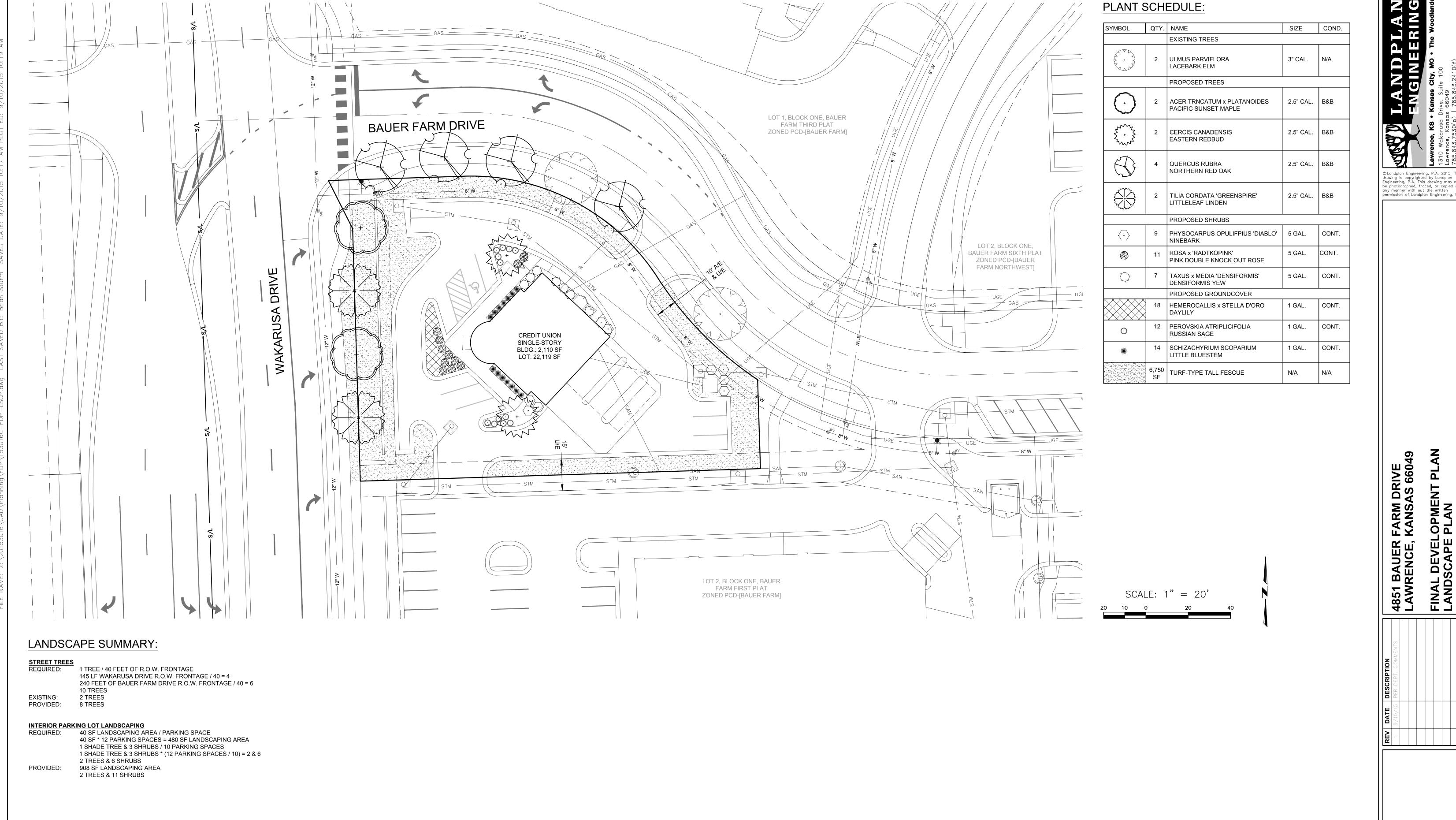


EXIST. CONDITIONS	AREA (SF)	PROP. CONDITIONS	AREA (SF)
TOTAL BUILDING	0 (0%)	TOTAL BUILDING	2,110 (10%)
TOTAL PAVEMENT	242 (1%)	TOTAL PAVEMENT	12,598 (56%)
TOTAL IMPERVIOUS	242 (1%)	TOTAL IMPERVIOUS	14,708 (66%)
TOTAL PERVIOUS	21,877 (99%)	TOTAL PERVIOUS	7,411 (34%)
TOTAL PROPERTY	22,119 (100%)	TOTAL PROPERTY	22,119 (100%

A.D. AREA DRAIN
F.F.E. FINISH FLOOR ELEVATION
C.I. CURB INLET
J.B. JUNCTION BOX
T/BOX TOP OF BOX
FL FLOWLINE
TC TOP OF CURB
TP TOP OF PAVEMENT

©Landplan Engineering, P.A. 2015. This drawing is copyrighted by Landplan Engineering, P.A. This drawing may not be photographed, traced, or copied in any manner with out the written permission of Landplan Engineering, P.A. 4851 BAUER FARM DRIVE LAWRENCE, KANSAS 66049 FINAL DEVELOPMENT GRADING & DRAINAGE PROJECT NO.: **DESIGNED BY:** DRAWN BY: CHECKED BY: ISSUE SHEET NO.

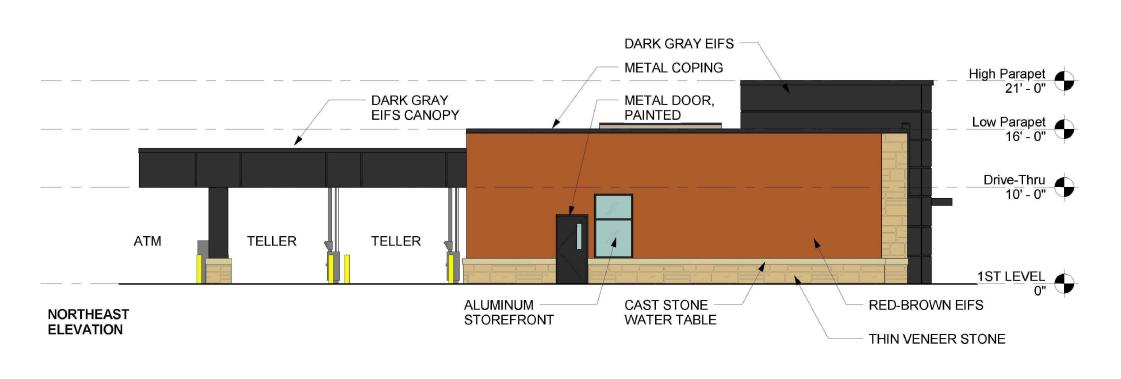




© Landplan Engineering, P.A. 2015. This drawing is copyrighted by Landplan Engineering, P.A. This drawing may not be photographed, traced, or copied in any manner with out the written permission of Landplan Engineering, P.A.

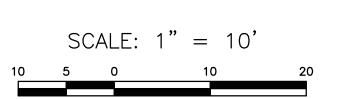
DATE: PROJECT NO.: **DESIGNED BY:** LPE/P3 DRAWN BY: CHECKED BY:

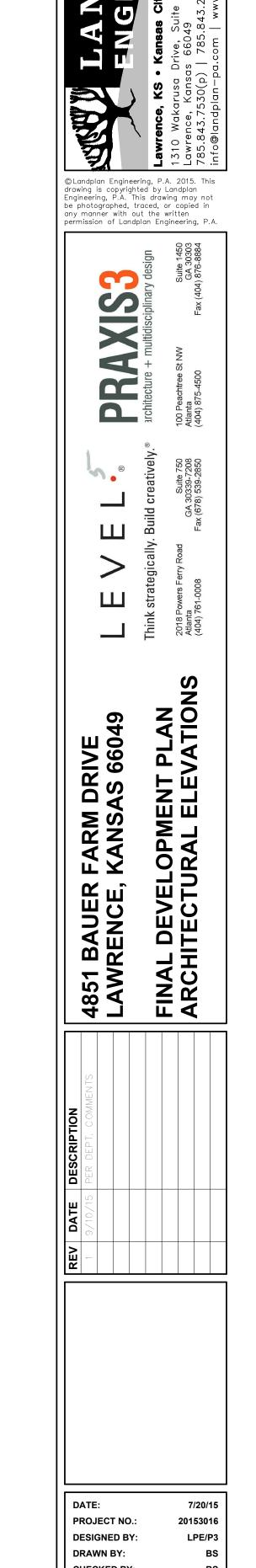
SHEET NO. ISSUE











ISSUE

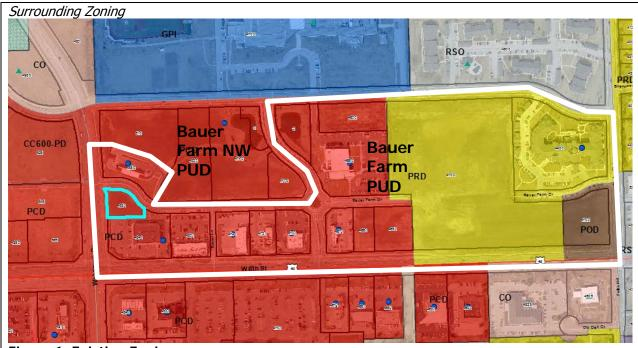


Figure 1: Existing Zoning



Figure 2: Existing Land Use

Drive-thru Permitted in Bauer Farm

CC 3.4.2008; Bauer Farm PDP Drive-thru uses

- 3 restaurant uses (3)
- One Bank (1)
- One other non-restaurant such as a pharmacy (1)

Total – 5 drive-thru permitted

Automotive related uses determined to not count toward drive-thru: i.e. tunnel car wash and tire store.

Address	Use	Type of drive-thru
4851 Bauer Farm Drive	Proposed Bank	Bank Drive-thru (1)
4841 Bauer Farm Drive	CVS Pharmacy	Non-Restaurant (1)
4801 Bauer Farm Drive	In-Line Building	No Drive-Thru
4741 Bauer Farm Drive	Tire Store	Non-Restaurant/Auto Related
4721 Bauer Farm Drive	Taco Bell	Restaurant drive-thru (1)
4701 Bauer Farm Drive	In-Line Building/Starbucks	Restaurant drive-thru (2)
4671 Bauer Farm Drive	Burger King	Restaurant drive-thru (3)
4661 Bauer Farm Drive	Vacant Lot	
4651 Bauer Farm Drive	Vacant Lot	
4700 Overland Drive	Vacant Lot (residential)	
4700 Overland Drive	Vacant Lot – Bank/medical Office	?
4430 Bauer Farm Drive	Assisted Living (residential)	No Drive-thru
4660 Bauer Farm Drive	Theater Lawrence	No Drive-thru
4710 Bauer Farm Drive	Vacant Lot	
4740 Bauer Farm Drive	Sprouts	No Drive-thru
4820 Bauer Farm Drive	Retail	No Drive-thru
510 Wakarusa Drive	Vacant Lot (hotel)	
4850 Bauer Farm Drive	Tunnel Carwash	Non-Restaurant/Auto Related

Bauer Farm Drive-Thu Location Map



PLANNING COMMISSION REPORT Regular Agenda – Non-Public Hearing Item

PC Staff Report PP-15-00067

ITEM NO. 4: PRELIMINARY PLAT FOR DREAM HAVEN; 2910 PETERSON RD (MKM)

PP-15-00067: Consider a Preliminary Plat for Dream Haven, a 7 lot residential subdivision containing approximately 9.3 acres, located at 2910 Peterson Road and adjacent parcels, and associated variances from the lot design and right-of-way width requirements in Section 20-810 of the Subdivision Regulations. Submitted by Treanor Architects, for David A. and Anne K. Gnojek and Dream Haven II LLC, property owners of record.

STAFF RECOMMENDATION:

VARIANCE FROM RIGHT-OF-WAY WIDTH:

Staff recommends approval of the variance requested from Section 20-810(e)(5)(i) subject to the following condition:

The plat shall be revised to note that a variance from the right-of-way width required in Section 20-810(e)(5) of the Subdivision Regulations was granted by the Planning Commission to allow the right-of-way on the subject property side of the center line to remain at 50 ft and list the date of approval.

VARIANCE FROM LOT DESIGN REQUIREMENT:

Staff recommends approval of the variance requested from Section 20-810(a)(2)(i) subject to the following condition:

The plat shall be revised to note that a variance from the Lot design requirement in Section 20-810(a)(2)(i) of the Subdivision Regulations was granted by the Planning Commission to allow the creation of 2 lots with 30 ft of frontage on Durham Court provided the lots utilize a shared access.

PRELIMINARY PLAT

Staff recommends approval of the Preliminary Plat of Dream Haven II subject to the following conditions:

- 1. Provision of a drainage study/dam rehab plan and Downstream Sanitary Sewer Analysis per City approval.
- 2. Applicant shall provide a revised preliminary plat with the following changes:
 - a. Addition of notes reflecting any variances that are approved.
 - b. Addition of a note designating maintenance responsibility for the prairie grass reserve area.

Reason for Request: Subdivision is required prior to development of property with several Detached Dwellings on individual lots.

KEY POINTS

• This Preliminary Plat was approved by the Planning Commission at their April 20, 2015 meeting. A notification error was discovered and the Preliminary Plat is returned to the Planning Commission for a public hearing and action following renotification. No changes have been made to the proposed plat; however, there has been some public comments provided following

renotification. This staff report has minor changes from the one provided at the April meeting to reflect these comments.

- The Preliminary Plat was revised following the April Planning Commission meeting. One of the changes was the addition of notes indicating that the variances were approved. These notes will be revised or removed depending on the Planning Commission's action on the variance.
- This land division must be processed as a Major Subdivision as the criteria for a Minor Subdivision/Replat are not met. The property was divided through a Minor Subdivision in 2013 and lots are eligible only one time for approval of a division through the Minor Subdivision/Replat process. (Section 20-808(c)(5 of the Development Code)
- The Minor Subdivision was approved with a note requiring that access to Peterson Road be reviewed in the event the lots are ever further subdivided. New access points must be reviewed and approved by the City Engineer.
- This subdivision proposes to divide and reconfigure the existing 3 lots into 7 lots and 1 tract.

SUBDIVISION CITATIONS TO CONSIDER

- This application is being reviewed under the Subdivision Regulations for Lawrence and Unincorporated Douglas County, effective Jan 10, 2012.
- Variances are being requested from Section 20-810(a)(2)(i) which requires that lots be laid-out and designed to comply with all applicable zoning district regulations to allow the creation of 2 lots with less than the required lot frontage, and from Section 20-810(e)(5)(i) which requires 150 ft of right-of-way width for Principal Arterial streets to allow the right-of-way for Peterson road to remain as shown on the plat in this location.

ASSOCIATED CASES

 MS-12-00195: Dream Haven, a Minor Subdivision/Replat of Lot 1, Edwards Subdivision was administratively approved on February 15, 2013 and recorded at the Douglas County Register of Deeds Office on February 25, 2013.

OTHER ACTION REQUIRED

- Submittal and Administrative Approval of Final Plat.
- City Commission acceptance of dedications of easements shown on the Final Plat.
- Submittal and approval of Public Improvement Plans.
- Recording of the Final Plat with the Douglas County Register of Deeds.
- Application and release of Building Permits prior to development. (The building permits will require review by the Fire Code Official to insure the driveways are constructed to accommodate Fire Protection vehicles and adequate turnaround points are provided.)

PLANS AND STUDIES REQUIRED

- *Traffic Study* Not required. Per Section 20-916 of the Development Code, a Traffic Impact Study is not required for residential developments with ten or fewer lots or dwelling units.
- Downstream Sanitary Sewer Analysis A DSSA is required but has not yet been submitted. The applicant is working with Utilities Department staff to prepare a DSSA.
- *Drainage Study* A drainage study is required prior to development. The drainage study will be provided prior to the final approval of the Preliminary Plat.
- Retail Market Study Not applicable to project.

PUBLIC COMMENT

Property owners in the area called to inquire about the proposed development after the new notification letters were mailed. Principal concerns raised were in regards to the preservation of trees that are located near the adjacent properties. The property owner at 501 Durham Court expressed concern that two lots would be taking access from Durham Court. The public comments were forwarded to the applicant who contacted the property owners and scheduled a meeting to discuss their concerns.

Site Summary

Gross Area: 9.27 acres
Number of Existing Lots: 3 lots

Number of Proposed Lots: 7 lots and 1 tract

Minimum Lot Area: .80 acres (34,760.85 sq ft)

Maximum Lot Area: 1.45 acres (63,534.34 sq ft)

Proposed Density: 7 dwelling units / 9.27 acres: 0.75 dwelling units per acre

Maximum Density Allowed: 7,000 sq ft per unit: 6.22 dwelling units per acre

GENERAL INFORMATION

Current Zoning and Land Use: RS7 (Single-Dwelling Residential) District; Detached

Dwelling and Undeveloped

Surrounding Zoning and Land

Use:

To the north and east:

RS7 (Single-Dwelling Residential) District; Detached

Dwellings

To the south:

RS10 and RS7 (Single-Dwelling Residential) Districts;

Detached Dwellings south of Peterson Road

To the west:

PRD-[Peterson Acres] (Planned Residential

Development) District; Duplexes

(Figure 1)



Figure 1a. Zoning in the area. Subject property is outlined.



Figure 1b. Land use in the area.

STAFF REVIEW

This property is located on the north side of Peterson Road, a designated principal arterial. It is not encumbered by the regulatory floodplain and is not within the environs of a registered historic property. Lot 1 is developed with a residence and this plat will accommodate 6 additional residences.

As the property was divided in 2013 into 3 lots with a Minor Subdivision, the further division of the lots must be accomplished through the Major Subdivision Process with approval of a Preliminary and a Final Plat. The intent is to create a very low density residential district; the 7 residences on 9.27 acres will result in a net density of approximately .75 dwelling units per acre. The plat includes building envelopes to prevent intrusion into the area along Peterson Road where native prairie grasses will be established. (Figure 2) The building envelopes include a larger setback from Peterson Road than is required with the RS7 Zoning: a 25 ft front setback is required and the applicant is providing an extraordinary setback between approximately 100 ft to 310 ft. This open space area will be planted with native prairie grasses and excluding it from the building envelope will insure it is not developed, with the exception of the access drives.



Figure 2. Plat graphic showing lot layout, existing buildings in brown and proposed protected open space in green.

Compliance with Zoning Regulations for the RS7 District

Per Section 20-809(d)(2) of the Development Code, each lot resulting from the division will conform with the minimum lot size and other dimensional requirements applicable to the property through the Zoning District regulations. Lots created in the RS7 District must have a minimum area of 7,000 sq ft, a minimum lot width of 60 ft and a minimum lot frontage of 40 ft, per the Dimensional Standards in Section 20-601(b) of the Development Code. The proposed lots meet these requirements with the exception of Lots 2 and 3 in the northwest corner of the site. These 2 lots propose to take access from the cul-de-sac at the terminus of Durham Court. There is 60 ft of frontage available along the cul-de-sac so each lot will have approximately 30 ft of frontage. The Planning Commission has the authority to grant variances from Design Standards of the Subdivision Regulations and this variance request will be discussed later in this report.

With the exception of the frontage for Lots 2 and 3, the proposed lots comply with the Dimensional Standards in Section 20-601(b).

As noted earlier, the plat includes building envelopes with extraordinary setbacks to prevent intrusion into the area along Peterson Road where native prairie grasses will be established. (Figure 2) The building envelopes include a larger setback from Peterson Road than the 25 ft setback that is required with the RS7 Zoning. This open space area will be planted with native prairie grasses and excluding it from the building envelope will insure it is not developed, with the exception of the access drives. The maintenance responsibility for the area labeled 'Native Prairie Grass Reserve' should be noted on the plat.

Streets and Access

Access to arterial streets, such as Peterson Road, is prohibited except in redevelopment or infill situations where the subject property has no other reasonable access to the street system and the City Engineer determines that access onto the arterial street, based on the street's ultimate design, can be safely accommodated. The plat shows each lot on Peterson Road having an individual access point and Lot 1 has 2 existing access points. The use of individual access points and the general locations have been approved by the City Engineer but the specific location of each access drive will be determined with the processing of the driveway permits.

An important aspect of subdivision design is insuring adequate access for Fire/Medical vehicles to the structures. In order to establish and maintain prairie grasses along Peterson Road, the number of access points have been minimized and the houses have been set back from the road. This results in long access drives, which may exceed Fire Code distance requirements. Fire equipment turnarounds and appropriate fire access will be established with the review of building permits for each structure. This is noted on the plat.

Utilities and Infrastructure

A sewer main will be extended from the east and will follow the north sides of the lots from Lot 7 to Lot 3 to serve the residences on these lots. Lot 2 will take service from the existing main at the northwest corner of the site. Lot 1 will maintain its connection to the sanitary sewer in Peterson Road. A water main is located on the south side of Peterson Road and service lines will be extended north to serve lots 4 through 7. Lots 2 and 3 will take service from the water main in the Durham Court right-of-way.

The property contains a pond which will be used for stormwater management. The City Stormwater Engineer indicated that the dam was in need of repair and that a rehabilitation plan should be included with the drainage study.

Easements and Rights-of-way

The following utility easements are provided on the plat:

- Sanitary Sewer Easement, 15 ft wide for the extension of the sanitary sewer main west through the site.
- Utility easement along the boundary of the property, with the exception of the north boundary of Tract A. 10 ft on north, south, and west, and 15 ft on east boundary of the plat.
- 20 ft Drainage easement along the east side of Lot 7 and Tract A.
- Drainage easement located over a portion of the pond.
- 20 ft Rural Water District No. 1 easement is located along the south property line. The applicant indicated that this easement is still required by the Water District.

Peterson Road right-of-way width is 100 ft along the subject property frontage, except for an area where the property to the south has not yet been platted. In this location it is 90 ft wide. The additional 10 ft of right-of-way will be dedicated when the property south of Peterson Road is platted to obtain a consistent right-of-way width. The City Engineer indicated he would support the variance request from the requirement to dedicate additional right-of-way for Peterson Road with this plat as the existing right-of-way is consistent with Peterson Road, as developed.

VARIANCES

Per Section 20-813(g) of the Development Code, the Planning Commission may grant a variance from the Design Standards of the Subdivision Regulations in cases where there is hardship in carrying out the literal provisions of the standards. This section also lists the criteria which must be met in order for a variance to be approved. The variances requested with this Preliminary Plat are reviewed with these criteria in the following section.

RIGHT-OF-WAY WIDTH VARIANCE REQUEST

Variance from the 150 ft right-of-way width requirement in Section 20-810(e)(5)(i) for a Principal Arterial to allow the right-of-way for Peterson Road to remain at 100 ft (50 ft from centerline) for that portion of Peterson Road adjacent to the subject property.

<u>Criteria 1.</u> Strict application of these regulations will create an unnecessary hardship upon the Subdivider.

The right-of-way width is consistent at 100 ft from Kasold Drive on the west to N. Iowa Street on the east. This area has been platted and developed with the exception of the subject property and the property just to the south of the subject property. (Figure 3) When this property is platted, it will be required to provide the additional right-of-way to match the existing right-of-way in the area.



Figure 3. Right-of-way for Peterson Rd is consistent at 100 ft from Kasold Drive to N Iowa Street, with exception of unplatted property south of subject property (highlighted).

The 150 ft right-of-way standard is intended primarily for green field development, rather than infill; however, additional right-of-way is often required to accommodate future street improvements. Peterson Road was recently improved and the City Engineer indicated there were no plans to widen it in the future. Dedicating the additional right-of-way would remove property from the developable area and would reduce the area the applicant has designated as open space.

Staff Finding: As the right-of-way is not needed for future street improvements, requiring the dedication for the subject property would be an unnecessary hardship on the applicant.

<u>Criteria 2</u>. The proposed variance is in harmony with the intended purpose of these regulations. Right-of-way dedication is required when properties are platted to insure adequate right-of-way is available to accommodate improvements to the street, including infrastructure and sidewalks. Peterson Road was recently improved and has sidewalks on both sides of the street.

Figure 2 illustrates that the right-of-way currently provided adjacent to the subject property is consistent with the pattern of the area. The City Engineer indicated there are no plans for improvements within the Peterson Road right-of-way and that the right-of-way currently dedicated for Peterson Road in this area is adequate.

Staff Finding: The proposed request is consistent with the pattern of the area. The amount of right-of-way currently provided for Peterson Road, 100 ft, is adequate and there are no plans to widen the street in the future. The variance is in harmony with the purpose of the regulations.

<u>Criteria 3</u>: The public health, safety, and welfare will be protected.

Staff Finding: As there are no plans to improve Peterson Road in this area and sidewalks are provided on both sides of the street, the variance will not affect the public health, safety, or welfare.

Staff Recommendation:

Approve the variance requested from Section 20-810(e)(5)(i) from the requirement to dedicate additional right-of-way for Peterson Road adjacent to this subdivision subject to the following condition:

The plat shall be revised to note that a variance from the right-of-way width required in Section 20-810(e)(5) of the Subdivision Regulations was granted by the Planning Commission to allow the right-of-way on the subject property side of the center line to remain at 50 ft and list the date of approval.

FRONTAGE VARIANCE REQUEST

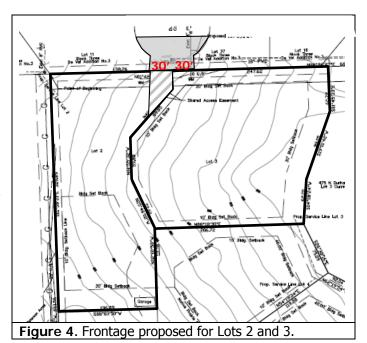
Variance from the requirement in Section 20-810(a)(2)(i) of the Development Code that all lots comply with the dimensional requirements of the zoning district to allow the creation of 2 lots, Lots 2 and 3, with less than the 40 ft lot frontage required in the RS7 Zoning District. Lots 2 and 3 will divide the 60 ft of frontage available for Durham Court and will have 30 ft of frontage each. (Figure 4)

<u>Criteria 1.</u> Strict application of these regulations will create an unnecessary hardship upon the Subdivider.

Durham Court terminates in a cul-de-sac with a stub that extends to the subject property's north boundary. It would not be possible to extend Durham Court to the south to provide each lot with the required frontage due to the code restrictions on the lengths of cul-de-sac. The Durham Court cul-de-sac is currently approximately 786 ft long. Per Section 20-810(e)(8)(1) of the Development Code a cul-de-sac may have a maximum length of 1,000 ft or 10 times the required minimum lot width of the zoning district, whichever is less. The RS7 District requires a minimum lot width of 60 ft so the maximum cul-de-sac length permitted would be 600 ft. Extending the street would require either a variance from the maximum cul-de-sac length or the continuing the extension to the south to connect with Peterson Road. The extension to Peterson Road would require the construction of approximately 640 ft of street and would alter the character of the subject property and would most likely result in the property being developed in a more conventional pattern rather than the very low density pattern that is proposed.

40 ft of frontage is required on a cul-de-sac to insure adequate width for a driveway. The two lots being proposed will utilize a shared access so one driveway will be provided on the 60 ft of frontage.

Staff Finding: While Lots 2 and 3 will have less than the required 40 ft of frontage per lot, they will have a combined frontage of 60 ft and will utilize a shared driveway. Lots 2 and 3 could have the required 40 ft of frontage only if Durham Court were extended. However, due to the length restrictions on cul-de-sacs, Durham Court would need to be extended to connect to Peterson Road which would alter the large lot/open space character of the development. This would be an unnecessary hardship upon the subdivider.



<u>Criteria 2.</u> The proposed variance is in harmony with the intended purpose of these regulations.

Section 20-801(a)(1) of the Subdivision Regulations lists the following as the purpose of the regulations: "...to ensure that the division of land, which, in many instances, is an initial step in urbanization, will serve the public interest and general welfare.these regulations are intended to:

- i) Provide for the harmonious and orderly development of land within the City and Unincorporated Area of Douglas County by making provisions for adequate open space, continuity of the transportation network, recreation areas, drainage, utilities and related easements, light and air, and other public needs;
- ii) Contribute to conditions conducive to health, safety, aesthetics, convenience, prosperity, and efficiency; and
- iii) Provide for the conservation and protection of human and natural resources."

The variance will not alter the existing street layout, so the continuity of the transportation network will remain unchanged. The variance will allow the development of the property with larger lots than exist in nearby subdivisions and will include open space with a pond and grassed areas. Granting the variance will allow this large lot development to occur and provide open space as an aesthetic amenity to the area.

Staff Finding: The variance will allow 2 lots to take access from Durham Court rather than requiring the extension of Durham Court to Peterson Road. The variance would result in a large lot development with lots of approximately 1 acre in area and approximately 3.5 acres of protected open space. The variance is in harmony with the purpose of these regulations.

<u>Criteria 3:</u> The public health, safety, and welfare will be protected.

The Fire Inspector indicted that the access point on Durham Court would be adequate for their equipment, provided the drives were constructed to accommodate their equipment and vehicles and appropriate turnarounds were constructed. This would be determined through the building permit review of each property. As a shared access will be utilized the variance will result in one driveway in 60 ft of frontage at the end of Durham Court which should be adequate to maintain safe traffic on the street.

Staff Finding: With the provisions for fire prevention access and the use of a shared access easement, the granting of the variance should have no adverse impact on the public health, safety, and welfare.

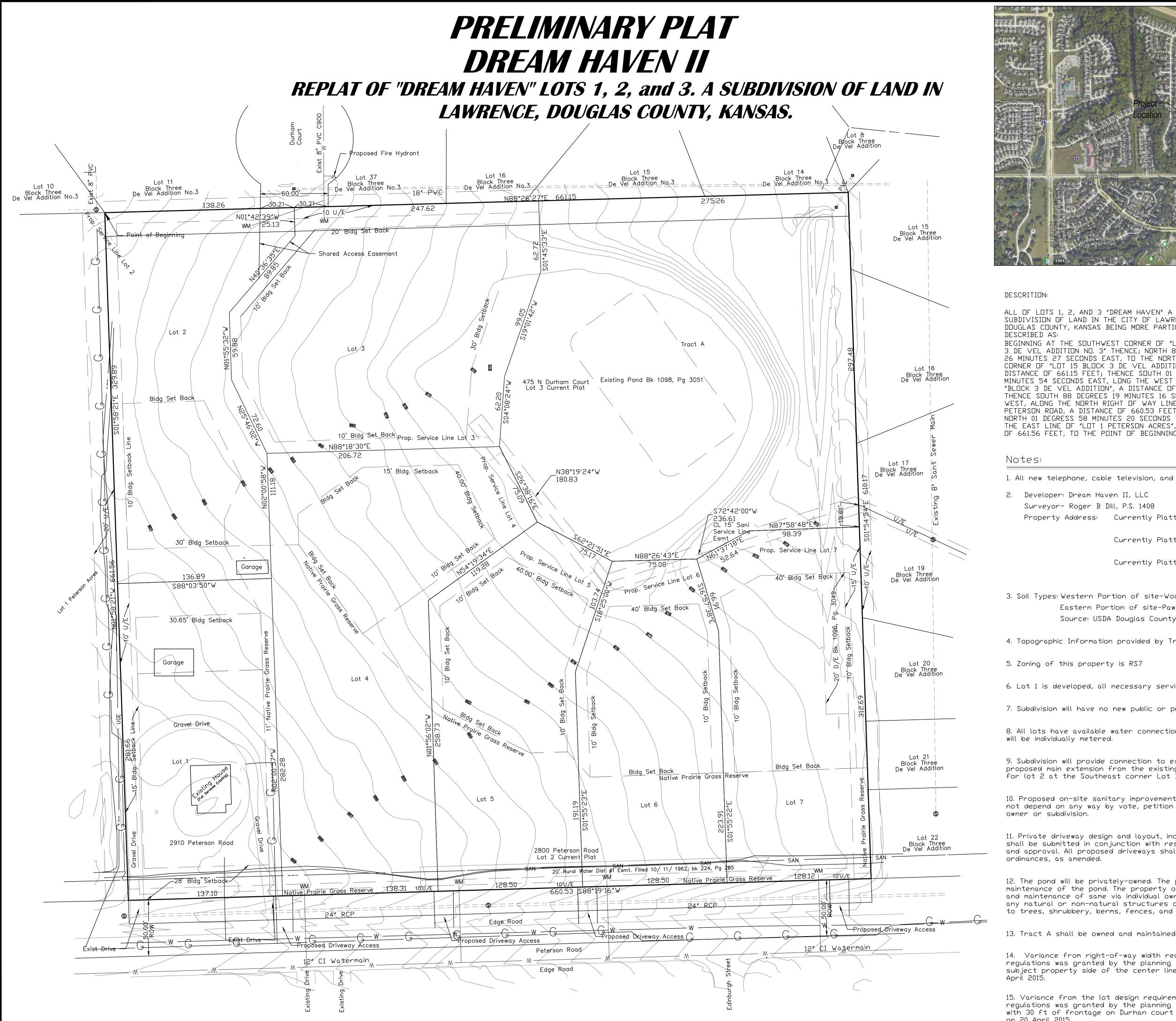
Staff Recommendation:

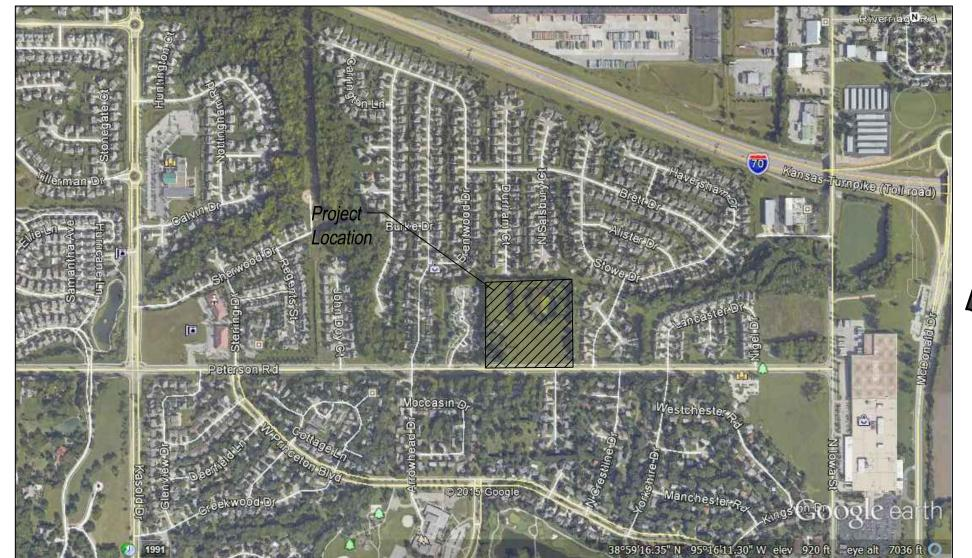
Approve the variance requested from Section 20-810(a)(2)(i) of the Subdivision Regulations to allow the creation of Lots 2 and 3 with 30 ft of frontage, rather than the 40 ft required by Code subject to the following conditions:

The plat shall be revised to note that a variance from the Lot design requirement in Section 20-810(a)(2)(i) of the Subdivision Regulations was granted by the Planning Commission to allow the creation of 2 lots with 30 ft of frontage on Durham Court provided the lots utilize a shared access.

Preliminary Plat Conformance

The preliminary plat will divide and reconfigure the existing 3 lots into 7 lots to allow for the development of 6 new *Detached Dwellings*. With the variances and noted conditions, the preliminary plat is in conformance with the standards and requirements of the Subdivision Regulations and the Development Code.





LOCATION MAP

SECTION 23-12-19

DESCRITION:

ALL OF LOTS 1, 2, AND 3 "DREAM HAVEN" A MINOR SUBDIVISION OF LAND IN THE CITY OF LAWRENCE,
DOUGLAS COUNTY, KANSAS BEING MORE PARTICULARLY
DESCRIBED AS: BEGINNING AT THE SOUTHWEST CORNER OF 3 DE VEL ADDITION NO. 3" THENCE; NORTH 8 26 MINUTES 27 SECONDS EAST, TO THE NORT CORNER OF "LOT 15 BLOCK 3 DE VEL ADDITIO DISTANCE OF 661.15 FEET; THENCE SOUTH 01 MINUTES 54 SECONDS EAST, LONG THE WEST "BLOCK 3 DE VEL ADDITION", A DISTANCE OF THENCE SOUTH 88 DEGREES 19 MINUTES 16 SE WEST, ALONG THE NORTH RIGHT OF WAY LINE

COLARLI		33327733	
LOT 11, BLOCK	Lot 2	43222.41	0.99+/-
38 DEGREES HWEST ON NO.3″, A	Lot 3	51942.29	1.19+/-
DEGREES 54 LINE OF	Lot 4	63534.34	1.46+/-
- CINE OF - 610.17 FEET; SECONDS	Lot 5	40389.91	0.93+/-
E OF F; THENCE	Lot 6	34760.85	0.80+/-
WEST, ALONG	Lot 7	40343.49	0.93+/-
, A DISTANCE G.	Tract A	90762.85	2.08+/-
	Overall Site	403675.32	9.27+/-

Total Square Feet

38627.96

Notes

1. All new telephone, cable television, and electrical lines must be located underground.

2. Developer: Dream Haven II, LLC Surveyor- Roger B Dill, P.S. 1408

Property Address: Currently Platted as Lot 2 "Dream Haven" 2800 Peterson Road

Owner: Dream Haven II, LLC Currently Platted as Lot 3 "Dream Haven" 475 N. Durham Court Owner: Dream Haven II, LLC

Currently Platted as Lot 1 "Dream Haven" 2910 Peterson Rd Owner: David A. & Anne K. Gnojek

3. Soil Types: Western Portion of site-Woodson silt loam Eastern Portion of site-Pawnee clay loam

Source: USDA Douglas County Soil Survey

4. Topographic Information provided by Treanor Architects

5. Zoning of this property is RS7

6. Lot 1 is developed, all necessary services are established.

7. Subdivision will have no new public or private streets

8. All lots have available water connection along Peterson Road and Durham Court. Lots will be individually metered.

9. Subdivision will provide connection to existing sanitary sewer for lots 3-7 via a proposed main extension from the existing main along the Eastern property boundary and for lot 2 at the Southeast corner Lot 10 Block 3 Del Addition No.3

10. Proposed on-site sanitary improvements will be provided by private financing and will not depend on any way by vote, petition or any other collective action by property owner or subdivision.

11. Private driveway design and layout, including fire department access to fire hydrants, shall be submitted in conjunction with residential building permit application for review and approval. All proposed driveways shall conform to current City codes and ordinances, as amended.

12. The pond will be privately-owned. The property owner is responsible for the maintenance of the pond. The property owner is responsible for establishing ownership and maintenance of same via individual owner maintenance. The pond will remain free of any natural or non-natural structures or vegetative barriers (including but not limited to trees, shrubbery, berms, fences, and walls.

13. Tract A shall be owned and maintained by Dream Haven II, LLC.

14. Variance from right-of-way width required in section 20-810(e)(5) of the subdivision regulations was granted by the planning commission to allow the right-of-way on the subject property side of the center line of Peterson road to remain at 50 ft on 20

15. Variance from the lot design requirement in section 20-810(a)(2)(i) of the subdivision regulations was granted by the planning commission to allow the creation of two (2) lots with 30 ft of frontage on Durhan court provided the lots utilize a shared access drive on 20 April 2015.



Acres

0.89 + /-

20′ 40

()

PRELIMINARY

DREAM HAVEN II LAWRENCE, KS

| M | M | -

City of Lawrence
City Commission
City Hall, PO Box 708
Lawrence, KS 66044

RECEIVED

SEP 21 2015

City County Planning Office Lawrence, Kansas Dr. M. Paonessa 501 Durham Ct Lawrence, Ks 66049

Dear Sirs,

I write in response to the issue concerning the PP-15-00067 issue for the plat for Dream Haven II. As the owner of the 501 Durham ct. property I must of course strongly oppose this unethical land grab at the expense of myself and the owners of the other adjacent properties. This whole process was done in an entirely inappropriate fashion and is entirely unethical in that it both takes and destroys the property of others for the trivial whims of a private concern. It is the responsibility of the city and its organizations to prevent such actions, not be complicit in the crime.

There is absolutely no doubt that the consequences for me, the neighbor across the street, and even those in these new developments are **ALL significantly detrimental**. For me this involves

- Taking my private land
- Destroying a number of mature trees which are decades old and destroying the treeline
- The front yard sprinkler system has a head near where this path is indicated which could be destroyed
- Destroying the whole cul-de-sac privacy of the location
- Undermining property values and adversely affecting tax assessments of the property

Against this list of detriments there is not a single positive to the existing property owners on Durham ct. There are also detriments to the proposed new property owners as they will have to exit all the way about the cul-de-sac, and any emergency services to them will also have to take this route.

As this proposed path does not continue on through that property to Peterson road, the proposal is not a traffic shortcut, so there is no benefit to any other residents - only those proposing this inconsiderate crap !!! No argument can be made that this action somehow works towards some larger or collective public good. It is a narrow selfish proposal which seeks to take from others entirely for self-interest.

Let us review the course of events:

- 1. The architects obviously made a plan to suit only themselves and the owner who hired them, being fully aware they were screwing over existing property owners by trying to take their land-simply to make a private driveway !! Only when others who were adversely affected found out did they consider the consequences. As they are a private business whose only concern is profit this is hardly a surprise. Their position is easily understood, especially in this state.
- 2. The city planning services failed dismally to perform their proper tasks. It is part of their job to keep private interests from stealing and/or destroying the property of others, though obviously

they are do not understand or are unaware of this responsibility. They failed to notify the property owners concerned of the initial notification and only did so when caught in the attempt to sneak this by. Below is the response (text below is verbatim from an email dated 9/4):

Mark,

The Preliminary Plat for Dream Haven II was approved by the Planning Commission at their April 20th meeting. After receiving inquiries from several property owners in the area we reviewed the property owner list for the Preliminary Plat and found that it was incomplete. You and other property owners in the area should have been provided written notice for the Preliminary Plat similar to that you received for the Final Plat.

Due to this error, the Preliminary Plat will be returned to the Planning Commission for consideration and a public hearing at their September 21st/23rd meeting. You will receive mailed notification of the meeting date when the agenda has been set as the items are divided between the two meetings. The mailed notification is sent out at least 20 days prior to the Commission meeting.

Please note, that the property to the south is currently platted with one access from the right-of-way for Durham Court. I've attached the recorded plat for the property to the south.

Thank you for getting in touch with me regarding the plat. Please feel free to contact me again if you have any other questions.

Error ??!! Not likely. The group failed to do the basic first steps of their job!! This is more disappointing as this is a position of public trust and responsibility. The architect clearly has the planning group in their pocket, again all too common.

Let us review the basics, and this time include what is obviously not understood and omitted previously:

- This is a fully private venture, so any and all consequences of adding new features fall on THOSE benefiting from this, not upon others. Destroying the property and land values of others is not an option for a private venture, PERIOD. Any plans made up are required to follow this rule FIRST and ABOVE ALL. If access to some to some of these residences can come from Peterson road, then certainly access to the remaining two can also be made, without all the detrimental effects on others.
- The city commission and planning groups have the responsibility to protect the rights of existing property owners, not to serve the private interests of their 'buddies'.

The lack of respect for the property of others displayed by this so called 'neighbor' and his architect minion is appalling, especially when the proper course is so easy.

There is no way the city should approve such outrageously selfish behavior when a simple and proper course is easily available which puts the responsibility where it squarely belongs, on those seeking to make the profit from this totally private scheme. Any five year-old

with the big crayon could make a proper plan which provides access to any and all new lots from Peterson road and which does not require taking and trashing the property of others. It seems someone has missed the ethical lesson of the kindergarden 'stay within the lines' exercise. All of the accesses can be done from the South side Peterson road and any plan considered should do just that.

We expect the commission to have the good sense to understand this, and the integrity to take the proper action by disallowing this.

Dr. Mark Paonessa 9/12/2015

Memorandum City of Lawrence/Douglas County Planning & Development Services

TO: Lawrence-Douglas County Planning Commission

FROM: Jeff Crick, AICP, Planner II

Date: For September 21, 2015 Planning Commission Meeting: Item No. 5

RE: Consideration of the *Horizon 2020* Steering Committee's Issue

Action Report

At their August 31st, 2015 meeting, the <u>Horizon 2020 Steering Committee</u> voted 9 to 0 to recommend the Issue Action Report to the Planning Commission, City Commission, and the Board of County Commissioners.

The effort to identify and prioritize these issues began in the spring of 2014, with the commissioning of a county-wide, statistically valid <u>survey by ETC</u>. This was then followed by a county-wide series of nine <u>Open House</u> meetings, which also included a survey component to help refine the issues and priorities of those identified in the ETC survey. Two <u>Public Forums</u> were also held by the Steering Committee in November 2014 to ask residents what issues should be prioritized out of all of the issues raised through the earlier input processes. Throughout their meetings, the Steering Committee also received a wide-range of <u>public correspondence</u> regarding their topics and findings.

The Issue Action Report will become the Planning Staff's work plan that will guide the updating of the text, as well as the efforts to make the plan less of a technical document and more of an interactive one that is accessible to all members of the community. The Issue Action Report outlines 19 key issues that need to be studied and addressed to update the existing comprehensive plan, including the identified absent pieces that the community values and would like to incorporate into the document with this update.

The Steering Committee will continue to meet to provide guidance and input on key issues within the plan's development, and also continue to oversee the updating process.

Action Requested:

If appropriate, adopt the Issue Action Report and sign Planning Commission Resolution PCR-15-00414, and forward the Issue Action Report to the Board of County Commissioners and the City Commission with a recommendation for their consideration to accept the Issue Action Report.

PCR-15-00414

A RESOLUTION OF THE LAWRENCE-DOUGLAS COUNTY METROPOLITAN PLANNING COMMISSION ADOPTING AND RECOMMENDING FOR ADOPTION THE HORIZON 2020/ COMPREHENSIVE PLAN UPDATE STEERING COMMITTEE'S ISSUE ACTION REPORT.

WHEREAS the City of Lawrence, Kansas, and Douglas County, Kansas, in order to promote the public health, safety, morals, comfort, and general welfare and to conserve and to protect property values in the City and the County, are authorized by K.S.A. 12-741, *et seq.*, to prepare, adopt, amend, extend, and execute a comprehensive plan;

WHEREAS the City of Lawrence, Kansas, Douglas County, Kansas, and the Lawrence-Douglas County Metropolitan Planning Commission, in order to coordinate development in accordance with the present and future needs of the City and the County, to conserve the natural resources of the City and the County, to ensure efficient expenditures of public funds in the City and the County, and to promote the health, safety, convenience, prosperity, and the general welfare of the residents of the City and the County, have adopted *Horizon 2020*, the Comprehensive Plan for the City of Lawrence and Unincorporated Douglas County;

WHEREAS, on October 1, 2013, after giving lawful notice by publication in the official City and County newspaper, the Lawrence City Commission conducted a public hearing regarding a Joint City Resolution No. 7045/County Resolution No. 13-28, finding that *Horizon 2020*, the Comprehensive Plan for the City of Lawrence and Unincorporated Douglas County, was in need of a comprehensive public review and revision and that a Steering Committee was necessary to oversee and guide that process;

WHEREAS, on October 2, 2013, after giving lawful notice by publication in the official City and County newspaper, the Douglas County Board of County Commissioners conducted a public hearing regarding a Joint City Resolution No. 7045/County Resolution No. 13-28, finding that *Horizon 2020*, the Comprehensive Plan for the City of Lawrence and Unincorporated Douglas County, was in need of a comprehensive public review and revision and that a Steering Committee was necessary to oversee and guide that process;

WHEREAS, between February 10, 2014, and August 31, 2015, he *Horizon 2020/* Comprehensive Plan Update Steering Committee convened to complete a public process of identifying issues that needed to be addressed in the comprehensive plan update and prepared an Issue Action Report consistent with its findings;

WHEREAS, on September 21, 2015, after giving lawful notice by publication in the official City and County newspaper, the Lawrence-Douglas County Metropolitan Planning Commission conducted a hearing regarding the *Horizon 2020*/Comprehensive Plan Update Steering Committee's Issue Action Report as set forth in Joint City Resolution No. 7045/County Resolution No. 13-28; and

WHEREAS, on September 21, 2015, the Lawrence-Douglas County Metropolitan Planning Commission received and accepted the Issue Action Report as forwarded by the *Horizon 2020/* Comprehensive Plan Update Steering Committee, voted to adopt the Issue Action Report as received, and voted to recommend that the governing bodies of the City of Lawrence, Kansas, and Douglas County, Kansas, adopt the Issue Action Report as received.

.NOW, THEREFORE, BE IT RESOLVED BY THE LAWRENCE-DOUGLAS COUNTY **METROPOLITAN PLANNING COMMISSION:**

SECTION 1. The above-stated recitals are incorporated herein by reference and shall be as effective as if set forth in full.

SECTION 2. The Lawrence-Douglas County Metropolitan Planning Commission hereby adopts and recommends that the governing bodies of the City of Lawrence, Kansas, and Douglas County, Kansas, adopt by resolution the Horizon 2020/Comprehensive Plan Update Steering Committee's Issue Action Report.

SECTION 3. The Issue Action Report, affixed hereto as Exhibit 1 and incorporated herein by reference, shall upon adoption by governing bodies of the City of Lawrence, Kansas, and Douglas County, Kansas, be utilized to guide the revisions of Horizon 2020, the Comprehensive Plan for the City of Lawrence and Unincorporated Douglas County.

ADOPTED by the Lawrence-Douglas County Metropolitan Planning Commission this 21st day of September, 2015.

Lawrence-Douglas County Metropolitan Planning Commission

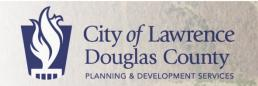
Vice-Chair Lawrence-Douglas County Metropolitan Planning Commission

Scott McCullough, Secretary

Lawrence-Douglas County Metropolitan Planning Commission

Comprehensive Plan Update










Executive Summary	3
Overview	3
Process	3
Purpose / Vision Statement	4
lssues	4
Issue 1: Enhance Readability & Track Performance of the Plan	
Issue 2: Maintain a Strong & Stable Downtown	
Issue 3: Address Quality Housing for All Incomes	
Issue 4: Protect Natural Resources	
Issue 5: Preserve Historic Buildings & Structures	
Issue 6: Create Quality Neighborhoods for All Ages	
Issue 7: Create Employment Opportunities	
Issue 8: Manage Future Lawrence Growth	
Issue 9: Plan For the Size & Location of Retail Development	
Issue 10: Provide Opportunities for Small Neighborhood Retail	
Issue 11: Encourage Infill Development	
Issue 12: Consider Increasing Height/Density in Appropriate Locations	
Issue 13: Enhance Agricultural Uses & Rural Character in Douglas County	
Issue 14: Encourage/Support Local Food System Development	
Issue 15: Enhance Sidewalks/Trails/Walking Paths	
Issue 16: Plan For and Provide Arts & Cultural Amenities	
Issue 17: Enhance Bicycle & Pedestrian Safety	
Issue 18: Maintain a Strong System of Parks, Recreation, and Open Space	
Issue 19: Enhance the Transportation Network	26
Appendix	27
ETC Institute: Findings Report for a Statistically Valid Comprehensive Plan Community Survey	28
Open House Survey Results	888
Public Input Analysis Report	1200
Public Forum Analysis Report	 121 1



Executive Summary

Overview

A comprehensive plan is a document for the community, which states the vision, goals, and policies for the future growth and development of Douglas County and Lawrence. Since 1998, *Horizon 2020* has been the guiding document for the City of Lawrence and unincorporated Douglas County. While there have been many physical, economic, and environmental changes that have occurred during this time, the plan has continued to evolve and adapt with the changing aspects of our community.

While Horizon 2020 is relevant today, an update is necessary to ensure that the plan remains current with the changing environment of the community and the needs and desires of its citizens. The Comprehensive Plan Update/Horizon 2020 Steering Committee (Steering Committee) was created by the Douglas County Commission and Lawrence City Commission with the primary focus to guide the process for amending Horizon 2020, the Comprehensive Plan for the City of Lawrence and unincorporated Douglas County.

The Steering Committee is charged with overseeing and guiding the process, including public education and issue identification, prioritization of issues to submit to the Lawrence-Douglas County Metropolitan Planning Commission and the Governing Bodies of the City and County for review, and for reviewing the draft and final plan product. This report is the Steering Committee's prioritization of the principal issues that the community has identified to be addressed in the plan update.

Process

The effort to identify and prioritize these issues began in the spring of 2014, with the commissioning of a county-wide, statistically valid survey by ETC. This was then followed by a county-wide series of nine Open House meetings, which also included a survey component to help refine the issues and priorities of those identified in the ETC survey. Two Public Forums were also held by the Steering Committee in November 2014 to ask residents what they felt should be the strongest priorities of all issues raised through the earlier input processes.

Through those public input processes, additional presentations, correspondence, discussion, and research, the Steering Committee has determined these principal priorities that need addressing for the comprehensive plan to continue to guide growth and development as the residents of Douglas County and Lawrence desire.

The Steering Committee has also developed purpose and vision statements by which to guide development of the plan as follows:



Purpose / Vision Statement

Purpose of the Plan

THRIVE is a comprehensive guide that empowers our citizens to make our community vision a reality. It sets the foundation for the type of welcoming and sustainable community we truly want to be. THRIVE reflects resiliency in an everchanging world (changes that are short term and multi-generational in nature), and recommends goals to promote a high quality of life in both urban and rural settings. It establishes policies that guide our future growth while carefully managing our natural resources, improve public health and safety, and bolster our economic vitality. This plan is a product of substantial community input. It is intentionally flexible through the public amendment process to accommodate future development ideas and innovations that would help achieve the community vision. THRIVE directs growth in a manner that preserves and enhances the heritage and spirit of our community and creates unique places to live, work, learn and play.

Our Community Vision

The City of Lawrence and rural Douglas County is one of the most desirable places in the United States to call home. A well-educated community with a unique free state spirit, we are diverse, publically engaged, and boldly innovative. We are prosperous, with full employment and a broad tax base. Our development is human-scale and our vibrant and liveable neighborhoods allow people to age in place. We have ample choices for safe, efficient transportation including bicycling, walking and transit. The City's lively and historic downtown attracts residents and visitors for commerce and cultural arts. Our citizens value preserving and enhancing the natural environment for our enjoyment and for future generations. The proximity of rural and agricultural land to the city provides beauty and respite, and we enjoy the economic and health benefits of a robust local food system. We make Lawrence and rural Douglas County a place where creativity thrives, sustainability is a way of life, and community pride is contagious.

<u>We Value</u>		
Affordability		
Creativity		
Education		
Health		
Innovation		
Jobs		
Livability		
Quality Design		
Sustainability		

Our Vision Will Create and Maintain:

Live:

- Places and neighborhoods that encourage healthy living for all ages.
- Neighborhoods that are compact, walkable, diverse, and connected, providing for all ages and incomes.
- A convenient and efficient multi-modal transportation system that provides for choice and flexibility and reduces automobile reliance.
- Growth in a fiscally and environmentally responsible manner with the goal of using existing infrastructure and in-fill opportunities before opening new areas for development.
- Preservation and celebration of our rich history, along with new places with unique character.

Work:

- Investment in a growing population with diverse economic opportunities, including local businesses, new primary employers, and thriving creative arts and entrepreneurial communities.
- A robust agricultural sector valued for its economic, health, and cultural contribution, including the emerging local and regional food system.
- Integrated communications networking technology that supports local business, education and entrepreneurship, providing the opportunity to compete globally.

Learn:

- World-class universities that are integrated into the cultural fabric of the local community.
- Strong network of public and private schools that strive for excellence in education and attract new residents to the community.
- Dedication and access to high-quality lifelong learning.
- Investment in alternative vocational and training opportunities, such as The Dwayne Peaslee Technical Training Center and the Lawrence College and Career Center.

Play:

- A thriving mix of activity centers, schools and parks/trails within walking and biking distance of residential uses.
- Conservation, preservation and measured use of our finite natural resources and open space.
- A historic downtown with diverse uses that is the cultural and commercial heart of the region.
- Creative arts and cultural heritage as integral components of community identity.



Issues

The existing *Horizon 2020* document provides clear and strong guidance on many of the issues that are priorities to the community today; however, several issues identified through the Steering Committee input process have little to no policy strength, or are in need of reviewing due to the community's changing needs and desires.

The following is a summary matrix of the identified issues of importance to the community along with the existing policy strength within *Horizon 2020*. Detailed analysis of each issue below is continued on the following pages.

Issue		
1	Enhance Readability of Plan	Low
2	Maintain a Strong & Stable Downtown	High
3	Address Quality Housing for All Incomes	Low
4	Protect Natural Resources	High
5	Preserve Historic Buildings & Structures	Medium
6	Create Quality Neighborhoods for All Ages	Low
7	Create Employment Opportunities	High
8	Managing the Future Lawrence Growth	Medium
9	Plan For the Size & Location of Retail Development	Medium
10	Provide Opportunities for Small Neighborhood Retail	Medium
11	Encourage In-Fill Development	Medium
12	Consider Increasing Height/Density in Appropriate Locations	Low
13	Enhance Agricultural Uses & Rural Character in Douglas County	Medium
14	Encourage/Support Local Food System Development	Low
15	Enhance Sidewalks/Trails/Walking Paths	High
16	Plan For and Provide Arts & Cultural Amenities	Low
17	Enhance Bicycle & Pedestrian Safety	High
18	Maintain a Strong System of Parks, Recreation, and Open Space	Medium
19	Enhance the Transportation Network	High

The issues in need of the greatest attention in the plan update, due to low policy strength in the current plan, are listed below. Action steps are included under each issue on the following pages.

- 1. Create Employment Opportunities
- 2. Enhance Readability of Plan
- 3. Address Quality Housing for All Incomes
- 4. Plan For & Provide Arts & Cultural Amenities
- 5. Consider Increasing Height/Density in Appropriate Locations
- 6. Encourage/Support Local Food System Development
- 7. Create Quality Neighborhoods for All Ages
- 8. Update the Parks & Recreation Master Plan



Issue 1: Enhance Readability & Track Performance of the Plan

Analysis & Discussion:

Throughout the public input phase the accessibility of the plan's information and readability of the document itself has been a highly requested change in the future product.

Steering Committee Summary Position: Creating a comprehensive plan that is accessible, concise, and clearly written is a goal of both the community and of the Steering Committee. Ensuring the document is readily available in multiple platforms is integral to increasing the accessibility of the plan so that members of the public can locate answers to their questions. Creating a plan that is accessible in both content and delivery are paramount priorities of this revision.

Horizon 2020 Existing Reference: Document-wide

Horizon 2020 Existing Policy Strength: Low II While the current document does contain a sizeable amount of information and detail, the depth and scale of the information make the document hard to read for residents, applicants, and for users unfamiliar with the plan. This detail and scale of information also make the document become dated quickly, difficult to reconcile, and confusing for the intermittent reader.

- 1.1 Work towards the creation of a document that is digitally enabled, graphically interesting, and accessible. (Entity Responsible: Planning, Information Technology)
- 1.2 Create more interactive mapping capabilities. (Entity Responsible: Planning, GIS)
- 1.3 Prioritize readability for all users. (Entity Responsible: Planning)
- 1.4 Update data annually in demographics. (Entity Responsible: Planning)
- 1.5 Track progress on achieving the policies and goals of the final document via measureable performance metrics. (Entity Responsible: Planning)



Issue 2: Maintain a Strong & Stable Downtown

Analysis & Discussion:

Downtown is the cultural center of Lawrence and is thriving. The public placed an emphasis on maintaining Downtown as a strong and stable part of the economy and culture of Lawrence.

Steering Committee Summary Position: A key point of emphasis even before the adoption of *Horizon 2020*, the stability and resiliency of Downtown Lawrence is vital in both the cultural, social, as well as economic base of our community. Ensuring the continued momentum of Downtown Lawrence is a key issue, while also ensuring its continued progress, is fundamental.

<u>Horizon 2020 Existing Reference:</u> Horizon 2020: Chapter 6: Commercial Land Use, 11: Historic Resources

Horizon 2020 Existing Policy Strength: High II For the City of Lawrence and rural residents alike, the Downtown area has been the cultural heart of the community for many decades. The continued return on the decades' worth of investment remains a major priority. This issue was identified throughout Horizon 2020, and its continued development and community role is still as vital today. Equally as important is how Downtown Lawrence should change and grow to continue to meet the community's needs and expectations for the future.

- 2.1 Continue the biennial Retail Market Study; possibly expand Downtown's study to include residentially used spaces to determine the households located within the area. (Entity Responsible: Planning, Downtown Lawrence, Inc.)
- 2.2 Involve key Downtown stakeholders in the city's cultural arts plan and other future plans to maintain Downtown Lawrence as the cultural centerpiece of the city. (Entity Responsible: Cultural Arts, Planning)
- 2.3 Encourage public and private investment in appropriate planning and development of the riverfront, especially as it relates to Downtown Lawrence. (Entity Responsible: City of Lawrence, Planning, Downtown Lawrence, Inc.)
- 2.4 Complete an objective study of Downtown Lawrence parking and markets effects. (Entity Responsible: City of Lawrence, Planning, Stakeholders)
- 2.5 Encourage the activation of alleys when possible to provide a safer, more viable place for people and strengthen economic opportunities for businesses. (Entity Responsible: Planning, Public Works, Utilities)



Issue 3: Address Quality Housing for All Incomes

Analysis & Discussion:

One of the highest priorities registered in the surveys and throughout the county during the public input phase, the Steering Committee has determined that this is an issue that needs further research and analysis to best determine a future course of action.

Steering Committee Summary Position: Housing issues can be very complex, and are not highly addressed within the existing comprehensive plan. As one of the items with the highest amounts of public comment and input, the Steering Committee feels that this is a major issue that must be addressed in a thoughtful and inclusive manner. Options to address this should be based on data and all stakeholders should be invited to participate in finding solutions.

<u>Horizon 2020 Existing Reference:</u> Horizon 2020: Chapter 4 (partial): Growth Management, 5 (partial): Residential Land Use

Horizon 2020 Existing Policy Strength: Low II While Horizon 2020 does provide guidance on developing and locating residential land use, it does not provide guidance on the economics or cost of housing for residents. With changes seen in both urban development and with the volatile conditions in the economy, there has been a steady increase in the effect housing price has had on personal and the regional economy.

- 3.1 Study affordable housing needs and develop policies to address the identified needs, including developing a contextually-specific definition of affordable housing for both the City of Lawrence and unincorporated Douglas County. (Entity Responsible: Affordable Housing Advisory Board, Community Development)
- 3.2 Incorporate the findings of the Affordable Housing Advisory Board into the comprehensive plan to provide guidance on this issue. (Entity Responsible: Planning, Planning Commission, City Commission, County Commission, Stakeholders)



Issue 4: Protect Natural Resources

Analysis & Discussion:

With the recent adoption of Chapter 16 – Environment within *Horizon 2020*, the overall opinion is this portion of the document is valid for continued future use and should be reincorporated into the document. With accurate data and recent study of best management practices, the key for the future of this item will be applying the existing action steps that are outlined in the present document.

Steering Committee Summary Position: With the recent and on-going work involving this issue, the Steering Committee felt it would be best to incorporate the work of the recent Chapter 16 update, while including the County Resources Survey information to help form a complete study of the community's available natural resources. The continued implementation of the existing Environment action items were encouraged at this time.

Horizon 2020 Existing Reference: Horizon 2020: Chapter 16: Environment

<u>Horizon 2020 Existing Policy Strength</u>: **High II** Chapter 16 of *Horizon 2020* was adopted into the existing comprehensive plan in 2011 and is detailed in both study and prescription for the action steps. Implementation of these action steps is viewed as the practical continuation of this chapter for future use.

- 4.1 Incorporate the policies of the currently adopted Environment chapter into the new plan and continue to implement the existing action steps and goals outlined within the Environment Chapter. (Entity Responsible: Planning)
- 4.2 Monitor regulatory language for changes that would impact policies and goals of the comprehensive plan. (Entity Responsible: Planning)
- 4.3 Review and bolster existing water conservation policies within the Comprehensive Plan. (Entity Responsible: Planning)
- 4.4 Add policies based upon the adopted Climate Protection Task Force Report. (Entity Responsible: Planning)



Issue 5: Preserve Historic Buildings & Structures

Analysis & Discussion:

Similar to value and sense of community the rural county provides to our community, the buildings and places that span generations also provide a strong sense of place and history for both residents and visitors. The understanding and value of these places to the community is identified in *Horizon 2020*, and vigilant study and conservation of these places provides a multi-faceted benefit to all residents.

<u>Steering Committee Summary Position</u>: The expansion of this portion of the comprehensive plan should include the recent and continued study of resources in the unincorporated Douglas County.

<u>Horizon 2020 Existing Reference:</u> Horizon 2020: Chapter 5 (partial): Residential Land Use, 6: Commercial Land Use, 11: Historic Resources

<u>Horizon 2020 Existing Policy Strength</u>: <u>Medium II</u> A dedicated chapter for Historic Resources has been a part of the existing document, and a revision was started. The continued study and revision of this section to meet changes in the state statutes and continued surveying of cultural and architectural assets should be included.

- 5.1 Continue updating and cataloging of these resources throughout Douglas County. (Entity Responsible: Planning, Historic Resources Commission, Douglas County Natural and Cultural Heritage Conservation Council)
- 5.2 Study trends and development in both preservation economics and markets to understand how to encourage and develop adaptive reuse of these places. (Entity Responsible: Planning, Historic Resources Commission, Douglas County Natural and Cultural Heritage Conservation Council, Planning)
- 5.3 Include the draft Historic Resources chapter in the adoption process for the new comprehensive plan document. (Entity Responsible: Planning)



Issue 6: Create Quality Neighborhoods for All Ages

Analysis & Discussion:

Widely considered to be one of the fundamental building blocks of the community, the neighborhood's role both in the community's composition and in the comprehensive plan is a vital one. The level of detail and study provided to the neighborhoods within *Horizon 2020* is not as well defined as the community desires at this time.

Steering Committee Summary Position: Neighborhoods for all ages are the essential building block of our community and the Steering Committee feels that this unit of the community is important to expand and include within the context of the community's comprehensive plan. Many of the issues identified in this report can be seen throughout the community, but are also present in scale at this integral neighborhood unit.

<u>Horizon 2020 Existing Reference:</u> Horizon 2020: Chapter 4: Growth Management, 5: Residential Land Use, 6: Commercial Land Use, 8: Transportation, 9 (partial): Park, Recreation, Open Space Areas and Facilities

Horizon 2020 Existing Policy Strength: Low II Neighborhoods play a fundamental role in the formation of the community, as well as in the function of the community as a whole. As people look more towards their neighborhoods to provide for their daily shopping and activities, focusing on how they can become more universal in their design and their amenities will grow in importance in the coming years.

- 6.1 Study and define the aspects and details to best address the longer-term need and desires of neighborhoods in the larger community context.

 (Entity Responsible: Planning, Community Development)
- 6.2 Incorporate neighborhood planning into the long-term work plan for Area/Sector Plans. (Entity Responsible: Planning)
- 6.3 Study and develop incentives for projects that implement best practices and that follow the neighborhood plans as adopted. (Entity Responsible: Community Development, Planning, Parks & Recreation, MPO)



Issue 7: Create Employment Opportunities

Analysis & Discussion:

Throughout the public input phase and during discussions of the Steering Committee, the makeup and health of the primary and secondary employment markets has been a constant topic that arose at all stages and throughout the various public input events.

<u>Steering Committee Summary Position</u>: Creating a diverse range of employment opportunities was one of the foremost issues raised during the public input process. While *Horizon 2020* provides depth and guidance on this item, it is clearly an issue of high concern for the community in all facets that needs addressing moving forward.

<u>Horizon 2020 Existing Reference:</u> Horizon 2020: Chapter 7: Industrial and Employment-Related Land Use, 12: Economic Development

Horizon 2020 Existing Policy Strength: High II The prominence of Downtown Lawrence as a commercial and cultural commodity is strongly worked into Horizon 2020 at present, as is the need to grow the community's industrial base. However, Horizon 2020 needs stronger alignment to other more recent strategic plans, such as the Lawrence Chamber of Commerce that support growing local businesses, as well as a comprehensive review of where large-scale primary employers should locate within the planning period.

- 7.1 High tech infrastructures such as fiber, telecoms, etc. are vital to a prosperous economic future. Create policies to support the community's high-tech infrastructure needs. (Entity Responsible: City of Lawrence, Douglas County)
- 7.2 Identify strategies, such as a dedicated economic development funding source, to help attract, develop, and retain employers, including an emphasis on growing green jobs. (Entity Responsible: City Commission, County Commission, Economic Development Corporation, Chamber of Commerce)
- 7.3 Study various potential incentives to help promote Downtown Lawrence as a place of employment. (Entity Responsible: Planning, Economic Development, Chamber of Commerce)
- 7.4 Ensure policies that support and grow local small to medium sized businesses. (Entity Responsible: Small Business Facilitator, Planning)
- 7.5 Evaluate the current inventory of large-acre lots in the region and the needs of large-scale primary employers, and develop a strategy to provide development-ready sites to this sector of employers. (Entity Responsible: Economic Development Corporation, Planning)



Issue 8: Manage Future Lawrence Growth

Analysis & Discussion:

Throughout the community, the concern over managing Lawrence's growth has been seen in numerous ways. From concerns about loss of prime soils to infrastructure development and maintenance costs, ensuring socially and economically responsible growth of the urban areas has been a theme throughout the planning process. The means have varied; but throughout the public input process how Lawrence grows and how that is guided has been a key concern for both city and county residents since the mid-1970s.

<u>Steering Committee Summary Position</u>: Ensuring the cohesive and efficient growth of the urbanized portions of the community is important to many other issues identified, such as rural land management, density, infrastructure investment, and transportation considerations.

<u>Horizon 2020 Existing Reference:</u> Horizon 2020: Chapter 4: Growth Management, 5: Residential Land Use, 6: Commercial Land Use, 7: Industrial and Employment-Related Land Use, 8: Transportation, 12: Economic Development

Horizon 2020 Existing Policy Strength: Medium II Horizon 2020 was adopted with a Growth Management chapter that establishes the Urban Growth Area, and the corresponding Service Areas. As Douglas County and Lawrence have grown in the 17 years since their adoption, the expectations on infrastructure, environmental considerations, and farmland needs have changed.

- 8.1 Evaluate the existing Urban Growth Areas to align with adopted Sector Plans, growth trends, and expected infrastructure trends in the community. (Entity Responsible: Planning)
- 8.2 Continue further Sector/Area Planning efforts, and work to refine existing Sector/Area Plans to encourage uniformity in document design and mapping symbology. (Entity Responsible: Planning, GIS)
- 8.3 Study tax base implications and economic considerations for growth management strategy. (Entity Responsible: Planning, Utilities)
- 8.4 Evaluate the existing service areas to determine their relevance for future growth. (Entity Responsible: Planning)



Issue 9: Plan For the Size & Location of Retail Development

Analysis & Discussion:

In many respects, this issue can be taken as a representation of many other items brought forward by the public throughout the input process. Policies requiring the monitoring of the retail sector help to encourage the use of existing commercial/retail areas, thereby utilizing existing infrastructure investment; fostering growth management, and working to keep neighborhood commercial spaces activated.

Steering Committee Summary Position: A particular issue that was common throughout both the public input phase, and also the discussion of the Steering Committee, to ensure the overall health of the various markets throughout the community. The Steering Committee determined that incentives should be studied to encourage retail development in locations that best fit the community and utilize the community's existing infrastructure and investments. The Steering Committee believed the current policies and retail market study program were serving the community well as a way to maintain a healthy retail market.

<u>Horizon 2020 Existing Reference:</u> Horizon 2020: Chapter 4 (partial): Growth Management, 6: Commercial Land Use, 12 (partial): Economic Development

<u>Horizon 2020 Existing Policy Strength</u>: **Medium II** Aspects of this issue can be seen throughout the *Horizon 2020* document and it does echo many of the issues that are still being cited today.

Action Steps:

9.1 Study incentives that would be desirable to encourage and foster redevelopment in existing commercial/retail areas within the City of Lawrence and unincorporated Douglas County. (Entity Responsible: Planning)



Issue 10: Provide Opportunities for Small Neighborhood Retail

Analysis & Discussion:

Throughout the recent history of Douglas County & Lawrence, most commercial/retail areas have been developed as part of larger commercial/retail center, locating at major nodes throughout the community. However, there is a desire in the community for some daily provisions and necessities to be available to residents without the need to travel to one of the major commercial centers within our community.

<u>Steering Committee Summary Position</u>: As part of the discussion regarding density and the changing patterns of housing and ownership seen throughout the greater real estate market, the Steering Committee recognized that the inclusion of commercial/retail spaces within existing and future neighborhoods is a use that many residents see as beneficial to the overall sense of community.

<u>Horizon 2020 Existing Reference:</u> Horizon 2020: Chapter 4 (partial): Growth Management, 6: Commercial Land Use

<u>Horizon 2020 Existing Policy Strength</u>: **Medium II** Chapter 6 of *Horizon 2020* does note the presence of these commercial locations, but it was envisioned at the time that the concentration of retail/commercial activities would be into autocentric centers. Retooling portions of the document to better support neighborhood retail activities could strengthen today's preference for this type of use.

- 10.1 Study design standards and guidelines to help create context-sensitive commercial/retail establishments. (Entity Responsible: Planning)
- 10.2 Work to identify modifications to the City of Lawrence Land Development Code to increase the opportunities for these establishments to develop within the existing development patterns of the community. (Entity Responsible: Planning)
- 10.3 Review and revise adopted Sector Plans as needed to align with new policies adopted with the new code sections. (Entity Responsible: Planning)



Issue 11: Encourage Infill Development

Analysis & Discussion:

Many times, the most efficient resource is the one that is already present. With this in mind, promoting infill development and redevelopment over new greenfield development both encourages revitalization of neighborhoods when appropriate and capitalizes on the existing infrastructure investment of Lawrence & Douglas County.

Steering Committee Summary Position: Any policy that is created to help address this issue must be clearly articulated to eliminate discrepancies in relation to this item. The preferred method to help stimulate infill development as a preferred means should be incentive-based and contextually appropriate for the area receiving the development.

<u>Horizon 2020 Existing Reference:</u> Horizon 2020: Chapter 4: Growth Management, 5: Residential Land Use, 6: Commercial Land Use, 7: Industrial and Employment-Related Land Use

<u>Horizon 2020 Existing Policy Strength</u>: <u>Medium II</u> While some policies indirectly address promoting infill development, there are others that encourage the utilization of existing infrastructure and promote the continued use of existing commercial centers and nodes.

- 11.1 Study similar examples to identify the optimal policy language to fit our community's needs. (Entity Responsible: Planning)
- 11.2 Study trends and identify policies related to emerging housing alternatives. (Entity Responsible: Planning, Consultant)



Issue 12: Consider Increasing Height/Density in Appropriate Locations

Analysis & Discussion:

The understanding that growth is going to continue occurring in the community is at the heart of this multi-faceted issue, but one that is crucial to many of the other issues listed in this report. Since 1980, household sizes in Lawrence have decreased 10%, while overall population density decreased 6.5%. During this same time, the acreage of Lawrence has grown by 15%. Seeing the need for changes in the form of development that is typical, both the Steering Committee and Public Input shows there is a concern about continued sprawl development and views increasing height/density in appropriate locations in the community as a method of managing sprawl.

Steering Committee Summary Position: The Steering Committee recognizes that that growth will be a continued part of our community and that it will likely change how Lawrence & Douglas County will further grow and develop. The Steering Committee supported pursuing policies that would allow increased height and density in appropriate areas of the community to accommodate a growing population.

Horizon 2020 Existing Reference: Horizon 2020: Chapter 4: Growth Management

Horizon 2020 Existing Policy Strength: Low II The policies of the existing comprehensive plan are mixed in terms of growth management. While sprawl is discouraged, other policies establish low-density and height criteria by which to grow, which can challenge anti-sprawl policies. With recent economic and market changes, the comprehensive plan should include language to adequately consider changes within the existing urban footprint of the City of Lawrence to accommodate denser, taller areas in appropriate locations.

Action Steps:

12.1 Determine appropriate locations for increased height and density and develop policies to encourage such development. (Entity Responsible: Planning)



Issue 13: Enhance Agricultural Uses & Rural Character in Douglas County

Analysis & Discussion:

Farming of the land and the character of unincorporated Douglas County are primary components for our community. The combination of these items into one issue ensures that they both are studied and addressed in tandem, ensuring the studies, policies, and goals work to ensure they stay a vital part of our community's character and heritage.

Steering Committee Summary Position: The Steering Committee recognizes that this issue is vital to the current way, and quality, of life that is vibrant in our community. The role that agriculture and rural character play in both our economy, as well as the quality of life is an invaluable part of what defines our community. Policies to preserve and conserve high quality farmland should be maintained in the new comprehensive plan.

Horizon 2020 Existing Reference: Horizon 2020: Chapter 4: Growth Management, 7: Industrial and Employment-Related Land Use, 9 (partial): Park, Recreation, Open Space Areas and Facilities, 16: Environment

<u>Horizon 2020 Existing Policy Strength</u>: **Medium II** One of the key foundational aspects of our community's heritage and economy, the existing document does identify the value of the resource, and includes protections and measures to help ensure its continued role in our region.

- 13.1 Incorporate by reference the master plan created by the Food Policy Council when adopted. (Entity Responsible: Planning, Food Policy Council)
- 13.2 Work with the unincorporated County residents to identify resources, development possibilities, and amenities to enhance and strengthen the rural economy. (Entity Responsible: Food Policy Council, Sustainability Coordinator, Planning, Economic Development Corporation)
- 13.3 Continue to foster economic opportunities through NetWork Kansas. (Entity Responsible: Douglas County, BizFuel Partnership)
- 13.4 Study and develop land use options to permit and encourage conservation subdivisions within the Urban Growth Area. (Entity Responsible: Douglas County, Planning)



Issue 14: Encourage/Support Local Food System Development

Analysis & Discussion:

A section of the community economy that is developing and new, it is also one that is not adequately addressed within the current context of *Horizon 2020*, or within the community given the presence of "food deserts." With a great potential impact on both the character of the community, but also the regional economy, the local food system has and will be part of our local culture. As a part of the community's cultural heritage and a role as a vital part of our economy and resiliency, the continued fostering of the local food system is an issue that needs stronger incorporation into the overall vision for the community.

<u>Steering Committee Summary Position</u>: While the comprehensive plan can help further overarching policies, the details of a strategic plan should be developed by and maintained with the Local Food Policy Council to tap their expertise and close understanding of the issues, goals, and visions to ensure the master plan is fitting the true needs of the community. The Steering Committee believes that the development of the plan should be conducted by the Local Food Policy Council and incorporated into the comprehensive plan.

<u>Horizon 2020 Existing Reference:</u> Horizon 2020: Chapter 16: Environment

<u>Horizon 2020 Existing Policy Strength</u>: Low II Chapter 16 – Environment of *Horizon 2020* reflects some of the policies related to the local food system, but does not provide a strong policy foundation for this issue.

- 14.1 Establish policies, goals and objectives to enhance the local food system. (Entity Responsible: Food Policy Council)
- 14.2 Incorporate by reference the master plan created by the Food Policy Council when adopted. (Entity Responsible: Planning)
- 14.3 Work with local food producers to establish a local food hub and adequate farmer's markets throughout the community. (Entity Responsible: Food Policy Council, Sustainability Coordinator)



Issue 15: Enhance Sidewalks/Trails/Walking Paths

Analysis & Discussion:

While this issue was a high priority for the public in surveys, numerous efforts and advisory committees are working on various aspects of this item; such as filling gaps, creating safe routes to schools, sidewalk maintenance, and recreation paths as examples. The study of these topics at a finer detail by these committees will be weighted by these bodies; therefore, incorporations of their findings and documents into the new comprehensive plan are recommended.

Steering Committee Summary Position: The Steering Committee found that this is a topic that nests itself in many other issues that have been included in this report, but singularly important to note because of its ability to change neighborhoods, as well as the community as a whole. Continuing to work and achieve a stronger network of pathways is a goal for many documents throughout the community, and the Steering Committee feels that the comprehensive plan should continue to further this effort.

<u>Horizon 2020 Existing Reference:</u> Horizon 2020: Chapter 8: Transportation, 10: Community Facilities, 16 (partial): Environment

<u>Horizon 2020 Existing Policy Strength</u>: **High II** Horizon 2020 contains an entire chapter (Chapter 8 – Transportation), which includes bicycle and pedestrian policies, a call for Complete Streets approach to infrastructure development, and taking a long-term analysis of how to ensure the most efficient means of movement for our community.

- 15.1 Update the Master Plan for Lawrence Parks & Recreation. (Entity Responsible: Parks & Recreation, Consultant)
- 15.2 Work to further develop recreation paths as transportation corridors and means of movement. (Entity Responsible: MPO, Public Works, Parks & Recreation)
- 15.3 Incorporate by reference the plans and documents that are published by the various advisory boards and committees on bicycle and pedestrian issues, including Transportation 2040 and successive versions. (Entity Responsible: Planning)



Issue 16: Plan For and Provide Arts & Cultural Amenities

Analysis & Discussion:

Cited as one of the key qualities of Lawrence & Douglas County, the arts and culture play a major role in defining the character of our community. Arts & cultural amenities affect the community in numerous ways, including economic impacts, quality of life, and in employment attraction. Ensuring that the comprehensive plan identifies and envisions the expansive role arts & cultural amenities play in our community is integral to a culturally rich community.

Steering Committee Summary Position: With a more strategic and focused plan currently being undertaken regarding arts and cultural amenities within the City of Lawrence, the Steering Committee felt that incorporating the forthcoming document would provide a more accurate and encompassing plan than including duplicate work into the comprehensive plan. However, the Steering Committee also determined that including language to further support similar items throughout Douglas County would also be a benefit to the community.

Horizon 2020 Existing Reference: Not Available

<u>Horizon 2020 Existing Policy Strength</u>: **Low II** With an on-going cultural arts plan, the recommendation for this issue would be to incorporate the findings of the plan by reference into the new comprehensive plan.

- 16.1 Complete a Cultural Arts Plan for the City of Lawrence. (Entity Responsible: City of Lawrence, Stakeholders)
- 16.2 Incorporate the Cultural Arts Plan when complete into the comprehensive plan. (Entity Responsible: Planning)
- 16.3 Complete and incorporate the East Ninth Work Plan (9th Street Corridor Plan) into the comprehensive plan. (Entity Responsible: City of Lawrence, Stakeholders, Planning)



Issue 17: Enhance Bicycle & Pedestrian Safety

Analysis & Discussion:

The economic and planning emphasis towards a more multi-modal community is a priority of the public and local government agencies. Promoting the creation of safe bicycle and pedestrian spaces was highly encouraged throughout the public input, and has been a key item in the community for many years.

<u>Steering Committee Summary Position</u>: This particular issue has policy support from numerous existing documents and from a variety of organizations and bodies. However, the Steering Committee felt it important to plan beyond the current program and anticipate changes that are likely in a longer-term future.

<u>Horizon 2020 Existing Reference:</u> Horizon 2020: Chapter 4 (partial): Growth Management, 8: Transportation, 10: Community Facilities, 16 (partial): Environment

<u>Horizon 2020 Existing Policy Strength</u>: **High II** The strength for this particular issue is principally driven from *Horizon 2020's* incorporation of *Transportation 2040* into the comprehensive plan document. Given the depth and detail at which transportation is reviewed and planned for in that document, the continued linking of these two documents should be continued. However, it could be supplemented with the findings and recommendations from the many advisory boards and committees currently studying this issue.

- 17.1 Continue the strong link between *Transportation 2040* and the comprehensive plan to ensure coordinated transportation planning efforts and land use planning efforts. (Entity Responsible: MPO, Planning, Public Works)
- 17.2 Update the Lawrence Parks & Recreation Master Plan. (Entity Responsible: Parks & Recreation)
- 17.3 Incorporate the plans and recommendations from the advisory boards and committees to strengthen support for this issue. (Entity Responsible: MPO, Planning, Public Works, Parks & Recreation)



Issue 18: Maintain a Strong System of Parks, Recreation, and Open Space

Analysis & Discussion:

Both a valued community amenity and a component of the transportation network, these spaces provide a far greater return to the community than simply being green space. Besides having transportation and recreation value, they also have economic development benefits, and can provide a variety of services including local food production and environmentally-sensitive land conservation.

Steering Committee Summary Position: The Steering Committee recognized the intrinsic value that these resources have, not just to residents, but also to visitors and to the economy as a whole. Encouraging further cooperation and development of these spaces provides a key long-term benefit for local users and for the community as a whole. Ensuring this system is maintained adequately, and developed further, is an item that needs a strong vision for the future. The Steering Committee was presented information from the Parks & Recreation Department that the Parks & Recreation Master Plan is in need of a major update and the Steering Committee looks forward to reviewing the outcome of this effort.

<u>Horizon 2020 Existing Reference:</u> Horizon 2020: Chapter 9: Parks, Recreation, Open Space Areas and Facilities, 10: Community Facilities, 16 (partial): Environment

Horizon 2020 Existing Policy Strength: Medium II The value of parks and open spaces was recognized throughout the existing document, but the wishes and needs of the community have evolved in the years since its adoption. Updating the master plan for the parks system, and incorporating that document into the comprehensive plan would ensure that a thorough, proactive plan is established for the continued growth of these resources in our community.

- 18.1 Determine the best method for locating and acquiring future park land in the Urban Growth Area and in unincorporated Douglas County. (Entity Responsible: Parks & Recreation)
- 18.2 Update the Master Plan for Lawrence Parks & Recreation. (Entity Responsible: Parks & Recreation, Consultant)
- 18.3 Include linear parks and other connections into Transportation planning studies and efforts. (Entity Responsible: MPO, Planning)
- 18.4 Identify desired open spaces and a program that funds the protection and/or acquisition of these locations for the future enjoyment of the community. (Entity Responsible: Parks & Recreation, Douglas County, Planning)



Issue 19: Enhance the Transportation Network

Analysis & Discussion:

Numerous regional plans and studies have been incorporated into both the existing comprehensive plan, as well as the regional transportation plan. These plans require that the community take a multi-modal approach to the transportation network.

Steering Committee Summary Position: It is the position of the Steering Committee to consider items beyond *Transportation 2040* and consider the ancillary items that can have a direct effect on the overall transportation of the region, not just our community. The Steering Committee understands that many outside influences will have an effect on the transportation network in the coming years, including technology and an ever-evolving shift in transportation mode preference.

<u>Horizon 2020 Existing Reference:</u> Horizon 2020: Chapter 4: Growth Management, 5: Residential Land Use, 6: Commercial Land Use, 7: Industrial and Employment-Related Land Use, 8: Transportation, 12: Economic Development

<u>Horizon 2020 Existing Policy Strength</u>: **High II** The incorporation of *Transportation 2040* and its subsequent revisions into *Horizon 2020*, the comprehensive plan maintains strong connections to the requirements of the regional needs and analysis of the transportation network.

Action Steps:

19.1 Continue to work with local governments to further strengthen and support our regional transportation plan. (Entity Responsible: MPO, Planning)





ETC Institute: Findings Report for a Statistically Valid Comprehensive Plan Community <u>Survey</u>

Findings Report for a Statistically Valid Comprehensive Plan Community Survey



Submitted to

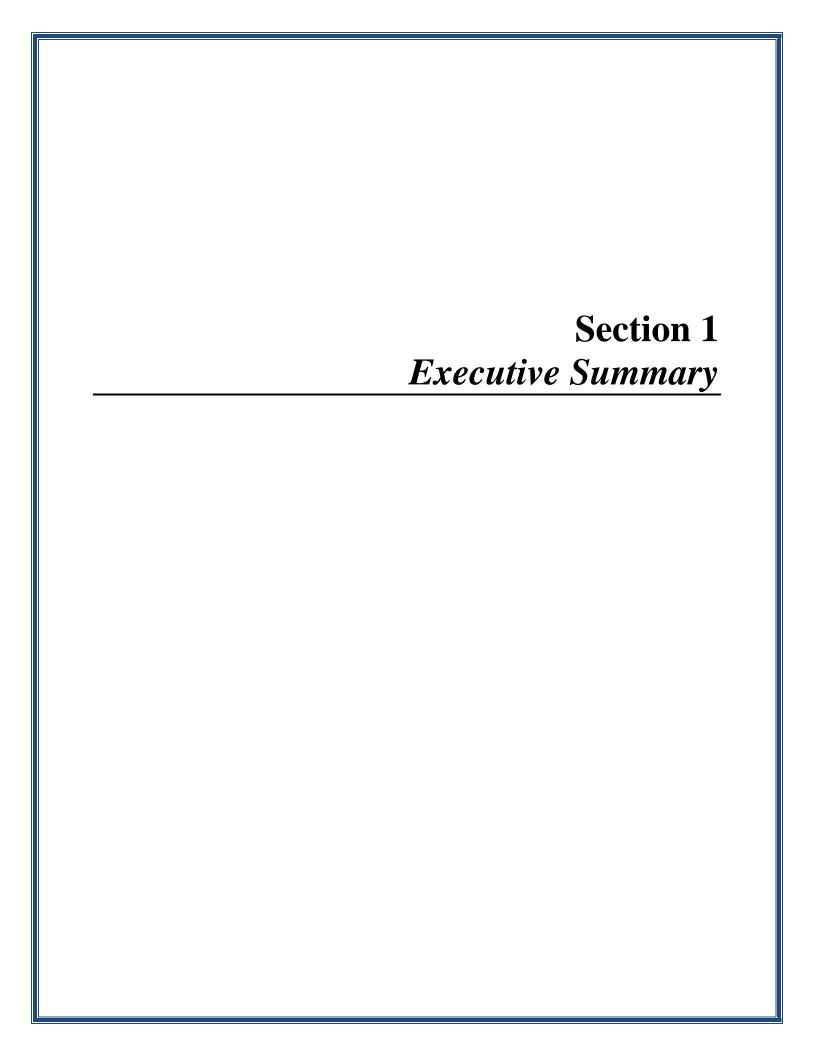
The City of Lawrence/Douglas County By



725 W. Frontier Circle
Olathe, KS 66061
(913) 829-1215
June 2014

Contents

Executive Summary	Section 1
Charts and Graphs	Section 2
GIS Maps	Appendix A
Tabular Data	Section 3
Cross Tabular Data by:	
Household Types	Section 4
Household Income	Section 5
Whether Respondents Reside in Within the	City of Lawrence
or Douglas County	Section 6
Employment Status	Section 7
Where Respondents Work	Section 8
Whether Respondents Own or Rent and	
Length of Residency	Section 9
Survey Instrument	Section 10



Comprehensive Plan Community Survey

Executive Summary Report

Overview of the Methodology

ETC partnered with the City of Lawrence and Douglas County to conduct a statistically valid Long Range Comprehensive Plan Community Survey update to help establish priorities for future growth and development. The survey was designed to obtain statistically valid results from households throughout the City of Lawrence and the unincorporated areas of Douglas County. The survey was administered by mail, web and by phone.

ETC worked extensively with City of Lawrence and Douglas County officials in the development of the survey questionnaire. This work allowed the survey to be tailored to issues of strategic importance to help establish priorities for future growth and development.

A seven-page survey was mailed to a random sample of households within the City of Lawrence and unincorporated Douglas County. Leisure Vision/ETC Institute was able to obtain a total of 1,046 completed surveys exceeding the goal of 800 completed surveys. The results of the random sample of 1,046 households have a 95% level of confidence with a precision rate of at least +/-3%.

The following pages summarize major survey findings.

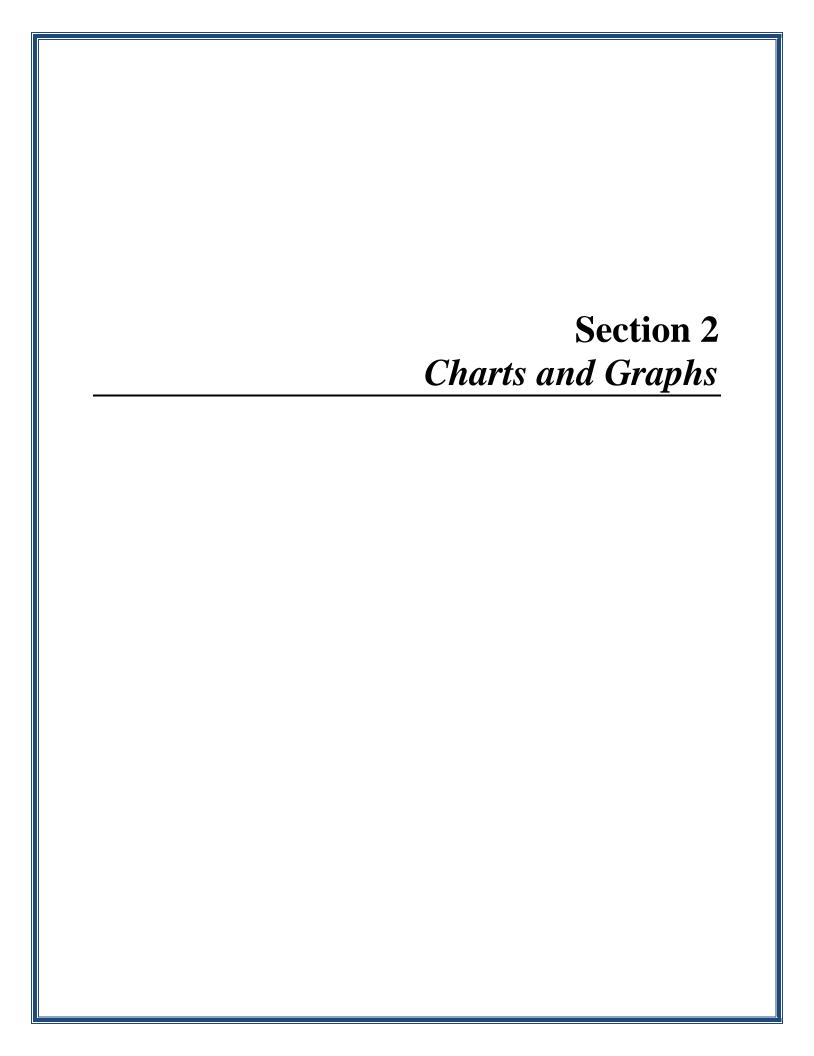
Major Survey Findings

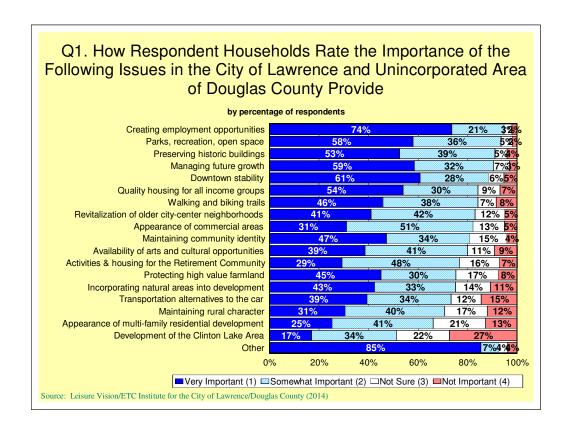
- ➤ How Respondent Households Rate the Importance of the Following Services that the City of Lawrence and Unincorporated Areas of Douglas County Provide: Based on the percentage of respondent households who identified the service as "very important" or "somewhat important," (95%) indicated that it was important for the City of Lawrence and unincorporated Douglas County to create employment opportunities. Other most important services to provide include: Parks, recreation and open space (94%), Preserving historic buildings (92%), managing future growth (91%) and downtown stability (89%).
- ➤ Most Important Services for the City of Lawrence and Unincorporated Areas of Douglas County Provide: Based on the percentage of respondents top four most important issues, (55%) indicated the most important issue that needs to be addressed is creating employment opportunities. Other most important issues include: Downtown stability (39%), quality of housing for all income groups (34%) and managing future growth (33%).
- Pescribe the Community Vision About the Future: Based on the percentage of respondents who either "strongly agree" or "agree," (91%) agree with the community vision of more employment opportunities. Other similar levels of agreement include: Better protection of natural resources (77%), better management of growth and more sidewalks (72%) and walking paths and trails (72%).
- ➤ <u>Most Important Statements in the Community Vision for the Future:</u> Based on the sum of respondent household top four choices, (55%) indicated that more employment opportunities was the most important statement to describe the community vision for the future. Other most important statements include: Better management of growth (30%) and more affordable housing within the City (30%).
- How Respondents Rate Statements that Could Describe Aspects of Life in the City of Lawrence and Unincorporated Douglas County: Based on the percentage of respondents who stated that the aspect of life in the City was either a "major strength" or a "strength," (93%) indicated downtown. Other similar levels include: Quality of life (82%) and availability of arts, music and cultural amenities (81%).
- Most Important Statements About Aspects of Life in the City of Lawrence and Unincorporated Douglas County: Based on the percentage of respondents who selected the statement as one of their top four choices, (45%) indicated the most important major strength was the downtown. Other most important major strengths include: Quality of life (42%), unique local identity (33%) and availability of arts, music and cultural amenities (31%).

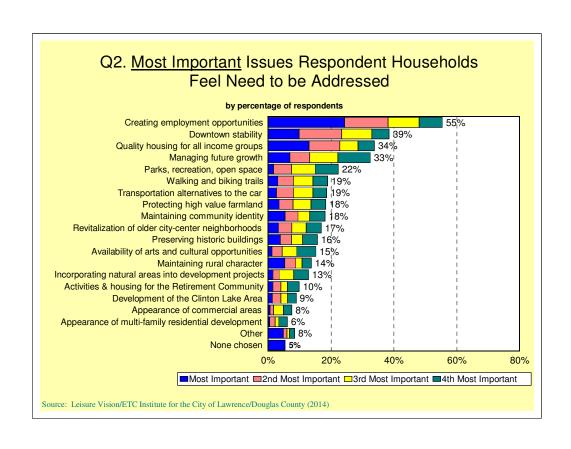
- * Respondent Satisfaction with Aspects of the City's and County's Transportation System: Based on the percentage of respondent households who indicated they were either "very satisfied" or "satisfied," with aspects of the Cities and Counties transportation system, (77%) indicated they were satisfied with ease of travel by car on highways. Other aspects with similar satisfaction levels include: Ease of walking in the City of Lawrence (62%) and ease of travel by car on neighborhood streets (59%).
- ➤ Most Important Aspects of the City's and County's Transportation System: Based on the percentage of respondent households who indicated the aspect as one of their top three choices, (44%) indicated ease of travel by car on major streets as the most important aspect of the transportation system. Other most important aspects include: Safety of bicycling in the City of Lawrence (27%), safety of walking in the City of Lawrence (23%), quality of public transportation (20%) and ease of walking in the City of Lawrence (19%).
- Respondent Households Overall Satisfaction with the New Residential Subdivisions in the City of Lawrence: Thirty percent (30%) of respondent households indicated that their satisfaction as neutral with the new residential subdivisions in the City of Lawrence. Other levels of satisfaction include: Satisfied (26%), don't know (22%), dissatisfied (12%), very satisfied (6%) and very dissatisfied (5%).
- Pesign of New Commercial Development in the City of Lawrence: Thirty-five percent (35%) of respondent households indicated their satisfaction as neutral with the site layout and architectural design of new commercial development. Other levels of satisfaction include: Satisfied (29%), don't know (14%), dissatisfied (14%), very dissatisfied 4% and very satisfied (3%).
- Pesign of New Industrial Development in the City of Lawrence: Thirty-eight percent (38%) of respondent households indicated their satisfaction as neutral with the site layout and architectural design of new industrial development. Other levels of satisfaction include: Don't know (33%), satisfied (19%), dissatisfied (6%), very satisfied (2%) and very dissatisfied (2%).
- Pescribe the Future of Retail Development: Based on the percentage of respondents who indicated "strongly agree" or "agree," (82%) agree that available retail space should be utilized before building new retail buildings. Other similar levels of agreement include: The expansion of retail development should be supported in the downtown area (69%) and future retail development should be located in small centers in new and existing neighborhoods (44%).

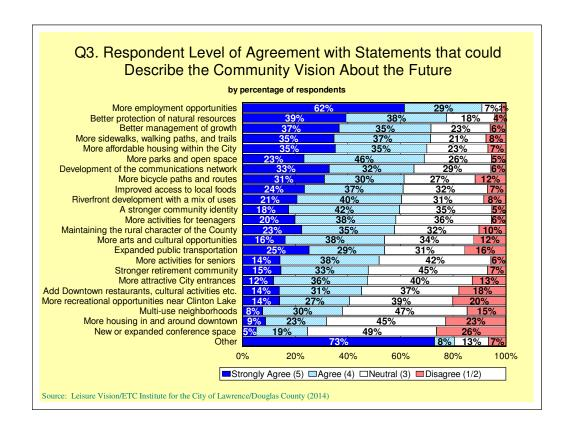
- Pescribe the Present and Future of Development: Based on the percentage of respondents who indicated "Strongly agree" or "agree," (80%) that agricultural uses maintained in the County for present and future development. Other similar levels of agreement include: Mix use development in close proximity to home (72%), major development inside the City limits (58%) and increase in height of development (53%).
- Reasons Respondent Households have Difficulty Participating in Public Discussions

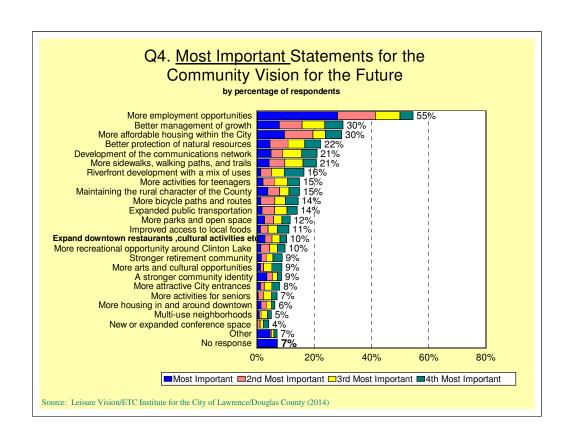
 About the Future: Forty-five percent (45%) of respondent households indicated not enough time as the reason they have difficulty participating in public discussions about the future. Other top reasons include: Don't have enough information (41%), don't believe they can make a difference (36%) and not sure how to get involved (36%).
- Respondent Households Familiarity with the Comprehensive Plan, Horizon 2020: Sixty-two percent (62%) of respondent households indicated that they were not knowledgeable about Horizon 2020. Other levels of familiarity include: Somewhat knowledgeable (21%), not sure (13%), very knowledgeable (2%) and don't know (2%).

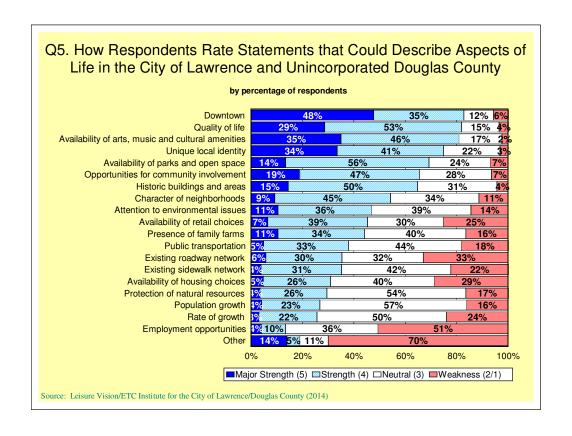


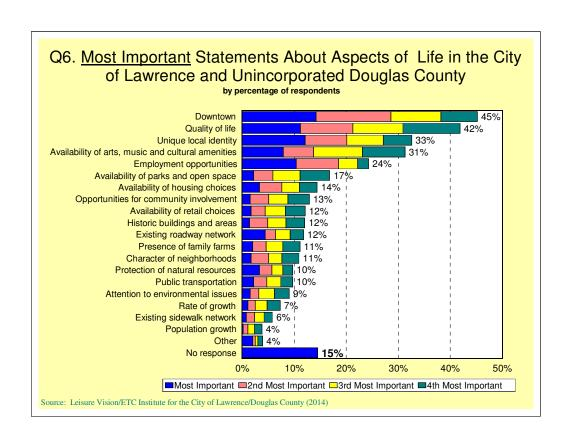


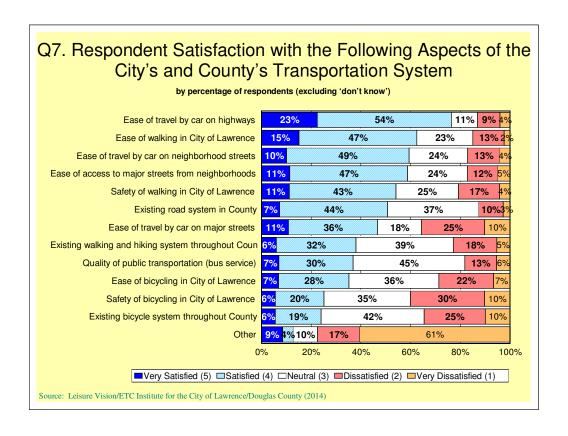


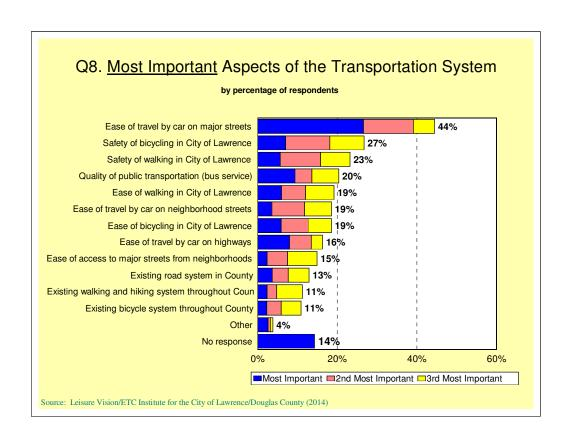


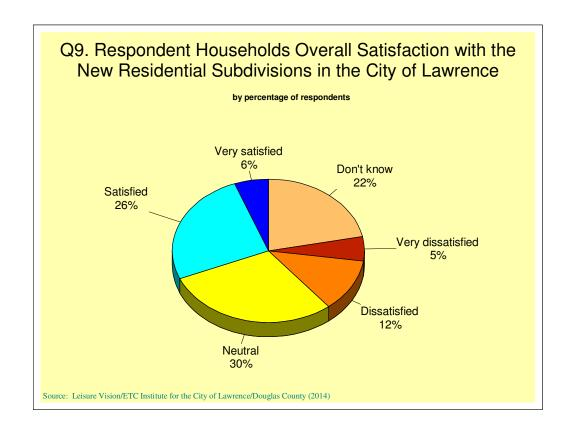


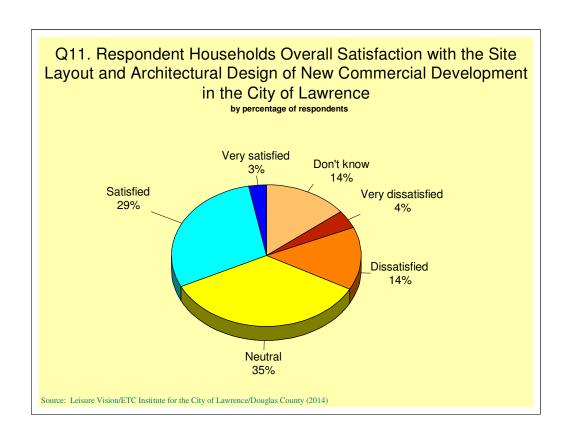


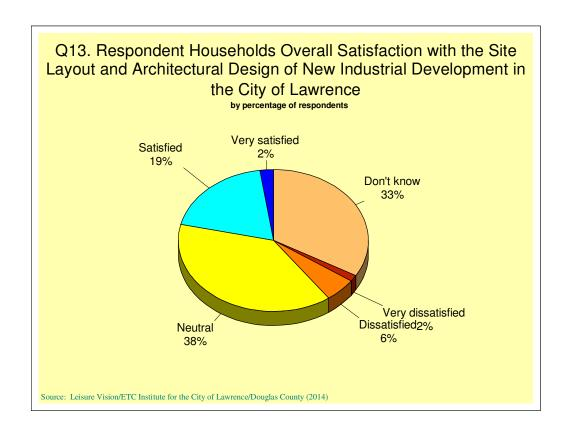


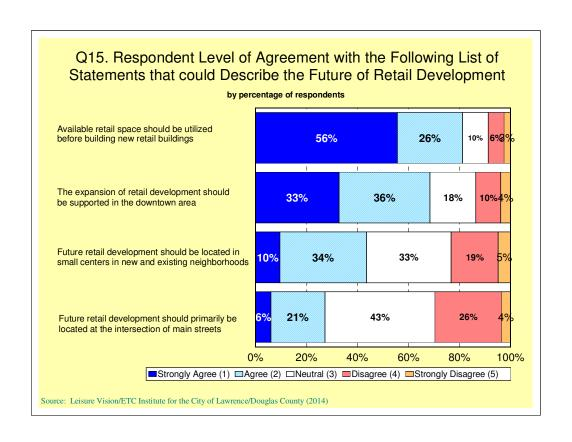


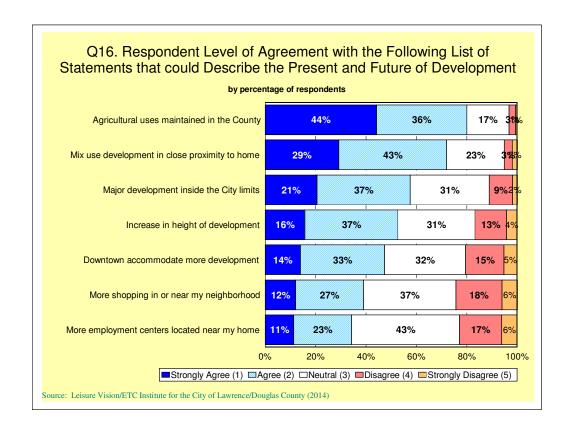


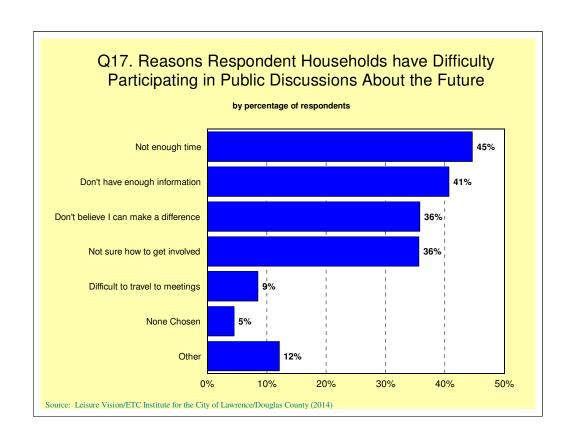


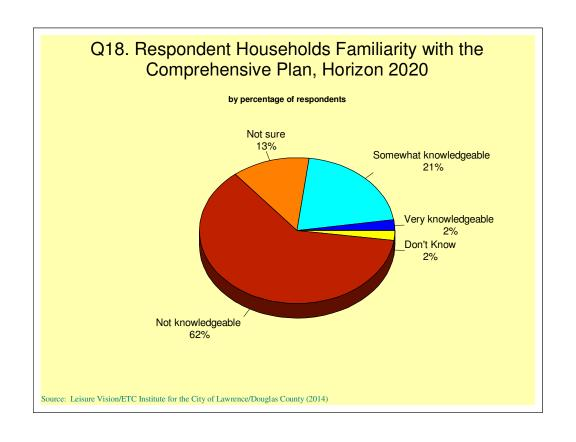


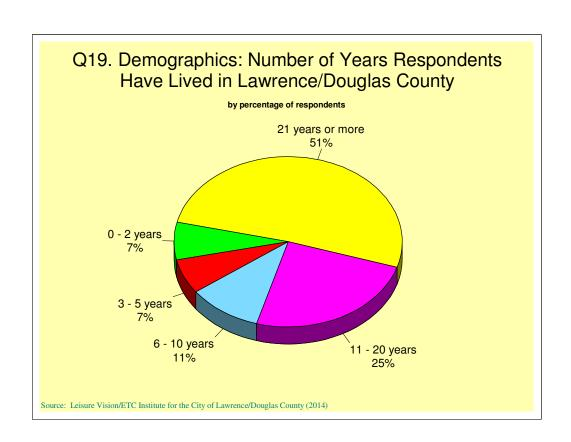


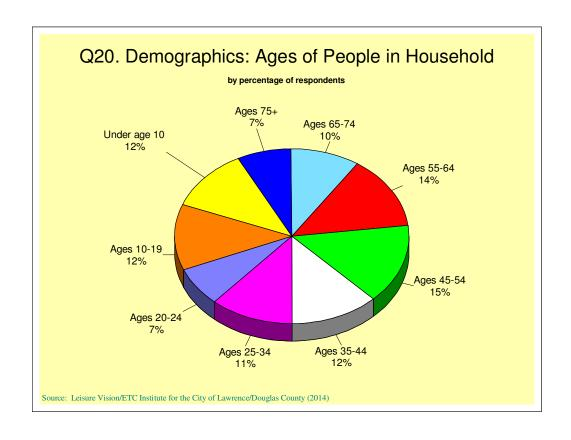


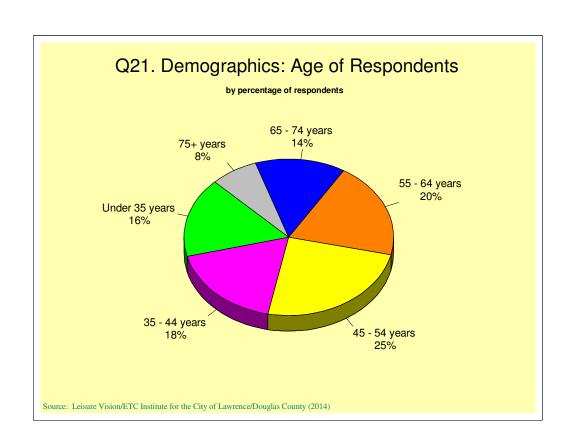


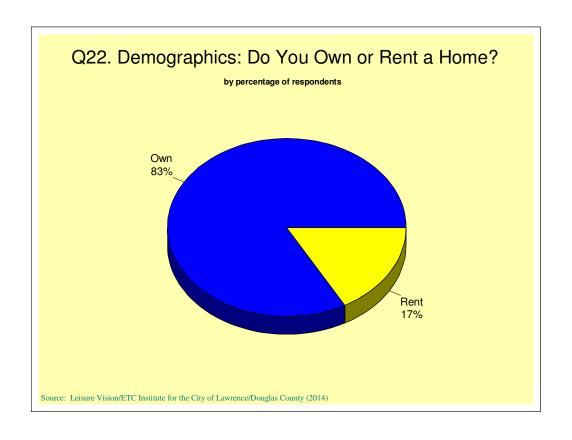


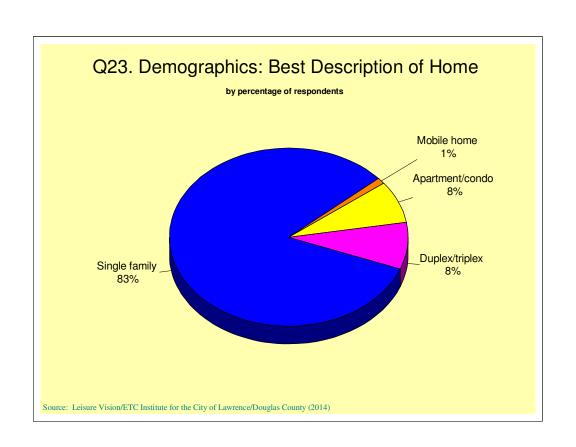


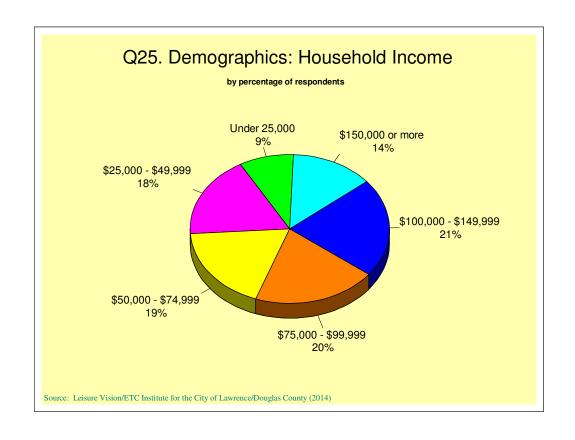


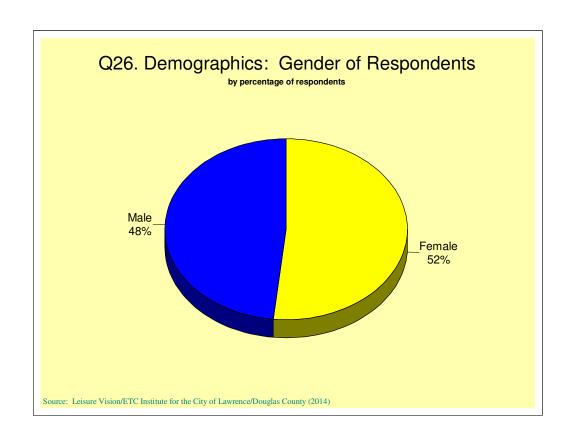


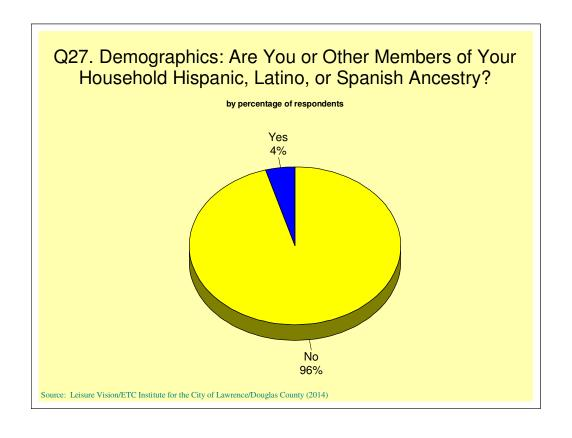


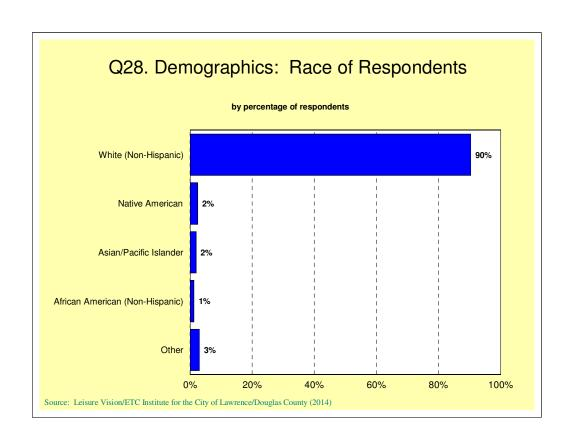


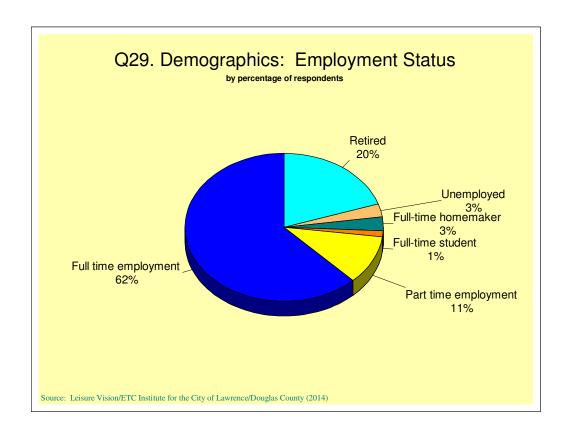


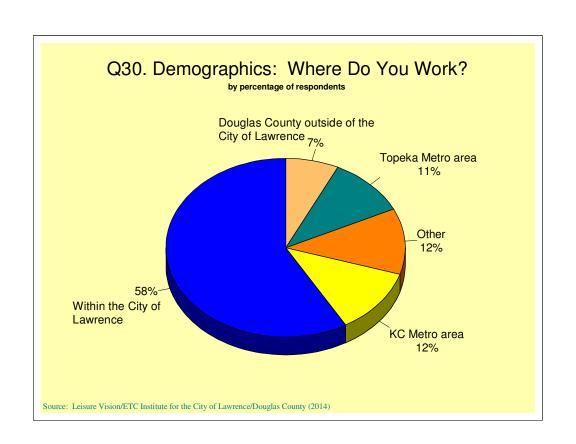


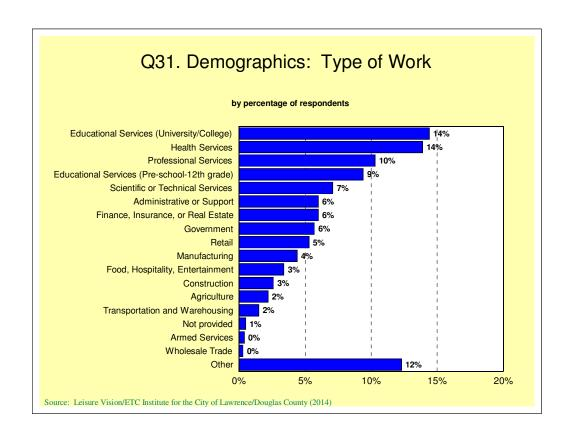







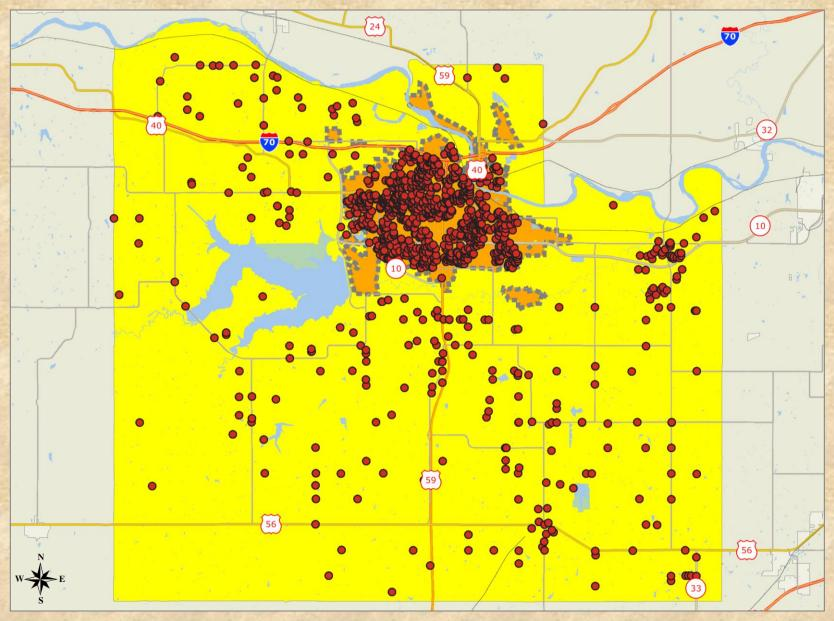








Location of Respondents



2014 City of Lawrence/Douglas County Comprehensive Plan Survey

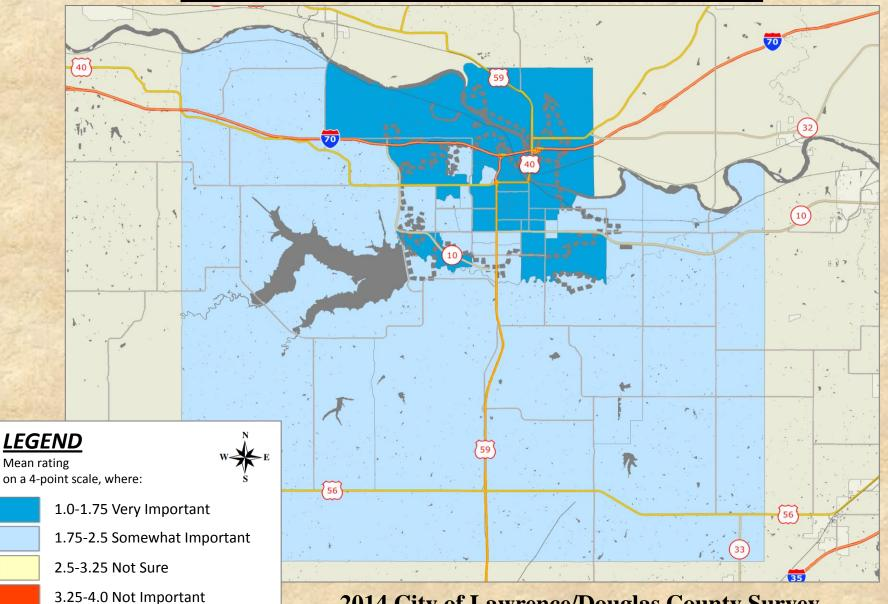
Respondent Rating of the Level of Importance of Issues Facing the City of Lawrence and Unincorporated Douglas County

Question #1

Q1a: Respondent Rating of the Level of Importance for Maintaining Rural Character LEGEND Mean rating on a 4-point scale, where: 1.0-1.75 Very Important 1.75-2.5 Somewhat Important 2.5-3.25 Not Sure 3.25-4.0 Not Important 2014 City of Lawrence/Douglas County Survey Other (no responses) Shading reflects the mean rating for all respondents by CBG (merged as needed)

Q1b: Respondent Rating of the Level of Importance for **Preserving Historic Buildings LEGEND** Mean rating on a 4-point scale, where: 1.0-1.75 Very Important 1.75-2.5 Somewhat Important 2.5-3.25 Not Sure 3.25-4.0 Not Important 2014 City of Lawrence/Douglas County Survey Other (no responses) Shading reflects the mean rating for all respondents by CBG (merged as needed)

Q1c: Respondent Rating of the Level of Importance for Revitalization of Older City-Center Neighborhoods



Other (no responses)

2014 City of Lawrence/Douglas County Survey

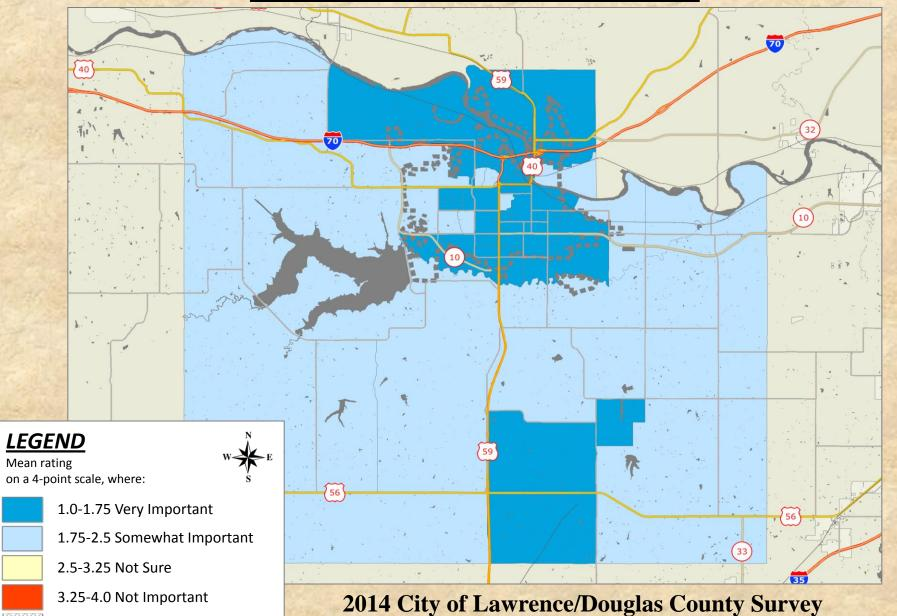
Q1d: Respondent Rating of the Level of Importance for <u>Development of the Clinton Lake Area</u>



Other (no responses)

2014 City of Lawrence/Douglas County Survey

Q1e: Respondent Rating of the Level of Importance for Quality Housing for All Income Groups



Shading reflects the mean rating for all respondents by CBG (merged as needed)

Other (no responses)

Q1f: Respondent Rating of the Level of Importance for **Walking and Biking Trails LEGEND** Mean rating on a 4-point scale, where: 1.0-1.75 Very Important 1.75-2.5 Somewhat Important 2.5-3.25 Not Sure 3.25-4.0 Not Important 2014 City of Lawrence/Douglas County Survey Other (no responses) Shading reflects the mean rating for all respondents

by CBG (merged as needed)

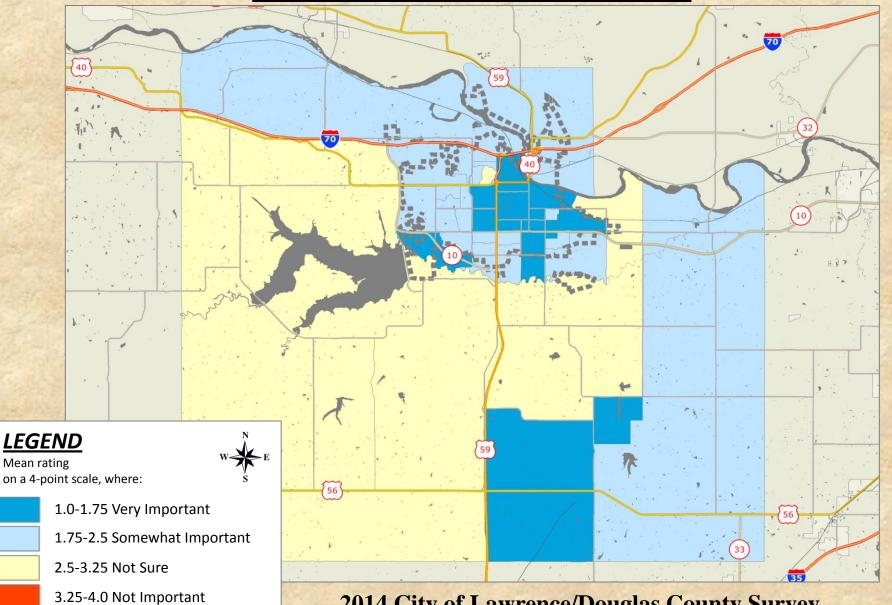
Q1g: Respondent Rating of the Level of Importance for **Maintaining Community Identity LEGEND** Mean rating on a 4-point scale, where: 1.0-1.75 Very Important 1.75-2.5 Somewhat Important 2.5-3.25 Not Sure 3.25-4.0 Not Important 2014 City of Lawrence/Douglas County Survey Other (no responses) Shading reflects the mean rating for all respondents

by CBG (merged as needed)

Q1h: Respondent Rating of the Level of Importance for **Downtown Stability LEGEND** Mean rating on a 4-point scale, where: 1.0-1.75 Very Important 1.75-2.5 Somewhat Important 2.5-3.25 Not Sure 3.25-4.0 Not Important 2014 City of Lawrence/Douglas County Survey Other (no responses) Shading reflects the mean rating for all respondents

by CBG (merged as needed)

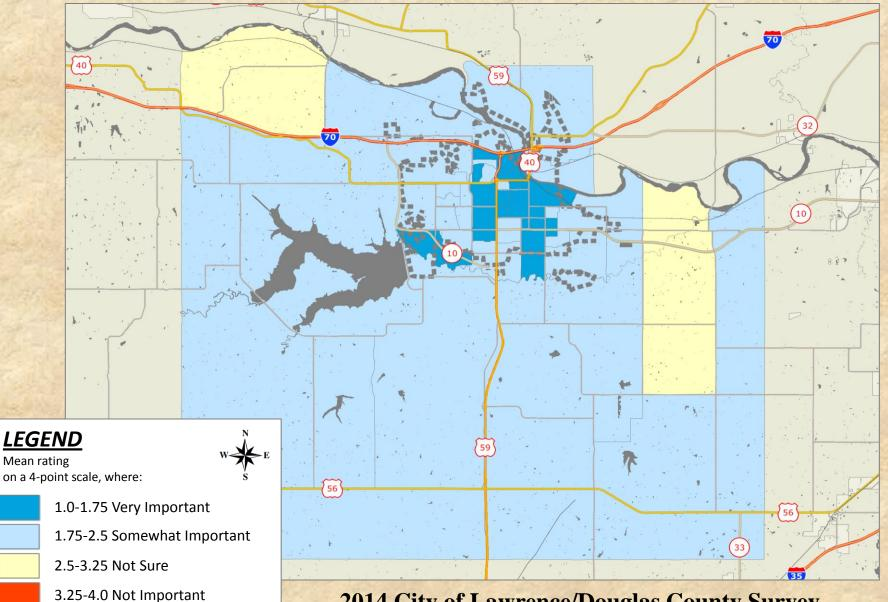
Q1i: Respondent Rating of the Level of Importance for Transportation Alternatives to the Car



Other (no responses)

2014 City of Lawrence/Douglas County Survey

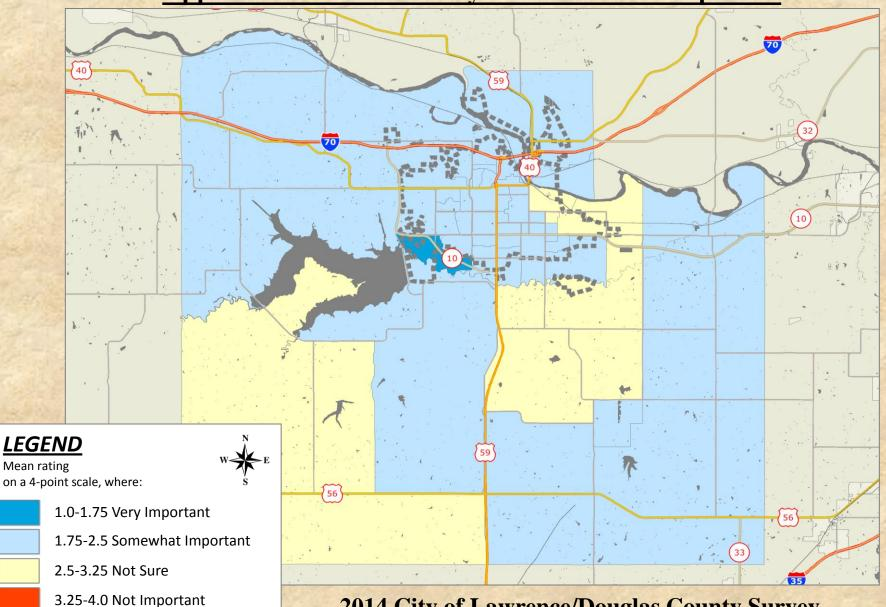
Q1j: Respondent Rating of the Level of Importance for Availability of Arts and Culture Opportunities



Other (no responses)

2014 City of Lawrence/Douglas County Survey

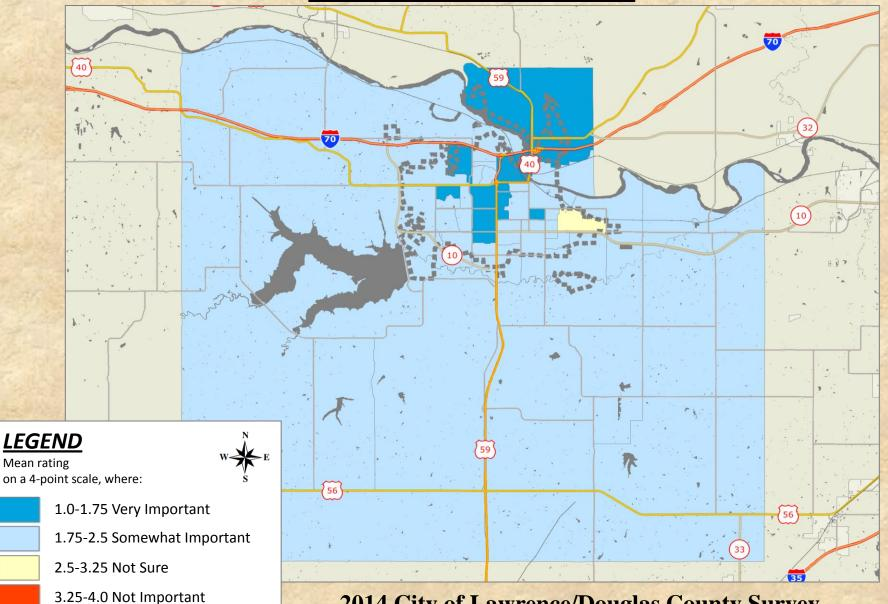
Q1k: Respondent Rating of the Level of Importance for Appearance of Multi-family Residential Developments



Other (no responses)

2014 City of Lawrence/Douglas County Survey

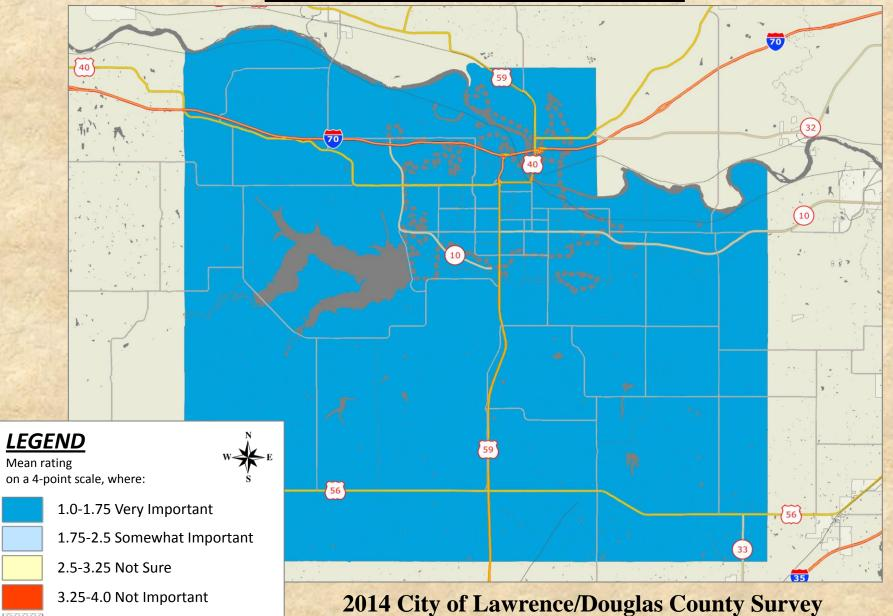
Q11: Respondent Rating of the Level of Importance for **Incorporating Natural Areas**



Other (no responses)

2014 City of Lawrence/Douglas County Survey

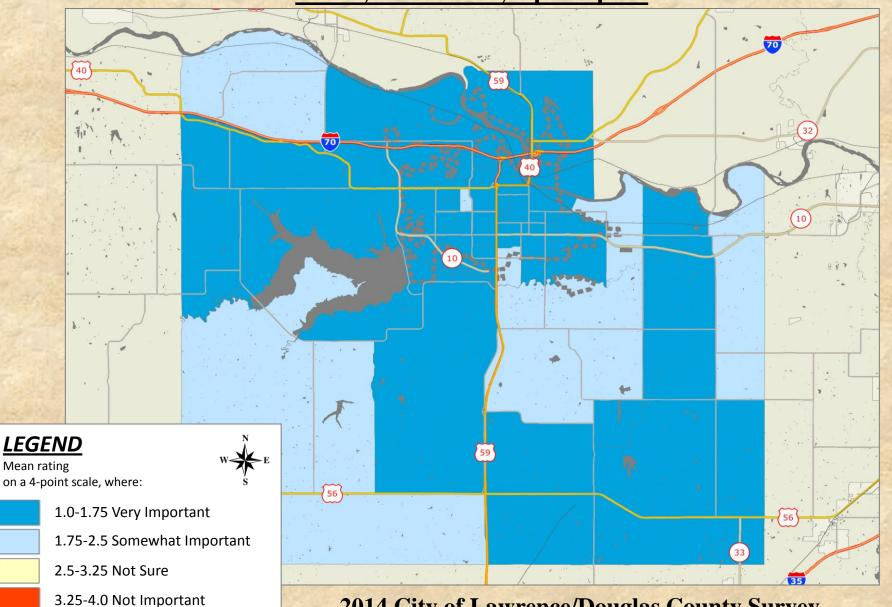
Q1m: Respondent Rating of the Level of Importance for Creating Employment Opportunities



Shading reflects the mean rating for all respondents by CBG (merged as needed)

Other (no responses)

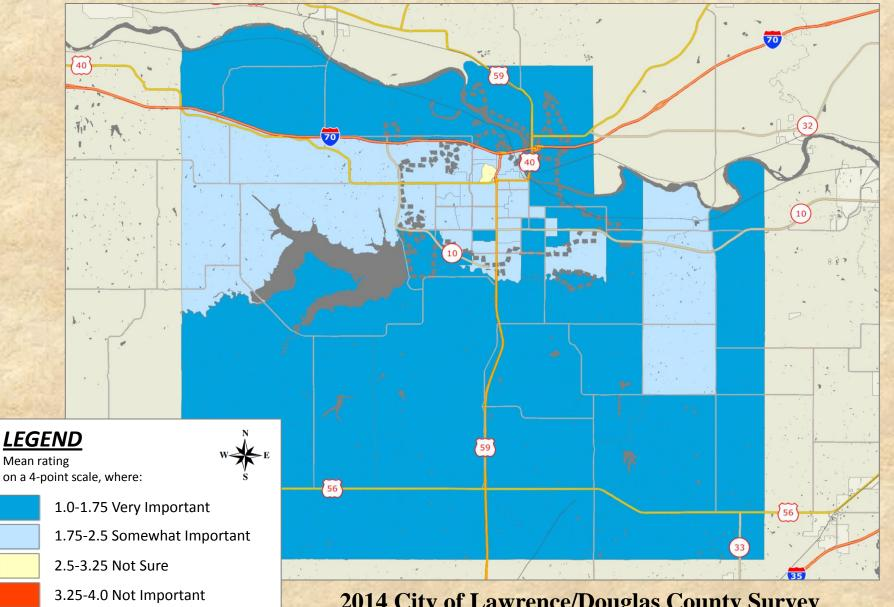
Q1n: Respondent Rating of the Level of Importance for Parks, Recreation, Open Space



Other (no responses)

2014 City of Lawrence/Douglas County Survey

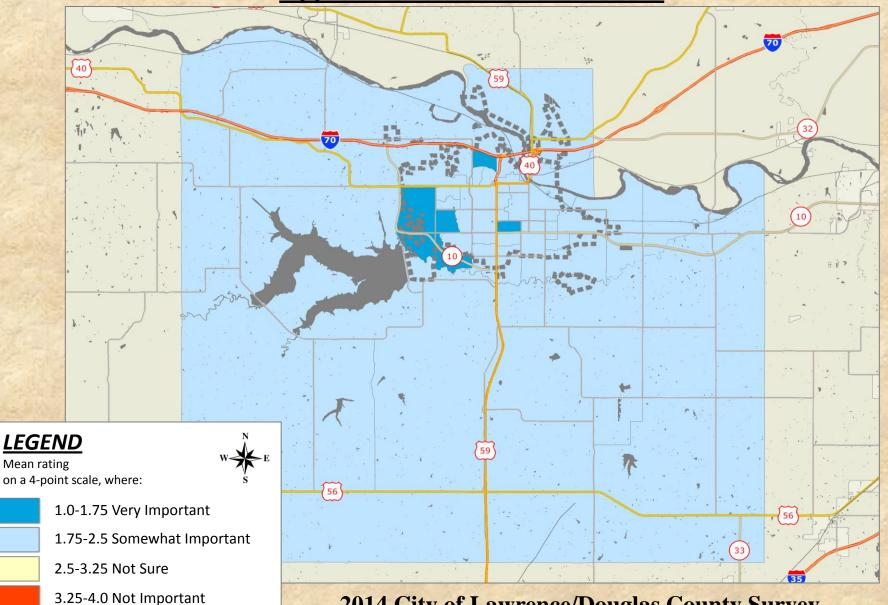
Q10: Respondent Rating of the Level of Importance for Protecting High Value Farmland



Other (no responses)

2014 City of Lawrence/Douglas County Survey

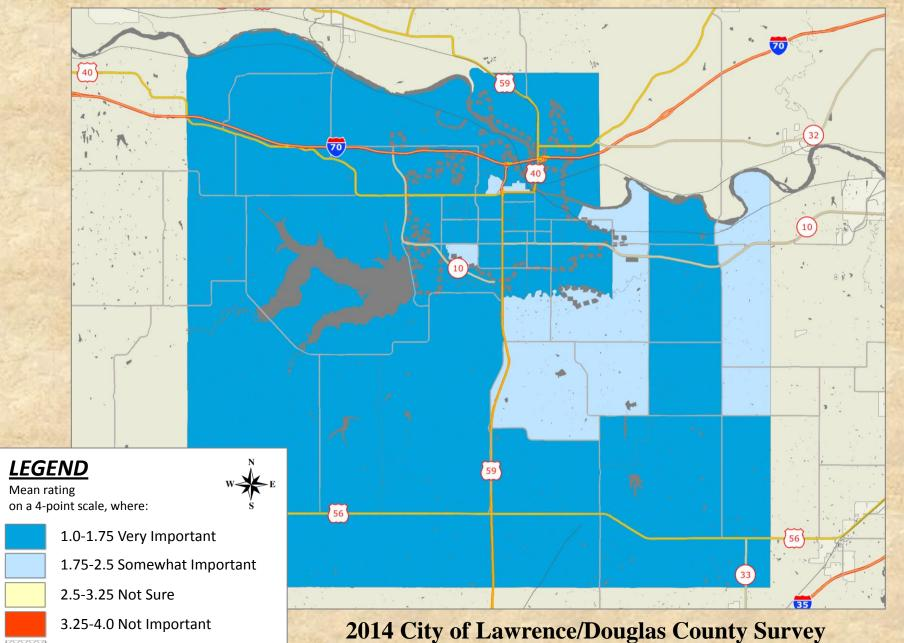
Q1p: Respondent Rating of the Level of Importance for Appearance of Commercial Areas



Other (no responses)

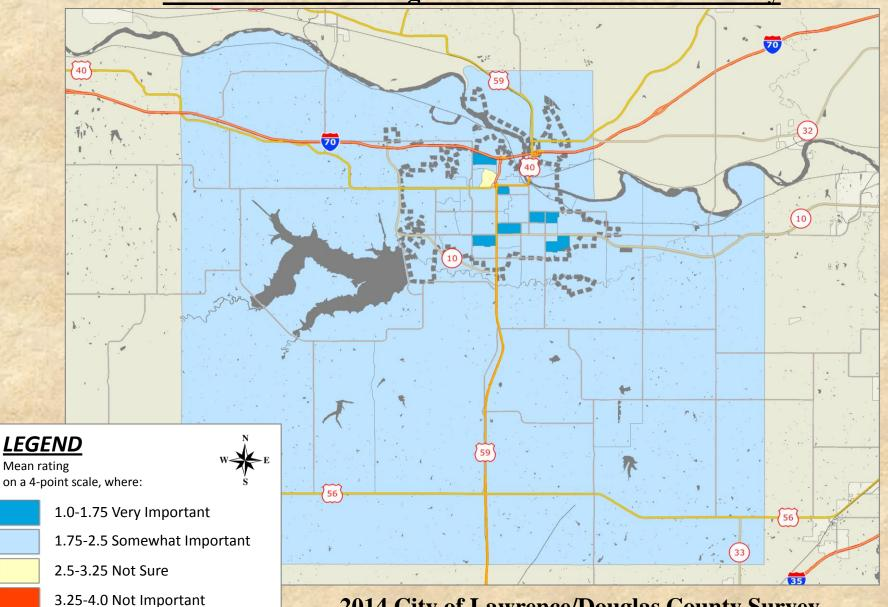
2014 City of Lawrence/Douglas County Survey

Q1q: Respondent Rating of the Level of Importance for Managing Future Growth



Other (no responses)

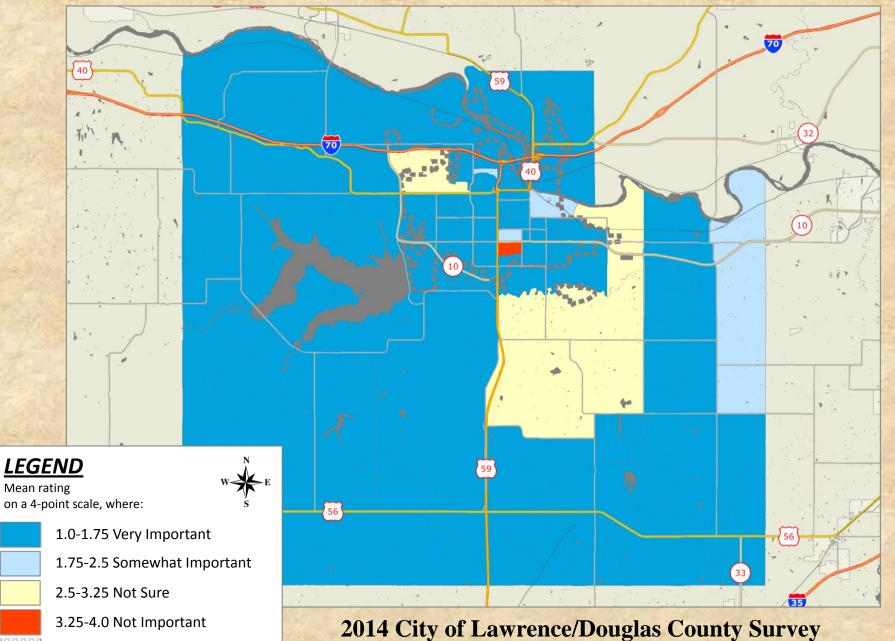
Q1r: Respondent Rating of the Level of Importance for **Activities and Housing for the Retirement Community**



Other (no responses)

2014 City of Lawrence/Douglas County Survey

Q1s: Respondent Rating of the Level of Importance for Other

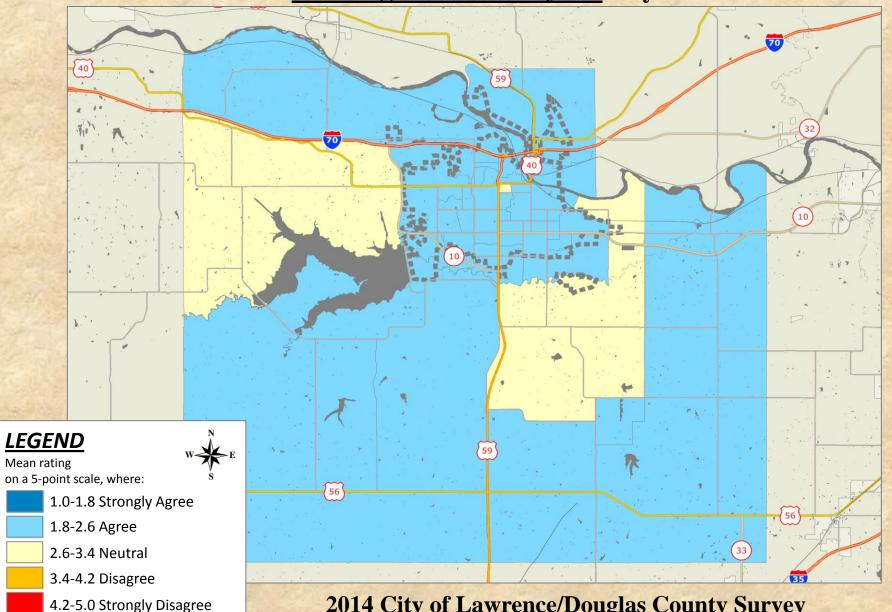


Other (no responses)

Vision for the Future

Question #3

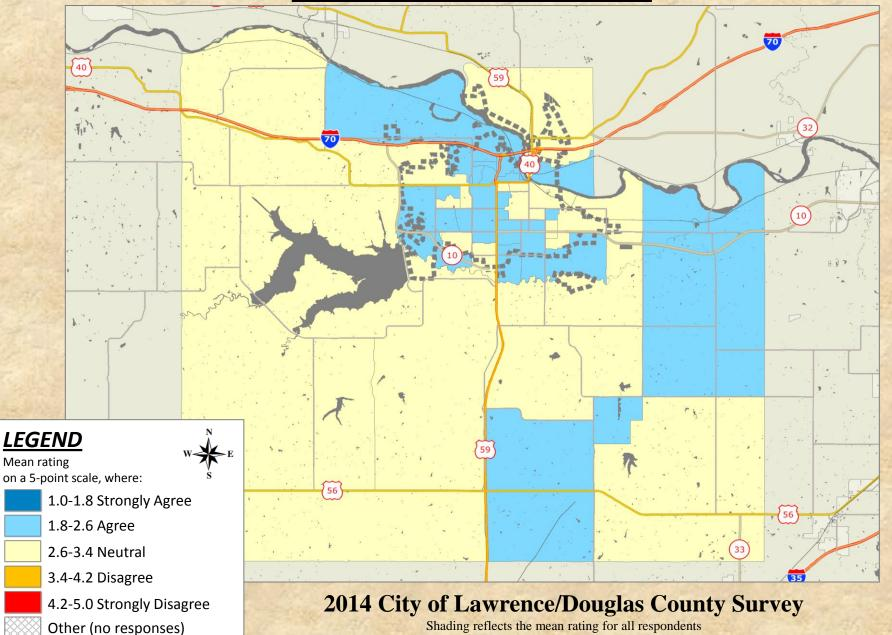
Q3a: Respondent Level of Agreement with **A Stronger Community Identity**



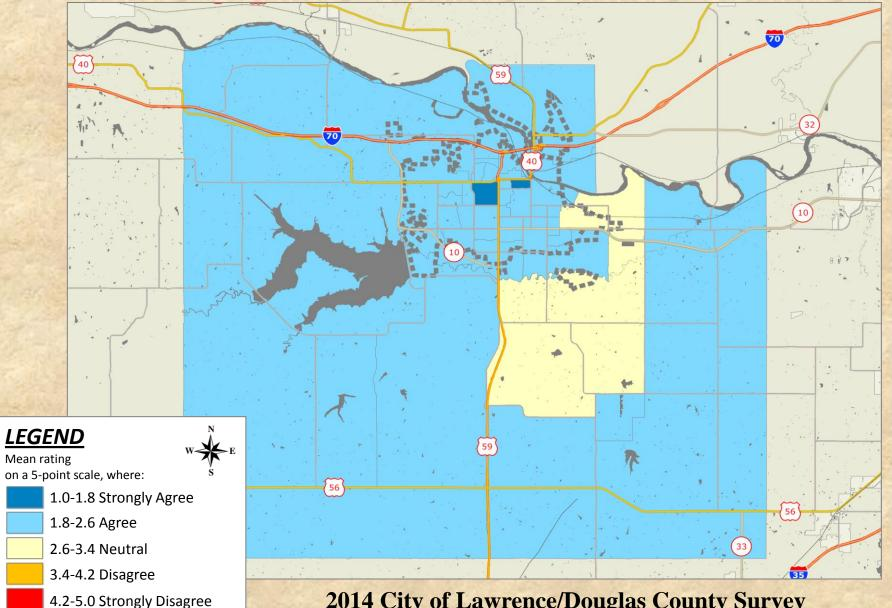
Other (no responses)

2014 City of Lawrence/Douglas County Survey

Q3b: Respondent Level of Agreement with **More Attractive City Entrances**



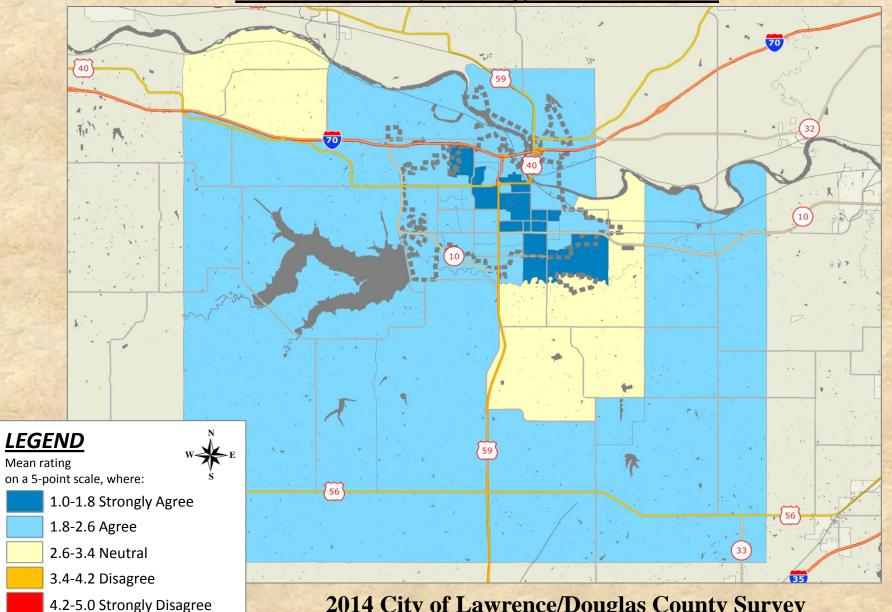
Q3c: Respondent Level of Agreement with **More Parks and Open Space**



Other (no responses)

2014 City of Lawrence/Douglas County Survey

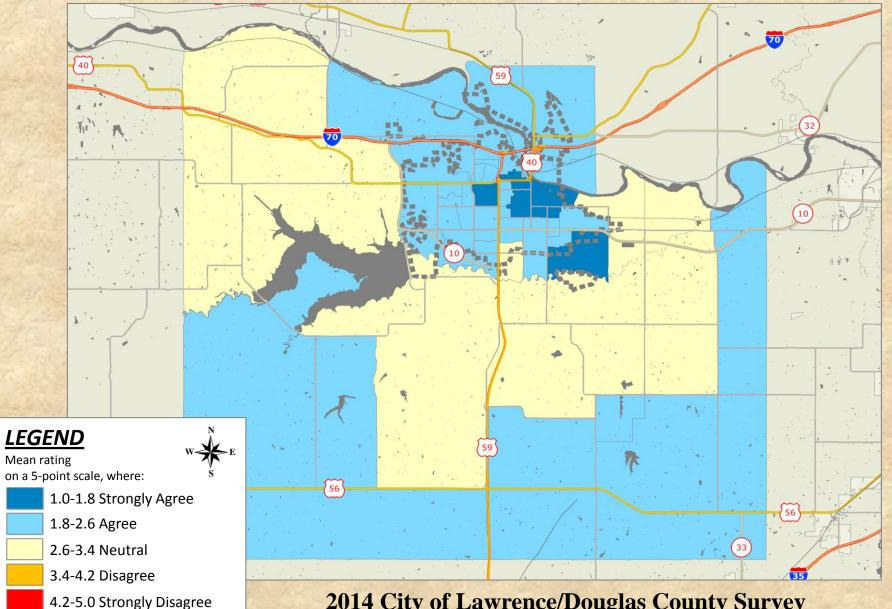
Q3d: Respondent Level of Agreement with More Sidewalks, Walking Paths and Trails



Other (no responses)

2014 City of Lawrence/Douglas County Survey

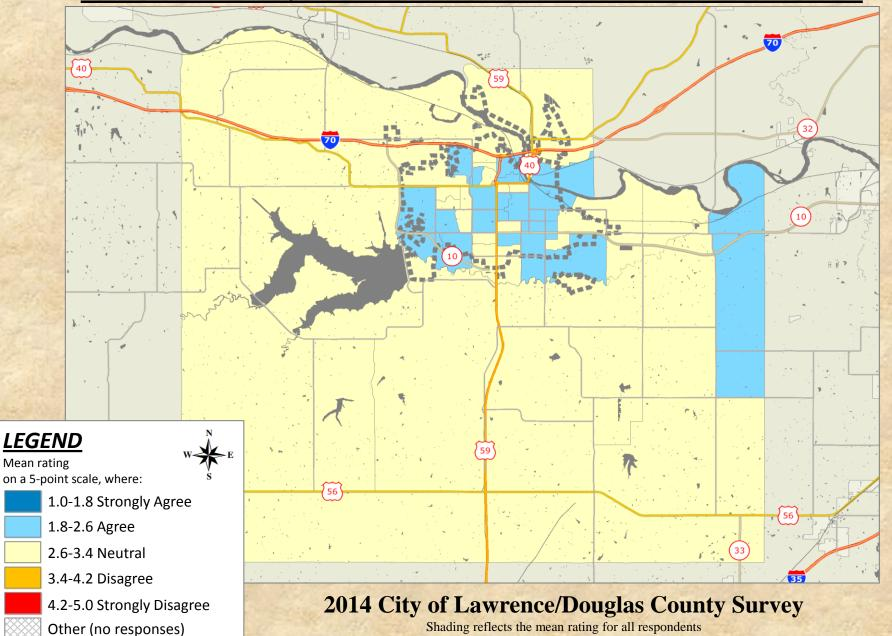
Q3e: Respondent Level of Agreement with **More Bike Paths and Routes**



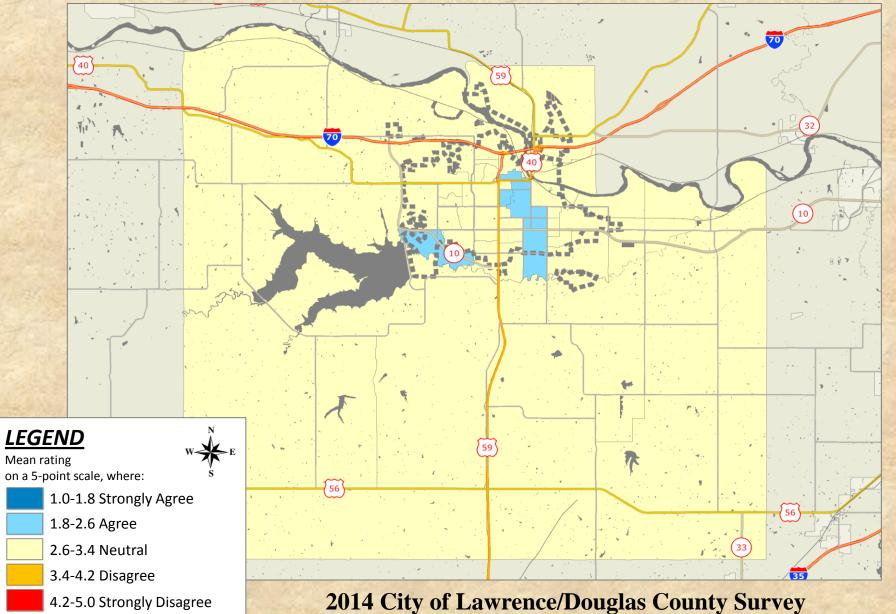
Other (no responses)

2014 City of Lawrence/Douglas County Survey

Q3f: Respondent Level of Agreement with More Restaurants, Entertainment and Cultural Activities Downtown

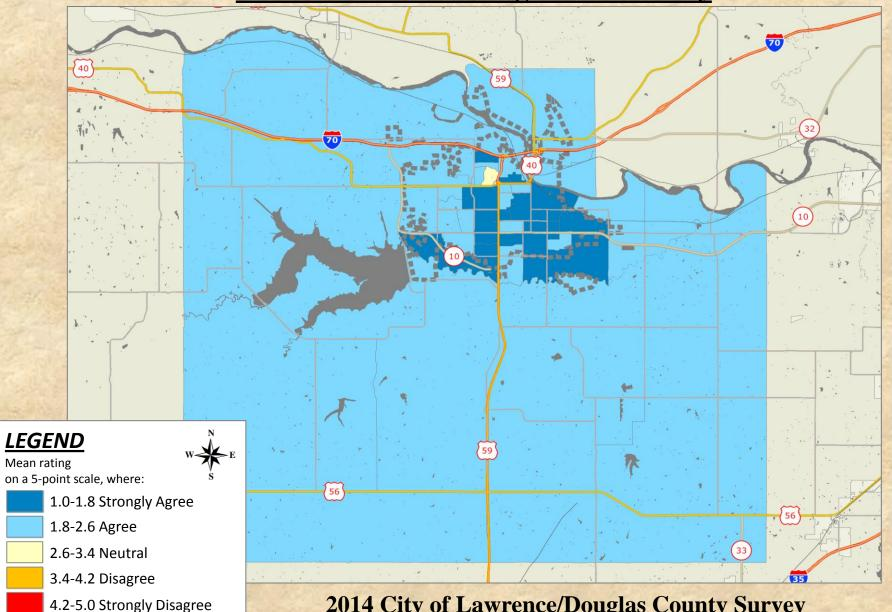


Q3g: Respondent Level of Agreement with More Housing in and Around Downtown



Other (no responses)

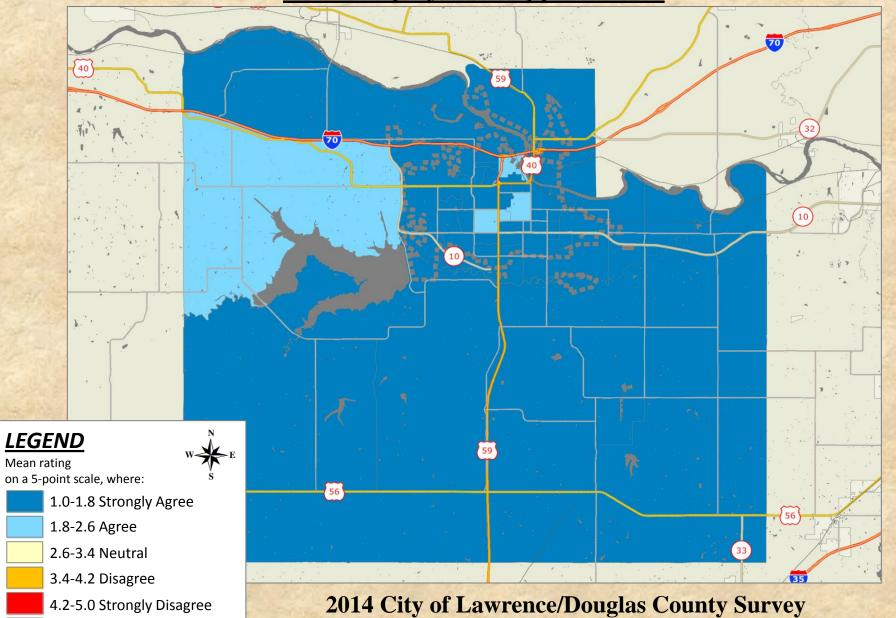
Q3h: Respondent Level of Agreement with **More Affordable Housing Within the City**



Other (no responses)

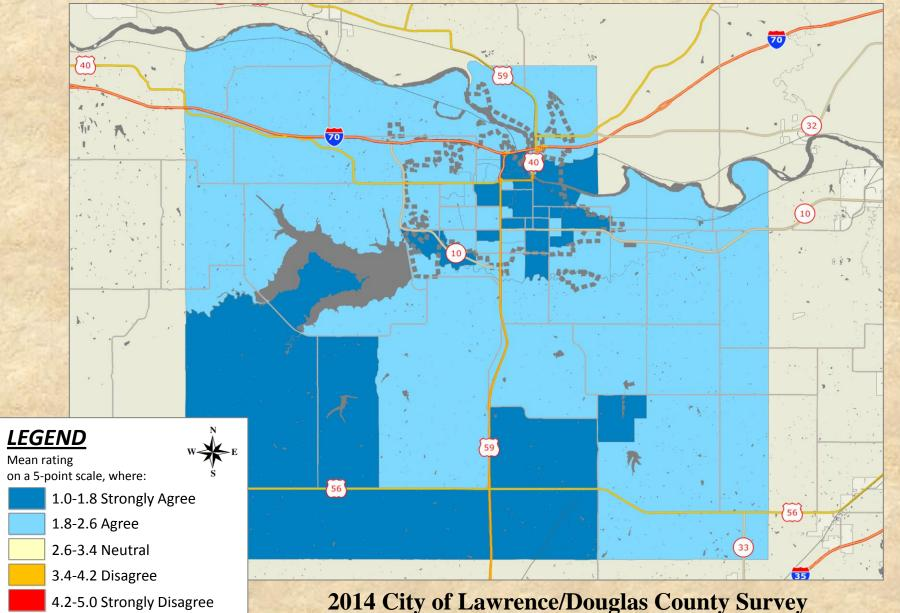
2014 City of Lawrence/Douglas County Survey

Q3i: Respondent Level of Agreement with More Employment Opportunities



Other (no responses)

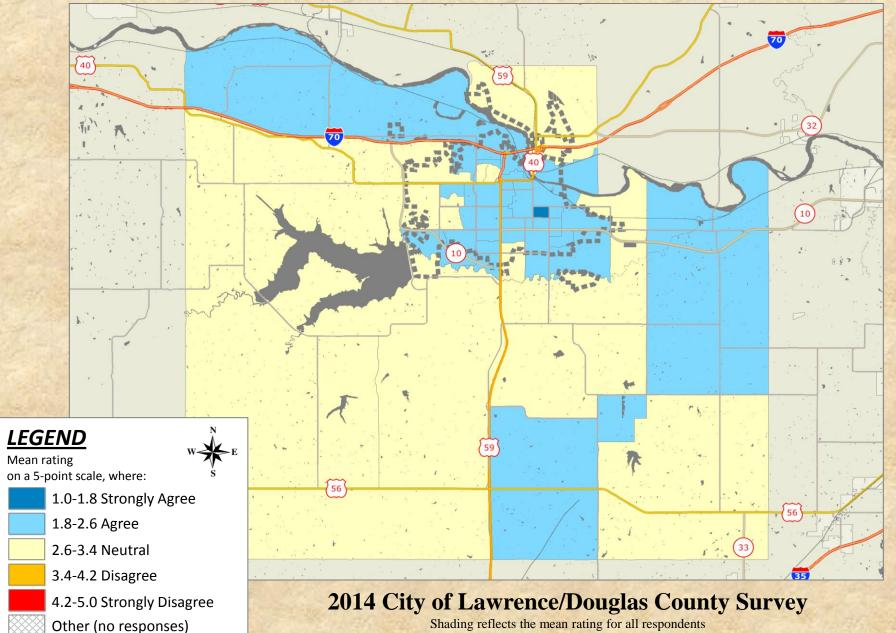
Q3j: Respondent Level of Agreement with **Better Protection of Natural Resources**



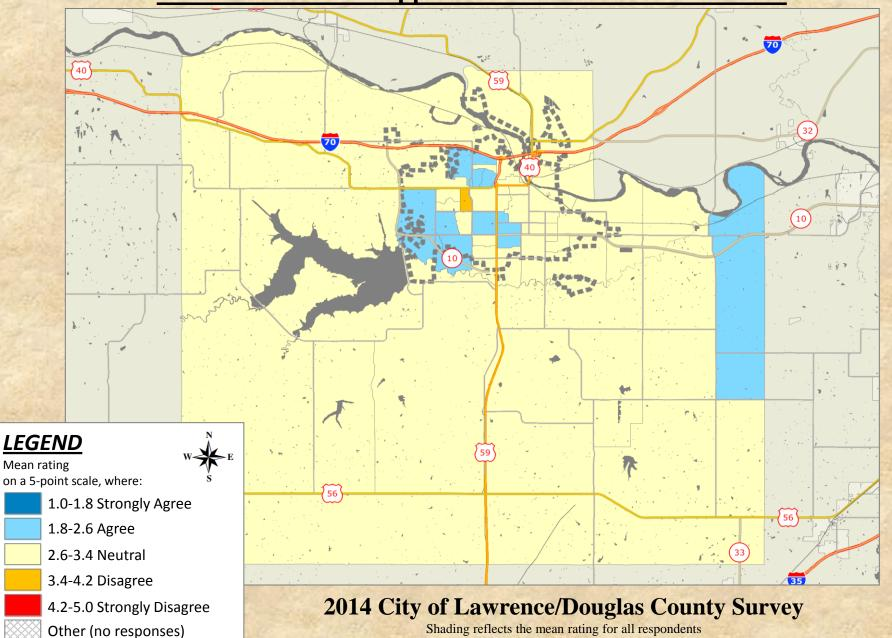
Other (no responses)

2014 City of Lawrence/Douglas County Survey

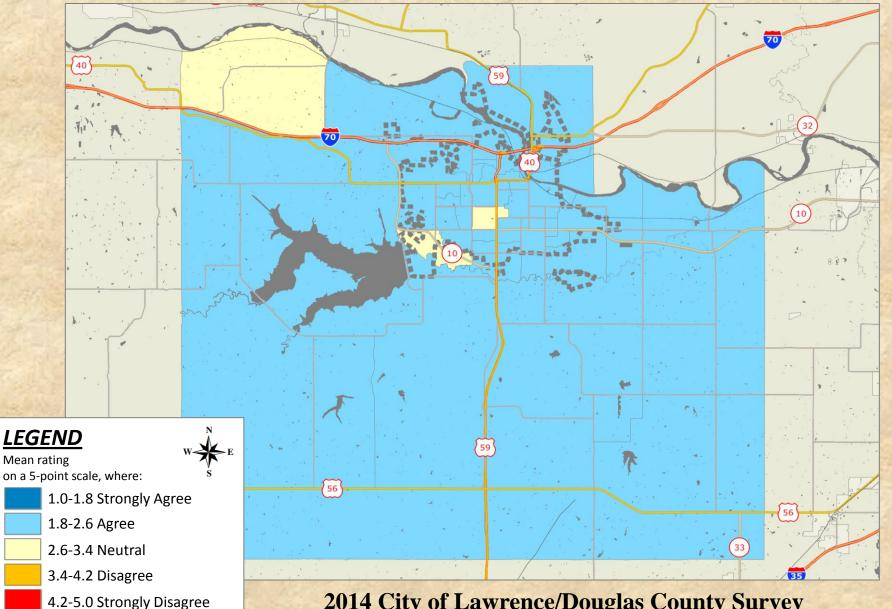
Q3k: Respondent Level of Agreement with **Expanded Public Transportation**



Q31: Respondent Level of Agreement with **More Recreational Opportunities Around Clinton Lake**



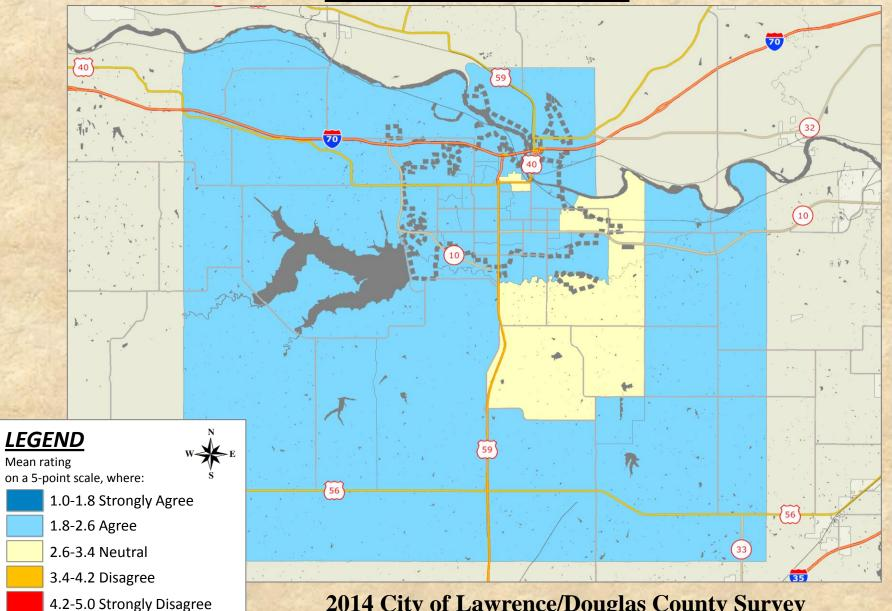
Q3m: Respondent Level of Agreement with **More Activities for Teens**



Other (no responses)

2014 City of Lawrence/Douglas County Survey

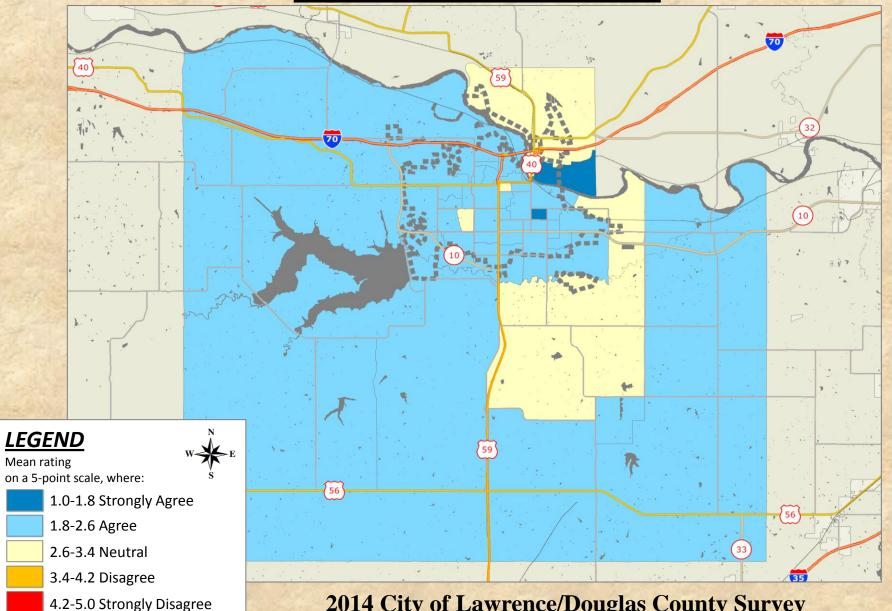
Q3n: Respondent Level of Agreement with **More Activities for Seniors**



Other (no responses)

2014 City of Lawrence/Douglas County Survey

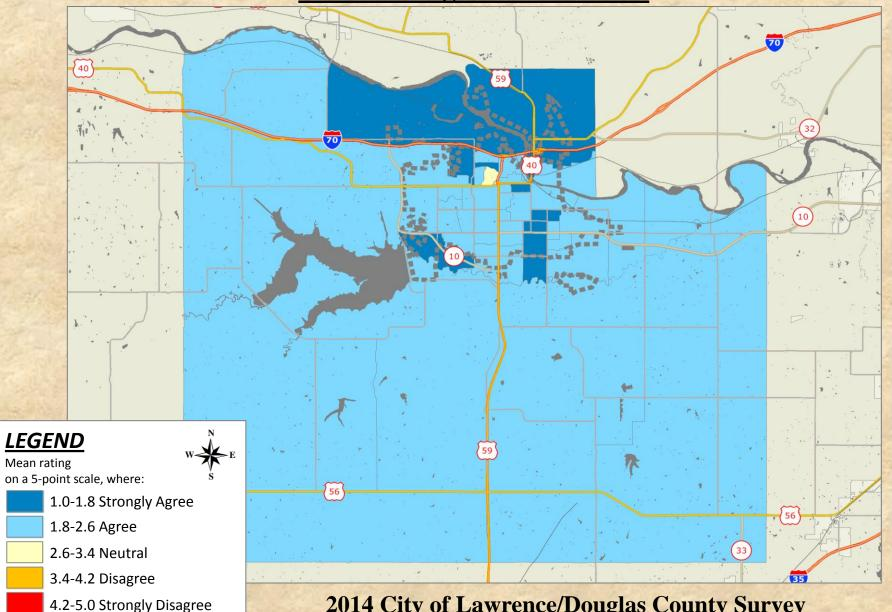
Q30: Respondent Level of Agreement with Improved Access to Local Foods



Other (no responses)

2014 City of Lawrence/Douglas County Survey

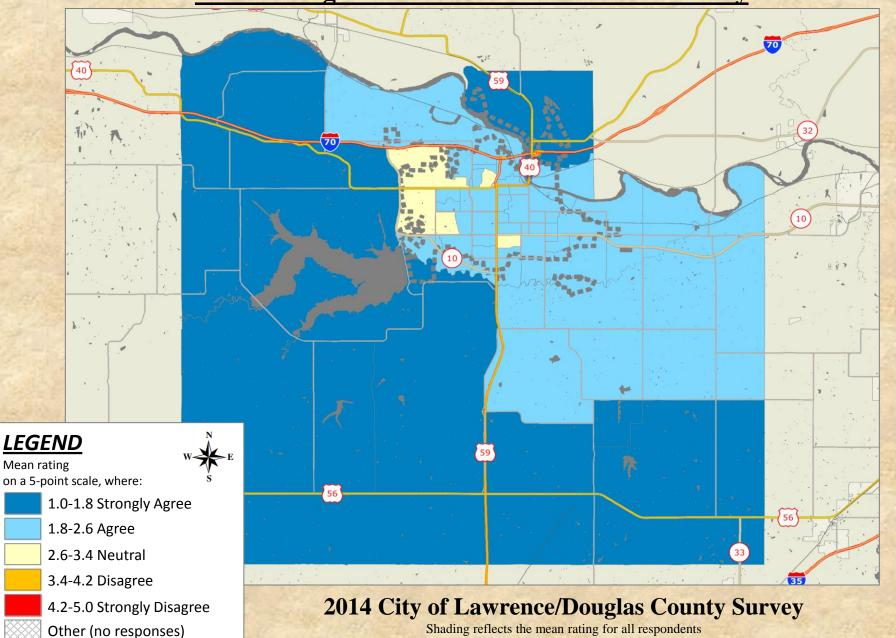
Q3p: Respondent Level of Agreement with **Better Management of Growth**



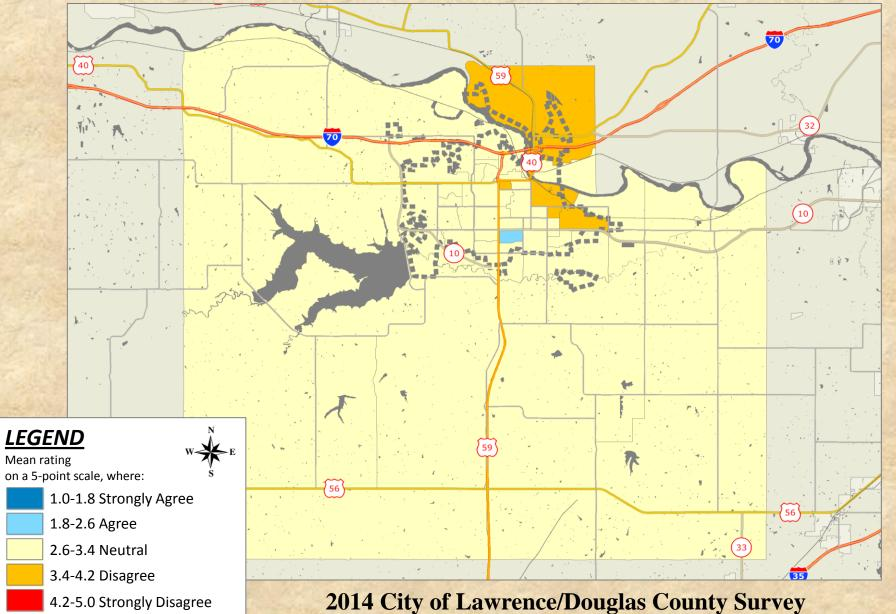
Other (no responses)

2014 City of Lawrence/Douglas County Survey

Q3q: Respondent Level of Agreement with **Maintaining the Rural Character of the Country**

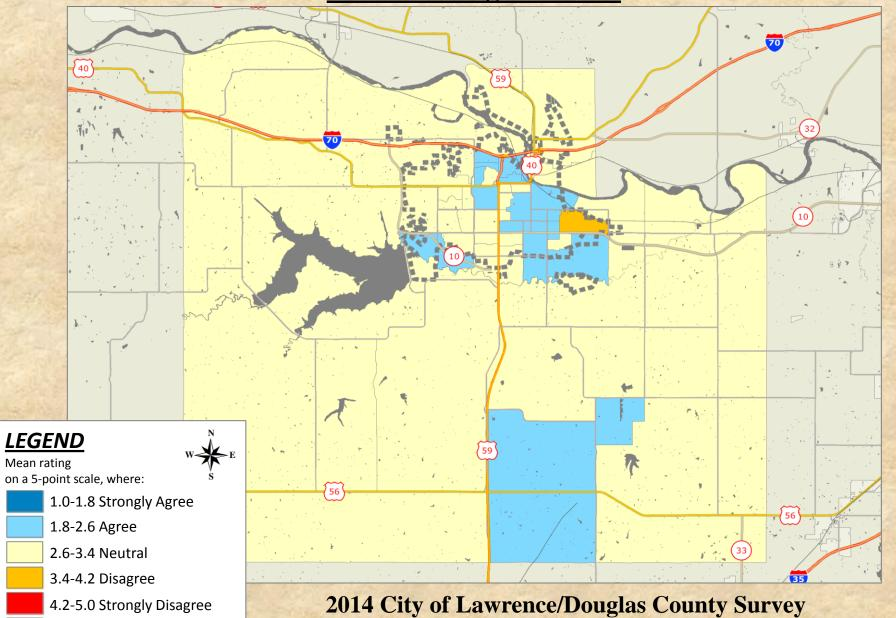


Q3r: Respondent Level of Agreement with **New or Expanded Conference Space**



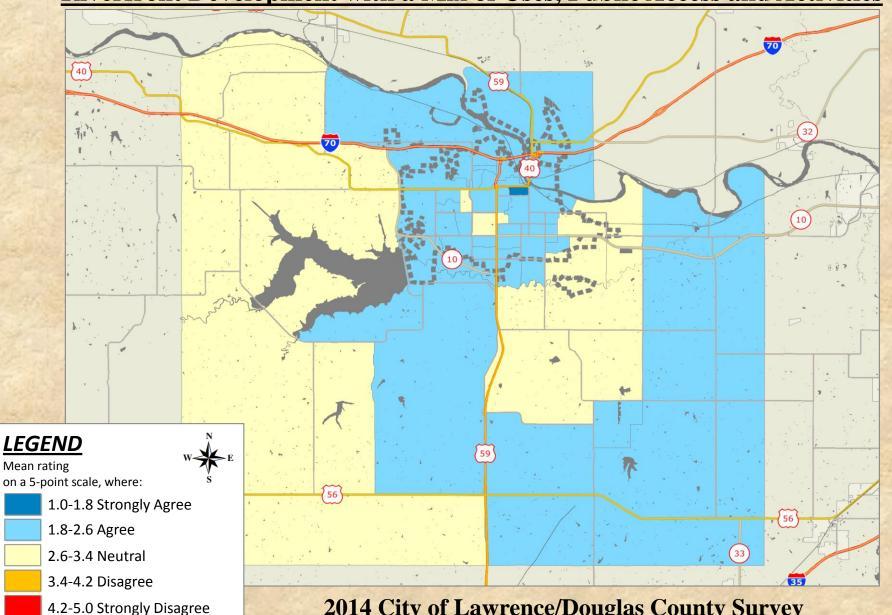
Other (no responses)

Q3s: Respondent Level of Agreement with Multi-Use Neighborhoods



Other (no responses)

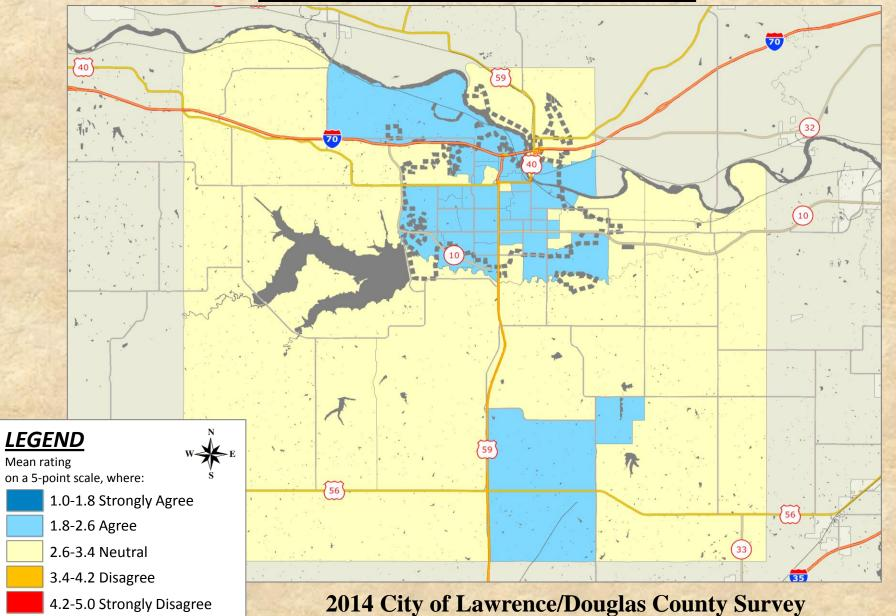
Q3t: Respondent Level of Agreement with Riverfront Development with a Mix of Uses, Public Access and Activities



Other (no responses)

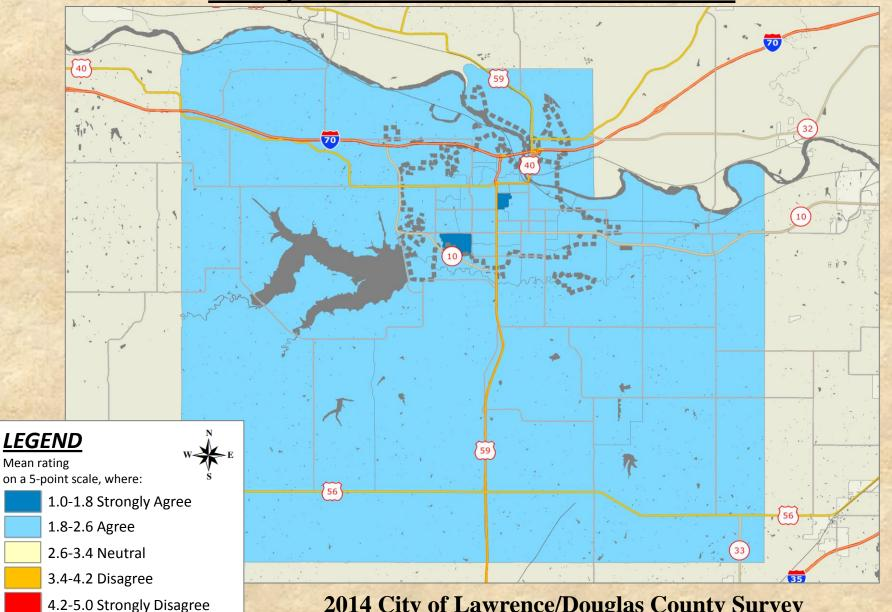
2014 City of Lawrence/Douglas County Survey

Q3u:Respondent Level of Agreement with **More Arts and Cultural Opportunities**



Other (no responses)

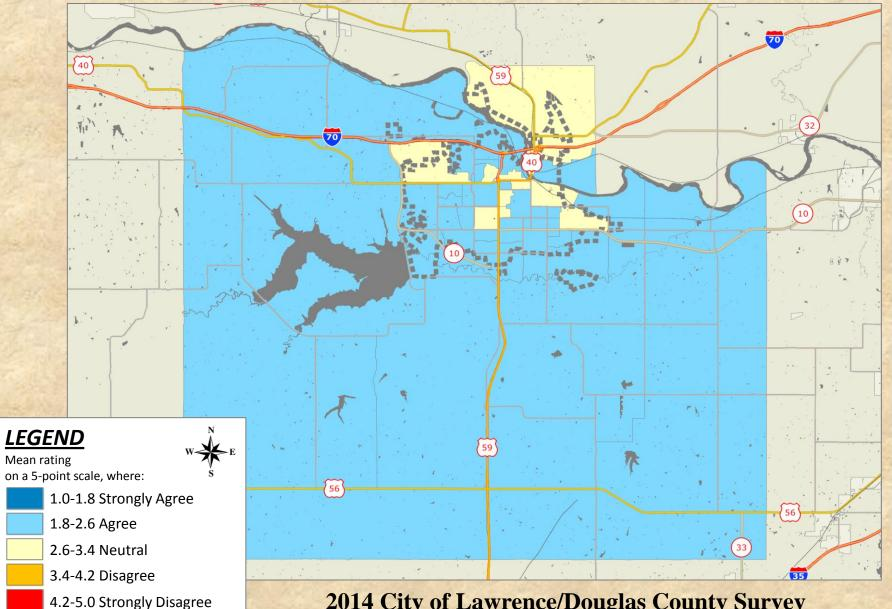
Q3v: Respondent Level of Agreement with Development of the Communications Network



Other (no responses)

2014 City of Lawrence/Douglas County Survey

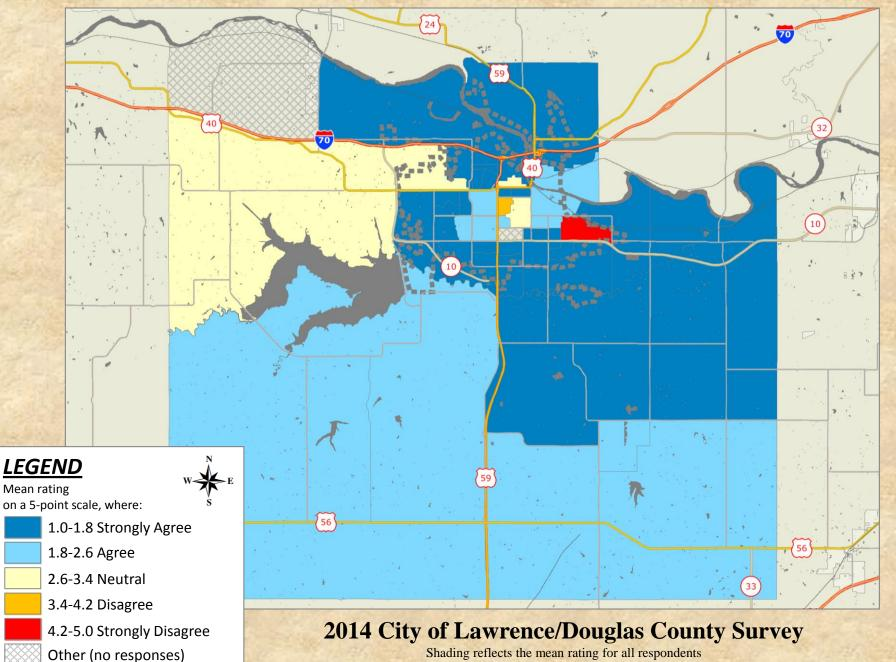
Q3w: Respondent Level of Agreement with **Stronger Retirement Community**



Other (no responses)

2014 City of Lawrence/Douglas County Survey

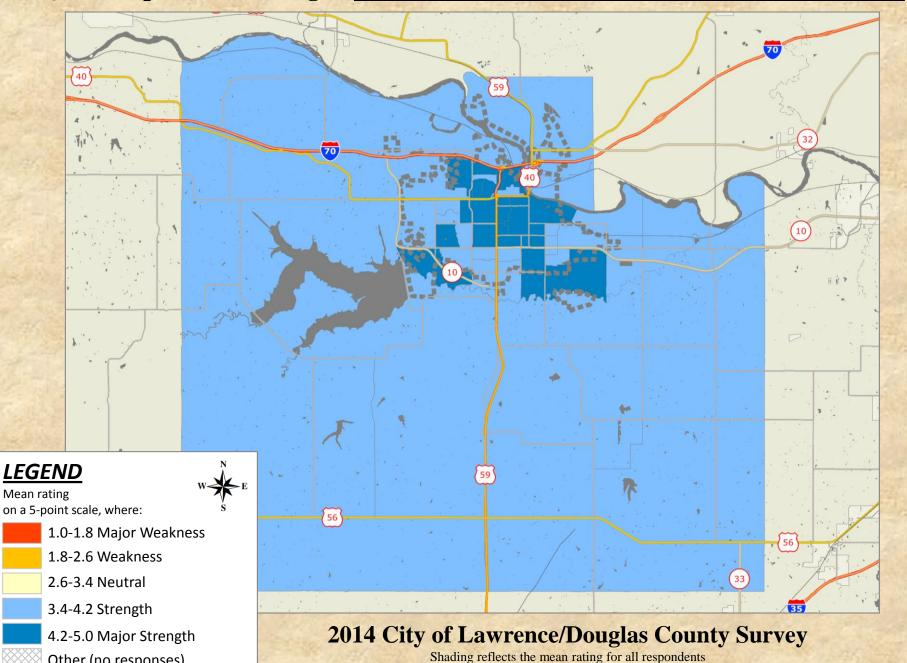
Q3X: Respondent Level of Agreement with Other



Major Strengths and Weakness

Question #5

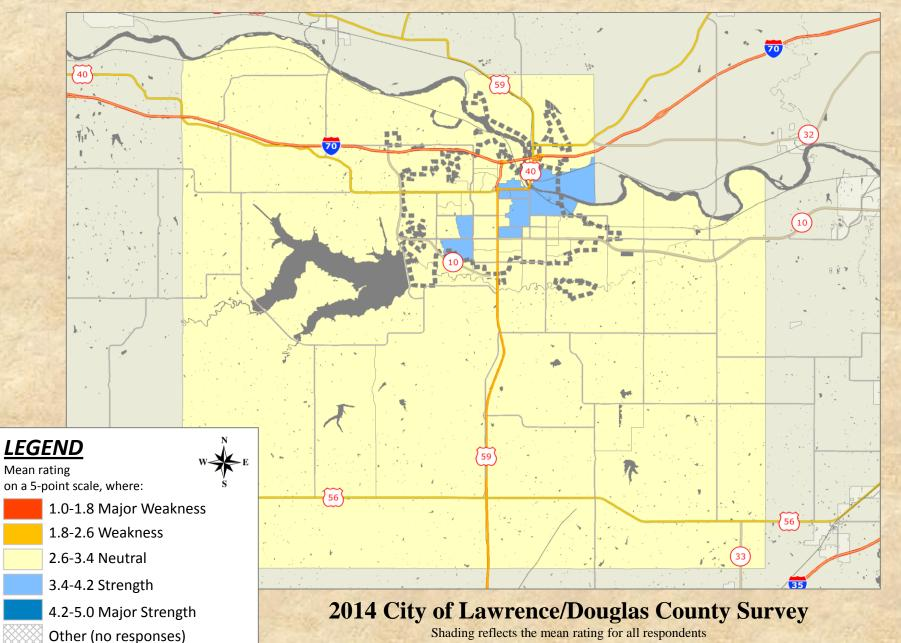
Q5a: Respondent Rating of Availability of Arts, Music & Cultural Amenities



by CBG (merged as needed)

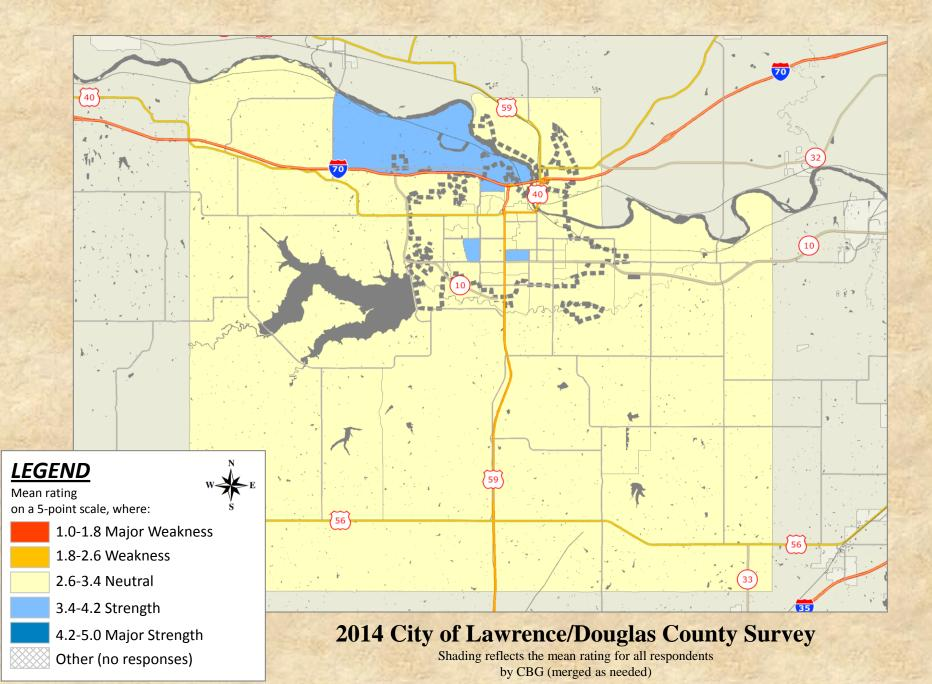
Other (no responses)

Q5b: Respondent Rating of Availability of Retail Choices

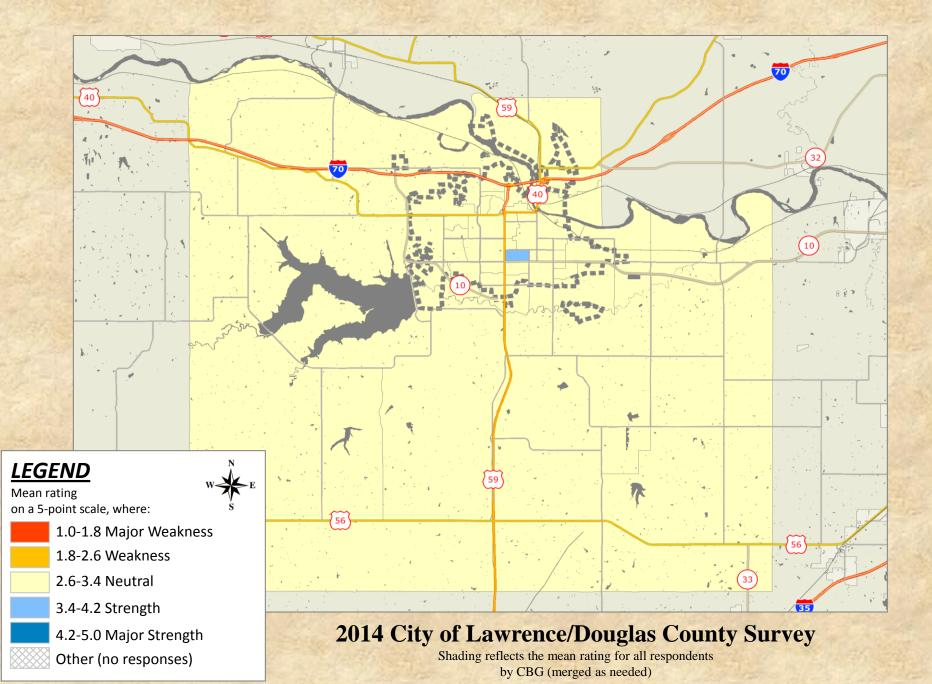


by CBG (merged as needed)

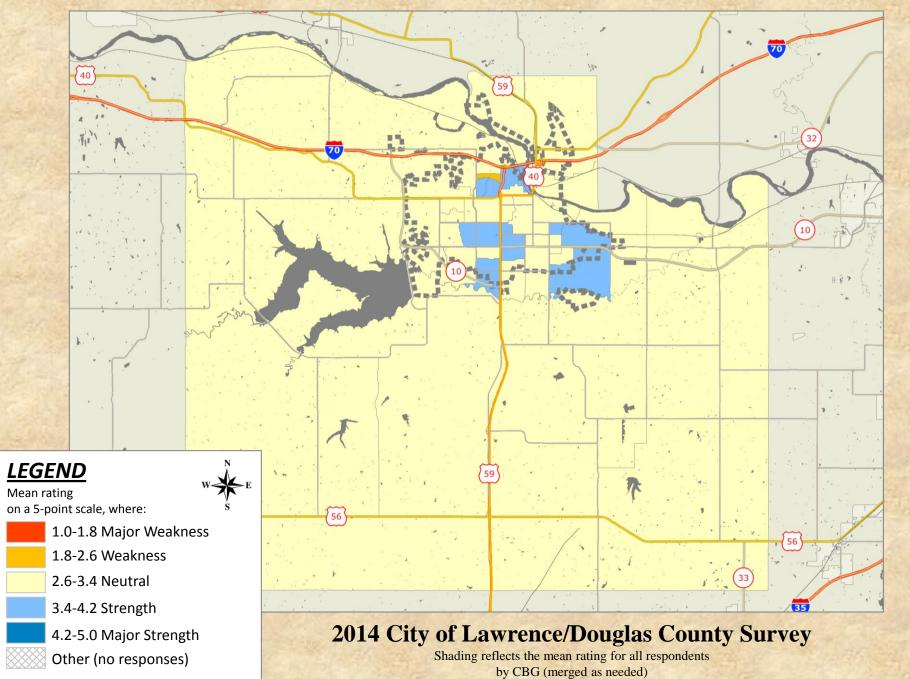
Q5c: Respondent Rating of Existing Sidewalk Network



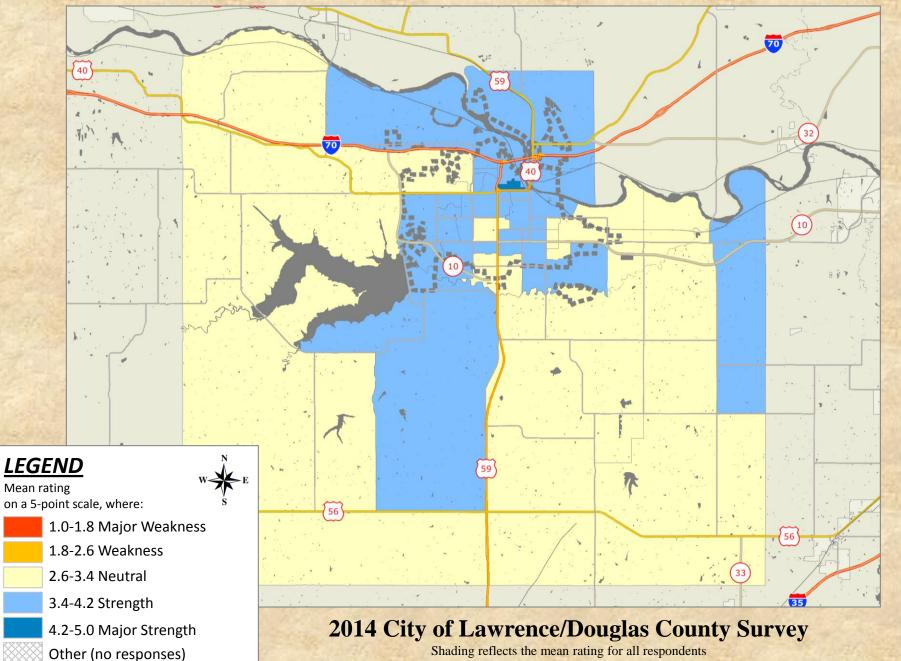
Q5d: Respondent Rating of Protection of Natural Resources



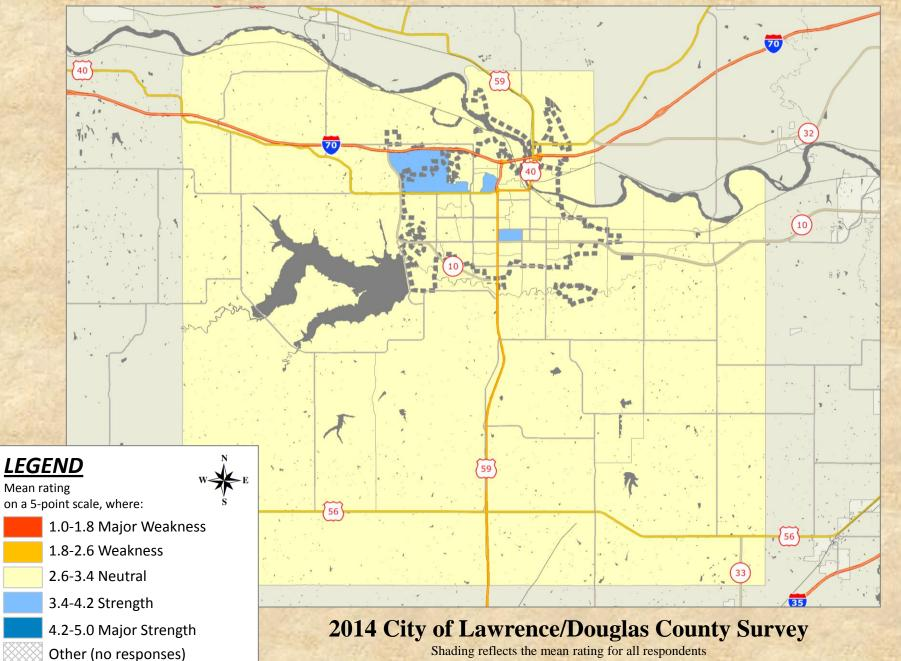
Q5e: Respondent Rating of Public Transportation



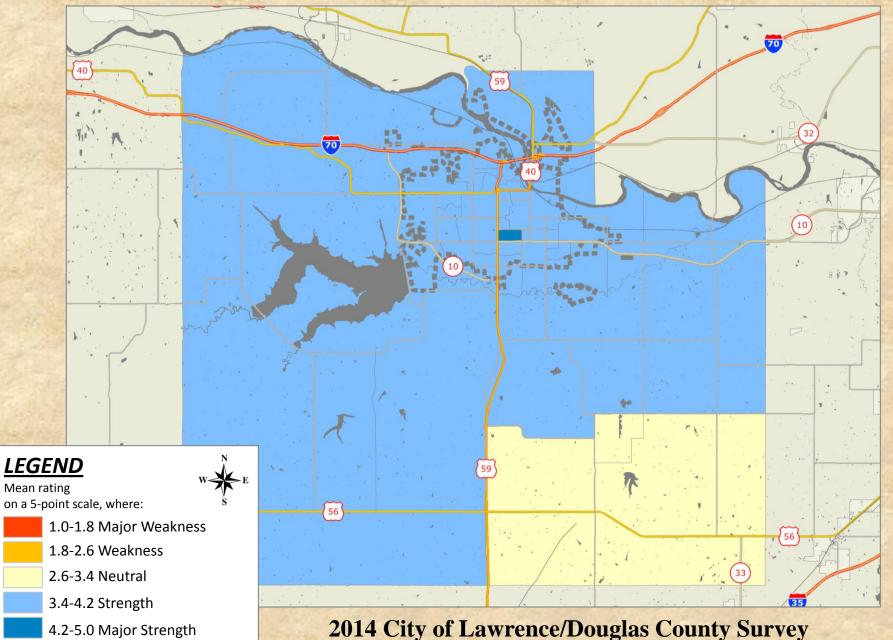
Q5f: Respondent Rating of Character of Neighborhoods



Q5g: Respondent Rating of Availability of Housing Choices



Q5h: Respondent Rating of Availability of Parks and Open Space

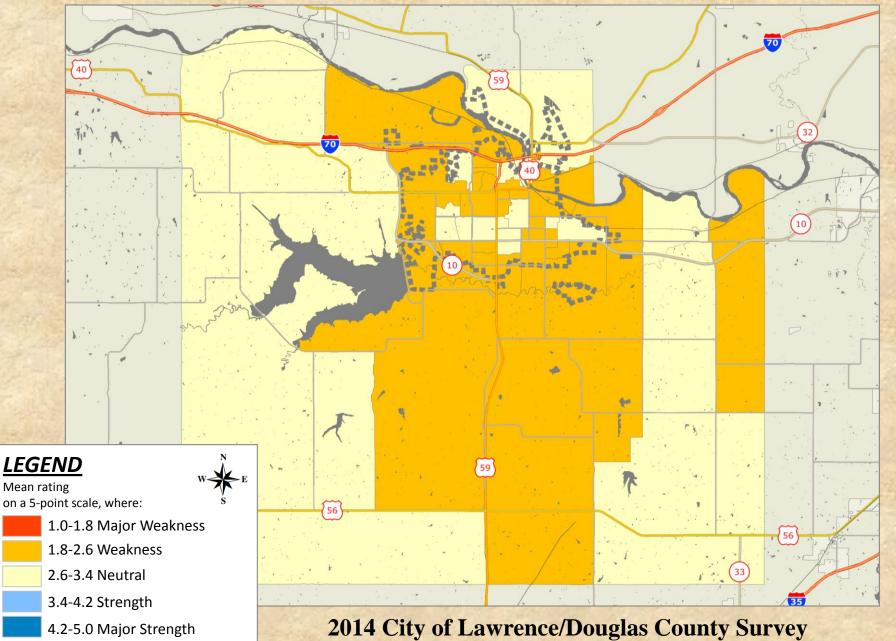


Shading reflects the mean rating for all respondents

Other (no responses)

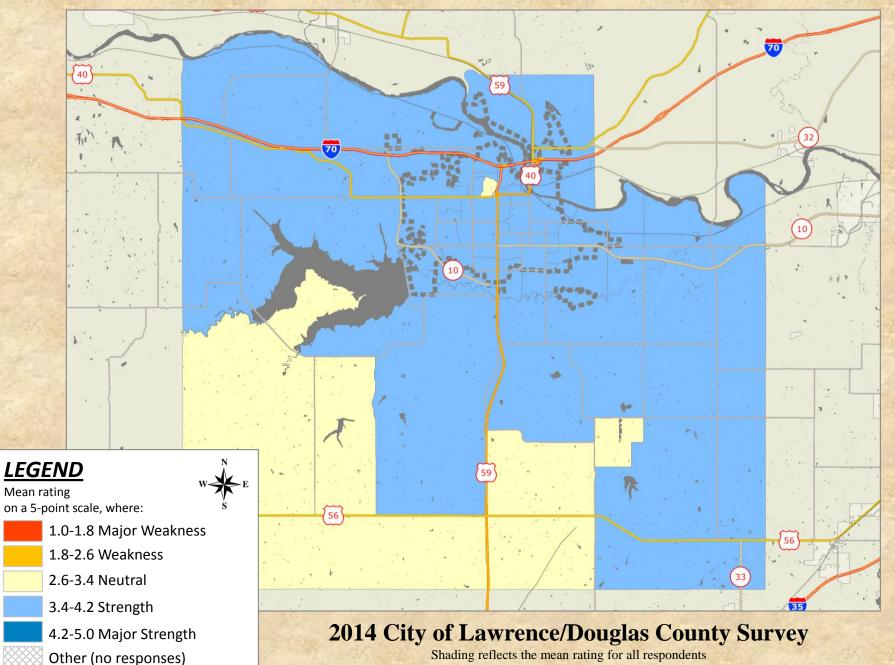
by CBG (merged as needed)

Q5i: Respondent Rating of Employment Opportunities

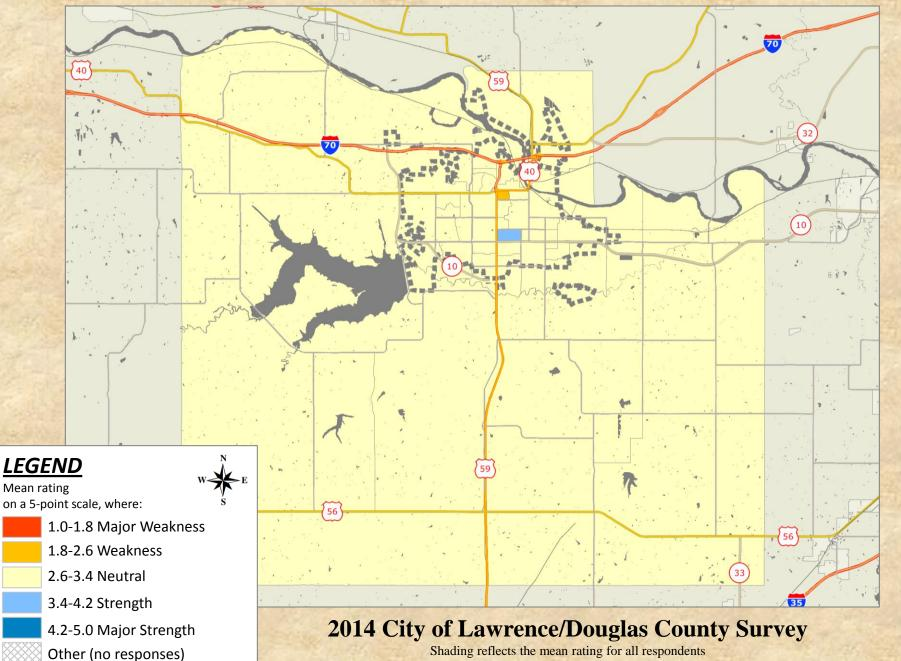


Other (no responses)

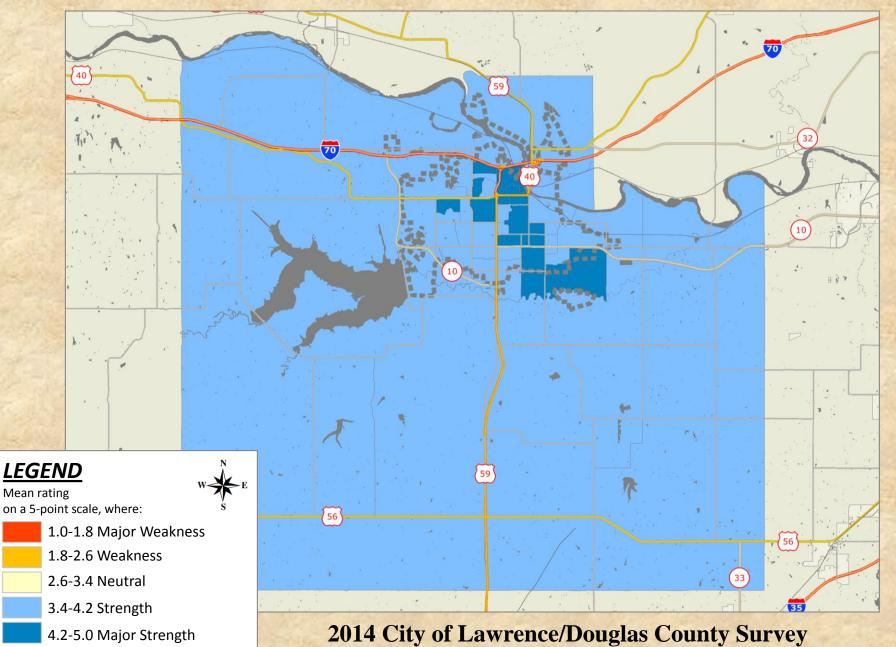
Q5j: Respondent Rating of Historic Buildings and Areas



Q5k: Respondent Rating of Rate of Growth

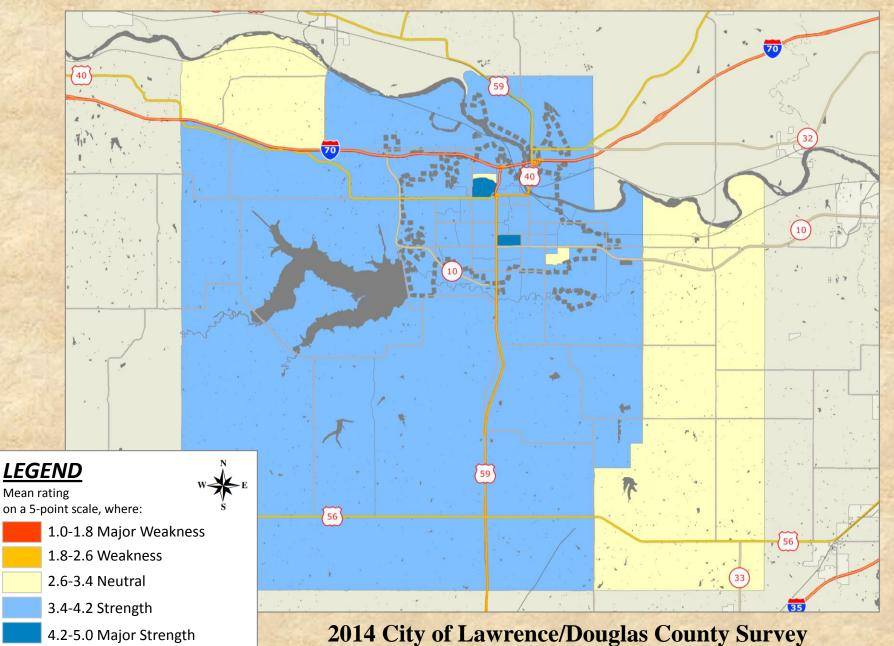


Q51: Respondent Rating of Unique Local Identity



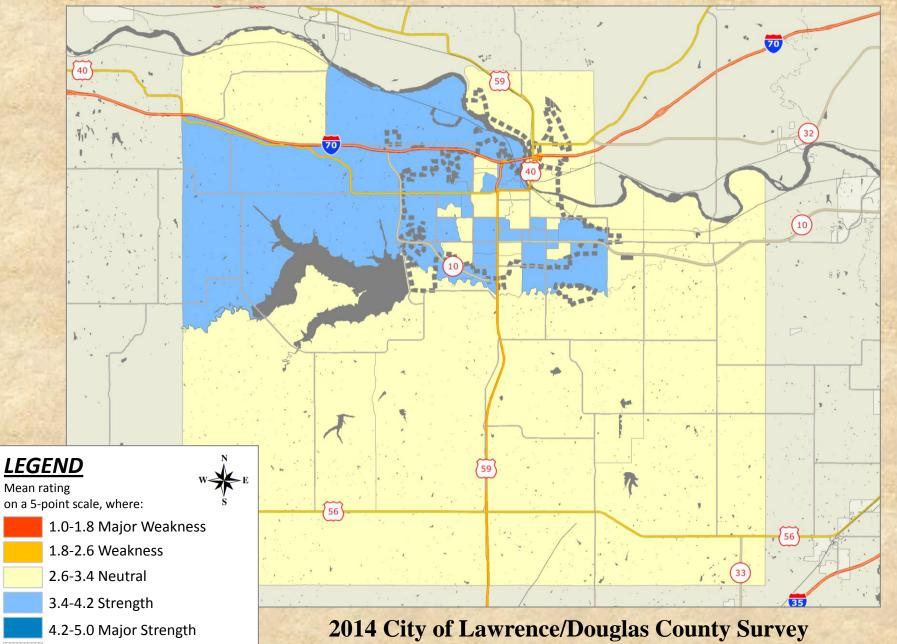
Other (no responses)

Q5m: Respondent Rating of Opportunities for Community Involvement



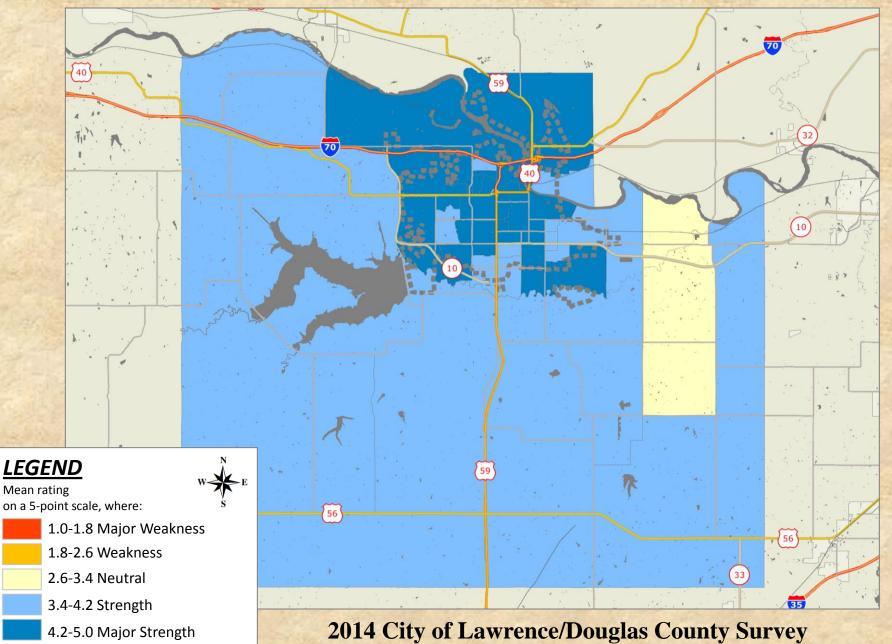
Other (no responses)

Q5n: Respondent Rating of <u>Attention to Environment Issues</u>



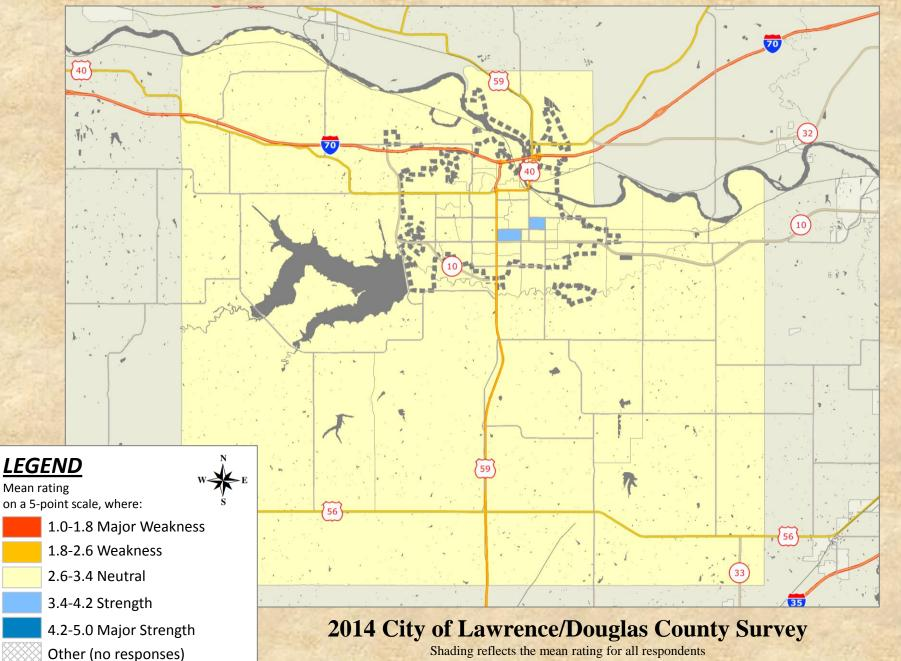
Other (no responses)

Q50: Respondent Rating of Downtown

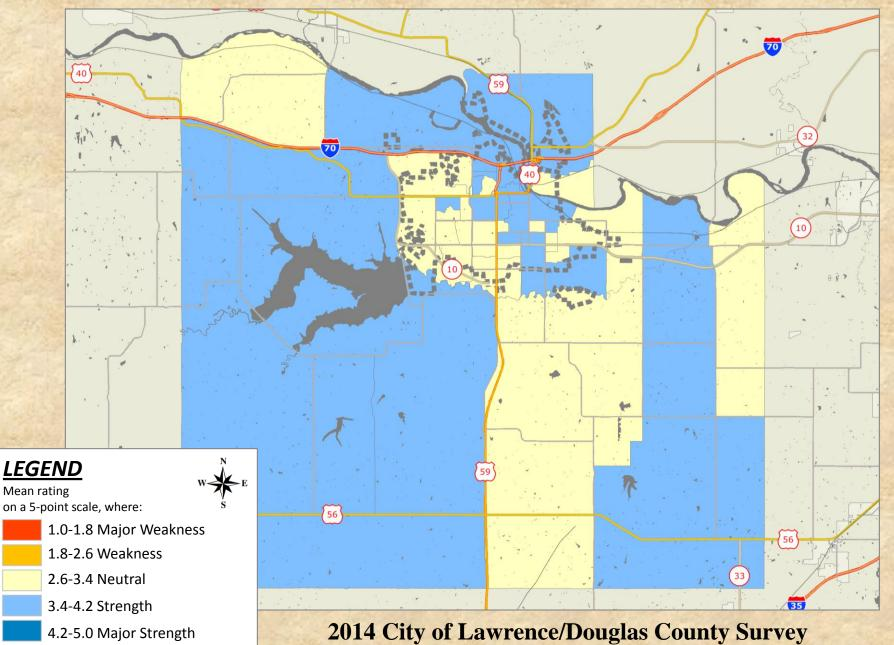


Other (no responses)

Q5p: Respondent Rating of Population Growth

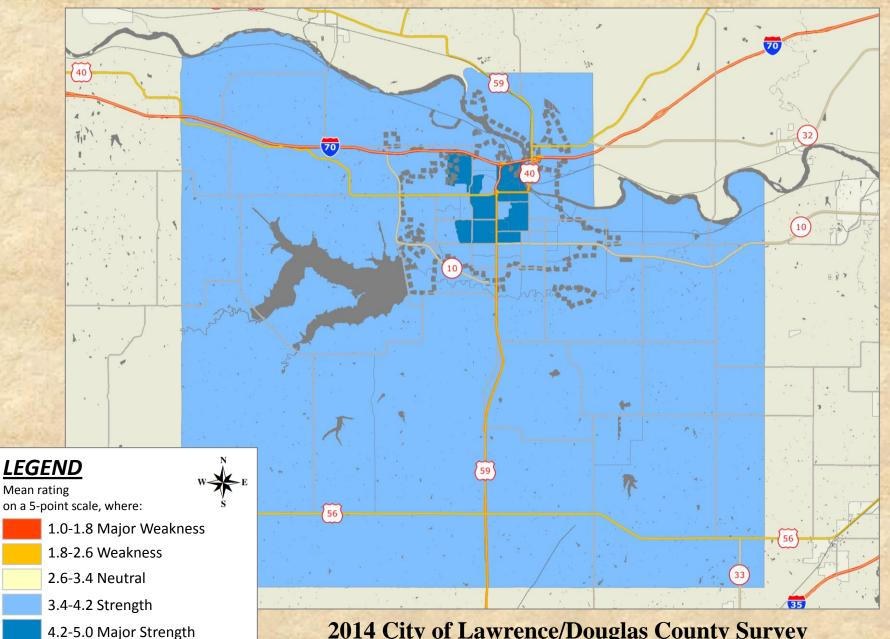


Q5q: Respondent Rating of Presence of Family Farms



Other (no responses)

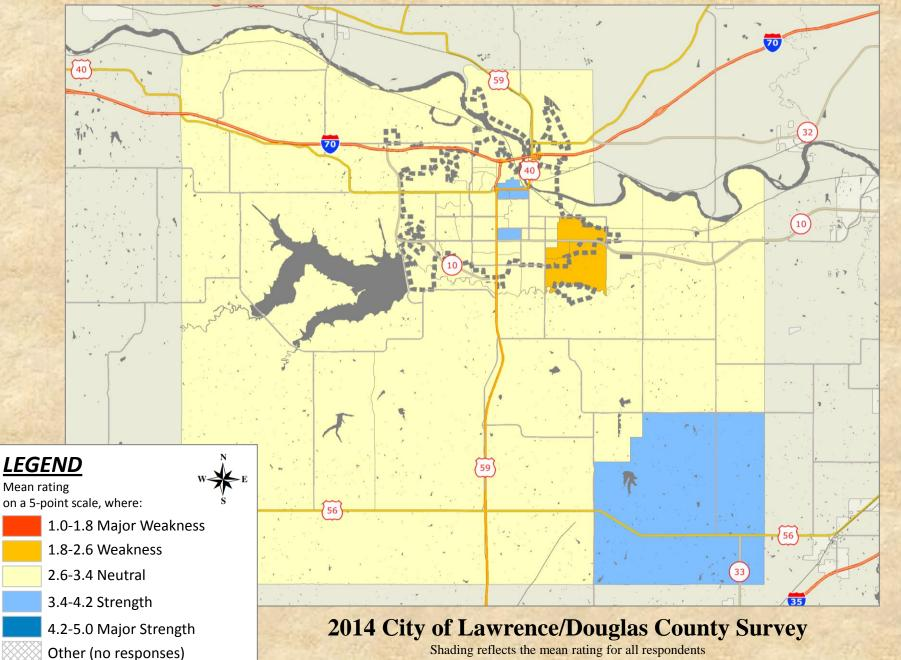
Q5r: Respondent Rating of Quality of Life



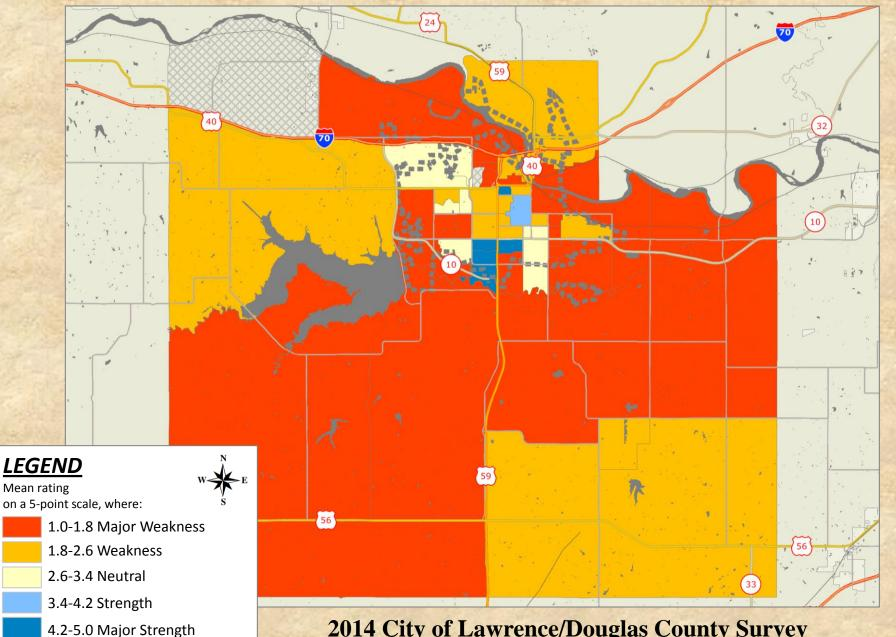
Other (no responses)

2014 City of Lawrence/Douglas County Survey

Q5s: Respondent Rating of Existing Roadway Network



Q5t: Respondent Rating of Other



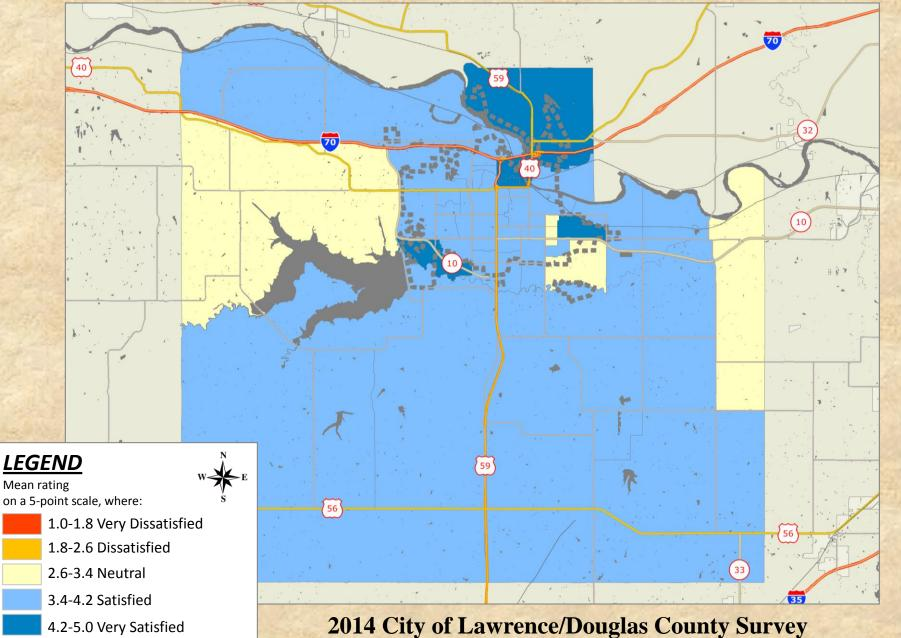
Other (no responses)

2014 City of Lawrence/Douglas County Survey

Satisfaction with the City's and County's Transportation System

Question #7

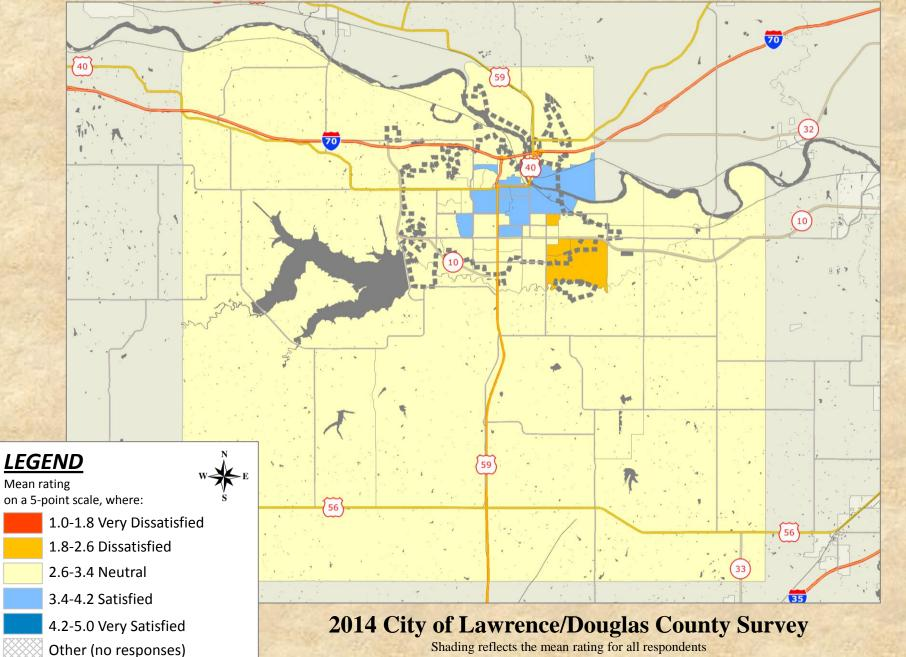
Q7a: Respondent Level of Satisfaction with Ease of Travel by Car on Highways



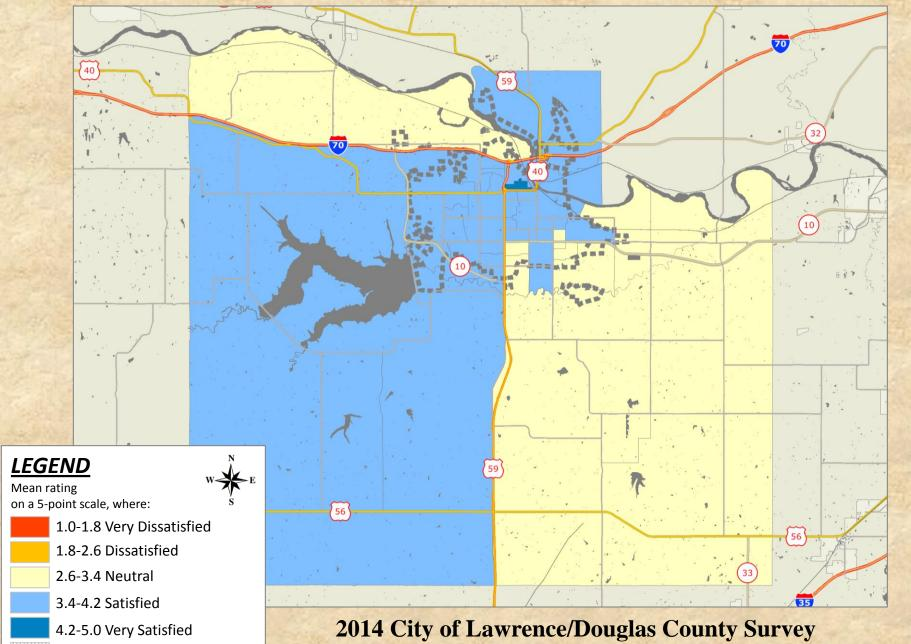
Shading reflects the mean rating for all respondents by CBG (merged as needed)

Other (no responses)

Q7b: Respondent Level of Satisfaction with Travel by Car on Major Streets

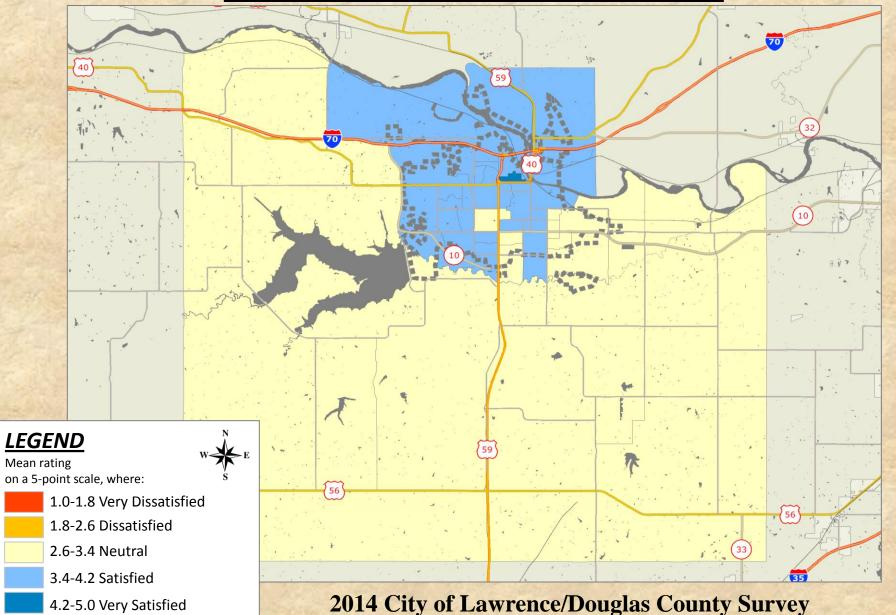


Q7c: Respondent Level of Satisfaction with Travel by Car on Neighborhood Streets



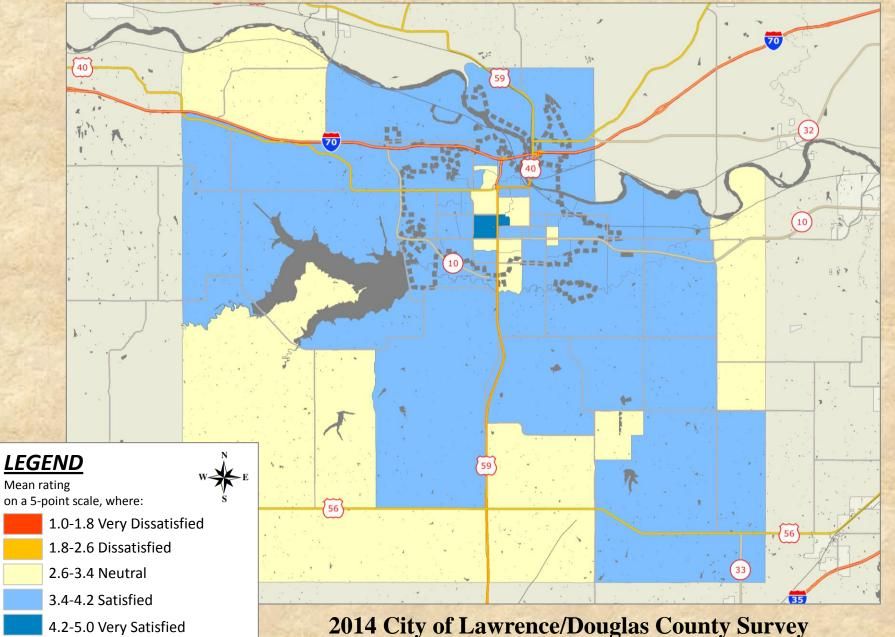
Other (no responses)

Q7d: Respondent Level of Satisfaction with Access to Major Streets from Neighborhood



Other (no responses)

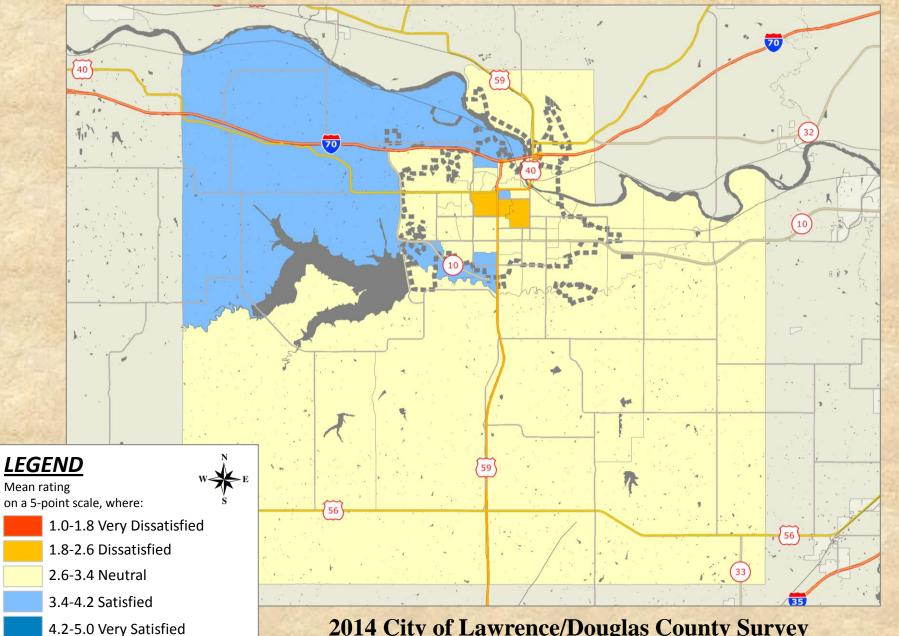
Q7e: Respondent Level of Satisfaction with Ease of Walking in Lawrence



Shading reflects the mean rating for all respondents by CBG (merged as needed)

Other (no responses)

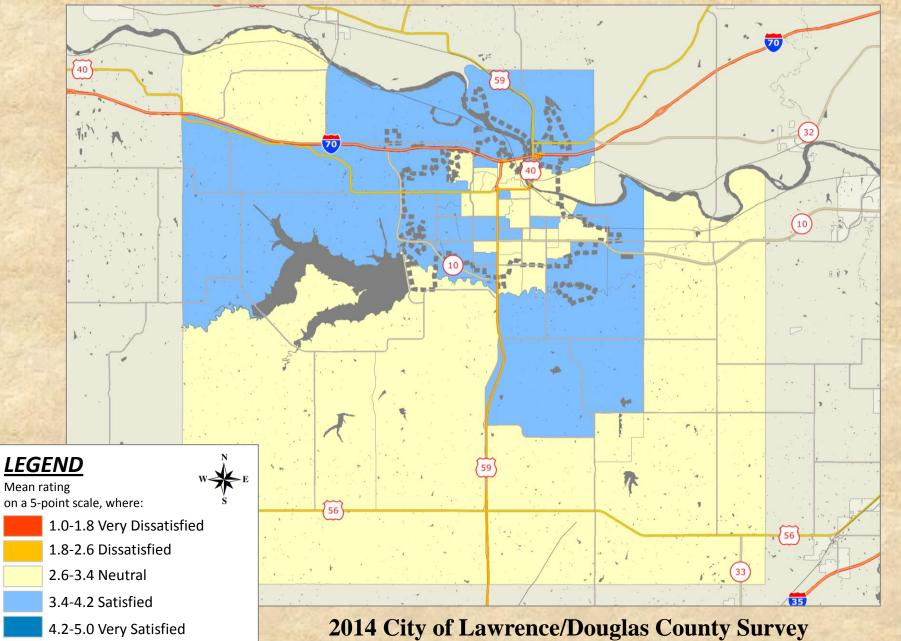
Q7f: Respondent Level of Satisfaction with Ease of Bicycling in Lawrence



Other (no responses)

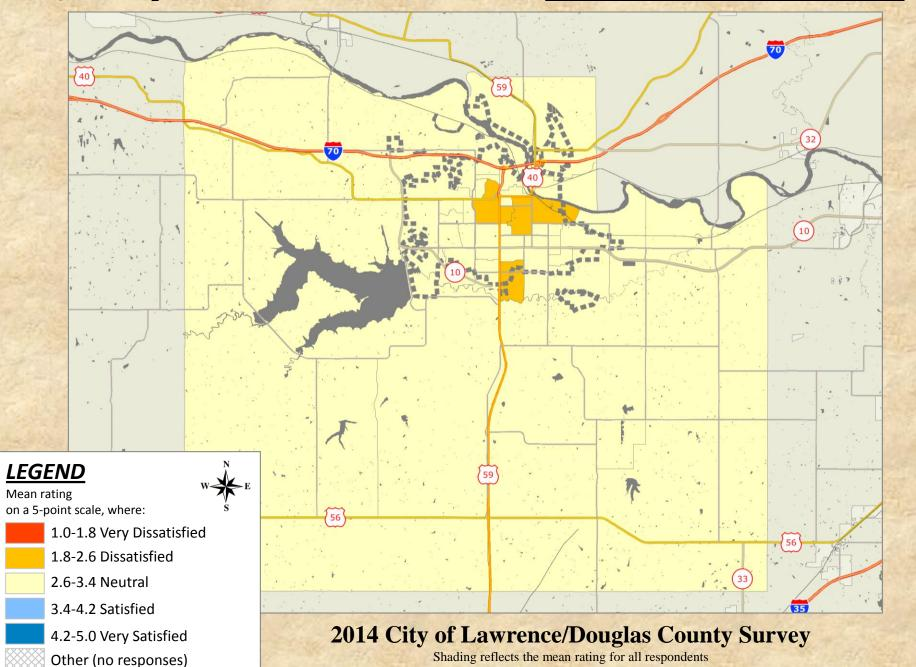
2014 City of Lawrence/Douglas County Survey

Q7g: Respondent Level of Satisfaction with Safety of Walking in Lawrence



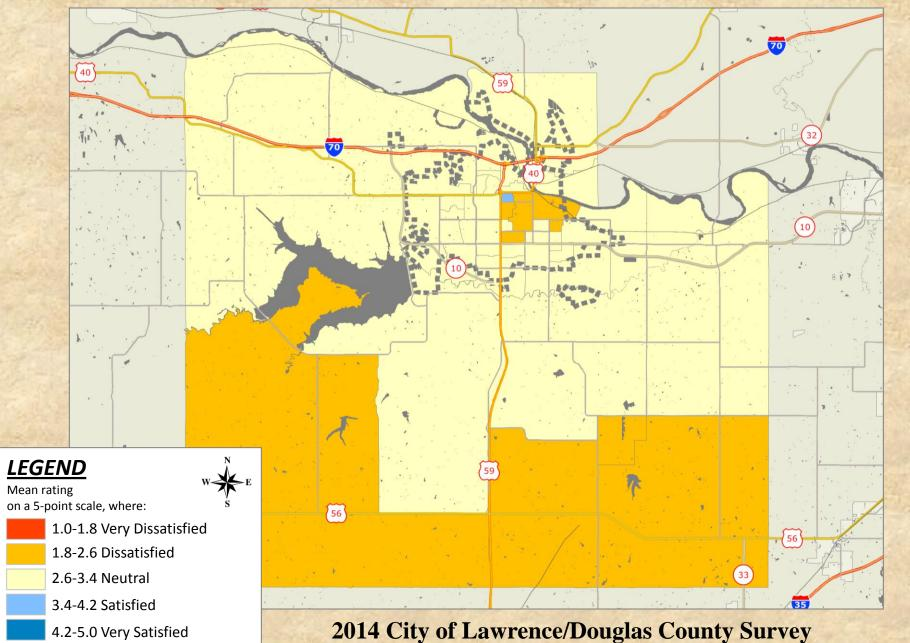
Other (no responses)

Q7h: Respondent Level of Satisfaction with Safety of Bicycling in Lawrence



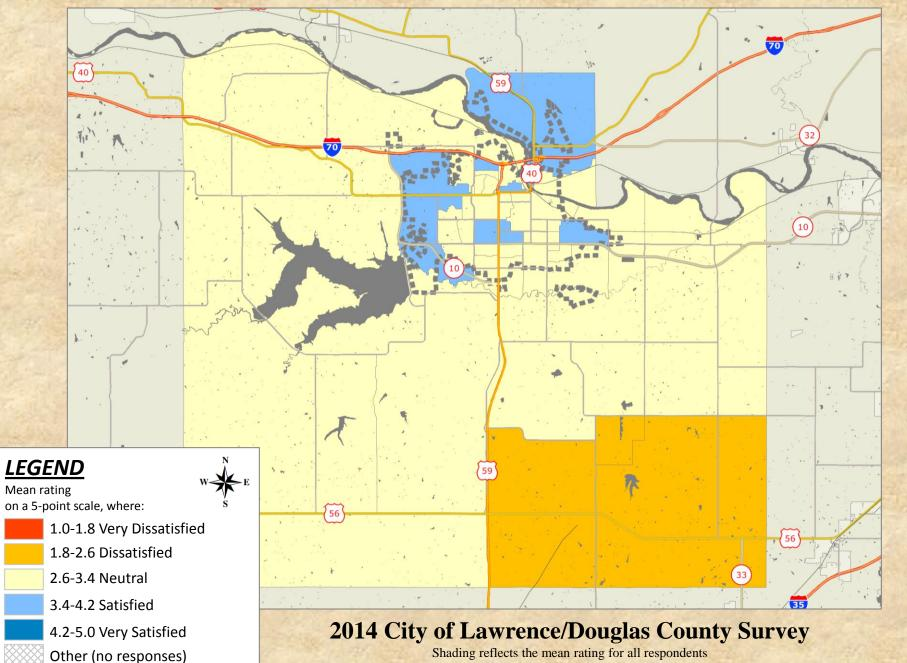
by CBG (merged as needed)

Q7i: Respondent Level of Satisfaction with Bicycle System Throughout County

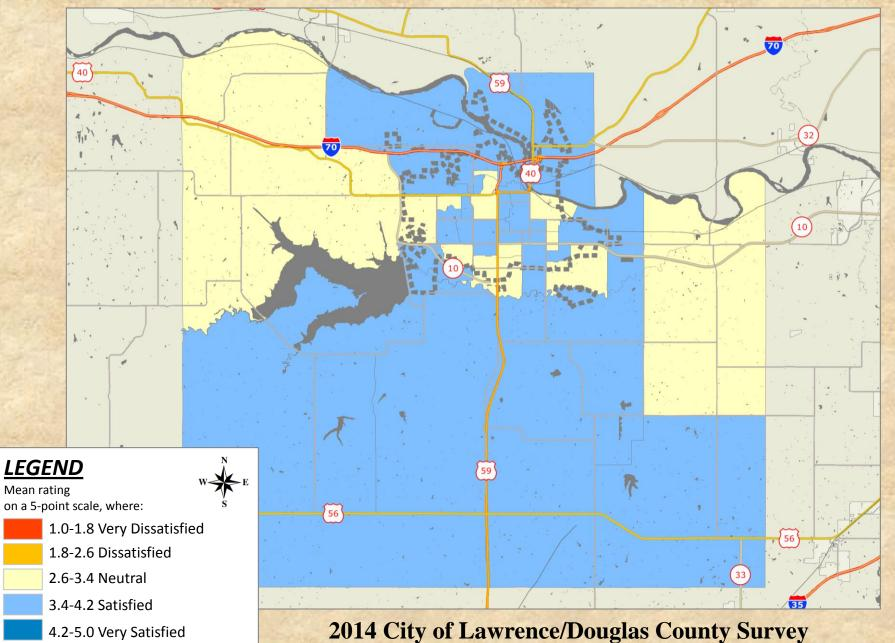


Other (no responses)

Q7j: Respondent Level of Satisfaction with Walking & Hiking System in County

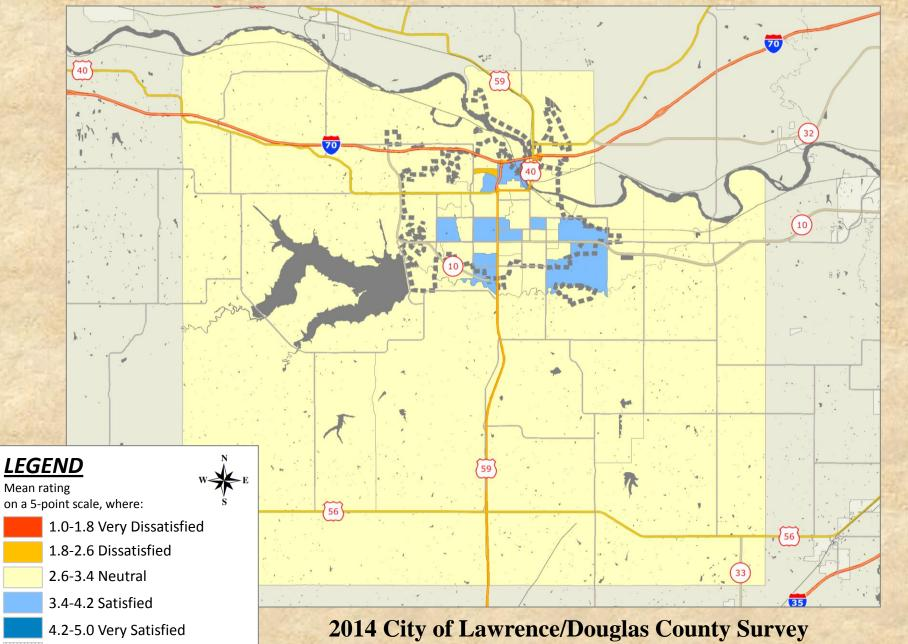


Q7k: Respondent Level of Satisfaction with Road System in County



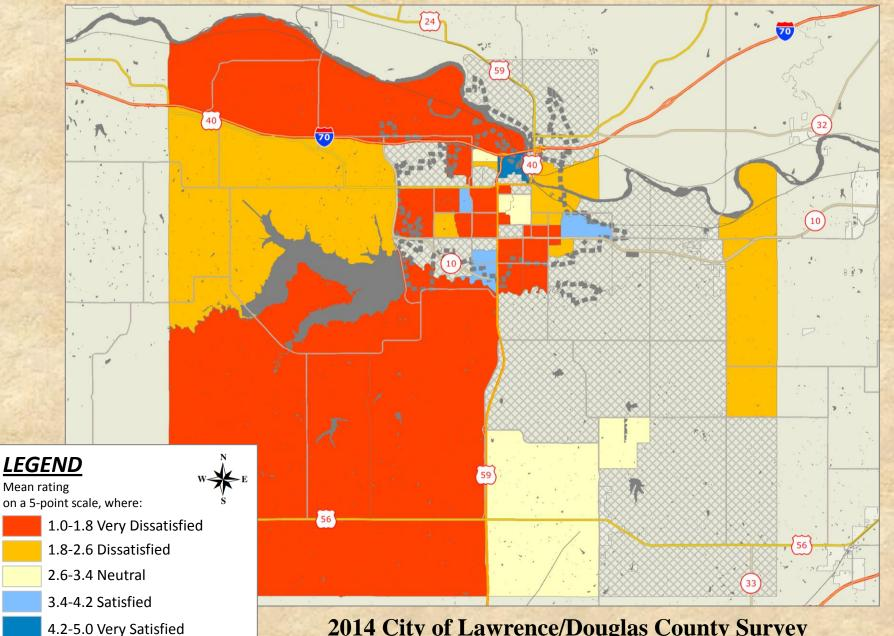
Other (no responses)

Q71: Respondent Level of Satisfaction with Quality of Public Transportation



Other (no responses)

Q7m: Respondent Level of Satisfaction with Other



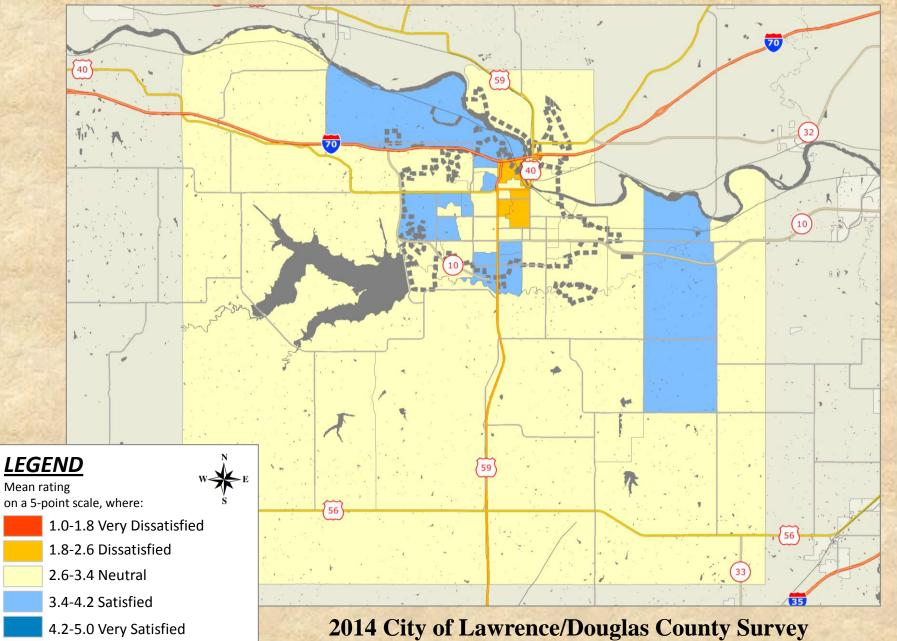
Other (no responses)

2014 City of Lawrence/Douglas County Survey

Satisfaction with New Residential Development in the City of Lawrence

Question #9

Q9: Respondent Level of Satisfaction with New Subdivision in Lawrence



Other (no responses)

Shading reflects the mean rating for all respondents

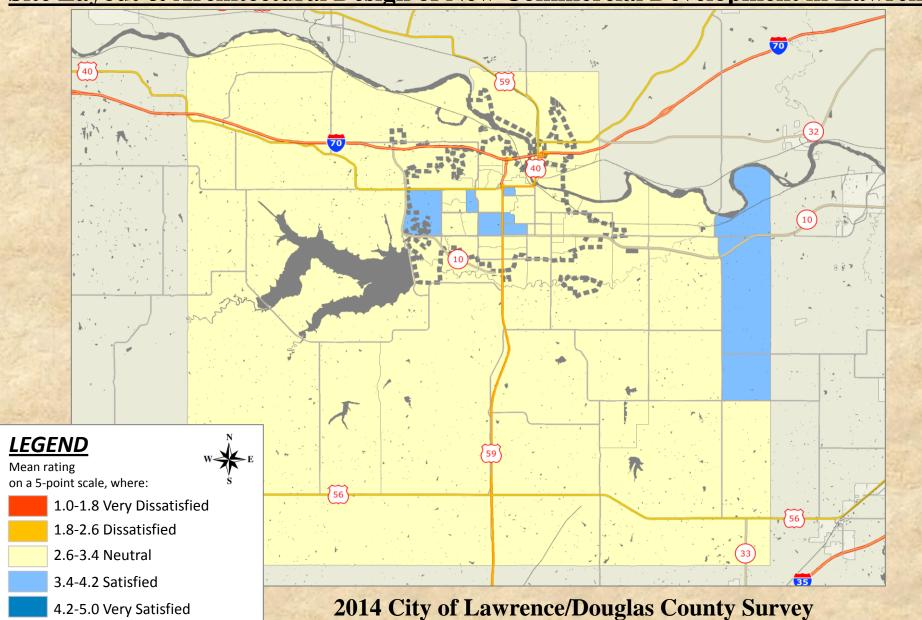
by CBG (merged as needed)

Satisfaction with Site Layout and Architectural Design of New Commercial Development in the City of Lawrence

Question #11

Q11: Respondent Level of Satisfaction with

Site Layout & Architectural Design of New Commercial Development in Lawrence



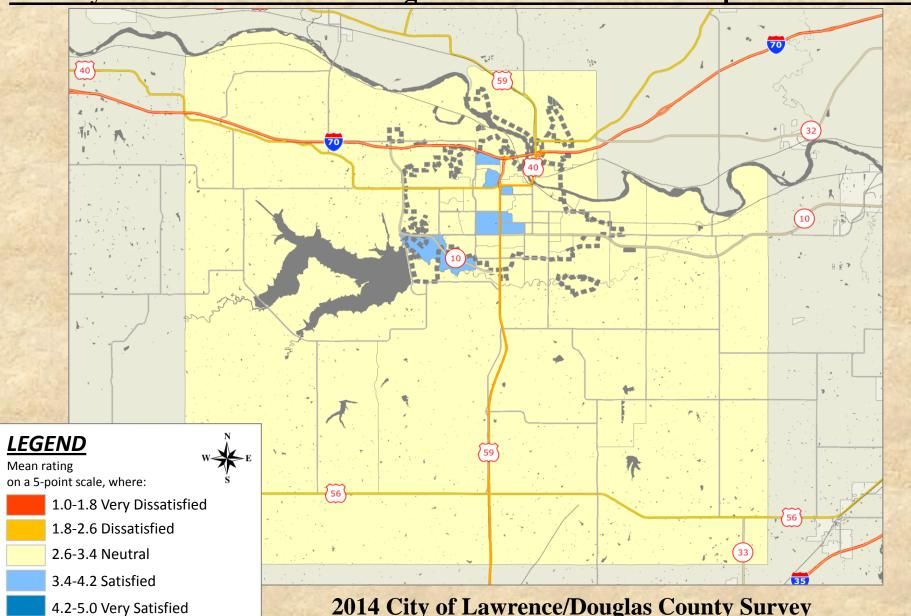
Other (no responses)

Satisfaction with Site Layout and Architectural Design of New Industrial Development in the City of Lawrence

Question #13

Q13: Respondent Level of Satisfaction with

Site Layout and Architectural Design of New Industrial Development in Lawrence



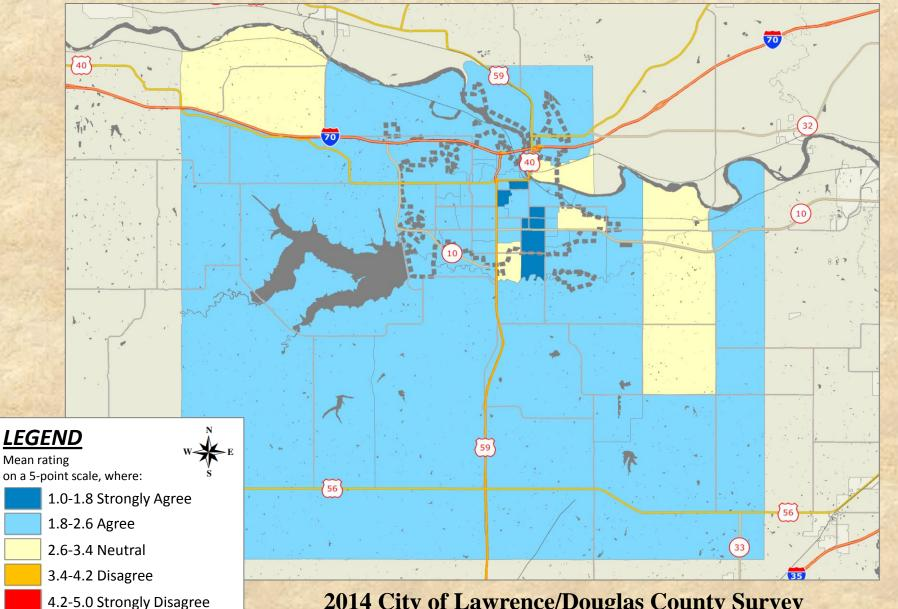
Other (no responses)

2014 City of Lawrence/Douglas County Survey

Respondent Level of Agreement with Retail Development

Question #15

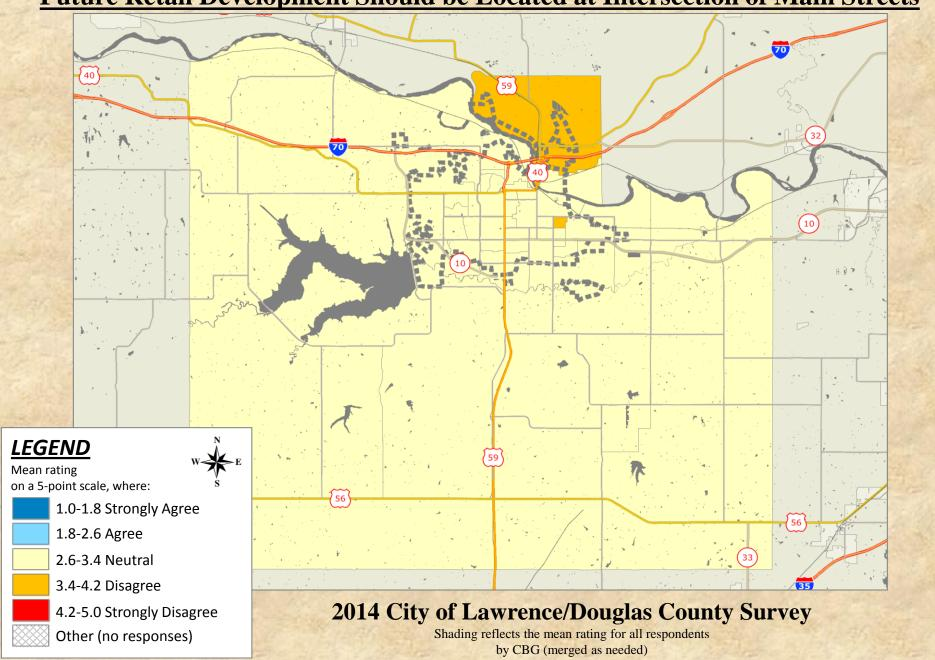
Q15a: Respondent Level of Agreement with Expansion of Retail Development Should be Supported in Downtown Area



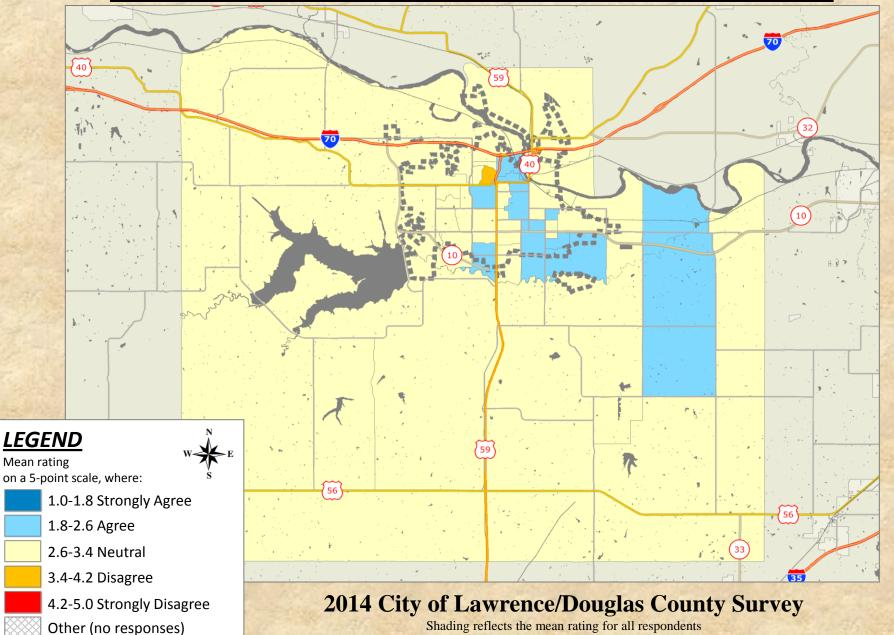
Other (no responses)

2014 City of Lawrence/Douglas County Survey

Q15b: Respondent Level of Agreement with <u>Future Retail Development Should be Located at Intersection of Main Streets</u>

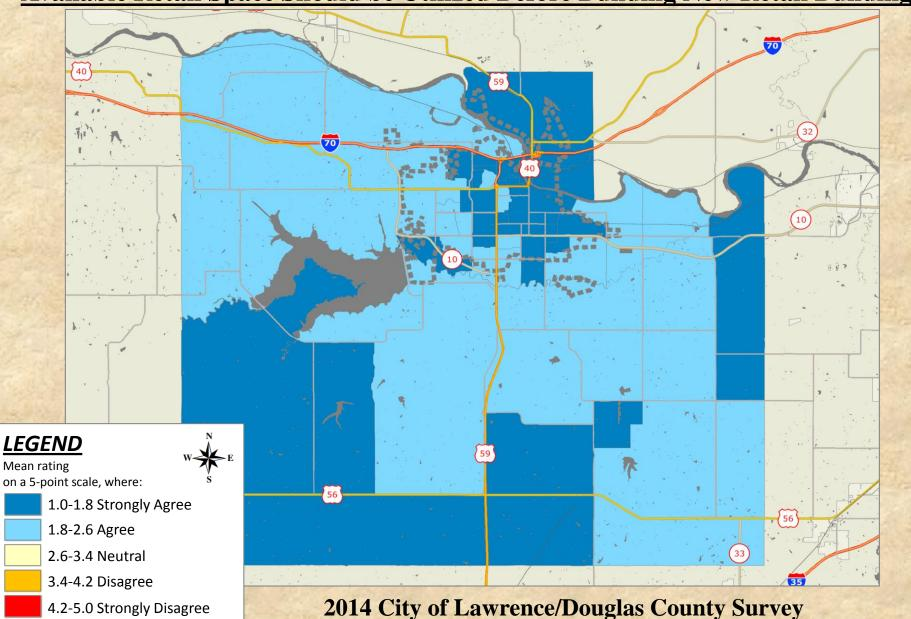


Q15c: Respondent Level of Agreement with Future Retail Development Should be Located in Small Centers



Q15d: Respondent Level of Agreement with

Available Retail Space Should be Utilized Before Building New Retail Buildings



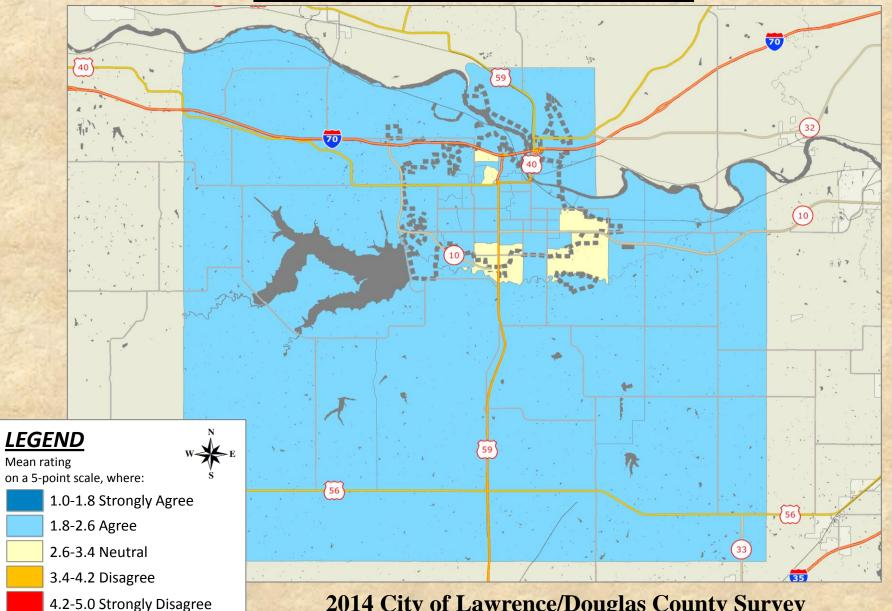
Other (no responses)

Respondent Level of Agreement with Future Development

Question #16

Q16a: Respondent Level of Agreement with **Agricultural Uses Maintained in the County LEGEND** Mean rating on a 5-point scale, where: 1.0-1.8 Strongly Agree 1.8-2.6 Agree 2.6-3.4 Neutral 3.4-4.2 Disagree 2014 City of Lawrence/Douglas County Survey 4.2-5.0 Strongly Disagree Shading reflects the mean rating for all respondents Other (no responses) by CBG (merged as needed)

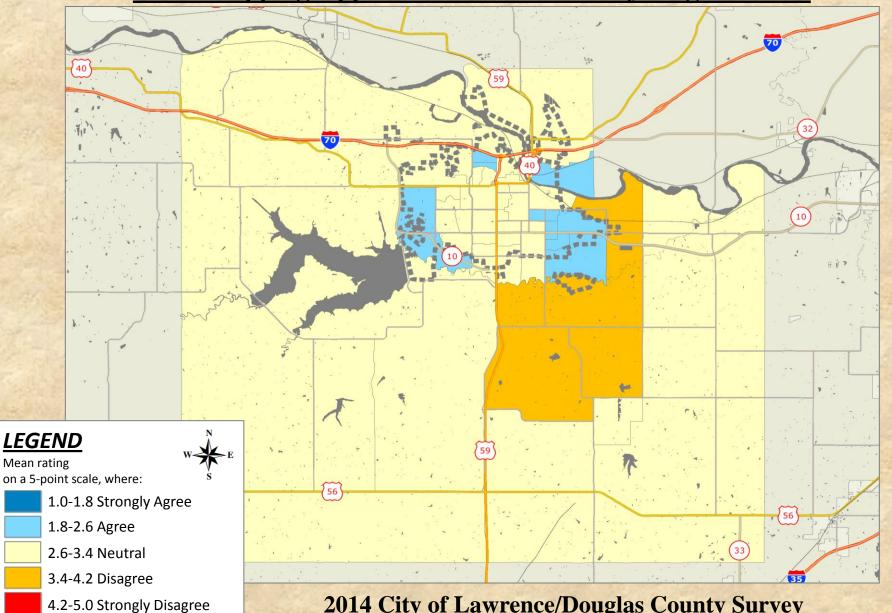
Q16b: Respondent Level of Agreement with **Major Development Inside City Limits**



Other (no responses)

2014 City of Lawrence/Douglas County Survey

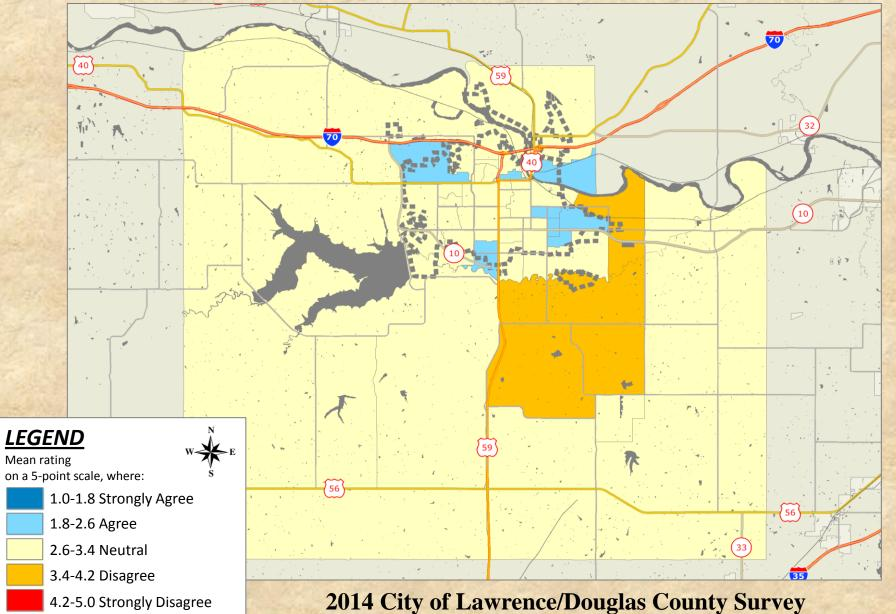
Q16c: Respondent Level of Agreement with More Shopping Opportunities in or Near my Neighborhood



Other (no responses)

2014 City of Lawrence/Douglas County Survey

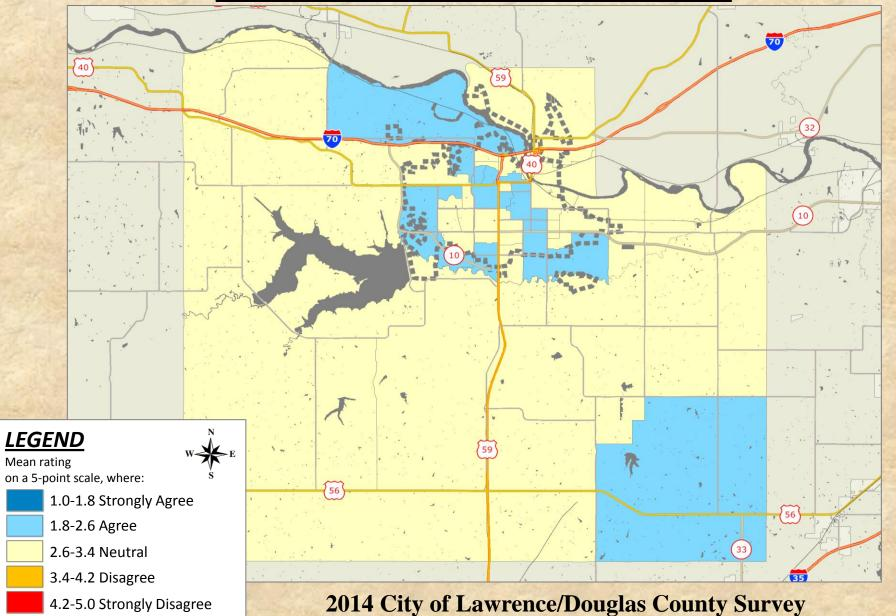
Q16d: Respondent Level of Agreement with **More Employment Centers Near Home**



Other (no responses)

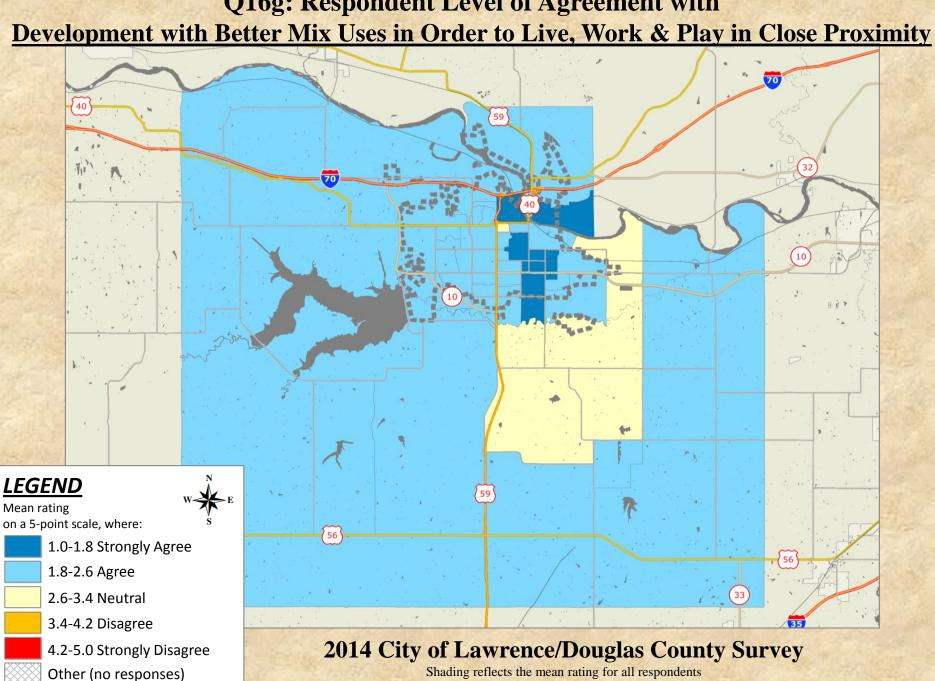
Q16e: Respondent Level of Agreement with **Modest Increase in Height of Development LEGEND** Mean rating on a 5-point scale, where: 1.0-1.8 Strongly Agree 1.8-2.6 Agree 2.6-3.4 Neutral 3.4-4.2 Disagree 2014 City of Lawrence/Douglas County Survey 4.2-5.0 Strongly Disagree Shading reflects the mean rating for all respondents Other (no responses) by CBG (merged as needed)

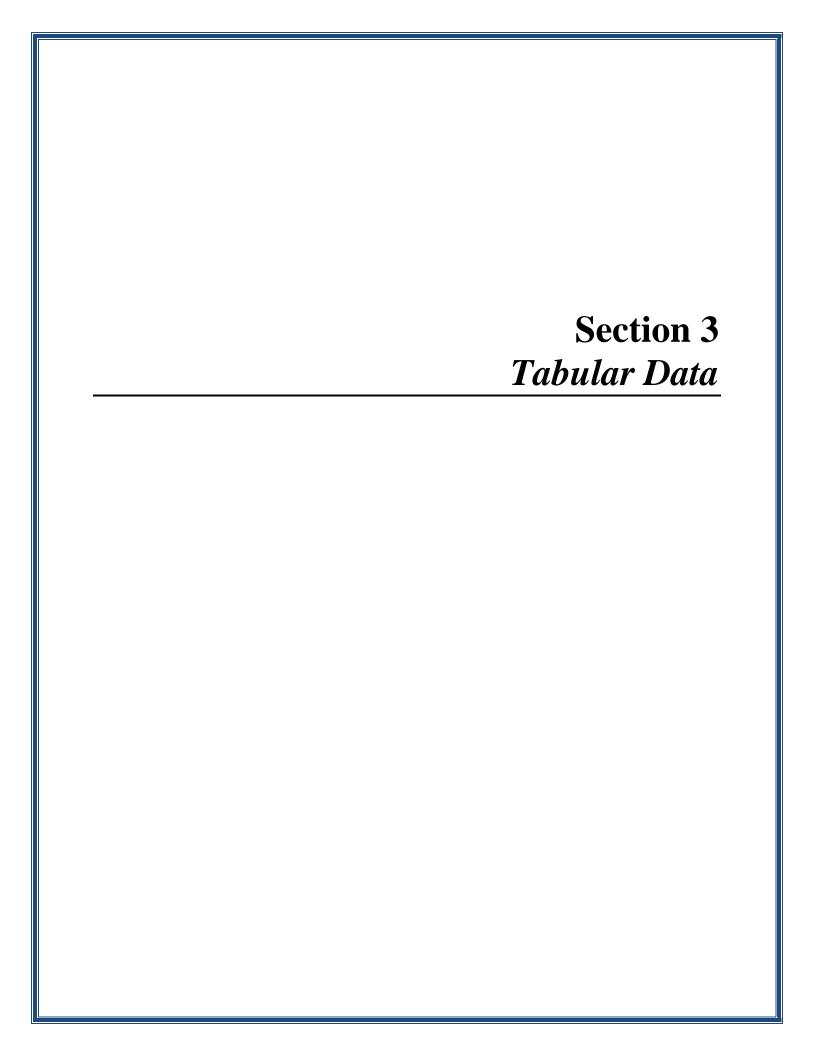
Q16f: Respondent Level of Agreement with **Downtown Accommodate More Development**



Other (no responses)

Q16g: Respondent Level of Agreement with





Do you live in the City of Lawrence or the Unincorporated Area of Douglas County?

Do you live in the City of Lawrence or the Unincorporated

Area of Douglas County?	Number	Percent
City of Lawrence	792	75.7 %
Unincorporated Area of Douglas County (Rural- Outside City Limits)	254	24.3 %
Total	1046	100.0 %

 $Missing\ Cases=0$

Q1. For each of the following issues in the City of Lawrence and the Unincorporated Area of Douglas County, please rate whether you feel the issue is very important, somewhat important, not sure or not important by circling the number to the right of each issue:

	Very important	Somewhat important	Not sure	Not important	Not provided
Q1a. Maintaining rural character	29.8%	39.2%	16.8%	11.8%	2.4%
Q1b. Preserving historic buildings	51.9%	38.0%	5.0%	3.9%	1.1%
Q1c. Revitalization of older city-center neighborhoods	40.5%	41.6%	11.9%	5.0%	1.1%
Q1d. Development of the Clinton Lake Area	16.7%	33.7%	21.2%	26.9%	1.4%
Q1e. Quality housing for all income groups	53.4%	29.9%	8.8%	6.9%	1.0%
Q1f. Walking and biking trails	45.3%	38.0%	7.3%	8.3%	1.1%
Q1g. Maintaining community identity.	46.7%	33.4%	14.8%	4.0%	1.1%
Q1h. Downtown stability	60.2%	27.3%	6.2%	5.3%	1.0%
Q1i. Transportation alternatives to the car	39.1%	33.7%	12.0%	14.3%	0.9%
Q1j. Availability of arts and cultural opportunities	38.1%	40.8%	10.9%	9.1%	1.1%
Q1k. Appearance of multi-family residential developments	24.9%	40.1%	20.8%	12.5%	1.7%
Q11. Incorporating natural areas into development projects	42.1%	32.2%	14.0%	10.7%	1.1%
Q1m. Creating employment opportunities	72.8%	20.9%	3.2%	2.1%	1.0%
Q1n. Parks, recreation, open space	57.3%	35.0%	4.5%	1.9%	1.3%
Q1o. Protecting high value farmland	44.6%	30.0%	16.9%	7.6%	0.9%
Q1p. Appearance of commercial areas	30.8%	50.6%	12.6%	5.1%	1.0%
Q1q. Managing future growth	58.0%	31.6%	6.6%	3.0%	0.8%
Q1r. Activities and housing for the Retirement Community	28.8%	46.8%	15.9%	7.2%	1.3%
Q1s. Other	12.8%	1.1%	0.6%	0.6%	85.0%

Q1. For each of the following issues in the City of Lawrence and the Unincorporated Area of Douglas County, please rate whether you feel the issue is very important, somewhat important, not sure or not important by circling the number to the right of each issue:(Without "Don't Know")

(N=1046)

	Very important	Somewhat important	Not sure	Not important
Q1a. Maintaining rural character	30.6%	40.2%	17.2%	12.0%
Q1b. Preserving historic buildings	52.5%	38.5%	5.0%	4.0%
Q1c. Revitalization of older city-center neighborhoods	41.0%	42.0%	12.0%	5.0%
Q1d. Development of the Clinton Lake Area	17.0%	34.2%	21.5%	27.3%
Q1e. Quality housing for all income groups	54.0%	30.2%	8.9%	6.9%
Q1f. Walking and biking trails	45.8%	38.4%	7.4%	8.4%
Q1g. Maintaining community identity.	47.2%	33.7%	15.0%	4.1%
Q1h. Downtown stability	60.8%	27.6%	6.3%	5.3%
Q1i. Transportation alternatives to the car	39.4%	33.9%	12.2%	14.5%
Q1j. Availability of arts and cultural opportunities	38.6%	41.3%	11.0%	9.2%
Q1k. Appearance of multi-family residential developments	25.3%	40.8%	21.2%	12.7%
Q11. Incorporating natural areas into development projects	42.5%	32.6%	14.1%	10.8%
Q1m. Creating employment opportunities	73.6%	21.1%	3.2%	2.1%
Q1n. Parks, recreation, open space	58.0%	35.5%	4.6%	1.9%
Q1o. Protecting high value farmland	45.0%	30.3%	17.1%	7.6%
Q1p. Appearance of commercial areas	31.1%	51.1%	12.7%	5.1%
Q1q. Managing future growth	58.5%	31.9%	6.6%	3.0%
Q1r. Activities and housing for the Retirement Community	29.2%	47.5%	16.1%	7.3%
Q1s. Other	85.4%	7.0%	3.8%	3.8%

©Leisure Vision/ETC Institute for the City of Lawrence/Douglas County (*WEIGHTED*)

Q1. Other

Q1S Other

ACTIVITIES FOR CHILDREN
ACTIVITIES FOR TEENS AND YOUTH
AFFORDABLE ACTIVITIES
VEEUDD VDI E DEC HUICING

AFFORDABLE ACTIVITIES
AFFORDABLE RES. HOUSING
AFFORDABLE/QUALITY HOUSING
AIRPORT TRANSPORTATION
ALTERNATIVE ENERGY SOURCES
ATTRACTING/SUPPORTING SML BUS

AVAILABILITY OF SOCIAL SERVICE AVOIDING SPRAWL

BAR SCENE FOR OLDER GENERATION BE MORE RECEPTIVE TO BIG BOX BETTER BIKE SYSTEMS ON ROADS BIKE LANE FROM LAWRENCE-LONE S

BIKE LANES ON ROADS

BIKING

BONDING IMPACT ON THE RETIRED BROADBAND/HIGHSPEED INTERNET

CITYWIDE RECYCLING

CLEAN WATER, AIR AND SOIL

CODE ENFORCEMENT COMMUNITY GARDEN CONTAINING CITY SPRAWL

CURB GROWTH OF BIG BOX COMPANI CURBSIDE RECYCLING WITH COUNTY DEVEL. NEED DECENT APPEARANCE

DIVERSITY OF POPULATION

DO AWAY WITH PARKING METERS DOWNTOWN FAMILY FRIENDLY

EAST LAWRENCE DEVELOPMENT

EAST LAWRENCE POOL ECONOMIC DEVELOPMENT ECONOMIC DEVELOPMENT

ECONOMIC STIMULUS

ELEMENTARY SCHOOLS IN RURAL AR

EMBRASE EDUCATION ENCOURAGE BUSINESS

FENCED IN DOG PARK

ENCOURAGE DOWNTOWN BUSINESS ENDING DEVELOPER DOMINANCE ENVIRONMENTAL CONCERNS FAMILY FRIENDLY ACTIVITY

FINISH BY PASS FIX OUR ROADS

FIXING OUR POT HOLE FILLED STS

FUNDING FOR COMMUNITY
FUNDING LAW ENFORCEMENT
GROWTH W/DECENT WAGES

HIGH QUALITY WATER SUPPLY

HOMELESS ISSUES HOUSING FOR LAW INCOME CHANGE

IMPROVED TRAFFIC FLOW

IMPROVED TRAFFIC FLOW IMPROVEMENT OF COUNTY/RURAL RD

INVESTMENT IN SOCIAL SERVICES
KEEP LAWRENCE IN LAWRENCE

KEEPING COST OF LIVING DOWN KEEPING DVLPRS FRM RNNING CITY KEEPING LAWRENCE AFFORDABLE LESS APARTMENT DEVELOPMENT

LESS GOV'T INTRUSION LESS GOVERNMENT

LIMITING RURAL DEVELOPMENT

LIMITS DEVELOPMENT

LIVING WAGE

LOWER HEIGHT OF GREEN SPACE

LOWER PROPERTY TAX

LOWER PROPERTY/INCOME TAXES

MAINTAIN AFFORDABLE TAXES
MAINTAIN COMPETITIVE TAX RATES

MAINTAIN STRONG PROPERTY

MAINTAIN WILD SPACES

MAINTAIN WILD STACES

MAINTAINING AVAIL. INDUST BLVD

MAINTAINING INFRASTRUCTURE

MAINTAINING INTEGRITY OF COMMU

MAINTAINING NEIGHBORHOOD SCHLS

MANAGING PROPERTY TAX MANDATORY EXERCISE

MEDICAL SERVICES

MINIMIZE KU ATHLETICS INFLUENC

MORE BIKE LANES MORE FLOWERS MORE PARKS

NEW BUSINESS INCENTIVES NIGHT LINE BUS SERVICE

NO APARTMENTS IN NEIGHBORHOOD

NO BUS TRANSIT NO MORE GROWTH NO NEW APT COMPLEX

NO RESPONSE NO RESPONSE NO RESPONSE NO RESPONSE NO RESPONSE NO RESPONSE NO RESPONSE

NO RESPONSE NO RESPONSE NO RESPONSE

NO RESPONSE NO RESPONSE

Q1. Other

Q1S Other

NO RESPONSE

NOT GROWING BIGGER

NOT OVER DOING ALL OF THE ABOV

NOT USING RURAL FOR ECON EXPAN

PARKING DOWNTOWN - FREE WEEKEN

PAVE ROADS

POLICE/PUBLIC SAFETY

PREPARE FOR CLIMATE CHANGE

PROMOTING WATER CONSERVATION

PROMOTION OF SAFE REC AREAS

PROPERTY TAXES

PUBLIC EDUCATION

PUBLIC SCHOOLS

PUBLIC SCHOOLS

PUBLIC SPORTS VALUES

RAMP ON BYPASS @ WAKURSA STOP

RECYCLING AWARENESS

REGULATION OF CEDAR TREES

REPARING STREETS

RESIDENTIAL SIDEWALK REPAIRS

ROAD MAINTENANCE

ROUND ABOUTS

RURAL INTERNET

SAFETY

SAFETY ON K-10

SCHOOLS

SET GROWTH LIMITS

SIGN CODE IMPROVEMENTS

SINGLE FAMILY HOUSING

SMALL BUSINESS DEVELOPMENT

STILL NEED A GROCERY STORE

STOP HIGH RISES IN DOWNTOWN

STOP URBAN SPRAWL

STRANGER RELATIONSHIP WITH KU

STREET CONDITIONS

STREET REPAIR

STRONG SCHOOLS

SUPPORT NEEDS OF RESIDENTIAL A

SUSTAINABILITY

SUSTAINABILITY AND RESILIENCE

TAX BURDEN IS TOO HIGH

TAXES

TIMING TRAFFIC SIGNALS BETTER

TOO MANY APARTMENT COMPLEXES

TRAFFIC

TRAFFIC FLOW AROUND BUSES

TRAFFIC FLOW, TRAFFIC LIGHTS

TRAFFIC SIGNALS/TRAFFIC FLOW

TRANSPARENCY IN GOVERNMENT

WASTING MONEY ON BAD STUDIES

WATER

WATER QUALITY

WE DON'T NEED MORE ROUNDABOUTS

YOUTH AREAS

Q2. Which FOUR of the issues from the list in Question #1 do you feel are most important to be addressed in the City of Lawrence and Unincorporated Area of Douglas County

Q2. Most Important	Number	Percent
Maintaining rural character	55	5.3 %
Preserving historic buildings	41	3.9 %
Revitalization of older city-center neighborhoods	35	3.3 %
Development of the Clinton Lake Area	14	1.3 %
Quality housing for all income groups	136	13.0 %
Walking and biking trails	32	3.1 %
Maintaining community identity	57	5.4 %
Downtown stability	104	9.9 %
Transportation alternatives to the car	27	2.6 %
Availability of arts and cultural opportunities	13	1.2 %
Appearance of multi-family residential developments	5	0.5 %
Incorporating natural areas into development projects	16	1.5 %
Creating employment opportunities	254	24.3 %
Parks, recreation, open space	18	1.7 %
Protecting high value farmland	37	3.5 %
Appearance of commercial areas	6	0.6 %
Managing future growth	72	6.9 %
Activities and housing for the Retirement Community	16	1.5 %
Other	51	4.9 %
None chosen	57	5.4 %
Total	1046	100.0 %

Missing Cases = 0

Q2. Which FOUR of the issues from the list in Question #1 do you feel are most important to be addressed in the City of Lawrence and Unincorporated Area of Douglas County

Q2. 2nd Important	Number	Percent
Maintaining rural character	37	3.5 %
Preserving historic buildings	37	3.5 %
Revitalization of older city-center neighborhoods	44	4.2 %
Development of the Clinton Lake Area	29	2.8 %
Quality housing for all income groups	103	9.8 %
Walking and biking trails	51	4.9 %
Maintaining community identity	43	4.1 %
Downtown stability	141	13.5 %
Transportation alternatives to the car	57	5.4 %
Availability of arts and cultural opportunities	34	3.3 %
Appearance of multi-family residential developments	18	1.7 %
Incorporating natural areas into development projects	21	2.0 %
Creating employment opportunities	145	13.9 %
Parks, recreation, open space	60	5.7 %
Protecting high value farmland	46	4.4 %
Appearance of commercial areas	12	1.1 %
Managing future growth	66	6.3 %
Activities and housing for the Retirement Community	27	2.6 %
Other	12	1.1 %
None chosen	63	6.0 %
Total	1046	100.0 %

Missing Cases = 0

Q2. Which FOUR of the issues from the list in Question #1 do you feel are most important to be addressed in the City of Lawrence and Unincorporated Area of Douglas County

Q2. 3rd Important	Number	Percent
Maintaining rural character	21	2.0 %
Preserving historic buildings	38	3.6 %
Revitalization of older city-center neighborhoods	48	4.6 %
Development of the Clinton Lake Area	22	2.1 %
Quality housing for all income groups	61	5.8 %
Walking and biking trails	65	6.2 %
Maintaining community identity	39	3.7 %
Downtown stability	100	9.6 %
Transportation alternatives to the car	65	6.2 %
Availability of arts and cultural opportunities	48	4.6 %
Appearance of multi-family residential developments	13	1.2 %
Incorporating natural areas into development projects	48	4.6 %
Creating employment opportunities	103	9.8 %
Parks, recreation, open space	79	7.6 %
Protecting high value farmland	60	5.7 %
Appearance of commercial areas	33	3.2 %
Managing future growth	94	9.0 %
Activities and housing for the Retirement Community	21	2.0 %
Other	8	0.8 %
None chosen	80	7.6 %
Total	1046	100.0 %

Missing Cases = 0

Q2. Which FOUR of the issues from the list in Question #1 do you feel are most important to be addressed in the City of Lawrence and Unincorporated Area of Douglas County

Q2. 4th Important	Number	Percent
Maintaining rural character	30	2.9 %
Preserving historic buildings	49	4.7 %
Revitalization of older city-center neighborhoods	50	4.8 %
Development of the Clinton Lake Area	28	2.7 %
Quality housing for all income groups	54	5.2 %
Walking and biking trails	49	4.7 %
Maintaining community identity	51	4.9 %
Downtown stability	58	5.5 %
Transportation alternatives to the car	46	4.4 %
Availability of arts and cultural opportunities	64	6.1 %
Appearance of multi-family residential developments	28	2.7 %
Incorporating natural areas into development projects	49	4.7 %
Creating employment opportunities	77	7.4 %
Parks, recreation, open space	76	7.3 %
Protecting high value farmland	49	4.7 %
Appearance of commercial areas	27	2.6 %
Managing future growth	108	10.3 %
Activities and housing for the Retirement Community	40	3.8 %
Other	17	1.6 %
None chosen	96	9.2 %
Total	1046	100.0 %

Missing Cases = 0

Q2. Which FOUR of the issues from the list in Question #1 do you feel are most important to be addressed in the City of Lawrence and Unincorporated Area of Douglas County (Top Four)

Q2. Most Important	Number	Percent
Creating employment opportunities	579	55.4 %
Downtown stability	403	38.5 %
Quality housing for all income groups	354	33.8 %
Managing future growth	340	32.5 %
Parks, recreation, open space	233	22.3 %
Walking and biking trails	197	18.8 %
Transportation alternatives to the car	195	18.6 %
Protecting high value farmland	192	18.4 %
Maintaining community identity	190	18.2 %
Revitalization of older city-center neighborhoods	177	16.9 %
Preserving historic buildings	165	15.8 %
Availability of arts and cultural opportunities	159	15.2 %
Maintaining rural character	143	13.7 %
Incorporating natural areas into development projects	134	12.8 %
Activities and housing for the Retirement Community	104	9.9 %
Development of the Clinton Lake Area	93	8.9 %
Other	88	8.4 %
Appearance of commercial areas	78	7.5 %
Appearance of multi-family residential developments	64	6.1 %
None chosen	57	5.4 %
Total	3945	

Number of Cases = 1046 Number of Responses = 3945 Average Number Of Responses Per Case = 3.8 Number Of Cases With At Least One Response = 1046 Response Percent = 100.0 %

Q3. Community Vision. Several statements about the future of Lawrence and the Unincorporated Area of Douglas County are listed below. Using a scale from "1" to "5", where "1" means "Strongly AGREE" and "5" means "Strongly DISAGREE", please indicate your level of agreement with the following:

	Strongly agree	Agree	Neutral	Disagree	Strongly disagree	Don't Know
Q3a. A stronger community identity	17.0%	40.9%	34.1%	4.0%	1.1%	2.8%
Q3b. More attractive City entrances	11.7%	35.1%	39.2%	9.9%	2.7%	1.4%
Q3c. More parks and open space	22.8%	44.8%	25.1%	3.7%	1.5%	1.9%
Q3d. More sidewalks, walking paths, and trails	34.2%	36.3%	20.7%	5.4%	2.1%	1.2%
Q3e. More bicycle paths and routes	30.6%	29.7%	26.6%	8.0%	3.4%	1.6%
Q3f. More restaurants, entertainment and cultural activities downtown	13.7%	30.9%	36.4%	13.7%	4.0%	1.3%
Q3g. More housing in and around downtown	8.6%	22.8%	44.8%	17.3%	5.2%	1.2%
Q3h. More affordable housing within the City	34.6%	34.2%	22.8%	4.9%	1.8%	1.6%
Q3i. More employment opportunities	60.9%	29.2%	7.4%	1.0%	0.7%	1.0%
Q3j. Better protection of natural resources	38.6%	37.6%	17.9%	2.9%	1.4%	1.6%
Q3k. Expanded public transportation	24.8%	28.2%	30.0%	8.7%	6.6%	1.7%
Q31. More recreational opportunities around Clinton Lake	13.9%	26.1%	38.7%	14.1%	5.9%	1.3%
Q3m. More activities for teenagers	19.7%	37.9%	35.9%	3.7%	1.7%	1.1%
Q3n. More activities for seniors	14.0%	37.2%	41.8%	4.3%	1.3%	1.4%
Q3o. Improved access to local foods	23.2%	36.9%	31.5%	4.7%	2.2%	1.4%
Q3p. Better management of growth	36.1%	34.4%	22.2%	4.3%	1.5%	1.4%
Q3q. Maintaining the rural character of the County	22.3%	34.8%	31.7%	8.1%	2.0%	1.1%
Q3r. New or expanded conference space	5.1%	19.1%	48.2%	19.1%	6.9%	1.6%
Q3s. Multi-use neighborhoods	7.5%	29.6%	46.3%	11.0%	3.3%	2.3%

Q3. Community Vision. Several statements about the future of Lawrence and the Unincorporated Area of Douglas County are listed below. Using a scale from "1" to "5", where "1" means "Strongly AGREE" and "5" means "Strongly DISAGREE", please indicate your level of agreement with the following:

	Strongly agree	Agree	Neutral	Disagree	Strongly disagree	Don't Know
Q3t. Riverfront development with a mix of uses, public-access and activities	20.4%	39.1%	30.7%	5.4%	2.9%	1.6%
Q3u. More arts and cultural opportunities	16.0%	37.1%	33.4%	8.3%	3.7%	1.5%
Q3v. Development of the communications network (fiber)	32.3%	31.6%	28.7%	4.0%	1.5%	1.8%
Q3w. Stronger retirement community	14.2%	32.6%	44.6%	5.2%	1.6%	1.7%
Q3x. Other	7.5%	0.8%	1.3%	0.1%	0.6%	89.8%

Q3. Community Vision. Several statements about the future of Lawrence and the Unincorporated Area of Douglas County are listed below. Using a scale from "1" to "5", where "1" means "Strongly AGREE" and "5" means "Strongly DISAGREE", please indicate your level of agreement with the following:(Without "Don't Know")

	Strongly agree	Agree	Neutral	Disagree	Strongly disagree
Q3a. A stronger community identity	17.5%	42.1%	35.1%	4.1%	1.2%
Q3b. More attractive City entrances	11.8%	35.6%	39.8%	10.1%	2.7%
Q3c. More parks and open space	23.3%	45.7%	25.6%	3.8%	1.6%
Q3d. More sidewalks, walking paths, and trails	34.7%	36.8%	21.0%	5.4%	2.1%
Q3e. More bicycle paths and routes	31.1%	30.2%	27.0%	8.2%	3.5%
Q3f. More restaurants, entertainment and cultural activities downtown	13.9%	31.3%	36.9%	13.9%	4.1%
Q3g. More housing in and around downtown	8.7%	23.1%	45.4%	17.5%	5.2%
Q3h. More affordable housing within the City	35.2%	34.8%	23.2%	5.0%	1.8%
Q3i. More employment opportunities	61.5%	29.4%	7.4%	1.0%	0.7%
Q3j. Better protection of natural resources	39.3%	38.2%	18.2%	2.9%	1.5%
Q3k. Expanded public transportation	25.2%	28.7%	30.5%	8.9%	6.7%
Q31. More recreational opportunities around Clinton Lake	14.1%	26.5%	39.2%	14.2%	6.0%
Q3m. More activities for teenagers	19.9%	38.3%	36.3%	3.8%	1.7%
Q3n. More activities for seniors	14.2%	37.7%	42.4%	4.4%	1.4%
Q3o. Improved access to local foods	23.6%	37.4%	32.0%	4.8%	2.2%
Q3p. Better management of growth	36.7%	34.9%	22.5%	4.4%	1.6%
Q3q. Maintaining the rural character of the County	22.5%	35.2%	32.1%	8.2%	2.0%
Q3r. New or expanded conference space	5.2%	19.4%	49.0%	19.4%	7.0%

Q3. Community Vision. Several statements about the future of Lawrence and the Unincorporated Area of Douglas County are listed below. Using a scale from "1" to "5", where "1" means "Strongly AGREE" and "5" means "Strongly DISAGREE", please indicate your level of agreement with the following:(Without "Don't Know")

	Strongly agree	Agree	Neutral	Disagree	Strongly disagree
Q3s. Multi-use neighborhoods	7.6%	30.3%	47.4%	11.3%	3.4%
Q3t. Riverfront development with a mix of uses, public-access and activities	20.7%	39.7%	31.2%	5.4%	2.9%
Q3u. More arts and cultural opportunities	16.2%	37.7%	33.9%	8.4%	3.8%
Q3v. Development of the communications network (fiber)	32.9%	32.2%	29.2%	4.1%	1.6%
Q3w. Stronger retirement community	14.5%	33.2%	45.4%	5.3%	1.7%
Q3x. Other	72.9%	7.5%	13.1%	0.9%	5.6%

Q3. Other

~ ~ ~ ~	~ .
()3X	Other

1GOOD FIBER COMPANY	I-70 INDUSTRIAL PARK	NO RESPONSE
AFFORDABLE CITY SERVICES	IMPROVE PUBLIC SCHOOLS	NO RESPONSE
ALLOW PERSONAL EXPRESSION	IMPROVED SAFETY FOR PEDESTRIAN	NO RESPONSE
BAID MORE OFF K-10 EAST LAWREN	INCREASED SAFETY NET SERVICES	NO RESPONSE
BAN PANHANDLING	LAWRENCE BUS SYSTEM	NO RESPONSE
BETTER ACCESS THROUGH TOWN	LAWRENCE IS NOT BUS. FRIENDLY	NO RESPONSE
BETTER CEMETERY	LEAVE RURAL FARMLAND ALONE	NO RESPONSE
BETTER TRAFFIC MANAGEMENT	LEGALIZE HEMP	NO RESPONSE
BETTER TRAFFIC MGMT	LESS APARTMENT DEVELOPMENT	NO ROUND ABOUTS
BETTER USAGE OF FUNDS FOR RDS	LESS GOVT WASTE	NOT DESTROYING HISTORIC CHARAC
BIKE LANE FROM LAWRENCE TO LON	LESS TAXES	PARKING DOWNTOWN
BLUE COLLAR JOBS	LIVING WAGE	PAY ATTENTION TO NORTH EAST
BRING BACK TRAM	LOWER COST OF LIVING	PHYSICAL DISABILITY COMMUNITY
CLEANER DRINKING WATER	LOWER TAXES	POPULARITY OF YOGA PANTS
COMMUNITY GARDEN	LOWER TAXES - PROPERTY TAXES	PRESERVING HERITAGE
COMMUNITY INPUT ON DEVELOPMENT	MAINTAINING NEIGHBORHOOD SCHLS	PUBLIC EDUCATION
COUNTY ROAD IMPROVEMENTS	MORE IN-FILL DEVELOPMENT	QUIT SPENDING ALL MY MONEY
CRIME PREVENTION	MORE LOCAL RETAIL DOWNTOWN	RECYCLING AWARENESS
CURBSIDE RECYCLING WITH COUNTY	MORE LOCALLY OWNED RETAIL	ROUND ABOUTS
DECISIONS BASED ON FACTS	MORE PRACTICAL BUSINESSES	RURAL ACCESS TO INTERNET
DEVELOPING N LAWRENCE RETAIL	MORE STREETS CROSSING CITY	RURAL ROAD IMPROVEMENT
DIVERSE POPULATION	MORE STUFF FOR YOUNG CHILDREN	SCHOOLS
DOWNTOWN NEEDS TO BE MORE	MORE SUSTAINABILITY	SECOND TIER PRO SPORTS TEAM
EASIER ACCESS TO I-70	NEED MORE STUFF IN E LAWRENCE	STOP DISCOURAGING GROWTH
ECONOMIC DEVELOPMENT	NIGHT TIME BUS SERVICES	STOP GIVING AWAY TAX DOLLARS
ECONOMIC DIVERSIFICATION	NO RESPONSE	STOP LIMITING BIG BOX STORES
EXPANSION OF DOWNTOWN LAWRENCE	NO RESPONSE	STOP REGULATION AND FEE PERMIT
FAMILY ACTIVITIES	NO RESPONSE	SUSTAINABILITY
FENCED IN DOG PARK	NO RESPONSE	TAX BREAKS FOR BUSINESS
FINANCIAL TRAINING FOR YOUTH	NO RESPONSE	TAX INCENTIVES FOR NEW BUSINES
FIX OUR ROADS	NO RESPONSE	TIMING TRAFFIC SIGNALS BETTER
FREE UNIVERSAL HEALTH CARE	NO RESPONSE	TRAFFIC FLOW, TRAFFIC LIGHTS
FUNDING LAW ENFORCEMENT	NO RESPONSE	TRAFFIC SIGNAL/TRAFFIC FLOW
GREEN SPACE	NO RESPONSE	WATER QUALITY MAINTENANCE
GROCERY STORE NORTH LAWRENCE	NO RESPONSE	WE NEED TO ALLOW MORE BUSINESS
HEALTH SERVICES	NO RESPONSE	

Q4. Which FOUR of the statements from the list in Question #3 do you feel best represent YOUR VISION for the FUTURE of the City of Lawrence and the Unincorporated Area of Douglas County?

Q4. Best Represent	Number	Percent
A stronger community identity	37	3.5 %
More attractive City entrances	13	1.2 %
More parks and open space	28	2.7 %
More sidewalks, walking paths, and trails	45	4.3 %
More bicycle paths and routes	14	1.3 %
More restaurants, entertainment and cultural activities downtown	29	2.8 %
More housing in and around downtown	16	1.5 %
More affordable housing within the City	100	9.6 %
More employment opportunities	295	28.2 %
Better protection of natural resources	48	4.6 %
Expanded public transportation	19	1.8 %
More recreational opportunities around Clinton Lake	14	1.3 %
More activities for teenagers	22	2.1 %
More activities for seniors	4	0.4 %
Improved access to local foods	13	1.2 %
Better management of growth	82	7.8 %
Maintaining the rural character of the County	40	3.8 %
New or expanded conference space	1	0.1 %
Multi-use neighborhoods	8	0.8 %
Riverfront development with a mix of uses, public-access and activities	14	1.3 %
More arts and cultural opportunities	13	1.2 %
Development of the communications network (fiber)	51	4.9 %
Stronger retirement community	17	1.6 %
Other	48	4.6 %
No response	75	7.2 %
Total	1046	100.0 %

Q4. Which FOUR of the statements from the list in Question #3 do you feel best represent YOUR VISION for the FUTURE of the City of Lawrence and the Unincorporated Area of Douglas County?

Q4, 2nd Best Represent	Number	Percent
A stronger community identity	20	1.9 %
More attractive City entrances	15	1.4 %
More parks and open space	32	3.1 %
More sidewalks, walking paths, and trails	56	5.4 %
More bicycle paths and routes	52	5.0 %
More restaurants, entertainment and cultural activities downtown	26	2.5 %
More housing in and around downtown	20	1.9 %
More affordable housing within the City	105	10.0 %
More employment opportunities	138	13.2 %
Better protection of natural resources	66	6.3 %
Expanded public transportation	45	4.3 %
More recreational opportunities around Clinton Lake	33	3.2 %
More activities for teenagers	43	4.1 %
More activities for seniors	19	1.8 %
Improved access to local foods	28	2.7 %
Better management of growth	84	8.0 %
Maintaining the rural character of the County	43	4.1 %
New or expanded conference space	10	1.0 %
Multi-use neighborhoods	7	0.7 %
Riverfront development with a mix of uses, public-access and activities	39	3.7 %
More arts and cultural opportunities	12	1.1 %
Development of the communications network (fiber)	43	4.1 %
Stronger retirement community	19	1.8 %
Other	6	0.6 %
No response	85	8.1 %
Total	1046	100.0 %

Q4. Which FOUR of the statements from the list in Question #3 do you feel best represent YOUR VISION for the FUTURE of the City of Lawrence and the Unincorporated Area of Douglas County?

Q4. 3rd Best Represent	Number	Percent
A stronger community identity	18	1.7 %
More attractive City entrances	27	2.6 %
More parks and open space	30	2.9 %
More sidewalks, walking paths, and trails	67	6.4 %
More bicycle paths and routes	38	3.6 %
More restaurants, entertainment and cultural activities downtown	28	2.7 %
More housing in and around downtown	18	1.7 %
More affordable housing within the City	45	4.3 %
More employment opportunities	90	8.6 %
Better protection of natural resources	60	5.7 %
Expanded public transportation	46	4.4 %
More recreational opportunities around Clinton Lake	28	2.7 %
More activities for teenagers	47	4.5 %
More activities for seniors	30	2.9 %
Improved access to local foods	35	3.3 %
Better management of growth	83	7.9 %
Maintaining the rural character of the County	35	3.3 %
New or expanded conference space	12	1.1 %
Multi-use neighborhoods	23	2.2 %
Riverfront development with a mix of uses, public-access and activities	48	4.6 %
More arts and cultural opportunities	30	2.9 %
Development of the communications network (fiber)	69	6.6 %
Stronger retirement community	23	2.2 %
Other	7	0.7 %
No response	109	10.4 %
Total	1046	100.0 %

Q4. Which FOUR of the statements from the list in Question #3 do you feel best represent YOUR VISION for the FUTURE of the City of Lawrence and the Unincorporated Area of Douglas County?

Q4. 4th Best Represent	Number	Percent
A stronger community identity	16	1.5 %
More attractive City entrances	29	2.8 %
More parks and open space	30	2.9 %
More sidewalks, walking paths, and trails	49	4.7 %
More bicycle paths and routes	47	4.5 %
More restaurants, entertainment and cultural activities downtown	25	2.4 %
More housing in and around downtown	13	1.2 %
More affordable housing within the City	60	5.7 %
More employment opportunities	47	4.5 %
Better protection of natural resources	60	5.7 %
Expanded public transportation	38	3.6 %
More recreational opportunities around Clinton Lake	27	2.6 %
More activities for teenagers	44	4.2 %
More activities for seniors	20	1.9 %
Improved access to local foods	42	4.0 %
Better management of growth	67	6.4 %
Maintaining the rural character of the County	39	3.7 %
New or expanded conference space	20	1.9 %
Multi-use neighborhoods	14	1.3 %
Riverfront development with a mix of uses, public-access and activities	71	6.8 %
More arts and cultural opportunities	37	3.5 %
Development of the communications network (fiber)	56	5.4 %
Stronger retirement community	33	3.2 %
Other	11	1.1 %
No response	151	14.4 %
Total	1046	100.0 %

Q4. Which FOUR of the statements from the list in Question #3 do you feel best represent YOUR VISION for the FUTURE of the City of Lawrence and the Unincorporated Area of Douglas County? (Top Four)

Q4. Best Represent	Number	Percent
More employment opportunities	570	54.5 %
Better management of growth	316	30.2 %
More affordable housing within the City	310	29.6 %
Better protection of natural resources	234	22.4 %
Development of the communications network (fiber)	219	20.9 %
More sidewalks, walking paths, and trails	217	20.7 %
Riverfront development with a mix of uses, public-access and activities	172	16.4 %
Maintaining the rural character of the County	157	15.0 %
More activities for teenagers	156	14.9 %
More bicycle paths and routes	151	14.4 %
Expanded public transportation	148	14.1 %
More parks and open space	120	11.5 %
Improved access to local foods	118	11.3 %
More restaurants, entertainment and cultural activities downtown	108	10.3 %
More recreational opportunities around Clinton Lake	102	9.8 %
Stronger retirement community	92	8.8 %
More arts and cultural opportunities	92	8.8 %
A stronger community identity	91	8.7 %
More attractive City entrances	84	8.0 %
No response	75	7.2 %
More activities for seniors	73	7.0 %
Other	72	6.9 %
More housing in and around downtown	67	6.4 %
Multi-use neighborhoods	52	5.0 %
New or expanded conference space	43	4.1 %
Total	3839	

Number of Cases = 1046 Number of Responses = 3839 Average Number Of Responses Per Case = 3.7 Number Of Cases With At Least One Response = 1046 Response Percent = 100.0 %

Q5. Using a scale of "5 to "1" where "5" is a Major Strength and "1" is a Major Weakness, please rate each of the following aspects of life in the City of Lawrence and Unincorporated Areas of Douglas County.

	Major strength	Strength	Neutral	Weakness	Major weakness	Don't Know
Q5a. Availability of arts, music and cultural amenities	34.3%	45.0%	16.4%	2.1%	0.2%	1.9%
Q5b. Availability of retail choices	6.4%	38.0%	29.0%	20.3%	4.4%	1.9%
Q5c. Existing sidewalk network	3.8%	30.8%	41.6%	19.1%	2.9%	1.8%
Q5d. Protection of natural resources	3.4%	25.3%	52.8%	14.1%	2.0%	2.4%
Q5e. Public transportation	4.8%	32.4%	43.2%	15.2%	2.7%	1.7%
Q5f. Character of neighborhoods	9.0%	44.2%	33.7%	10.3%	0.8%	2.0%
Q5g. Availability of housing choices	4.6%	25.7%	39.6%	23.6%	4.5%	2.0%
Q5h. Availability of parks and open space	13.3%	54.7%	23.3%	6.1%	0.7%	1.9%
Q5i. Employment opportunities	3.9%	9.4%	35.3%	32.5%	17.3%	1.6%
Q5j. Historic buildings and areas	14.2%	49.5%	30.4%	3.9%	0.3%	1.6%
Q5k. Rate of growth	3.3%	21.9%	49.2%	18.0%	5.4%	2.3%
Q51. Unique local identity	32.9%	40.7%	21.6%	2.9%	0.2%	1.7%
Q5m. Opportunities for community involvement	18.6%	45.7%	27.5%	5.6%	0.8%	1.7%
Q5n. Attention to environmental issues	10.2%	35.6%	37.8%	11.5%	2.6%	2.4%
Q5o. Downtown	46.9%	34.6%	11.3%	4.4%	1.2%	1.5%
Q5p. Population growth	4.0%	22.1%	55.4%	11.7%	3.9%	2.9%
Q5q. Presence of family farms	10.3%	33.0%	38.8%	12.3%	3.7%	1.8%
Q5r. Quality of life	28.2%	52.4%	14.2%	2.7%	0.9%	1.6%
Q5s. Existing roadway network	5.7%	29.1%	31.0%	23.5%	8.8%	1.9%
Q5t. Other	1.3%	0.5%	1.1%	1.4%	5.3%	90.4%

Q5. Using a scale of "5 to "1" where "5" is a Major Strength and "1" is a Major Weakness, please rate each of the following aspects of life in the City of Lawrence and Unincorporated Areas of Douglas County. (Without "Don't Know")

	Major strength	Strength	Neutral	Weakness	Major weakness
Q5a. Availability of arts, music and cultural amenities	35.0%	45.9%	16.8%	2.1%	0.2%
Q5b. Availability of retail choices	6.5%	38.8%	29.5%	20.7%	4.5%
Q5c. Existing sidewalk network	3.9%	31.4%	42.4%	19.5%	2.9%
Q5d. Protection of natural resources	3.5%	26.0%	54.1%	14.4%	2.1%
Q5e. Public transportation	4.9%	33.0%	44.0%	15.5%	2.7%
Q5f. Character of neighborhoods	9.2%	45.1%	34.4%	10.5%	0.8%
Q5g. Availability of housing choices	4.7%	26.2%	40.4%	24.1%	4.6%
Q5h. Availability of parks and open space	13.5%	55.8%	23.8%	6.2%	0.7%
Q5i. Employment opportunities	4.0%	9.5%	35.9%	33.0%	17.6%
Q5j. Historic buildings and areas	14.5%	50.3%	30.9%	4.0%	0.3%
Q5k. Rate of growth	3.3%	22.4%	50.4%	18.4%	5.5%
Q51. Unique local identity	33.5%	41.4%	22.0%	2.9%	0.2%
Q5m. Opportunities for community involvement	19.0%	46.5%	28.0%	5.7%	0.8%
Q5n. Attention to environmental issues	10.5%	36.4%	38.7%	11.8%	2.6%
Q5o. Downtown	47.7%	35.1%	11.5%	4.5%	1.3%
Q5p. Population growth	4.1%	22.7%	57.1%	12.0%	4.0%
Q5q. Presence of family farms	10.5%	33.6%	39.5%	12.6%	3.8%
Q5r. Quality of life	28.7%	53.3%	14.5%	2.7%	0.9%
Q5s. Existing roadway network	5.8%	29.6%	31.6%	24.0%	9.0%
Q5t. Other	14.0%	5.0%	11.0%	15.0%	55.0%

Q5. Other

Q5T Other		
AFFORDABLE HOUSING	HIGH TAXES	PLANNING PROJECTS W/RESIDENTS
AFFORDABLE HOUSING	INDUSTRY/BUSINESS GROWTH	PUBLIC EDUCATION
AFFORDABLE/FAST RURAL INTERNET	K-10 IMPROVEMENT	PUBLIC RECREATION
AMTRACK,KCI	KIDS ACTIVITIES	PUBLIC RESTROOMS DOWNTOWN
ASSISTING HOMELESS WITH JOBS	KU	QUALITY OF PUBLIC SCHOOLS
AVAILABILITY OF FAST INTERNET	LAKE RECREATION	QUALITY OF ROADS
BIKE PATHS	LAW ENFORCEMENT	QUALITY OF STREETS
BROADBAND/HIGHSPEED INTERNET	LIVING WAGE	RATE OF GROWTH SHOULD BE SLOWE
BUS. INTERESTS TRUMP QUAL/LIFE	LIVING WAGE	RELATIONS WITH KU
CONSTRUCTION ON ROADS	MEDICAL SERVICES	RENEWABLE ENERGY
CONTROL APT. DEVELOPMENT	MORE CHILDREN OPPORTUNITIES	RENTALS NOT CARED FOR
COST OF HOUSING	NEIGHBORHOOD SCHOOLS	RIVERFRONT DEVELOPMENT
COST OF LIVING	NEW HOUSING	ROADS AND SIDEWALKS AWEFUL
COST OF LIVING	NIGHT LINE BUS SERVICE	ROCK CHALK PARK
COUNTY ROADS	NO BETTER PLACE TO RAISE KIDS	RURAL ROADWAYS
CRIME PREVENTION	NO BIKE LANE	SCHOOLS
CROSS TOWN STREETS	NO RESPONSE	SEQUENTIAL TIMING OF TRAFFIC
DEPENDENCE ON GOVERNMENT JOBS	NO RESPONSE	SINGLE FAMILY HOUSES
DEVELOPMENT IN NORTH LAWRENCE	NO RESPONSE	SPORTS ACTIVITIES AND INTEREST
DEVELOPMENT OF LIVING WAGE	NO RESPONSE	STABILITY OF NEIGHBORHOODS BAD
DIVERSITY	NO RESPONSE	STOP LIGHT TIMING
DIVERSITY OF POPULATION	NO RESPONSE	STREET, CURB, AND WALKWAY MAIN
EAST/WEST TRAFFIC WAYS	NO RESPONSE	TAX BURDEN
ECONOMIC DEVELOPMENT	NO RESPONSE	TOO MANY ROUNDABOUTS
ECONOMIC DEVELOPMENT	NO RESPONSE	TOO MUCH SPORTS
ECONOMY	NO RESPONSE	TOWN & GOWN/UNIVERSITY VS REG
EXISTING ROADWAY QUALITY	NO RESPONSE	TRAFFIC LIGHTS/CONSTRUCTION
EXISTING SUPPORT FOR SOC. SERV	NO RESPONSE	TRAFFIC SIGNALS/TRAFFIC FLOW
FINISH SLT NOW	NO RESPONSE	TURNING INTO JOHNSON COUNTY
FIX OUR ROADS	PARKING DOWNTOWN	UNIVERSITY BENEFITS
FRIENDLINESS-COMMUNITY SUPPORT	PARKING DOWNTOWN	UNIVERSITY OF KANSAS
GETTING AROUND TOWN TAKES LONG	PARKING DOWNTOWN'	WASTEFUL BUS SYSTEM
HARMFUL CITY DEVELOPMENT	PARKING IN DOWNTOWN	YOGA PANTS

Q6. Which FOUR of the items listed above in Question #5 do you feel are MOST IMPORTANT to be MAJOR STRENGTHS in the City of Lawrence and Unincorporated Areas of Douglas County?

Q6. Most Important	Number	Percent
Availability of arts, music and cultural amenities	83	7.9 %
Availability of retail choices	18	1.7 %
Existing sidewalk network	8	0.8 %
Protection of natural resources	35	3.3 %
Public transportation	23	2.2 %
Character of neighborhoods	18	1.7 %
Availability of housing choices	35	3.3 %
Availability of parks and open space	23	2.2 %
Employment opportunities	109	10.4 %
Historic buildings and areas	15	1.4 %
Rate of growth	12	1.1 %
Unique local identity	127	12.1 %
Opportunities for community involvement	16	1.5 %
Attention to environmental issues	16	1.5 %
Downtown	149	14.2 %
Population growth	2	0.2 %
Presence of family farms	21	2.0 %
Quality of life	117	11.2 %
Existing roadway network	46	4.4 %
Other	21	2.0 %
No response	152	14.5 %
Total	1046	100.0 %

Q6. Which FOUR of the items listed above in Question #5 do you feel are MOST IMPORTANT to be MAJOR STRENGTHS in the City of Lawrence and Unincorporated Areas of Douglas County?

Q6. 2nd Important	Number	Percent
Availability of arts, music and cultural amenities	61	5.8 %
Availability of retail choices	28	2.7 %
Existing sidewalk network	17	1.6 %
Protection of natural resources	25	2.4 %
Public transportation	26	2.5 %
Character of neighborhoods	36	3.4 %
Availability of housing choices	45	4.3 %
Availability of parks and open space	39	3.7 %
Employment opportunities	85	8.1 %
Historic buildings and areas	37	3.5 %
Rate of growth	15	1.4 %
Unique local identity	84	8.0 %
Opportunities for community involvement	38	3.6 %
Attention to environmental issues	18	1.7 %
Downtown	151	14.4 %
Population growth	9	0.9 %
Presence of family farms	27	2.6 %
Quality of life	106	10.1 %
Existing roadway network	21	2.0 %
Other	5	0.5 %
No response	173	16.5 %
Total	1046	100.0 %

Q6. Which FOUR of the items listed above in Question #5 do you feel are MOST IMPORTANT to be MAJOR STRENGTHS in the City of Lawrence and Unincorporated Areas of Douglas County?

Q6. 3rd Important	Number	Percent
Availability of arts, music and cultural amenities	98	9.4 %
Availability of retail choices	41	3.9 %
Existing sidewalk network	19	1.8 %
Protection of natural resources	22	2.1 %
Public transportation	28	2.7 %
Character of neighborhoods	26	2.5 %
Availability of housing choices	36	3.4 %
Availability of parks and open space	54	5.2 %
Employment opportunities	39	3.7 %
Historic buildings and areas	37	3.5 %
Rate of growth	24	2.3 %
Unique local identity	73	7.0 %
Opportunities for community involvement	39	3.7 %
Attention to environmental issues	31	3.0 %
Downtown	100	9.6 %
Population growth	14	1.3 %
Presence of family farms	33	3.2 %
Quality of life	100	9.6 %
Existing roadway network	29	2.8 %
Other	5	0.5 %
No response	198	18.9 %
Total	1046	100.0 %

Missing Cases = 0

Q6. Which FOUR of the items listed above in Question #5 do you feel are MOST IMPORTANT to be MAJOR STRENGTHS in the City of Lawrence and Unincorporated Areas of Douglas County?

Q6. 4th Important	Number	Percent
Availability of arts, music and cultural amenities	86	8.2 %
Availability of retail choices	40	3.8 %
Existing sidewalk network	17	1.6 %
Protection of natural resources	20	1.9 %
Public transportation	24	2.3 %
Character of neighborhoods	34	3.3 %
Availability of housing choices	36	3.4 %
Availability of parks and open space	60	5.7 %
Employment opportunities	22	2.1 %
Historic buildings and areas	38	3.6 %
Rate of growth	26	2.5 %
Unique local identity	58	5.5 %
Opportunities for community involvement	43	4.1 %
Attention to environmental issues	29	2.8 %
Downtown	73	7.0 %
Population growth	15	1.4 %
Presence of family farms	35	3.3 %
Quality of life	115	11.0 %
Existing roadway network	27	2.6 %
Other	9	0.9 %
No response	239	22.8 %
Total	1046	100.0 %

Missing Cases = 0

Q6. Which FOUR of the items listed above in Question #5 do you feel are MOST IMPORTANT to be MAJOR STRENGTHS in the City of Lawrence and Unincorporated Areas of Douglas County? (Top Four)

Q6. Most Important	Number	Percent
Downtown	473	45.2 %
Quality of life	438	41.9 %
Unique local identity	342	32.7 %
Availability of arts, music and cultural amenities	328	31.4 %
Employment opportunities	255	24.4 %
Availability of parks and open space	176	16.8 %
Availability of housing choices	152	14.5 %
No response	152	14.5 %
Opportunities for community involvement	136	13.0 %
Historic buildings and areas	127	12.1 %
Availability of retail choices	127	12.1 %
Existing roadway network	123	11.8 %
Presence of family farms	116	11.1 %
Character of neighborhoods	114	10.9 %
Protection of natural resources	102	9.8 %
Public transportation	101	9.7 %
Attention to environmental issues	94	9.0 %
Rate of growth	77	7.4 %
Existing sidewalk network	61	5.8 %
Other	40	3.8 %
Population growth	40	3.8 %
Total	3574	

Number of Cases = 1046 Number of Responses = 3574 Average Number Of Responses Per Case = 3.4 Number Of Cases With At Least One Response = 1046 Response Percent = 100.0 %

Q7. Several components of the City's and County's transportation system are listed below. Please rate your overall satisfaction with each component on a scale of 5 to 1, where 5 means "Very Satisfied" and 1 means "Very Dissatisfied."

	Very satisfied	Satisfied	Neutral	Dissatisfied	Very dissatisfied	Don't know	
Q7a. Ease of travel by car on highways	22.1%	53.0%	10.4%	8.9%	3.9%	1.7%	
Q7b. Ease of travel by car on major streets	10.8%	35.4%	17.5%	25.1%	10.0%	1.1%	
Q7c. Ease of travel by car on neighborhood streets	9.9%	48.7%	23.3%	12.7%	4.1%	1.2%	
Q7d. Ease of access to major streets from neighborhoods	11.2%	46.6%	23.5%	12.0%	5.0%	1.8%	
Q7e. Ease of walking in City of Lawrence	14.2%	44.8%	21.3%	12.0%	2.1%	5.4%	
Q7f. Ease of bicycling in City of Lawrence	5.7%	23.8%	30.4%	18.5%	5.5%	16.1%	
Q7g. Safety of walking in City of Lawrence	10.5%	40.2%	23.5%	15.6%	3.9%	6.2%	
Q7h. Safety of bicycling in City of Lawrence	4.7%	16.6%	29.4%	25.3%	8.6%	15.3%	
Q7i. Existing bicycle system throughout County	4.4%	14.8%	33.4%	19.8%	7.9%	19.7%	
Q7j. Existing walking and hiking system throughout							
County	5.1%	26.9%	33.0%	14.7%	4.4%	16.0%	
Q7k. Existing road system in County	6.8%	40.4%	34.0%	9.2%	2.5%	7.1%	
Q71. Quality of public transportation (bus service)	5.6%	24.0%	36.2%	10.3%	4.4%	19.4%	
Q7m. Other	0.6%	0.3%	0.7%	1.1%	4.1%	93.2%	

Q7. Several components of the City's and County's transportation system are listed below. Please rate your overall satisfaction with each component on a scale of 5 to 1, where 5 means "Very Satisfied" and 1 means "Very Dissatisfied." (Without "Don't Know")

	Very satisfied	Satisfied	Neutral	Dissatisfied	Very dissatisfied
Q7a. Ease of travel by car on highways	22.5%	53.9%	10.6%	9.0%	4.0%
Q7b. Ease of travel by car on major streets	10.9%	35.8%	17.7%	25.4%	10.2%
Q7c. Ease of travel by car on neighborhood streets	10.1%	49.3%	23.6%	12.9%	4.2%
Q7d. Ease of access to major streets from neighborhoods	11.4%	47.4%	24.0%	12.2%	5.1%
Q7e. Ease of walking in City of Lawrence	15.1%	47.4%	22.5%	12.7%	2.2%
Q7f. Ease of bicycling in City of Lawrence	6.8%	28.4%	36.2%	22.0%	6.6%
Q7g. Safety of walking in City of Lawrence	11.2%	42.9%	25.1%	16.6%	4.2%
Q7h. Safety of bicycling in City of Lawrence	5.5%	19.6%	34.8%	29.9%	10.2%
Q7i. Existing bicycle system throughout County	5.5%	18.5%	41.5%	24.6%	9.9%
Q7j. Existing walking and hiking system throughout County	6.0%	32.0%	39.2%	17.5%	5.2%
Q7k. Existing road system in County	7.3%	43.5%	36.6%	9.9%	2.7%
Q7l. Quality of public transportation (bus service)	7.0%	29.8%	45.0%	12.8%	5.5%
Q7m. Other	8.5%	4.2%	9.9%	16.9%	60.6%

Q7. Other

Q7M Other	
ACCESS TO I-70	NO RESPONSE
BICYCLING ON COUNTRY ROADS	NO RESPONSE
BIKE LANES ARE POORLY DESIGNED	NO RESPONSE
BIKES USING EXISTING ROUTES	NO RESPONSE
CLOSING OFF HASKELL	NO RESPONSE
CONDITION OF SOME CITY STREETS	NOT ENOUGH SIDEWALKS
CONNECTIONS OUTSIDE LAWRENCE	OLD SIDEWALKS
CONSTRUCTION BLOCKING ROADS	ONE WAY STREETS AND BRICK RDS
CONSTRUCTION ON CITY STREETS	PARKING DOWNTOWN
COUNTY ROADS BETTER THAN CITY	PATH OF SOUTH LAWRENCE TRAFFIC
CYCLISTS NEED TO FOLLOW RULES	PAVE GRAVEL ROADS
DIRECT ROUTES IN/OUT OF LAWREN	QUALITY OF STREETS
ELECTRIC CAR CHARGING	REGIONAL TRANSIT
GET BYPASS DONE ASAP	ROAD CONSTRUCTION/UPKEEP
HIGH TAXES TO SUPPORT THAT	ROAD REPAIR/MAINTENANCE
HOMELESS SHELTER LOCATION	ROUND ABOUTS
I-70 3 LANES BETWEEN W LAWRENC	ROUNDABOUTS
I-70 ACCESS	ROUNDABOUTS
KU BUSES	ROUNDABOUTS
MAKE ROUNDABOUTS PROPERLY	ROUTES OF PUB. TRANSPORTATION
MORE BIKE ROUTES	RT 40 WEST OF K10
N LAWRENCE STREETS & SIDEWALKS	SIDE STREETS
NEW FORM OF TRANSIT	STOP LIGHT TIMING
NIGHT LINE BUS SERVICE	STREET QUALITY
NIGHT SERVICE	STREETS
NO EASY WAY TO GET ACROSS TOWN	TAXI SERVICE
NO MORE ROUNDABOUTS	TIMING SIGNALS FOR TRF FLOW
NO PARKING	TOO MANY EMPTY BUS "7"
NO RESPONSE	TRAFFIC
NO RESPONSE	TRAFFIC LIGHTS
NO RESPONSE	TRAFFIC MANAGEMENT
NO RESPONSE	TRAFFIC MGMT AT INTERSECTIONS
NO RESPONSE	TRAFFIC ON SOUTH SIDE.
NO RESPONSE	WASTEFUL BUS SYSTEM
NO RESPONSE	

Q8. Which THREE of the components of the City's and County's transportation system do you feel are most important to improve in the City of Lawrence and Unincorporated Areas of Douglas County?

Q8. Most Important	Number	Percent
Ease of travel by car on highways	84	8.0 %
Ease of travel by car on major streets	278	26.6 %
Ease of travel by car on neighborhood streets	38	3.6 %
Ease of access to major streets from neighborhoods	25	2.4 %
Ease of walking in City of Lawrence	63	6.0 %
Ease of bicycling in City of Lawrence	62	5.9 %
Safety of walking in City of Lawrence	60	5.7 %
Safety of bicycling in City of Lawrence	73	7.0 %
Existing bicycle system throughout County	24	2.3 %
Existing walking and hiking system throughout County	25	2.4 %
Existing road system in County	39	3.7 %
Quality of public transportation (bus service)	98	9.4 %
Other	27	2.6 %
No response	150	14.3 %
Total	1046	100.0 %

Q8. Which THREE of the components of the City's and County's transportation system do you feel are most important to improve in the City of Lawrence and Unincorporated Areas of Douglas County?

Q8. 2nd Important	Number	Percent
Ease of travel by car on highways	58	5.5 %
Ease of travel by car on major streets	131	12.5 %
Ease of travel by car on neighborhood streets	86	8.2 %
Ease of access to major streets from neighborhoods	53	5.1 %
Ease of walking in City of Lawrence	63	6.0 %
Ease of bicycling in City of Lawrence	71	6.8 %
Safety of walking in City of Lawrence	106	10.1 %
Safety of bicycling in City of Lawrence	116	11.1 %
Existing bicycle system throughout County	38	3.6 %
Existing walking and hiking system throughout County	25	2.4 %
Existing road system in County	42	4.0 %
Quality of public transportation (bus service)	44	4.2 %
Other	6	0.6 %
No response	207	19.8 %
Total	1046	100.0 %

Missing Cases = 0

Q8. Which THREE of the components of the City's and County's transportation system do you feel are most important to improve in the City of Lawrence and Unincorporated Areas of Douglas County?

Q8. 3rd Important	Number	Percent
Ease of travel by car on highways	29	2.8 %
Ease of travel by car on major streets	55	5.3 %
Ease of travel by car on neighborhood streets	70	6.7 %
Ease of access to major streets from neighborhoods	77	7.4 %
Ease of walking in City of Lawrence	75	7.2 %
Ease of bicycling in City of Lawrence	61	5.8 %
Safety of walking in City of Lawrence	77	7.4 %
Safety of bicycling in City of Lawrence	90	8.6 %
Existing bicycle system throughout County	52	5.0 %
Existing walking and hiking system throughout County	67	6.4 %
Existing road system in County	54	5.2 %
Quality of public transportation (bus service)	71	6.8 %
Other	6	0.6 %
No response	262	25.0 %
Total	1046	100.0 %

Missing Cases = 0

Q8. Which THREE of the components of the City's and County's transportation system do you feel are most important to improve in the City of Lawrence and Unincorporated Areas of Douglas County? (Totp Three)

Q8. Most Important	Number	Percent
Ease of travel by car on major streets	464	44.4 %
Safety of bicycling in City of Lawrence	279	26.7 %
Safety of walking in City of Lawrence	243	23.2 %
Quality of public transportation (bus service)	213	20.4 %
Ease of walking in City of Lawrence	201	19.2 %
Ease of travel by car on neighborhood streets	194	18.5 %
Ease of bicycling in City of Lawrence	194	18.5 %
Ease of travel by car on highways	171	16.3 %
Ease of access to major streets from neighborhoods	155	14.8 %
No response	150	14.3 %
Existing road system in County	135	12.9 %
Existing walking and hiking system throughout County	117	11.2 %
Existing bicycle system throughout County	114	10.9 %
Other	39	3.7 %
Total	2669	

Number of Cases = 1046 Number of Responses = 2669 Average Number Of Responses Per Case = 2.6 Number Of Cases With At Least One Response = 1046

Q9. Overall, how satisfied are you with the quality of new residential subdivisions in the City of Lawrence?

Q9. How satisfied are you with the quality of new residential		
subdivisions in the City of Lawrence?	Number	Percent
Very satisfied	59	5.6 %
Satisfied	268	25.6 %
Neutral	309	29.5 %
Dissatisfied	126	12.0 %
Very dissatisfied	55	5.3 %
Don't know	229	21.9 %
Total	1046	100.0 %

Missing Cases = 0 Response Percent = 100.0 %

Q11. Overall, how satisfied are you with the site layout and architectural design of new commercial development in the City of Lawrence?

Q11. How satisfied are you with the site layout and architectural		
design of new commercial development in the City of Lawrence?	Number	Percent
Very satisfied	30	2.9 %
Satisfied	305	29.2 %
Neutral	367	35.1 %
Dissatisfied	149	14.2 %
Very dissatisfied	44	4.2 %
Don't know	151	14.4 %
Total	1046	100.0 %

Missing Cases = 0 Response Percent = 100.0 %

Q13. Overall, how satisfied are you with the site layout and architectural design of new industrial development in the City of Lawrence?

Q13. Overall, how satisfied are you with the site layout and architectural design of new industrial development in the City of

Lawrence?	Number	Percent
Very satisfied	23	2.2 %
Satisfied	202	19.3 %
Neutral	401	38.3 %
Dissatisfied	58	5.5 %
Very dissatisfied	16	1.5 %
Don't know	346	33.1 %
Total	1046	100.0 %

 $Missing\ Cases=0$

Response Percent = 100.0 %

Q15. Retail Development: Several statements about the future of Lawrence and the Unincorporated Area of Douglas County are listed below. Using a scale from "1" to "5", where "1" means "Strongly AGREE" and "5" means "Strongly DISAGREE", please indicate your level of agreement with the following:

(N=1046)

	Strongly agree	Agree	Neutral	Disagree	Strongly disagree	Don't Know
Q15a. The expansion of retail development should be supported in the downtown area.	31.8%	34.7%	17.5%	9.6%	3.8%	2.6%
Q15b. Future retail development should primarily be located at the intersection of main streets.	5.8%	20.5%	41.6%	25.2%	3.4%	3.4%
Q15c. Future retail development should be located in small centers in new and existing neighborhoods.	9.2%	33.0%	32.1%	18.0%	4.8%	3.0%
Q15d. Available retail space should be utilized before building new retail buildings.	54.5%	25.0%	9.8%	6.1%	2.5%	2.0%

Q15. Retail Development: Several statements about the future of Lawrence and the Unincorporated Area of Douglas County are listed below. Using a scale from "1" to "5", where "1" means "Strongly AGREE" and "5" means "Strongly DISAGREE", please indicate your level of agreement with the following: (Without "Don't Know")

(N=1046)

	Strongly agree	Agree	Neutral	Disagree	Strongly disagree
Q15a. The expansion of retail development should be supported in the downtown area.	32.7%	35.6%	18.0%	9.8%	3.9%
Q15b. Future retail development should primarily be located at the intersection of main streets.	6.0%	21.2%	43.1%	26.1%	3.6%
Q15c. Future retail development should be located in small centers in new and existing neighborhoods.	9.5%	34.0%	33.1%	18.5%	4.9%
Q15d. Available retail space should be utilized before building new retail buildings.	55.6%	25.6%	10.0%	6.2%	2.5%

Q16. Development Now and In the Future: Several statements about the future of Lawrence and the Unincorporated Area of Douglas County are listed below. Using a scale from "1" to "5", where "1" means "Strongly AGREE" and "5" means "Strongly DISAGREE", please indicate your level of agreement with the following:

(N=1046)

	Strongly agree	Agree	Neutral	Disagree	Strongly disagree	Don't Know
Q16a. I would like to see agricultural uses maintained in the County.	43.1%	35.0%	16.4%	2.6%	0.5%	2.4%
Q16b. I would like to see major development directed inside the City limits.	19.9%	35.8%	30.4%	8.9%	1.8%	3.3%
Q16c. I would like to see more shopping opportunities in or near my neighborhood.	11.9%	26.3%	35.9%	17.9%	5.9%	2.2%
Q16d. I would like to see more employment centers located near my home.	11.2%	22.5%	41.7%	16.4%	5.9%	2.3%
Q16e. I would like to see a modest increase in height of development if it means less expansion of the city out into the County.	15.3%	35.9%	29.7%	12.1%	4.0%	3.0%
Q16f. I would like to see Downtown accommodate more development.	13.7%	32.5%	31.4%	14.8%	5.1%	2.6%
Q16g. I would like to see development that includes a better mix of uses in order to live, work, and play in close proximity.	28.6%	41.8%	22.3%	3.2%	1.9%	2.3%

Q16. Development Now and In the Future: Several statements about the future of Lawrence and the Unincorporated Area of Douglas County are listed below. Using a scale from "1" to "5", where "1" means "Strongly AGREE" and "5" means "Strongly DISAGREE", please indicate your level of agreement with the following: (Without "Don't Know")

(N=1046)

	Strongly agree	Agree	Neutral	Disagree	Strongly disagree
Q16a. I would like to see agricultural uses maintained in the County.	44.2%	35.8%	16.8%	2.6%	0.5%
Q16b. I would like to see major development directed inside the City limits.	20.6%	37.0%	31.4%	9.2%	1.9%
Q16c. I would like to see more shopping opportunities in or near my neighborhood.	12.1%	26.9%	36.7%	18.3%	6.1%
Q16d. I would like to see more employment centers located near my home.	11.4%	23.0%	42.7%	16.8%	6.1%
Q16e. I would like to see a modest increase in height of development if it means less expansion of the city out into the County.	15.8%	36.9%	30.6%	12.5%	4.1%
Q16f. I would like to see Downtown accommodate more development.	14.0%	33.4%	32.2%	15.2%	5.2%
Q16g. I would like to see development that includes a better mix of uses in order to live, work, and play in close proximity.	29.3%	42.8%	22.8%	3.2%	2.0%

Q17. From the following list, please check ALL the reasons that make it difficult for you to participate in public discussions about the future of Lawrence and the Unincorporated Area of Douglas County. (Check all that apply)

44.6 %

Q17a. The reasons that make it difficult for you to participate in public discussions about the future of Lawrence and the

Unincorporated Area of Douglas County.	Number	Percent
Not enough time		467
Don't have enough information	426	40.7 %
Don't believe I can make a difference	374	35.8 %
Not sure how to get involved	372	35.6 %
Other	127	12.1 %
Difficult to travel to meetings	89	8.5 %
9	42	4.0 %
None Chosen	5	0.5 %
Total	1902	

Number of Cases = 1046 Number of Responses = 1902 Average Number Of Responses Per Case = 1.8 Number Of Cases With At Least One Response = 1046 Response Percent = 100.0 %

Q17. Other

Q170	Other
------	-------

AGE - NOT ENOUGH ENERGY BUSY COMMUNITY FOR REAL MONEY

CAN'T DRIVE AT NIGHT

CHILDCARE CHILDCARE CHOICE

CHOOSE NOT TO

CITIZEN OPINIONS DON'T MATTER CITY AND COUNTY COMMISSION CITY COMMISSION DOESN'T LISTEN CITY COMMISSION NOT IN TOUCH

CITY WILL DO IT ANYWAY COMMISSION TOO LIBERAL COMMISSIONERS WON'T LISTEN CONFLICT WITH NEIGHBORS

CONTRACTORS HAVE TOO MUCH PWR

DEVELOPERS CALL THE SHOTS

DEVELOPERS HAVE TOO MUCH POWER

DID NOT KNOW I COULD DO IT

DON'T CARE

DON'T KNOW TIMES

DON'T KNOW WHEN THEY HAPPEN

DON'T MAKE TIME DON'T WANT TO ELIMINATE

FOCUS ELSEWHERE

FRINGE ELEMENTS DOMINATE MTGS

GOOD OLD BOY SYSTEM GROUPS VERY SELECTIVE

HANDICAPPED

HAVE TO DRIVE TO KC FOR JOB

HAVE TRIED FOR YEARS

HEALTH HEALTH ISSUES HEALTH ISSUES

HEALTH PROBLEMS HELD AT TIMES I AM AT WORK HOLD MEETINGS AT ODD TIMES I AM REPUBLICAN, NO VOICE

I DON'T KNOW WHERE MEETINGS AR

I HAVE NO DIFFICULTY

I'M AN OLD MAN.

I PARTICIPATE WHEN NECESSARY

I PARTICIPATED I WORK NIGHTS I WORK OVERNIGHTS

IMPORTANCE

INPUT IGNORED BY COMMISSION INTEREST LIES ELSEWHERE

INTERESTS ARE NOT REPRESENTED

INVOLVED IN DEVELOPMENT

LAZY

MEETING TIMES (WORK HOURS)

MEETINGS ARE AT AWKWARD TIMES

MELTING TIMES

MONIED INTERESTS CONTROL PRCSS

MY AGE 93

NEED CHILDCARE NEW TO TOWN NO RESPONSE NO RESPONSE NO RESPONSE NO RESPONSE NO RESPONSE

NOBODY PAYS ATTENTION NON-RESPONSIVE LEADERSHIP

NOT ABLE

NOT AWARE OF MTGS NOT ENOUGH MONEY

NOT ENOUGH NEIGHBORHOOD CENTER

NOT INTERESTED NOT INTERESTED

NOT STRONG ENOUGH PRIORITY

OLD AGE

ONLY DEVELOPERS HAVE SAY

OVERWHELMING

PARKING AT CITY MEETINGS PHYSICAL LIMITATIONS PHYSICALLY UNABLE

POLITICAL BIASES OF COMMISSION POLITICALLY, I'M A MINORITY

POLITICS

PREDETERMINED OPINIONS

PUBLICIZE EVENTS/MEETINGS MORE RESIDE IN RURAL TOWNSHIP AREA

SCHEDULING ISSUES

SIMPLY DON'T

SMALL CHILDREN AT HOME SOMEWHAT NEW TO AREA

SPECIFIC GROUPS HOG THE TIME

STILL NEW IN LAWRENCE

SUCCESS OF RIGHT WING PROPAGAN SUGGESTIONS ARE NOT WELCOMED

THE BUILDERS RUN THIS CITY
THE DEVELOPERS ALWAYS WIN

THEY DO NOT LISTEN

TIME

TIME OF DISCUSSIONS

TIMES? LOCATION? HOW TO FIND?

TIMING OF MEETINGS

TOO DRIVEN BY SPECIAL INTEREST TOO LIBERAL OF A COMMUNITY

TOO MANY NUT JOBS

TOO MUCH CONTROL BY NETWORK

TOO MUCH MINORITY RULES

TOO OLD

TOO POLITICAL
WASTE OF MY TIME
WASTE OF TIME
WHEN ARE THEY?
WILL MAKE TIME

WON'T REALLY LISTEN TO ME

WONT LISTEN TO US ANYWAY
WORK
WORK COMMITMENT
WORK DURING MEETINGS
WORK IN KC - ANOTHER LAWR PROB

WORK IN TOPEKA WORK NIGHT SHIFT WORK NIGHT SHIFT WORK OUT OF TOWN WORK OUT OF TOWN WORK SCHEDULE CONFLICTS WOULD NOT BE HEARD YOU DO WHAT YOU WANT

Q18. How knowledgeable do you feel you are with the Comprehensive Plan, Horizon 2020?

Q18. How knowledgeable do you feel you are with the		
Comprehensive Plan, Horizon 2020?	Number	Percent
Very knowledgeable	24	2.3 %
Somewhat knowledgeable	218	20.8 %
Not sure	134	12.8 %
Not knowledgeable	648	62.0 %
Don't Know	22	2.1 %
Total	1046	100.0 %

 $Missing \ Cases = 0$

Response Percent = 100.0 %

Q19. How long have you lived in Lawrence/Douglas County?

Q19. How long have you lived in Lawrence/Douglas County?	Number	Percent
0 - 2 years	71	6.8 %
3 - 5 years	69	6.6 %
6 - 10 years	111	10.6 %
11 - 20 years	254	24.3 %
21 years or more	528	50.5 %
Not provided	13	1.2 %
Total	1046	100.0 %

 $Missing\ Cases=0$

Response Percent = 100.0 %

Q19. How long have you lived in Lawrence/Douglas County? (without not provided)

Q19. How long have you lived in Lawrence/Douglas County?	Number	Percent
0 - 2 years	71	6.9 %
3 - 5 years	69	6.7 %
6 - 10 years	111	10.7 %
11 - 20 years	254	24.6 %
21 years or more	528	51.1 %
Total	1033	100.0 %

Missing Cases = 13

Response Percent = 98.8 %

Tabular Data

Q20. How many persons living in your household (counting yourself), are?

	Mean	Sum
number	4.09	4273
Q20 Under age 10	0.48	502
Ages 10-19	0.49	511
Ages 20-24	0.30	311
Ages 25-34	0.47	491
Ages 35-44	0.50	527
Ages 45-54	0.60	625
Ages 55-64	0.56	584
Ages 65-74	0.39	412
Ages 75+	0.30	310

Q21. What is your age?

Q21. What is your age?	Number	Percent
Under 35 years	167	16.0 %
35 - 44 years	185	17.7 %
45 - 54 years	252	24.1 %
55 - 64 years	203	19.4 %
65 - 74 years	140	13.4 %
75+ years	77	7.4 %
Not provided	22	2.1 %
Total	1046	100.0 %

Missing Cases = 0 Response Percent = 100.0 %

Q21. What is your age?

Q21. What is your age?	Number	Percent
Under 35 years	167	16.3 %
35 - 44 years	185	18.1 %
45 - 54 years	252	24.6 %
55 - 64 years	203	19.8 %
65 - 74 years	140	13.7 %
75+ years	77	7.5 %
Total	1024	100.0 %

Missing Cases = 22 Response Percent = 97.9 %

Q22. Do you own or rent your home?

Q22. Do you own or rent your home?	Number	Percent
Own	852	81.5 %
Rent	175	16.7 %
Not provided	19	1.8 %
Total	1046	100.0 %

Missing Cases = 0 Response Percent = 100.0 %

Q22. Do you own or rent your home? (without not provided)

Q22. Do you own or rent your home?	Number	Percent
Own	852	83.0 %
Rent	175	17.0 %
Total	1027	100.0 %

Missing Cases = 19 Response Percent = 98.2 %

Q23. Which of the following best describes your home?

Q23. Which of the following best describes your home?	Number	Percent
Single family	853	81.5 %
Duplex/triplex	85	8.1 %
Apartment/condo	79	7.6 %
Mobile home	11	1.1 %
Not provided	18	1.7 %
Total	1046	100.0 %

Missing Cases = 0

Response Percent = 100.0 %

Q23. Which of the following best describes your home? (without not provided)

Q23. Which of the following best describes your home?	Number	Percent
Single family	853	83.0 %
Duplex/triplex	85	8.3 %
Apartment/condo	79	7.7 %
Mobile home	11	1.1 %
Total	1028	100.0 %

Missing Cases = 18

Response Percent = 98.3 %

Q24. What is your zip code?

Q24. What is your zip code?	Number	Percent
66092	9	0.9 %
66006	59	5.8 %
66025	50	4.9 %
66049	309	30.5 %
66046	171	16.9 %
66050	22	2.2 %
66007	1	0.1 %
65050	1	0.1 %
66044	187	18.4 %
66047	188	18.5 %
66045	3	0.3 %
66079	1	0.1 %
66409	5	0.5 %
76046	1	0.1 %
66524	3	0.3 %
66096	1	0.1 %
66077	1	0.1 %
60049	1	0.1 %
66094	1	0.1 %
Total	1014	100.0 %

Missing Cases = 32 Response Percent = 96.9 %

Q25. Would you say your total annual household income is:

Q25. Would you say your total annual household income is:	Number	Percent
Under 25,000	84	8.0 %
\$25,000 - \$49,999	172	16.4 %
\$50,000 - \$74,999	180	17.2 %
\$75,000 - \$99,999	193	18.5 %
\$100,000 - \$149,999	207	19.8 %
\$150,000 or more	131	12.5 %
Not provided	79	7.6 %
Total	1046	100.0 %

Missing Cases = 0 Response Percent = 100.0 %

Q25. Would you say your total annual household income is: (without not provided)

Q25. Would you say your total annual household income is:	Number	Percent
Under 25,000	84	8.7 %
\$25,000 - \$49,999	172	17.8 %
\$50,000 - \$74,999	180	18.6 %
\$75,000 - \$99,999	193	20.0 %
\$100,000 - \$149,999	207	21.4 %
\$150,000 or more	131	13.5 %
Total	967	100.0 %

Missing Cases = 79 Response Percent = 92.4 %

Q26. Your gender:

Q26. Your gender:	Number	Percent
Male	489	48.4 %
Female	522	51.6 %
Total	1011	100.0 %

Missing Cases = 35 Response Percent = 96.7 %

Q27. Are you or other members of your household of Hispanic, Latino, or Spanish ancestry?

Q27. Are you or other members of your household of Hispanic,

Latino, or Spanish ancestry?	Number	Percent
Yes	45	4.3 %
No	974	93.1 %
Not provided	27	2.6 %
Total	1046	100.0 %

Missing Cases = 0 Response Percent = 100.0 %

Q27. Are you or other members of your household of Hispanic, Latino, or Spanish ancestry?

Q27. Are you or other members of your household of Hispanic,

Latino, or Spanish ancestry?	Number	Percent
Yes	45	4.4 %
No	974	95.6 %
Total	1019	100.0 %

Missing Cases = 27 Response Percent = 97.4 %

Q28. Which of the following best describes your race? (Without "Not Provided)

Q28. Which of the following best describes your race?	Number	Percent
White (Non-Hispanic)	946	90.4 %
Other	31	3.0 %
Native American	25	2.4 %
Asian/Pacific Islander	20	1.9 %
African American (Non-Hispanic)	13	1.2 %
Total	1035	

Number of Cases = 1046 Number of Responses = 1035 Average Number Of Responses Per Case = 1.0 Number Of Cases With At Least One Response = 1011 Response Percent = 96.7 %

Tabular Data

Q28. Other

Q28 Other	
AMERICAN	MIXED WHITE NATIVE
AMERICAN	MY SPOUSE IS LATINO
BLACK/AFRICAN	NO RESPONSE
EURO-AMERICAN	NO RESPONSE
HAITIAN	NO RESPONSE
HISPANIC	NO RESPONSE
HISPANIC	NO RESPONSE
HISPANIC	NORDIC
HISPANIC	PORTUGESE
HISPANIC	SPANISH
HISPANIC	WHITE/EUROPEAN AMERI
HUMAN	WHITE HISPANIC
HUMAN	WHITE/HISPANIC
HUMAN	WHITE/HISPANIC
LATINO	YOU DON'T NEED KNOW
MIXED	

Q29. What is your current employment status?

Q29. What is your current employment status?	Number	Percent
Full time employment		644
Part time employment		112
Full-time student	13	1.2 %
Full-time homemaker	30	2.9 %
Unemployed	29	2.8 %
Retired	207	19.8 %
Not provided	11	1.1 %
Total	1046	100.0 %

Missing Cases = 0 Response Percent = 100.0 %

Q29. What is your current employment status? (without not provided)

Q29. What is your current employment status?	Number	Percent
Full time employment	644	62.2 %
Part time employment	112	10.8 %
Full-time student	13	1.3 %
Full-time homemaker	30	2.9 %
Unemployed	29	2.8 %
Retired	207	20.0 %
Total	1035	100.0 %

Missing Cases = 11

Response Percent = 98.9 %

61.6 % 10.7 %

Q30. Where do you work?

Q30. Where do you work?	Number	Percent
City of Lawrence	466	61.6 %
KC Metro area	96	12.7 %
Other	94	12.4 %
Topeka Metro area	87	11.5 %
Douglas County outside of the City of Lawrence	57	7.5 %
Not provided	7	0.9 %
Total	807	

Number of Cases = 756 Number of Responses = 807 Average Number Of Responses Per Case = 1.1 Number Of Cases With At Least One Response = 756 Response Percent = 100.0 %

Q30. Where do you work? (without not provided)

Q30. Where do you work?	Number	Percent
City of Lawrence	466	61.6 %
KC Metro area	96	12.7 %
Other	94	12.4 %
Topeka Metro area	87	11.5 %
Douglas County outside of the City of Lawrence	57	7.5 %
Total	800	

Number of Cases = 756 Number of Responses = 800 Average Number Of Responses Per Case = 1.1 Number Of Cases With At Least One Response = 750 Response Percent = 99.2 %

Q30. Other

KU

Q30-o Other		
5 COUNTY AREA	KU	RETIRED
ALL OVER NE KANSAS	KU	RETIRED
BALDWIN	KU	RETIRED
BALDWIN CITY, KS	KU	RURAL DOUGLAS, SHAWNEE, WABUNS
BUSINESS OUTLET	KU	SELF EMPLOYED
CONSULTANT	KU CAMPUSES	SELF EMPLOYED
CONSULTING-KANSAS/MISSOURI	KU ENDOWMENT	SELF EMPLOYED
DENTAL OFFICE/SELF EMPLOYED	KU/PAOLA	SELF EMPLOYED
DOWNTOWN	LAWRENCE MEMORIAL HOSPITAL	SELF EMPLOYED
EAST INDUSTRIAL PARK/LMH	LAWRENCE PUBLIC SCHOOLS	SELF EMPLOYED
EASTERN KANSAS	LEAVENWORTH COUNTY	SELF EMPLOYED
EDGERTON	LENEXA	SELF EMPLOYED AT HOME
EMPLOYER IN KC METRO	MISSOURI	SELF EMPLOYED. CONSTRUCTION
FARMER	NATIONAL	SOMETIMES WICHITA
FINANCIAL PLANNING CO	NE KANSAS	SPOUSE WORKS IN LAWRENCE
FLINT HILLS	NE KS REGION	SPRING HILL
FRANKLIN COUNTY OTTAWA UNIVER	NO RESPONSE	STATE OF KANSAS
FRANKLIN COUNTY, CITY OF OTTAW	NO RESPONSE	STATE OF KANSAS
FROM HOME	NO RESPONSE	SURROUNDING AREA, MOSTLY LAWRE
FT. LEAVENWORTH	NO RESPONSE	TOPEKA, MANHATTAN, SALINA
GARNETT, KS	OLATHE/LENEXA	TRACK ONLINE @ HCC & UMKC
HOME	ONLINE	TRAVEL
HOME OFFICE	OTTAWA	TRAVEL FOR NATIONAL COMPANY
HOME OFFICE/TRAVEL	OTTAWA, KS	TRAVEL THROUGHOUT WORLD
IBEW MEMBER	OTTAWA AND OVERLAND PARK	UNIVERSITY
IN HOME	OTTAWA STATE OF KANSAS	UNIVERSITY OF KS - LAWRENCE
INSURANCE AGENCY/FARM	OUT OF MY HOME - SELF EMPLOYED	USD497
INTERNATIONAL/TELECOMMUTE	OUT OF STATE	WASHINGTON D.C.
JEFFERSON COUNTY	OVERLAND PARK	WORK FROM HOME
JOHNSON COUNTY	OWN MY OWN BUSINESS	WORK FROM HOME
JOHNSON COUNTY KS	P1	WORK PT FROM HOME
KS TERRITORY	PILOT FOR A DALLAS AIRLINE	

PRIVATE MEDICAL OFFICE

Q31. Which of the following best fits the type of work you do?

Q31. Which of the following best fits the type of work you do?	Number	Percent
Educational Services (University/College)	109	14.4 %
Health Services	105	13.9 %
Other	93	12.3 %
Professional Services	78	10.3 %
Educational Services (Pre-school-12th grade)	71	9.4 %
Scientific or Technical Services	54	7.1 %
Administrative or Support	45	6.0 %
Finance, Insurance, or Real Estate	45	6.0 %
Government	43	5.7 %
Retail	40	5.3 %
Manufacturing	33	4.4 %
Food, Hospitality, Entertainment	26	3.4 %
Construction	20	2.6 %
Agriculture	17	2.2 %
Transportation and Warehousing	11	1.5 %
Not provided	4	0.5 %
Armed Services	3	0.4 %
Wholesale Trade	2	0.3 %
Total	799	

Number of Cases = 756

Number of Responses = 799 Average Number Of Responses Per Case = 1.1

Number Of Cases With At Least One Response = 756

Response Percent = 100.0 %

Q31. Other

Q31 Other		
ACCOUNTING	HOMEMAKER	NON PROFIT
ADVOCATE WORKER WITH DISABLED	HOMEMAKER	NON PROFIT MGMT
AIRLINE EMPLOYEE, RETIRED	HOMEMAKER	NON PROFIT ORGANIZATION
ARCHITECT	HOMEMAKER	NON-PROFIT
ARCHITECT/DESIGNER	HOMEMAKING	NOT EMPLOYED
ATHLETIC COACH	HOMEWORK	NURSING INDUSTRY
ATHLETIC FACILITIES	HOUSE PAINTER	OIL
BAR/RESTAURANT	HOUSEHOLD MANAGER	OIL AND GAS DEVELOPMENT
BROADBAND/TELECOMMUNICATIONS	HOUSING	OWN OUR OWN BUSINESS
CATHOLIC CHURCH	HUMAN RESOURCES	PARTIES
CHURCH MINISTRY	INFORMATION TECHNOLOGY	PAYMENT SOLUTIONS FOR BUSINESS
CLERGY	INVESTMENTS	PHOTOGRAPHY
CMHC	IT	PRINTING
CONSULTING	KU - CUSTODIAL/SAFETY OFFICER	PROFESSIONAL SALES BUS. TECH.
COUNSELOR	KU PROFESSOR	PROPERTY MANAGEMENT
COUNTY EMPLOYEE	LEGAL	PROPERTY MANAGEMENT
CREATIVE DESIGN	LIBRARIES	PUBLIC SAFETY
CUSTOMER SERVICE	LOOK AT QUESTION 29	PUBLIC SERVICE
DISABLED	MAINTAIN 30 RURAL ACRES	QUALITY ASSURANCE FOOD INDUSTR
DISABLED HOUSEWIFE	MEDIA	RAISING RESPONSIBLE ADULTS
ED SERVICES, PRESCHOOL - ADULT	MENTAL HEALTH/CHILD WELFARE	REAL ESTATE
EDITING/PROOFREADING	MGMT CONSULTING	RESEARCH AND EVALUATION
EDUCATION FOR ADULTS	MNGT AUTO REPAIR	RESEARCH ASSISTANT
EDUCATION TRANSPORTATION	MUSIC AND ARTS	RETIRED
ELECTRIC GENERATION	MY SPOUSE DOES ODD JOBS	RETIRED
ELECTRIC UTILITY	N/A	RETIRED
ENGINEERING	N/A	RETIRED
EXECUTIVE MANAGEMENT	NIGHT STAFF (O'CONNELL YOUTH R	RETIRED
FREELANCE ARTIST	NO RESPONSE	RETIRED
FREELANCE ILLUSTRATOR	NO RESPONSE	RETIRED
FUNDRAISING	NO RESPONSE	RETIRED
GOLF ADMINISTRATION	NO RESPONSE	RETIRED
GOVERNMENT CONSULTING	NO RESPONSE	RETIRED
HALLMARK CROWN CENTER MRKTNG	NO RESPONSE	RETIRED
HEALTH INFORMATION MANAGEMENT	NO RESPONSE	RETIRED
HEALTHCARE I.T.	NON PROFIT	RETIRED
HOMEMAKER	NON PROFIT	RETIRED

RETIRED SELF EMPLOYED SERVICE **TRAINING RETIRED** SERVICE INDUSTRY **URBAN HOMESTEADING RETIRED** SOCIAL SERVICE UTILITY **RETIRED - DO NOT WORK** SOCIAL SERVICES UTILITY COMPANY UTILITY SERVICES **RETIRED FROM 14** SOCIAL SERVICES RETIRED GOV. INSPECTOR SOFTWARE ENGINEERING VET W/ MANAGEMENT EXP SOLID WASTE DIVISION, LAWRENCE **SALES VIDE PRODUCTION SALES** SPOUSE - AUTOBODY REPAIR VOLUNTEER **SALES** STAY AT HOME MOM **VOLUNTEER & ADVOCACY SERVICES TECHNOLOGY VOLUNTEER WORK SALES VOLUNTEERING SALES TELECOMMUNICATIONS**

TELECOMMUNICATIONS

TELECOMMUNICATIONS

SALES

SANITATION WORKER/KTA EMPLOYEE

Survey Question #10: What is the One Most Important Action You Feel Should be Taken to Improve New Residential Development in the City of Lawrence

- 1 Do not care
- 6 Less parking on streets where driveways are available.
- 7 NO ROUNDABOUTS! Stoplights, please.

Bus stops that do not block cars when they stop; bus stops that the bus pulls in and

- 8 [does] not block the street.
- Fix the existing roads before adding new ones.

Fix your streets. It is impossible to get around Lawrence, and discourages doing

- 11 business in Lawrence.
- Learn how other growing cities are improving their developments.
- 13 Open spaces and parks
- 15 Cut down on through traffic in family areas.
- Make it affordable, but not cheap housing.
- 20 End tract housing.
- 21 Improvement on sidewalks

Take permits and fees away. Only a money pot scam for the county and city, and all

- 22 you can't build on five acres!
- 25 Affordable family housing and quality jobs.
- 29 High quality buildings so they last hold contractors accountable.
- Work on expansion to the east with nice neighborhoods.
- 34 Keep new development closer to the business districts.
- 36 Find real planners.
- 40 Quality of home construction.
- Don't develop flood plains; build quality housing (energy efficient).
- 44 Improve existing neighborhoods.
- 45 More green space areas.
- 46 Blind spot parking
- 48 City to plant trees, require sidewalks.
- More affordable housing/curb 1% Johnson County corporate commuters.
- 51 In and out easy.
- 53 Local parks (green spaces).
- 55 Stop the proliferation of additional apartment buildings.
- Re-use of existing space.
- 57 Slow down on the apartment complexes.
- No more tall buildings downtown!
- 62 Integrated with service, not sequestered suburban model.
- Roundabouts need signs on yielding. People don't know how to use them.
- No more apartment complexes with boxes of apartments.
- 67 Stop putting apartments in residential neighborhoods.

- 70 Make sure they are realistic developments supported by real interest.
- Maintain uniqueness and character of Lawrence.
- 73 Senior living takes too much money.
- Maybe gentrification of existing neighborhoods (e.g. east Lawrence).
- 76 Limit apartment sprawl.
 - More neighborhood developments with pools and club buildings to create a family-
- 78 friendly environment.
 - Quality of homes should be held to higher standards. Builders get away with way too
- 81 much.
- Mix controlled income housing and retail into residential areas (multi-use).
- 84 Stop going west!
- Make sure we don't overbuild.
- 67 Given the Johnson County style of architecture, don't allow it!
- Affordable housing integrated into new neighborhoods and housing developments.
- 89 Less city regulation.
- 90 Quality of construction.
 - I like the energy standard for new construction, but it seems like the homes are very
- 92 large.
- 94 Quality of construction.
- There seem to be apartments and multifamily scattered everywhere.
- 97 Enforce covenants to ensure cleanliness.
- 99 Fewer apartments and larger acreage for single family zoning.
- High quality, affordable, multipurpose residential areas.
- Finish the SLT!
- Lighting of streets, speed bumps in neighborhoods.
- Highway through without stoplights, west to east.
 - Make affordable for working class families, and make accessible by public
- transportation.
 - I think the new residential development should provide tax dollars to new schools
- that will be required by the development.
- 111 Create more jobs, attract new business.
- 112 Hiking and biking trails.
 - Stop being the servants of developers maximizing their profits with public subsidies.
- 113 Terrible downtown decisions contradicting historical preservation law.
- 114 Controlling rentals, number of tenants/building.
- Ease of access to schools.

Need developer who will stop doing the same old thing — be innovative. Subdivisions shouldn't be cookie-cutter, but should have aesthetic concession. They are ugly and uninspired. Do not take advantage of south sun, nor incorporate eco-

- 118 friendly features.
- Open green spaces, landlord upkeep.
- 120 Build fewer apartments.
- Leave the development to those developers who know what they are doing.

When it comes to concrete and street repair, the city (Steve Lashley) needs to follow the guidelines for concrete repair put into code enforcement by the city. The cookie

- 122 cutter repair is horrible.
- 123 No roundabouts.
- 125 Safety of bicycling in city
- 127 Multi-use zoning.
- Require better materials and better inspections.
- 130 More recycling accessibility in multi-family communities.
- 131 Look less like Johnson County or suburban Topeka.
- 133 Fewer apartment developments, more private homes.
- Don't have only one level of housing.
- 135 Less taxes

I think the building of apartment complexes needs to stop. I think these will be the ghettos of the future. The complex on 6th St. near Wal-Mart looks like a

- concentration camp!
- 137 Affordable housing.
- Ensure there are natural areas incorporated.
- Disclose what is happening with the wetlands vs. roadway expansion.
- 141 More sidewalks
- 142 Availability of quality housing for low income.
- 144 Teach drivers how to use the roundabouts. I hate them.
- 145 Streets -- right hand turn lanes at intersections.
- Don't concentrate apartment developments.
- Don't build anymore take current structures and remodel.
- 155 Get city out of it.
- Do nothing.
- Keep multi housing separate from single family homes!!

I'd prefer that the question asked the same about existing and older neighborhoods.

- We haven't had curbs on our street for 20 years!
- 161 Every house looks the same -- streets in new areas confusing.
- 165 Controlling the amount of garbage construction crews leave behind.
- 167 Require complete streets.
- 168 Getting traffic lights synchronized to improve traffic flow.
- Safety of walking on sidewalks from bicycles and skateboarding.

- I would recommend tax incentives to grow and renovate our existing
- neighborhoods, instead of a bunch of new neighborhoods!
- 171 More architecturally interesting residences!
- 172 Incorporate public green space into neighborhoods.
- Ease of transportation in development areas.
- 175 Walking and bicycle paths.
 - Land costs are high due to city's restrictive development policies. Open up several
- hundred more acres for development, and land costs will decline.
- 179 Strict code enforcement, improved codes.
 - Hold landlords accountable for quality of housing in student neighborhoods,
- 180 especially management companies.
- 181 Walking and bike paths should be build at same time.
- No roundabouts would be great; removal of selected roundabouts.
 - I would have it mixed with old neighborhoods and have it north, south and east of
- the city.
- Do not pile neighborhoods on top of each other and space houses 10 feet apart.
- 188 Parks and recreation
- Do not put in multi-lane roundabouts in residential areas.
- Let all homes have their own character, design and color.
- Limit number of developments to prevent empty lots.
 - We are at capacity with apartments -- NO MORE. Add more pedestrian crosswalks
- with lights on Bob Billing and around grade schools.
- 196 Creating affordable, quality housing, not just new luxury homes.
- 197 Limit growth.
- 198 Less sprawl and more mixed use.
- "Curb appeal" -- entrance into neighborhoods.
- 202 Easier access to green space, and friendly parks in west Lawrence.
- Starter homes for our young people to keep them here!
- 207 Moderate income housing on east side.
- 211 Higher quality of building material, and longer lots with trees.
- No more apartment complexes.
- 213 Increase population.
- Restrict the suburb mentality. West Lawrence looks like Johnson County Junior.
- Make sure streets are built to last.
- 218 Stricter design standards.
- Making the homes for all incomes, and not just college based.
- 223 Ensure the developments are unique and quality built.
- Ensure road access is matched to the number of new residences.
- 225 Less apartments.
- 227 A reduction in the number of apartment complexes.

- 228 Limit it! City is growing too rapidly and haphazardly!
- 231 Better access to collectors and arterials.
- 233 Too much regulation, involvement and difficult.
- 234 Push for more entry level homes that are new.
- No roundabouts!
- 236 Quit building so many apartment complexes.
- Pay as you go.
- 238 More separation of multi-family and single family neighborhoods.
- 239 More manageable housing costs.
- 240 To build bicycle and pedestrian infrastructure along with new housing.
- 241 Affordable single family homes.
- 243 Stop building so many [darn] apartment complexes!
- 248 Availability of housing (cost).
- 249 Pricing.
- Require greater attention to water conversation/management.
- 251 Slower growth, more community centers, neighborhood oriented.
- 252 Sidewalks so children can walk to school, room on roads for bicycles.
 - Inspections of exteriors, and relocate the homeless shelter to an area close to
- 253 downtown.
- 255 Control the development and maintenance of apartment complexes.
- 256 Hire local contractors, reduce outside workforces.
- 258 Better traffic planning in new residential developments.
- 260 Stop cramming, leave slightly larger plots.
- Neighborhood street lighting.
- 263 Communication with neighboring residential developments.
- 264 Off street parking.
- Bigger lots, sidewalks on both sides of street, pocket parks.
- 266 Keeping housing costs reasonable.
- 269 Entry level housing is too expensive for new home owners.
- 270 Sidewalks.
- 271 More connections to regular streets, fewer cul-de-sacs.
- New employment opportunities.
- 274 Improve east Lawrence from Mass St. to Cider Art Gallery.
- 275 More connected bicycle routes.
- 276 Stop it!
- 278 Re-engineer roadways to increase traffic flow.
 - Take out small street islands on side streets. Make large roundabouts seeable 360
- degrees. One level accessible housing.
 - Slow down! Stop giving incentives to builders. They make enough money without
- our tax dollars.
- No more apartment complexes.

- 282 Slow down development, include more space between houses.
- 284 Extend the existing city grid into the developing area.
- 285 Limit apartment buildings.
- 286 Affordability.
- 287 Better planning.
- Less disparity; they are either future slums or palaces.
- Affordable housing for all.
- Ease of getting to major roads.
- 291 Slow the apartment and duplex growth. More single family residences.
- 292 Walk -- pedestrian. Walking, cycling.
- 293 Better integration/proximity of neighborhoods with retail services.
- 294 Plant and maintain trees.
- 297 Cessation of mixed use in neighborhoods.
- 298 Mixed use multi-family housing downtown.
- More attention to open spaces, walking/biking, maintaining natural resources.

All schools should have sidewalks adjacent to the property on all sides of the school. Langston Hughes Elementary has the least number of sidewalks adjacent to the property out of all the elementary schools in Lawrence. We want to promote

- 301 walking.
 - Development of more housing for non-students (like leases that aren't a year from
- 302 August through July, for starters).
- More green space, more trees required in new development, make streets wider.
- 305 Closeness to neighborhood school.
- 306 Maintain green space -- limit apartment development.
- 308 Trees and natural beauty.
- Repair maintenance schedule.
- 310 Are they on a bus route?
- No roundabouts.
- More grocery choices on southeast side of town.
- 316 Stop allowing developers to charge above fair market value on homes.
- 317 Better planning and access to services.
- 318 Tornado shelters for neighborhoods or townspeople.
- Remove traffic circles.
- 320 Building less apartment complexes.
- 321 Better retirement-compatible housing.
- 326 Price needs to be affordable to middle class.
- 327 Property taxes are high!
- 328 Offering transportation to those currently in new neighborhoods.
- 329 Better tax breaks for business (small and large).
- 330 More parks, and fenced dog park.
- 331 Straight streets.

- 334 Less apartment complexes.
- Stop building so many apartment buildings. Renovate the old ones.
- 336 Stop building roundabouts.
- Clean up Kentucky and Tennessee, and do away with parking on them.
- 338 Affordability.
- 340 Stop sprawling towards Topeka.
- 344 Stop it.
- Adequate spacing between buildings so to allow for greenery.
 - Most I think have houses too close to each other, and they all look the same. Very
- 347 boring, not pretty.
- 348 Increase walkability.
- 351 Stop building everything as a townhome -- it's too cookie cutter.
- Less large scale apartment complexes, especially at entrance to city.
- 353 Mom and Pop grocery zoning.
- 355 Walking and bicycle paths.
- 357 More good jobs.
- 358 Faster action.
- 360 To maintain natural habitats.
- 361 More affordable housing.
- Quality of building materials.
- Revitalize older neighborhoods over constant westward expansion.
- Manage within your budget in a down economy; why build a library?
- 365 Limit apartment development.
- Less expensive apartment complexes being developed.
- Don't let existing apartment complexes become dilapidated.
- 368 More accessible housing?
- 370 Dedicated bike lanes on every street, and wide sidewalks connecting to major streets.
- Walkability to community schools, businesses, resources.
- 372 Not over-building.
- 374 Better selection of builders.
- Too few varied developers, same ones all the time.
- Needs assessment! Do we really need more apartment buildings?
- Uniqueness. Most new neighborhoods look like ones here or in any similar city.
- 380 Better road system in south Lawrence.
- Mixed use neighborhoods should have retail connection.
- Quality of the homes; maintain natural vegetation (trees) if possible.
- Lawrence is already over-building. Nothing.
- 387 Attention to parking on streets.
- 388 Hardened shelters.
- 390 More single family homes, less apartments.

391	Energy and water efficient standards for all new construction. Emulate what the city of Hays is implementing.
393	Revitalize older neighborhoods.
394	Diversity in homes.
395	Build one family homes only.
397	Understand the influence of housing on road congestion.
399	Don't take any more farmland.
400	We need to make sure we have adequate water resources.
402	Recover the streets that really need to be recovered. I live on a street that hasn't been recovered in 30+ years.
403	Stop the building of cheap, cookie cutter houses out west; focus on revitalizing existing areas.
405	The development of housing 'clusters' of like-looking homes is overwhelming. Homes, outside downtown and middle, are being built on top of each other. No character.
407	Do not like multi-family residential areas.
408	They seem excessive when there are so many empty houses and apartments.
409	Plant more maple trees.
411	Less mega apartment buildings.
412	Stop making cookie cutter houses.
414	Too much cookie cutter houses with similar colors and roofing materials.
415	Wider sidewalks that connect, and bicycle lanes.
416	Quality housing.
418	Make sure it makes sense.
420	Bring lots on the market in greater numbers, not the dribbling few at a time.
421	Bicycle paths.
422	The homes are all built with sticks, generic looking and still expensive. Encourage unique building styles and neighborhoods.
423	Improve road/gutter/curb connections on residential streets (Overland Dr).
424	Resolve the image of the city as 'difficult to work with' while keeping developers from running roughshod over the rules.
425	Reduce restrictions to lower price.
426	Connect major trails.
427	Better walking-as-transportation options outside of downtown area (which is already good).
428	Make it affordable.
429	More space between homes.
432	Wider streets for on-street parking.
433	Stop building apartments.
438	Plan for bicycles.
440	Creating walkable business areas (restaurants, etc.) for each neighborhood.

- 441 Planning and follow up.
- Access to local food -- garden/farm areas -- access to basic needs without driving.
- 443 Larger lots.
- Develop smartly, have basements, build character (no cookie cutter houses).
 - Stop wasteful use of land and continually spreading away from downtown. Fill
- 445 vacant stores first.
- Fix the timing of stoplights.
- 450 Quality construction.
- Build in and around downtown.
- Public transportation needs significant improvement!
- 455 No more circles!
- Too many apartments! Too many vacant buildings.
- Stop developing multi-family housing in and near single family housing.
- Less cookie cutter, more diverse, more energy efficient.
- Slow it down a bit.
- Using old west Lawrence as a start for appearance.
- Build better housing, energy efficient, low upkeep, tornado and wind resistant.
- More retail and restaurants downtown.
- Green space connections to other neighborhoods/developments.
- Activities for teens and young adults.
 - Better design and planning -- green space management, building standards, no
- standards of fencing, poor, look at Johnson County standards.
- Growing major streets to handle growing traffic with growing population.
- Stay traditional. Modern is not long-lasting. Please no more roundabouts!
- Revitalization of the area known as the 'student ghetto'.
- Attention to the actual need of housing, rather than catering to certain builders.
 - Electronic public transport, specifically a tram serving both downtown and old west
- 475 Lawrence and KU campus!
- 476 Fewer McMansions.
- 478 Construct new streets so they last longer and can handle construction traffic.
- 483 Careful examination of architectural styles.
- 484 More single family dwellings.
- 485 Incorporate natural surroundings and environment into development.
- Quality affordable housing. Stop the cookie cutter house neighborhoods.
- Take care of older streets, not ignore.
- Needs to slow down on building.
- 490 Less multi-family additions.
- 491 Develop east Lawrence/single family.
 - Less isolation of housing, meaning more integrated with commercial, school, and
- 492 recreation areas.

- 493 Install separate sidewalks and bike paths!
- Restrictions to prevent excessive density too many apartments.
- Don't be ridiculous about inspections on buildings, and building permit price.
- 498 Affordable housing for middle class retirees.
- Better zoning -- poor quality of building.
- Lower cost, or add more neighborhood parks.
- More single family homes, less apartments.
- Longevity, apartments that stand up over time.
- More one level homes.
- 510 Limit them.
- Lower property tax.
- 513 Quality of homes is substandard.
- 514 Build in green spaces.
- Hold developers accountable for long-term housing quality.
- 516 Affordable housing for middle class.
- 520 Improve width of roads, existing and new.
- Limit the number of apartment buildings; proliferation is rampant.
- 522 Biking -- very dangerous to bike in Lawrence.
- More affordable condos for seniors near/in downtown.
 - Stop building new residential. The population is not growing that much, and it's not
- 526 sustainable!
- 527 Infill. Stop expanding west.
- 528 Less apartments.
 - They are cookie cutter and boring, with no character. Porches, old neighborhood
- 530 feeling would be nice.
- 531 Quality!
- 532 Affordability.
- Fix our roads! Too many potholes!
- Gray water system creation (protect natural resources, water).
- 537 Develop more mixed use housing.
- 538 Stop building so many apartments.
- More houses, less apartments/student type housing.
- 540 Urban sprawl, no diversity.
- Ease to get to major roads or highways.

Control outward expansion; need to build in city center. No more parking garages that aren't multi-use! Why weren't there shops on main floor of library parking

- 542 garage?
- Require approval by landscaping and spatial architect. Wider residential streets.
- Don't allow downtown high-rise buildings.

Don't destroy downtown by putting high-rises and too many parking garages. Keep 546 it small and local, more character. Require diversity in home plans and colors of exteriors (they all look alike). 547Environmental issues and planning for future of downtown as focal points of 551shopping and cultural hub. More local businesses; protect the farmer's market. 552553 Less expensive housing. Single family housing, not apartments, townhomes, or HOAs. 556 557 Affordable for middle class. Incorporate small natural, park-like areas within residential development. 558 Fix the old first. 559 561 Pedestrian safety -- even sidewalks, streetlights, crosswalks. 562 Appearance. Stop. 565 567 Build road system to support new residents in area. Slow down on it. Put more resources in existing residential areas. 568 569 Limit sprawl and new residential development. More cafeteria-style restaurants. 570 Walks, parks, not overcrowding. 574 Dedicated parkland developed with citizens' input and a parks/recreation master 576 plan that is current so the parks adequately serve the build out of development. Affordable housing, vs. high end housing, leads to attracting middle class. 577 Look how it affects traffic and road improvements. 579 Sidewalks. 580 Make them accessible to market on foot. 581 Do not move into valuable farmland. More moderate homes, less high dollar homes. 582 Stop the building of apartments in Lawrence. Not needed. 586 More individual housing for rent/purchase, less subdivisions. 587 A look at the use of streets before new residential development. 591 Less apartments, more single family. 592 Make it affordable. 594 To incorporate a variety of styles of housing -- multi-family, single/small family, student, single person - for a variety of incomes. 595 Reduce urban sprawl. 599 Adequate green space within each development, including water runoff catch basins that are functional, more than gratuitous. 600 Strict rules on litter cleanup/public dumping. 601 The apartments across from Wal-Mart are ugly! Too many apartments. 602

No more large apartment complexes downtown. Preserve downtown.

604

- 605 Impact on existing adjacent neighborhoods.
- 606 Consolidated schools.
- 608 Proper amounts of natural resources.
- Don't allow cookie cutter homes.
- Quality housing for all income groups.
- 615 Green space.
- More diversity in house type. They all look more or less the same.
- Stop trying to micromanage it.
 - Slow it down. Renovate existing and improve. The new is so big it gobbles up the
- 621 view.
- 622 Landlords have too much power and get too many breaks.
- Allow growth without all the hassle.
- Make custom houses with bigger lots, no fenced yard.
- 625 Less apartments, more single homes or duplexes.
- Find a way to make average renter income and cost match up.
- Biking/walking access to the rest of Lawrence.
- 628 Infrastructure.
- The necessity of so many large apartment complexes.
- 632 Less apartment development.
- They should not be allowed to over-build.
- 636 Nature preservation.
- 638 Green space -- walking paths within the residential developments.
- They should fully pay for new required infrastructure.
- Street quality and reduction of cars curbside.
- Keep green space in every development.
- 646 Incorporation of natural landscape with development.
- 647 Eliminate stop signs on Wakarusa.
- Rental that is not an apartment complex.
- Some more space between houses.
- 652 Limit amount of multi-family (student) housing in areas.
- 653 Combined use retail and housing: local integrated neighborhoods.
- 654 Park space added.
- 655 Open space, mixed use.
- 656 Cost of housing.
- More distance between homes. No more cookie cutter neighborhoods.
- 658 Diversity.
- Residential developments are downgraded with apartment complexes.
- Affordable quality housing.
 - Stop building little boxes all alike, and strengthen quality with more demanding
- building codes.
- 665 Sidewalk access down both sides of every street.

- 667 Improve what exists and limit expansion.
- No new roundabouts.
- Ease of entering and exiting development.
- No more 3+ story buildings downtown.
- Stop the cul-de-sacs!
- Ensure easy access to major roadways.
- Stop building apartment complexes and start building affordable homes.
- New highway development through city to avoid semis on busy streets.
 - Allow trash service to be outsourced. The city does need to handle trash -- let
- another company do it.
- Fewer apartment complexes.
- 682 Affordability to first-time homeowners.
- 683 Bigger backyards.
- 684 Create more housing in established areas. Decrease subdivision sprawl.
- 685 Eliminate blight! Especially east of Mass.
- Not comfortable with two lane roundabouts.
 - Don't build homes by use of repetition, the same floor plan over and over again in
- the same area of development. Subdivisions lose character.
- 694 Include sidewalks, mixed density.
- 696 Require sidewalks, streetlights.
- More development in the east part of town, not just west.
- 699 Less bland, boring structures. No more tan/brown!
- Make neighborhood streets wider, and limit parking to one side of the street.
- Allow other contractors, etc., to come in.
- 702 Clean things up.
- 704 Affordable single family homes.
- 705 Consider multi-family/generation zoning.
- 707 Provide sidewalks.
- 708 Go back to five acre building lots.
- 709 Upkeep on east side housing.
- 710 More homes, less apartments.
- 713 Less of it.
- More infill. The Commons did not work in NW Lawrence.
- Quality, appearance and safety. Cheap housing invites crime.
- 718 Less government involvement/market based.
- 719 Mix of uses.
- More sustainable expansion (if that's not an oxymoron!).
- 722 Stop doing cul-de-sacs. Need more entrances and exits for a subdivision.
- Hold all developers to the same requirements.
- 724 Cheaper.
- 728 Provide green space in new residential subdivisions.

- 729 Planned green space and parks.
- 731 Increase lot size (minimum).
- 734 They need to be less general.
- 735 Incorporate bike and walking trails.
- 736 Less apartments, more single family housing.
- 737 More jobs.
- 739 Create walking communities where groceries and stores are within walking distance.
 - Efforts should be made to maintain and improve existing residential areas, and green
- space in new developments should be preserved.
- 741 Plant trees.
- Maintain heritage, use native materials, keep students' needs in mind.
- More street lighting in areas.
- Separation of single family and apartments.
- 750 More affordable housing.
- More space required between new homes.
- Make the developers build sidewalks in every neighborhood, and parks.
 - There should be more diversity in architecture, landscaping, and more shopping
- opportunity in residential neighborhoods, especially north from 6th St.
- More unique architecture.
- 757 Rent control.
- More/better options for low-income families.
- Less of them, more affordable.
- 760 Affordable housing.
- Affordable housing.
- More green space.
 - Parks and public spaces in the residential neighborhoods paid for by the developers
- 763 and residents!
- Developer should pay for all roads, curbs, sidewalks and utilities.
- Stop expanding. No new business south of K-10 and 59.
- 773 Access to public transportation.
- 775 Stop.
- 776 Appraisal/architected/city blueprint.
- 778 More trails.
- Neighborhoods should have walkable access to shopping, recreation, and schools.
- Variation all the houses are the same!
- Less apartments.
- 788 Affordability.

- Design environmentally friendly and walkable developments (include green spaces
- as key component).
 - Good oversight on planning and quality of building, not just allowing quick cheap
- housing to go up.
- 792 Solar and wind power should be used.
- 793 Housing for seniors and for all income levels.
- We need low density housing. Lawrence is already too dense.
- Forget new, and improve what is already built.
- Need more businesses to come to Douglas County.
- 801 Improve infrastructure.
- More affordable homes. Who is buying all the new \$500K homes being built?!
- Affordable for low income families.
- Neighborhood parks (see Fort Collins, CO).
- 806 Affordability.
- 807 School centered closer to residential areas.
- 809 Better maintenance of the sidewalk of residential areas.
- 810 Highway loop around city.
- 811 Lower rents.
- Less housing for students, more housing for the poor.
- Get rid of the cheap, closely spaced, cookie cutter houses going in.
- Attention to environmental issues.
- Make sure there is adequate green space/park areas.
- 819 Affordable!
- More room between houses. Give them a yard.
 - Parking downtown needs to change. Apartment residents should be able to acquire
- parking that won't vanish during large events downtown.
- Look of things.
- 826 Straight forward streets, reduction of 'same name' streets, Terraces, Circles, Courts.
- Do not incorporate rentals in residential neighborhoods.
- 830 Affordable housing with good quality.
- 831 Affordability.
- 832 Controlling sprawl.
- 835 Encourage renovation, and appropriate infill in old neighborhoods.
- Parks and open space.
- Put an end to them. Lawrence doesn't need new residential development.
- 839 Better road planning and access.
- 840 Too many apartment complexes!
- Need less new development.
- More parks and green space to include more trees.

844	Impact of traffic volume and flow generated by new development should be accommodated with improvements to make traffic arteries.
846	More open space.
847	Maintain quality and appearance.
849	There are too many apartment complexes in the middle of residential neighborhoods. Zoning issues.
850	This community is too crowded for quality biking/walking safety.
852	Good sidewalks and bike lanes.
853	Neighborhood Watch/police patrol.
854	Stop the sprawl and high density building.
855	Space between structures; homes are too close to one another.
859	Free public transit for residents.
860	Off-street parking should be available for all residents.
863	Varied zoning.
866	Enforcement of city codes.
867	Control growth. Do not overbuild, especially apartments.
868	Lower taxes.
869	Multi-use and sustainability is ignored (mostly).
870	Stop building townhome sections and apartment buildings.
871	More space between housing, more homes, less apartments.
	Don't destroy a natural area and then name the development for the thing now
873	absent; instead, be sure to preserve a significant percentage of the natural character.
873 877	•
	absent; instead, be sure to preserve a significant percentage of the natural character.
877	absent; instead, be sure to preserve a significant percentage of the natural character. Place focus on inner city revitalization.
877 878	absent; instead, be sure to preserve a significant percentage of the natural character. Place focus on inner city revitalization. Diversity.
877 878 879	absent; instead, be sure to preserve a significant percentage of the natural character. Place focus on inner city revitalization. Diversity. Do not expand over historic areas.
877 878 879 881	absent; instead, be sure to preserve a significant percentage of the natural character. Place focus on inner city revitalization. Diversity. Do not expand over historic areas. Less development.
877 878 879 881 882	absent; instead, be sure to preserve a significant percentage of the natural character. Place focus on inner city revitalization. Diversity. Do not expand over historic areas. Less development. Stop developing west! Lawrence is almost to Lecompton.
877 878 879 881 882 884	absent; instead, be sure to preserve a significant percentage of the natural character. Place focus on inner city revitalization. Diversity. Do not expand over historic areas. Less development. Stop developing west! Lawrence is almost to Lecompton. More condo development in urban core suitable to middle income seniors.
877 878 879 881 882 884 885	absent; instead, be sure to preserve a significant percentage of the natural character. Place focus on inner city revitalization. Diversity. Do not expand over historic areas. Less development. Stop developing west! Lawrence is almost to Lecompton. More condo development in urban core suitable to middle income seniors. Quit giving developers total preference over the residents.
877 878 879 881 882 884 885	absent; instead, be sure to preserve a significant percentage of the natural character. Place focus on inner city revitalization. Diversity. Do not expand over historic areas. Less development. Stop developing west! Lawrence is almost to Lecompton. More condo development in urban core suitable to middle income seniors. Quit giving developers total preference over the residents. Less boring cookie cutter architectural styles! Houses are too close together.
877 878 879 881 882 884 885	absent; instead, be sure to preserve a significant percentage of the natural character. Place focus on inner city revitalization. Diversity. Do not expand over historic areas. Less development. Stop developing west! Lawrence is almost to Lecompton. More condo development in urban core suitable to middle income seniors. Quit giving developers total preference over the residents. Less boring cookie cutter architectural styles!
877 878 879 881 882 884 885 886 887	absent; instead, be sure to preserve a significant percentage of the natural character. Place focus on inner city revitalization. Diversity. Do not expand over historic areas. Less development. Stop developing west! Lawrence is almost to Lecompton. More condo development in urban core suitable to middle income seniors. Quit giving developers total preference over the residents. Less boring cookie cutter architectural styles! Houses are too close together. Townhouses, duplexes and apartments should stop. Affordable, non-attached single
877 878 879 881 882 884 885 886 887	absent; instead, be sure to preserve a significant percentage of the natural character. Place focus on inner city revitalization. Diversity. Do not expand over historic areas. Less development. Stop developing west! Lawrence is almost to Lecompton. More condo development in urban core suitable to middle income seniors. Quit giving developers total preference over the residents. Less boring cookie cutter architectural styles! Houses are too close together. Townhouses, duplexes and apartments should stop. Affordable, non-attached single family homes are the American Dream.
877 878 879 881 882 884 885 886 887	absent; instead, be sure to preserve a significant percentage of the natural character. Place focus on inner city revitalization. Diversity. Do not expand over historic areas. Less development. Stop developing west! Lawrence is almost to Lecompton. More condo development in urban core suitable to middle income seniors. Quit giving developers total preference over the residents. Less boring cookie cutter architectural styles! Houses are too close together. Townhouses, duplexes and apartments should stop. Affordable, non-attached single family homes are the American Dream. Better city planning.
877 878 879 881 882 884 885 886 887 888 889	absent; instead, be sure to preserve a significant percentage of the natural character. Place focus on inner city revitalization. Diversity. Do not expand over historic areas. Less development. Stop developing west! Lawrence is almost to Lecompton. More condo development in urban core suitable to middle income seniors. Quit giving developers total preference over the residents. Less boring cookie cutter architectural styles! Houses are too close together. Townhouses, duplexes and apartments should stop. Affordable, non-attached single family homes are the American Dream. Better city planning. Increase in mode of transportation like buses.
877 878 879 881 882 884 885 886 887 888 889 891	absent; instead, be sure to preserve a significant percentage of the natural character. Place focus on inner city revitalization. Diversity. Do not expand over historic areas. Less development. Stop developing west! Lawrence is almost to Lecompton. More condo development in urban core suitable to middle income seniors. Quit giving developers total preference over the residents. Less boring cookie cutter architectural styles! Houses are too close together. Townhouses, duplexes and apartments should stop. Affordable, non-attached single family homes are the American Dream. Better city planning. Increase in mode of transportation like buses. Having the infrastructure in place to handle new development and growth.
877 878 879 881 882 884 885 886 887 888 889 891 892 893	absent; instead, be sure to preserve a significant percentage of the natural character. Place focus on inner city revitalization. Diversity. Do not expand over historic areas. Less development. Stop developing west! Lawrence is almost to Lecompton. More condo development in urban core suitable to middle income seniors. Quit giving developers total preference over the residents. Less boring cookie cutter architectural styles! Houses are too close together. Townhouses, duplexes and apartments should stop. Affordable, non-attached single family homes are the American Dream. Better city planning. Increase in mode of transportation like buses. Having the infrastructure in place to handle new development and growth. Developers pay for most or all of infrastructure.
877 878 879 881 882 884 885 886 887 888 889 891 892 893 895	absent; instead, be sure to preserve a significant percentage of the natural character. Place focus on inner city revitalization. Diversity. Do not expand over historic areas. Less development. Stop developing west! Lawrence is almost to Lecompton. More condo development in urban core suitable to middle income seniors. Quit giving developers total preference over the residents. Less boring cookie cutter architectural styles! Houses are too close together. Townhouses, duplexes and apartments should stop. Affordable, non-attached single family homes are the American Dream. Better city planning. Increase in mode of transportation like buses. Having the infrastructure in place to handle new development and growth. Developers pay for most or all of infrastructure. That it only occurs if existing developments are 100% occupied.

899	Get rid of the roundabout intersections. They are overused in Lawrence at small intersections where they tend to impede, rather than help, traffic flow.
900	Over 55 communities.
902	More green space in all developments.
903	Quality and character improvement of new developments.
904	Require sidewalks on both sides of the streets.
908	Affordable housing combined with greater public transit.
909	Fewer apartments.
910	New quality housing that's affordable, and not geared towards students.
911	Sidewalks on both sides of streets, and walking areas in neighborhoods.
914	Continue to improve infrastructure.
915	Discourage cookie cutter housing developments ugh.
918	Increase density and public transit access.
922	More senior living, improving eastern Lawrence.
923	I want individual buyers building their own homes, not mass construction, or at least model communities of Old West Lawrence style (give it character).
926	Quality housing that will look nice 20 years from now.
928	Affordability/quality.
931	Encourage more single family homes.
932	Don't mix multi-unit housing with single family developments. The multi-family units are always used as rentals, and are poorly maintained.
938	Seems like there is an over-saturation of apartment complexes.
939	Jobs.
941	More through streets.
942	Access from subdivisions to major streets.
944	Less apartments.
948	More affordable single family dwelling development, \$200K and under.
949	Sidewalks and lighting.
951	Incorporate more accessible housing, especially new apartment complexes or rental units.
952	More affordable housing options included in plans. Increase ratio of market ratio to subsidized.
954	Make it easier for people to create co-housing and off-grid living with less cost and administrative hassles.
956	An architectural style for new neighborhoods.
957	Don't build a new nice area, and then put apartments and duplexes in that area!
959	Honestly, don't know.
962	Careful thought in regards to the environment.
965	Limit the westward expansion.
967	Sidewalk maintenance in older neighborhoods.

More affordable housing. 968 970 Limit large, poorly built apartment complexes and townhomes built to rent. More affordable housing. 971 Build better quality housing. 972 Less apartment complexes. 973 Zoning. 974 Sustainable, regenerative design -- develop sites serviced by existing infrastructure, limit green field development. 975 Inclusion of all economic levels. 976 Limit number of new development, too many apartments, not taking care of existing 977 structures. 978 Affordable single family homes. Already enough apartments and high-cost homes. Family friendly neighborhoods. 981 More research on traffic flow in and out regarding existing residential neighborhood 982 impact. 983 Equality between east and west side. More individuality in construction. 984 My preference is for smaller one and two-story homes. Large homes with tiny yards do not appeal to me. 986 No new developments. Revitalize existing neighborhoods. 987 Make it affordable -- no more ridiculous apartment prices. 989 Quality low-income housing. 990 Too much cookie cutter-looking houses. 991 997 Affordability. Build more homes for single family, low to moderate income, for purchase, not 998 rentals. More parks and open space. 999 More community neighborhoods. Knowing your neighbors. Neighborhood Watch areas, neighborhood events. 1001 1003 Expand low income housing. Good roads and sidewalks. Safety first! 1004 Don't fix all roads at once in one area. 1005 1006 Having green space. Consideration of lower income groups. 1009 Stop building apartments. 1011 Preplan neighborhoods and then stick with the plan so that how they develop is 1012 predictable. Too many apartments -- need more affordable single family homes. 1014 You need to stop the sprawl. Redevelop existing neighborhoods, and quit spreading 1017 into all the farmland, pasture land, etc.

- 1018 Too many apartment complexes.
- 1019 Affordable and sustainable.
- Multi-use neighborhoods, high building standards.
- 1024 Develop good paying jobs.
- 1029 I don't think we need new residential development.
- Find a place for a big meeting for the town to come to.
- 1036 Encourage increased density.
- 1038 Street repair.
- 1042 Lower priced housing.
- 1043 More gray field development; stop green field development.
- 1045 More affordable housing.
- 1049 More planning, and get input from neighbors.
- 1050 Access to grocery stores.
- 1051 Infill always improves residential developments.
- 1052 Wider streets! Our street is so narrow!
 - Affordable, meaning based on minimum wage pay since there are few living wage
- opportunities in Lawrence.
- 1055 Incorporate green space/parks.
- Stop the westward expansion, and gentrify older neighborhoods.
- 1058 Provide sidewalks.
- Don't allow a bunch of rentals added to a single family dwelling owned street.
- Require more trees along street property lines, and landscaping in general.
- 1061 Incorporating natural areas.
- 1062 Access to public transportation and recreation/fitness options.
- 1063 Make them more affordable.
- Quit building apartment complexes, and focus on single family homes!
- Replace roundabouts with stop signs.
- 1066 Throw the Fritzel family in jail.
- 1068 Slow down on building multi-residence (apartment) buildings.
- Need access to public transportation.
 - Do we really need all of the apartments? If so, better landscaping, look, especially
- the apartments on 6th -- ugly!
- 1071 Parks.
- 1072 Quality workmanship.
- No more big apartment complexes enough is enough!
- 1074 Apartment buildings over subdivisions.
- 1075 Attention to walkability (walkscore.com) and sustainability, impact on downtown.
 - Prevent sprawl define a limit for city growth and create incentives to build within
- set boundaries.

1077	The majority of new housing is \$250K or more, and they are too close to one another.
1079	Cut down on apartment complexes!
1082	Space.
1084	How about to construct a new airport.
	Better traffic control = roundabouts, etc. Also denser, walkable multi-use
1085	neighborhoods.
1088	Quality taking time/effort to do it well and not just quickly.
1089	Multi-use neighborhoods.
1092	Encourage more mixed-use residential/commercial space.
1093	Focus more attention on affordability in non-student housing.
1099	Cost effectiveness.
1100	Traffic lights for congestion.
1101	Stop building.
1106	Stop the environmental nuts.
1107	Green, renewable and diversified creative architecture.
1108	Inclusion of bike lanes (cars and bikes should not share the road).
1109	Higher quality, less cheap student apartments.
1110	Increase density.
	Building quality should be a factor so they aren't rundown too quickly, in regards to
1111	apartments/duplexes, etc.
1112	Drive down the cost of land.
1115	Better quality residential streets and curbs.
1116	Affordable housing for seniors.
1117	More spacing between houses.
1118	Keeping the roads smooth free of bumps, dips and potholes.
1119	Multi-purpose use residential development matching the character of Lawrence downtown.
1121	More spacious, not so close together.
1122	Eliminate roundabouts.
1123	Less of the sprawl, more infill to replace deteriorating existing structures.
1125	Housing for two generations.
1127	Lower property tax.
1128	Stop it; no growth.
1129	Better engineering/construction/inspection of new roadways.
1130	Subdivision layout for solar access.
1132	More single/multi-family homes, NOT giant apartment complexes.
1135	Less restrictions, but not on quality.
1136	More lights on crosswalks for school areas.

Don't over-regulate.

1139	Quit the suburban sprawl — huge houses eat up green open space. It's ugly, expensive, and does not add to character of Lawrence! Need more cottages, smaller dwellings, and affordable housing/housing options for all citizens of the community!
1140	More quality, pet-friendly, low income housing.
1141	Slow down.
1142	Require more green/open space.
1145	Restrict future apartment buildings.
1147	Keep green space.
1149	Too much too close together/apartment complexes within single family homes neighborhoods bad idea.
1152	Reduce apartments, increase townhomes/4-plexes.
1155	More affordable housing for low income groups.
1156	More affordable housing.
1157	Fewer apartments.
1158	More space in between houses, and more diversity of home construction.
1159	Less apartments.
1160	Limit apartment building.
1162	Insisting on matching look of new development with area. Insisting on remodeling older units over building newer units.
1165	More affordable housing for low income people.
1166	Sidewalks, wide streets.
1167	Consider mixed use, avoid sprawl.
1168	Affordability.
1169	Affordable housing under \$500/month rental.
1171	Some of them are just plain ugly they are two and three car garages looking for a house.
1173	More attention to community members' opinions on new developments.
1174	Affordable housing in neighborhood subsystems.
1176	More single family, less apartments.
1177	Less large apartment complexes.
1178	A park west of Wakarusa, or planting trees in new neighborhoods.
1179	They should not all look the same.
1180	Make it quality.
1182	Low quality throw up homes.
1184	New building needs to be sensitive to the uniqueness of the city, and not mimic Johnson County.
1185	Smaller, better maintained, better integrated into existing residential and commercial.
1187	Roundabouts are a detriment, as are traffic circles.
1189	It should be well planned and meet zoning requirements.

- Better infrastructure to accommodate growth.
- 1193 Grid system and alleys.
- Fiber internet everywhere in county!
- 1195 Sidewalks east of Iowa.
- 1196 Require basements.
- 1197 Larger lots, attractive landscaping, including trees.
- 1198 Quality, eco-friendly construction.
 - Managing growth so new developments are neighborhoods, not just a bunch of
- apartments and look-alike houses.
- 1201 New downtown development should be historically correct.
- 1202 Limit multi housing mixed with single housing.
- 1203 Affordability.
- 1205 Ensure easy access to walkable commercial areas.
- 1206 More development on east side for those who commute to KC.
- 1207 Planning!
 - Manage roads and traffic signals so that there is no traffic jam during rush hour
- 1209 every day.
- 1211 More green space.
- 1212 Less zoning regulations and building codes.
- 1213 Fewer apartment complexes.
- 1214 Cost of housing.
- 1215 Discourage overbuilding.
- 1216 Limit the number of new apartments!!!
- 1217 Limit sprawl.
- 1218 Quality buildings that suit more than just undergrads (multiple types of dwellings).
- 1219 Checking landlords' licenses, and speaking with renters.
- More green space.
- 1222 Give them more character so they stand the test of time.
- More connectivity of roads, even if it is only walking paths.
- More affordable.
- 1226 Put an end to the enclave mentality.
- 1227 Incorporate senior and younger age groups.
- 1228 Less apartment complexes.
- Build streets to accommodate bus stops, so don't stop traffic flow.
- 1230 Stop building tiny traffic circles.
 - Higher speed bumps to slow traffic through neighborhoods down. No one slows to
- 1231 25 mph, and they cut through speed bumps.
- 1233 Green considerations.
- More affordable single family detached homes.
- 1235 City oversight of the developers.

1236	More incorporation of natural settings.
1239	Fewer taxes.
1241	Not have multi-family dwellings in all areas or neighborhoods.
1242	Much more infill development and far less sprawl.
1243	Restraint.
1244	Be concerned about the east side.
1245	Encourage more affordable housing development.
1247	Bigger lots — houses are too close together.
1248	More single family homes.
1040	Stop new residential development, and rehabilitate old neighborhoods. We're losing beautiful countryside to crappy new houses that won't last. Not visually stimulating,
1249	same look as always, boring. Look at Boulder, CO. They did it right!
1250	Maintain older homes.
1252	More collector streets in them.
1253	Mixed use planning.

Survey Question #12: What is the ONE Most Important Action You Feel Should be Done to Improve New Commercial Development in the City of Lawrence?

- 1 Have some.
- 6 Easier access to commercial shops due to turning left into those areas.
- 7 Tax incentives to attract new business, which will lead to more job availability.
- Make sure you have businesses to come into town before you spend a bunch of money to build new roads. Example: Venture Park, East Hills is still empty.
 - Enforce existing codes don't be so anti-chain restaurants. We take our dollars to other cities that are more friendly to business. Example: Not allowing Olive Garden
- to come into town simply because they are a chain.
- 12 Not allow "No Bid", "Sale Source" projects to happen.
- 13 Think about where you put business.
- 15 Create new industries that help overall growth of our community.
 - Too much emphasis on downtown. It's hard to park and get around. Need to move
- more to outer edges of town.
- 20 No more Walmarts.
- 22 Take all permits and fees off of everyone!
 - I dislike the curvy road into Wal-Mart on 6th. Keep grid design in place. It works. Landscaping does improve appearance and environment. Follow-up to make sure it
- 29 lives after planting.
- 31 Signage -- no signs on poles -- ground level.
- 34 Stop being a hindrance to new prospects, i.e. Menard's.
- 36 Make the buildings blend in better.
- 38 Stop letting downtown stop new businesses build in town.
- 40 Continued good planning practices.
- Less "big box" development, more small local areas.
- Keep development within existing city limits; revitalize older/blighted areas.
- 44 Keep downtown alive and well, not just bars.
- 45 More business and more jobs.
- 46 Safety
 - Ensure that commercial development maintains design aesthetic that blends with
- 48 existing historic character of surrounding areas.
 - Be certain to add 1% for arts in every development. Currently, this is a disgrace for a
- 50 community that pretends to support arts and culture.
- 51 Looks of buildings.
 - Unsure -- perhaps a 'business park' in an outlying area (that is, not close to
- 53 downtown).
- Affordable choices of retail stores.
- 57 Quit giving away so many tax dollars to developers who create unnecessary projects.

There is no design; every new development is the same stock suburban design everywhere else in the country 'designed' for the lowest common denominator by

- 62 developers.
- 64 Integrated into neighborhoods
- 67 Tax abatements.
- 68 Lower sales taxes.
- 69 Another bridge into town to the new park.
- 70 Limit large chain businesses; dedicate new development to practical, useful businesses.
- Maintain uniqueness and character of Lawrence.
- Move sites/room for small business owners.
- Limit sprawl, coordinate access and traffic patterns.
 - Standardize. Prohibit distinct commercial eyesores. McDonald's should look like
- everything else, except for a small sign. No arches, fake haciendas, etc.
- Fritzel and Compton should not be able to do whatever they want in this town.
- Low rate loans for new business loans.
- More control (backbone). Don't allow contractors to set the code!
- New business.
- We need Menard's to be on the west side, not by Home Depot.
- No tax breaks.
- 88 City not over-riding advisory committees in development issues.
- 89 Remove barriers to development (HRC, red tape and City Hall).
- 90 Parking stalls much be wider; quality of construction.
- The payoff should be some better paying jobs.
- 95 More parking.

I think entire blocks should be master designed so access is safe and makes sense. Sixth and Wakarusa is a great example of a terrible design for access to retail. The intersection about 100' from the corner between the McDonald's and Dillon's' lot is a

- prime example of poor planning at a new development.
- 97 Larger parking areas to pull into and back out of.

Continue to find ways for downtown and outlying commercial areas to coexist in a

- 98 relationship that benefits both.
- Better availability and control of design in north Lawrence.
- 100 Increase incentives to encourage new development.
- Limit new development when existing properties are under-utilized.

Don't be so hard to get approval. Lawrence and Douglas Co. should be as big and vibrant as Johnson or Wyandotte Co.

More high-end shops so that you don't have to go to KC for everything, not just shops for students.

Are "maze" streets necessary? You should be able to keep going in one direction and find a major road. Some new areas are very confusing.

- Be careful what you change. Apply market forces.
- Quit trying to dictate where business can/cannot build.
- Build up, not out. Sprawl's a [pain] for walkers and bikers.
 - More input from voters -- for instance, Rock Chalk Park should have been approved
- by voters.
 - Keep politics out of it. It's apparent the developers are in the pockets of the decision-
- makers (i.e. Compton and Fritzel).
- 111 Be more business-friendly.
 - Stop being the servants of harmful developers extracting money for their profit
- motives. Serve the people, all of them.
- Planning long-term.
- 116 Adhere to city codes and regulations.
- Building methods are archaic. Subdivisions are hodgepodge of bad design and layout.
- Better schools to attract higher quality business personnel.
 - City council says one thing, and then the developers do what they want e.g. Oread
- 120 Hotel.
- 121 Eliminate commissioners and/or their control.
 - Quit making companies put small versions of their normal stores in our city, i.e. Wal-Mart on 6th, smallest Home Depot ever! Quit chasing jobs and companies away to other cities with better incentives and less red tape, i.e. American Eagle, Target
- 122 Distribution.
- 123 New city council.
- 128 Quit allowing new building when there are existing empty buildings.
- Need companies that promote middle class job growth and stability.
- Look less like Anywhere, USA, and more like Lawrence, Kan.
- 134 More berms, trees, plantings -- no pole signs!
- 135 Less taxes
 - Stop restricting the size of stores! We have miniature Walmarts, a miniature Home
- 136 Depot. Let the retailer decide!
- Ensure there are natural areas incorporated.
 - Easier entrance/exit access considering traffic flows. 6th St. and Bauer from
- entry/exit is a mess with traffic on 6th.
 - Inspect houses thoroughly. My house is 13 years old and I see various shortcuts the
- builders did. I feel ripped off because of shoddy construction.
- Employment opportunities for Lawrence residents.
- 145 Also sync lights.
- 147 Respect for neighboring residential areas.
 - Stop giving tax abatements and making residents pay higher rates at those locations
- 148 (Wal-Mart on 6th).
- 152 I recommend that the process be streamlined as much as possible.

- 154 A strong Chamber of Commerce.
- Leave it alone.
- Do nothing.
- Need for major retail stores.
- 159 Fewer restaurants, more permanent businesses and full-time workers.
- 161 Stop D. Compton from continuing to build large monuments to himself downtown.
- Fiber optic high speed internet.
- 163 Environmentally friendly parking lots.
- 165 Use different architects.
- Require to really meet code.
- Block off 7th to 10th on Mass for walking and shopping.

Too many restrictions have been put on new structures, such as the latest hotel being built downtown. At the other end of the spectrum, the new (taxpayer paid) library is

- very ugly in my opinion.
- 171 More upscale businesses!
- 172 Incorporating public green space into new developments.
- New development that caters to others than the university student population.
- 175 Improve industry and commercial will follow.
 - Allow more TIF and CID tax districts to fund new improvements and new
- 177 construction projects.
- Better use of existing space before new development.

There could be more advertisements for locally owned and operated businesses. They

- often suffer due to lack of advertising resources.
- 181 Keep in mind competition with downtown businesses.

Maintain parkways; commercial development should have one or two entrances from

- parkways to a great number of stores; stop so many curb cuts.
- Be sure they do not make homeowners' taxes increase.
- 188 We need mainstream stores outside of downtown.
- Ouit having special tax districts where money goes to developers.

Make sure it fits the character of Lawrence, not just a way to aid a developer. It must

- 191 fit into the neighborhood -- expand into north Lawrence.
- Limit signage height, provide adequate parking, promote downtown redevelopment.
- 196 Protect downtown area, but encourage quality developments in other areas of town.
- Need to build north of river, ditto with housing.
- Less low density big box with too much parking. Plan for people, not cars.
- Blend in with historical buildings.
- 207 Do more on east side.
- Have a plan and stick to it. Don't let Doug Compton design this city.

211	There should be an incentive to locate to Lawrence, yet commercial enterprises should meet "attractive" standards.
212	Limiting size of new commercial development, i.e. Home Depot.
213	Just do it!
214	People need all information before issue comes to a vote.
215	Must do a better job of rebuilding/rejuvenating existing areas.
216	Less Compton influence.
217	Be welcoming to new entrants.
218	Higher design standards that better fit existing historic architecture.
220	More restaurants and entertainment.
223	Architecture must be attractive and unique.
224	Traffic flow
227	Require integration of new development into the existing character of Lawrence. Keep Lawrence unique.
228	Keep it within city. Keep rural areas rural.
231	Better design of ingress/egress.
233	Get some!
234	Better planning/approval process. Restrictions are a hindrance to businesses wanting to locate in Lawrence.
235	No tall buildings.
236	Not everything needs to be in west Lawrence. How about more commercial by Tractor Supply, a new grocery store!
237	Tax abatements.
238	Be more open minded and inviting to growth of retail commercial, and corporate development.
239	More family sustainable careers.
240	Fairness no sweetheart deals that ultimately affect the character of the city and county.
243	Treat all developers the same. No TIFS or other back door benefits. If they got a good idea, let them do it, and quit having the taxpayers foot the bill.
250	Complete the South Lawrence Trafficway.
251	North and east Lawrence zero, south and west Lawrence too much. How about evening it out?
252	Development follows other development (Menard's by Home Depot), instead of being spread around. Not sure city can affect these decisions.
255	Control taxes, review zoning regulations.
258	Retail development in other areas of city besides south Iowa St.
259	Let more in the city fathers are self-involved.
260	Encourage more variation, fewer eating establishments.

Keep it local, discount for local/small business, and charge extra to the corporations.

- Do not infringe on quality of life in nearby residential areas.
 City/county should not overly financial assist.
 Hiding cars on the backsides of buildings doesn't improve appearance of strip mall, if side facing the street has ugly signs blocking windows, and blocks of electrical meters
- 265 (6th and Wakarusa).
- 266 Improve parking areas in the downtown area.
- 269 Eliminate tax abatements and special tax districts. These are signs of weak leadership.
- Parking in back, buildings close to the street.

There are less and less of individual shops or restaurants now compared to 20 years ago. I don't want to shop in all name brand/chain stores. Totally uninterested in

- shopping in Lawrence.
- 275 Control look and feel on 23rd St./Clinton Parkway.
- Put some thought in the architecture.
- 278 Increase infrastructure for new facilities.
- 279 Correct readable signage, landscaping.

Get them here, help them stay. We have lost several retailers recently -- Sears, Old

- Navy, and K-Mart before.
- Build on old, vacant lots before building a new site.
- 285 More variety of commercial businesses.
- Planning, rather than slap up a store than only lasts a year.
- 288 Less big box [nonsense]!
- Better traffic control, lights in and out of places.
- 292 Creation of living wage jobs.
- 293 Better attention to balanced retail mix.

Ensure than the architectural designs of public buildings be not only functional, but

- 294 have graceful and beautiful designs.
- 297 Water retention ponds are dangerous.
- 298 Less restrictions and process for potential developers in downtown.
- Maintain scale, i.e. don't build big when surrounding buildings are small.
- 301 Provide affordable commercial space.
- Keep the original buildings as much as possible, which you are doing well.
- 304 Be more welcoming to larger box store developments.
- 305 Easy access.
- Make developers keep their word and pay for their own developments, not taxpayers.
- 308 Wide range of price points.
- Research placing them in north Lawrence.
- Diverse retail -- we keep getting more of the same thing.
- Don't annex non-contiguous land, e.g. 1-10 and N 1800 Rd!
- Less retail space, and more green space or recreational choices.

316	Build a mall.
317	Better planning of locations, and improved design.
318	Trees/flowers.
320	Too many vacant commercial buildings.
321	Better use of downtown less Bart t-shirt shopping.
322	Higher quality construction, more green space less cookie cutter design and multi-unit dwellings.
327	The taxes that are put on commercial properties, which is passed on to businesses, is high. Therefore, it makes it hard to stay in business, especially downtown.
328	No more huge existing buildings to downtown Lawrence!
330	Create more jobs.
334	Stop making it so difficult for new development (business) to come to town. Not everyone needs to go downtown.
335	Need better home improvement stores, large chain stores that have better selections and less large apartment buildings. I have to go to Topeka or Overland Park for these services!
337	Restore historic buildings for business.
338	Leave out politics, and fill in empty buildings and strip malls first.
340	Less [lousy] high-rise development in downtown.
343	Compressed natural gas filling station for public use.
344	Limit it.
346	No more box stores.
347	Utilize existing commercial property before building new.
348	Increase walkability/access via alternative modes of transportation.
352	Maintain aesthetics consistent with the city.
355	Safe and easy bicycle access.
357	We need to be more pro-business.
359	Check wants against needs. People cannot afford more taxes for rec centers and libraries we do not need.
361	Few apartment buildings.
362	Continue to push for innovative design and material use.
363	Don't kill downtown.
364	Finish the bypass; finish barrier wire on K-10.
366	Affordability for non-chain businesses.
367	Allow equal access to commercial development.
370	Walking and biking, and public transportation friendly layout; more incorporation of natural environment (such as lots more trees, bushes, etc).
374	Less use of ugly buildings.
376	Too many banks, banks, banks!!!

377	Continue to repurpose old buildings for new commercial ventures. Also, appropriate size of commercial parking lots, e.g. Home Depot, Target parking lots are huge. Why?
378	More of it! We need tax income to support all the 'special needs/accommodations' (I don't mean ADA or handicapped) things our community seems to insist on.
381	Incorporate it into neighborhoods (including existing).
383	You have to improve parking. You have to walk too far for older people and families with young kids, also during bad weather. I'd rather not go downtown rather than deal with the parking, finding a spot and walking too far.
385	They need to stop building new stores when they have so many old stores sitting empty.
386	Limit strip malls, no more Walmarts.
388	Simplify traffic movements through developments.
391	Continued requirement of parking for commercial properties.
392	Repair of streets.
	More planning to limit empty buildings, and more businesses downtown, not
393	restaurants.
395	Diversify types of industry.
399	Need more building supply stores, such as Lowe's, Menard's. Home Depot has its own monopoly in Lawrence.
402	Give them a tax break; we could create more jobs.
403	Stop building cheap strip malls. We do not want to look like Johnson County.
405	Less chain, more local.
407	#1 appearance.
408	It is not attractive, with the exception of downtown.
410	Keep with existing structures. Don't make them all look like new buildings.
411	Stop protecting (bowing down) to Mass St. and let businesses come to town.
413	Gee, we are almost dead last nationally. Almost anything to make businesses want to come here. Really.
414	Should emphasize classical architectural details, instead of contemporary ugly boxes.
415	I like what has been going on. Clinton Lake needs residential development.
110	Time what has seen going our clintest Batte needs residential development.
417	Antique rail system, 23rd to north of river, could be an antique bus on the cheap.
420	Approve it! Embrace growth and let it happen, don't discourage it. Have the guts to help this city grow and create new jobs.
422	Trees, shrubs, less lawn. Encourage artistic architecture. See Columbus, IN.
423	Build a Lowe's!

concentration around a center like Legends rather than Kohl's/Old Navy area. 424 Increase speed of approval! 425 427 Less strip mall structure, more walking friendly. Allow more national chain restaurants, stores, etc. 428 432 Wider parking spaces. No more giveaways like Rock Chalk Park and downtown high-rises. 438 440 Create better traffic flow and access points. Following existing rules, instead of changing rules to fit new project. 441 Pay closer attention to existing guidelines, and stop allowing development variances. 442 More landscaping. 443 Build character. It all looks so much like anywhere else. It is very sad. 444 Bring in a Trader Joe's. 445 Travel time - fixing stoplight timing would correct this issue! 448 449 No more high-rise buildings in downtown! Emphasis on science and technology. 450 Have the city say what development is needed, instead of the developers telling the city. Do required permit inspections before permits are approved. 451 Design long-lasting architecture, something of the quality of the courthouse. 452 454 Enforcement of building height regulations. 455 Let the big box shopping stores in. Why do you put up roadblocks?! Why can't Lawrence have Old Navy, Olive Garden, Red Lobster, Lowe's? Who makes 456 these decisions? Tom and Doug? Not unique -- looks like Overland Park's development is moving southward. Try harder at pushing north available locations to prospects to help all of Lawrence, not 458 just westside. Get rid of roundabouts! 459 Less cookie cutter, more diverse, more energy efficient. 460 461 To watch out for commercial sprawl. 462 More of it. Require landscaping and architecture pleasing to the eye. If concrete walls are part of a structure, insist on budget for artistic enhancement, e.g. wall murals, plantings. Also abandon extensive tax abatements. 463 Keep Rock Chalk Park small, not too big! 465 Love the way the Mass St. Dillon's blends into the neighborhood. Keep on in that 467 manner. Poor planning, too close to streets, no green space, access roads or planning always 469 poor. Keep the standard identity very high; don't need bad looking areas in town. 471

Encourage compact development rather than huge parking lot developments, i.e.

- 472 Cohesive integration. Make the new blend in with the existing.
- Removing failing commercial buildings or updating them.
- Less contracts awarded to specific builders without paying attention to need.
 - Maintain downtown for small businesses, and keep large box stores on south Iowa
- 475 and/or 31st St.
- Haven't been to Bauer Farm/W. 6th, can't say.
- Limit multi-storied buildings downtown.
 - Continue to attract development to fill the spaces that have a track record of
- 478 longevity.
- 483 Be careful of the Fritzels and Comptons.
 - Develop more in areas other than downtown for new businesses to enter (but
- 484 maintain downtown).
- Keep the development centralized to reduce impact on agriculture.

Allow growth! As a lifelong, fourth generation Lawrencian, I've seen our 'city fathers' block so much growth and potential in commercial/retail areas. Stop being afraid of growth and progress. Get real shopping here, i.e. full size stores. Have you been in the Lawrence JCP and Kohl's? We shop these same stores in KC or Topeka because

- Lawrence doesn't offer the full line of these stores.
- 488 More forward thinking too much based on recent past.
- Not reduce their taxes.
- 490 Olive Garden and Red Lobster.
- 491 Strip malls not unique/library awesome. Keep Lawrence less Johnson County.
- Higher quality construction with more attention to aesthetic design.
- 493 It's killing other developments and turning them into meth houses.
- We should hold out for developments that keep Lawrence unique in look and offering.
- Well to fill all of the potholes in the roads, and restaurants.
 - We need big companies, not just small business for employment. Tax breaks? How
- does Topeka do it? We need something besides KU.
- 498 Allow business to come into the city.
- 499 Let people in -- tired of everything being kept out!
- Modern architecture.
- 505 Parking.
- Resist the urge to build more big boxes; there are too many empty ones already.
 - Stop allowing developers to do anything they please, and money spent by city to
- support developers, including tax abatements.
- Less sprawl, ugly signage.
- 510 Encourage more small businesses rather than big business.
- 512 Less government regulations.

513	Maintain natural space within developments; decrease density of commercial and retail in these developments.
515	Limit development when numerous commercial properties are vacant (such as now).
516	Bring in other chain franchises.
518	Bring Dillon's/Wal-Mart to east side of city.
521	Renovate old commercial areas, i.e. Bob Billings and Kasold; existing infrastructure is there but outdated.
522	More local shops/restaurants on Mass.
523	Be sure not to duplicate existing stores, i.e. why Menard's when we have Home Depot? Why a new grocery at Bauer Farms when we have Dillon's/HyVee in the area?
526	Be more strategic by focusing on successful small business, and not recruit outside business; prioritizing the preservation of natural resources.
527	Businesses need to be within walking distance of consumers.
528	Better access, stores/services we actually need.
529	Stop subsidizing big box and tacky development. Use existing buildings. Stop driving out local, unique, small businesses. Encourage them instead of favoring big box stores; encourage variety.
531	Art, landscape.
532	Maintain community identity.
533	Why do you keep name restaurants out of our area?
534	Fix our streets!
535	Creation of water gardens and gray water systems to reduce and reuse water.
537	Densify.
538	More large retail stores clothing, furniture, etc. Shopping close to home seems like a nice idea (walking distance), but what is truly lacking are larger retail stores with more options. It's better to have those than a lot of small stores offering the same basic things.
540	Rather chaotic, makes no sense. No unifying architecture style.
542	Light rail within Lawrence, from KU parking lots, through campus, down to Mass St. The 'traffic' engineer needs to be more concerned about pedestrians and safety, and less concerned about moving traffic and more roads. Lawrence promotes driving cars everywhere.
	Require approval by landscaping and spatial architect. Internal shops similar to
544	Legends, but better outside visually.
545	Don't allow downtown high-rise buildings.
546	Maintain fair rental prices.
547	Provisions for parking. Some lots in new developments should be a bit larger.
551	Integration with style and substance of downtown and university.
552	More signs for historical places, so people can know the history.

- Make it easier for businesses to locate in Lawrence. 553 Ease up on restrictions -- we lost Lowe's because the city felt that they need more about the business than they did. We may lose Menard's if we are not careful. 555 Stop building high-rise, poor quality buildings with taxpayer funds. 556 Affordability. 557 Allow small business to locate within county outside city limits. Use existing empty space -- shops, offices, etc. -- before building new space. Better promotion of empty 558 Make sure the bus system will have connections. Have buses to transport persons to 559 Ottawa and Topeka. Feels impersonal, out of character, but it's necessary. 561 Attractive, unique design. 562 Street access. 563 564 Don't rezone lightly, and keep tighter reigns on developers. 565 Stop it all. 568 Too much too fast. Limit new commercial development on edges of town. Revitalize retail areas in the middle of town. 569 The North Lawrence Corridor should have a grocery store that doesn't charge higher prices than Dillon's and Wal-Mart! 570 574 Easy access, landscaping. Allow the stores that Lawrence residents drive out of town to shop (like the Legends) to build in Lawrence. These corporations do feasibility studies before investing in building in Lawrence. The myth that this hurts downtown is flat out wrong. The items and prices they go out of town to stop anyway with Lawrence losing out on 576 sales tax. Bring in manufacturing to new business park -- do it now! 577 Pay more attention to the natural setting and aesthetics of each setting. 578 Quit building roundabouts. 579 More parking. 580
- 581 Use less real estate.
- We did NOT need a second Wal-Mart. Limit commercial expansion out west.
- Follow existing city codes -- ensure and enforce uniformly.
- Build a mall, renovate movie theater on Iowa.
- Make the developers adhere to the city's desired image.
- Add more choices of restaurants.
- More big box retailers.

Let businesses stand on their own. Don't protect existing businesses by not letting

- 597 new businesses build.
- Make it more available.

- 599 Should be easily accessible on foot.
- 601 Promoting smaller local businesses.
- No more large apartment complexes downtown. Preserve downtown.
- 606 Employment and wages.
- Rebates on number of employees.
- 609 Locate outer edges of town.
- Safety issues need to be considered across the board.
- Retail food center EAST side of town.
- A Price Chopper on the south end of Lawrence on Iowa.
- Push to utilize empty properties.
- 619 Get the city out of it.
- The entrance to the city on K-10 is embarrassing and ugly. The traffic on 23rd is
- 620 terrible! And the buildings on that side of town are all in need of updating.
 - Incorporate an established feel to the new development. The new development is so
- 621 large and looks cookie cutter.
 - We already have too many empty commercial properties unused; use what we have
- before we develop more.
- 623 Allow growth.
- 626 Consider existing square footage and commercial needs to avoid over-building.
- 627 Less high occupancy structures, less rentals, more ownership.
 - Openness and considering of city council when considering commercial development
- 629 proposals.
- 632 Give tax breaks to restaurants downtown.
- There is very little -- not enough jobs with salaries to support living here.
- 636 Finish the South Lawrence Trafficway!
- 640 Job opportunities.
- Better circulation within and out of centers.
- 642 Parking access, safety.
- 643 Design.
- Bring in work places.
- 646 Mixed use development.
- 647 More choice for restaurants.
 - Give commercial development hometown feel and incorporate with housing easier
- ways to get there. Would be nice to have more places we could walk to.
- 653 Connection with alternative (bike and sidewalk) transportation networks.
- 655 Allow it.
- Stop developing just south area.
- No more TIF.
- Appearance of buildings.
- Stop the proliferation of bland, characterless strip malls.
- Allow companies not now in Lawrence to come in with less hassle.

- Truly adequate parking to meet the actual demand. 665 It seems as though there should be a smidge more commercial development on the east side of town. There is not even a grocery store. 666 Keep within a single commercial area, and don't keep spreading new shopping 667 districts. The style of the building should be nice. 668 Housing is so expensive, commercial companies may not feel they can relocate here and recruit new employees. 669 Avoid repeat of 6th and Wakarusa node -- we blew it. 671 Consider access roads on major streets to help the flow of traffic. 673 Access by improving traffic flow. 674 675 More available parking areas on north side of the downtown area. Allow more restaurants to come in, Olive Garden. 678 Fewer restaurants and bars downtown. High quality retail for personal shopping (I do almost all my shopping out of town). More higher usage small business. 679 681 Save prime farmland (i.e. commercialization by South Trafficway). Rein it in somewhat. West Lawrence might as well be Johnson County. That's what it looks like and feels like. 684 It needs to be sodded and kept up while waiting to attract business. 685 Discourage development from chains and big corporations like Wal-Mart and 687 Starbucks. Encourage investment from local investors. A larger buffer system between commercial and residential. 690 692 Attention to the environment. High quality of construction blending with existing structures. 694 Landscape and no more rear-facing buildings on through streets (i.e. 6th and near Wakarusa strip -- buildings face interior parking, so view from street is back doors and utility meters). Appropriate facing or landscaping should be required to maintain attractive frontages. 696 Go ahead and allow more of it = more jobs. 698 It isn't innovative. The new library is a disappointment. More creative insight needed. Livelier, less earth tones. 699 Allow more outside business into Lawrence. Example -- Lowe's. 700 Lower the price of commercial buildings to allow more businesses to come in. 701 Ensure downtown stays strong by avoiding corridors of strip malls on Iowa/23rd/6th and Wakarusa. 705 707 Avoid creating strip malls. 713 Require parking lots that are less treacherous to navigate.
- Filling empty buildings and tearing down empty buildings that are in decay on Iowa.
- Less restrictions; let major retailers in.

- 719 Mix of uses.
- Less westward expansion, more north Lawrence.

Allow more in for better choices — stop protecting local owners in the political arena. Encourage new chains to come in like Denny's, Olive Garden, instead of protecting to

722 local folks.

Hold all developers to same standards, and require continuing main to continue to

- meet those standards.
- 724 Trees in the parking lots.
- 728 Attractive buildings and landscape.
- 729 Connect quality wages to any tax incentives.

It should not be limited for industry to be pushed to one place that does not have access to I-70. East Business Park needs direct access to I-70 for it to draw real

- 731 industry.
- Maintain a high level of curb appeal for all commercial buildings.

Too generic! West Lawrence looks like any other newer suburban area in the US. It's probably cheaper for developers to build this way since all the pieces and parts are

- cheaper due to economy of scale. Doesn't make it good!
- Have small retail hubs in neighborhoods.
- 736 If it is not necessary, we don't need it.

Should not draw retail business away from downtown and city centers. No more big

- 740 box stores.
- 741 Invite 'green' business (i.e. solar panels).
- 742 Fiber internet.
- 743 Utilization of existing buildings for new business.
- 748 Put some things in east Lawrence.
- 749 Locations and layout.
- Ease of street access around sites.
- Include plenty of trees within/around parking lots.
- Ease of access to commercial plaza parking lots.

You make it too difficult for local businesses to develop their business with all the rules and costs. Then the huge franchises can afford to meet the city's demands, but the little guy can't afford it. Then you just have a <code>[lousy]</code> town with big box stores,

- and put the little guy out of business.
- Use already existing buildings instead of tearing down and building new.
- 756 Streamline governmental approvals.
- 757 Rent control.
- 759 Plan first, develop later.
- 760 Employment opportunities.
- More employment opportunities.
- Keep the city/county planning departments out of the process.
- Get the buildings meant for retail used too many are empty.

771	Quit forcing companies willing to build in Lawrence to downsize their stores. Examples: Home Depot, Wal-Mart. Lost tax revenue is now haunting Lawrence because of this. I don't wish to have to travel to Shawnee to buy items at Lowe's or bigger Home Depots when I could buy here.
773	Environmentally friendly.
775	Fix old roads in Lawrence.
776	Location.
777	Bring in restaurant chains, i.e. Cracker Barrel, Red Lobster.
778	Sign code improvements.
780	More variety of stores.
783	Material variation on buildings and paving.
700	Material variation on buildings and paving.
789	Better architectural design which incorporates green space and LEED guidelines.
790	Finish bypass road in SE section.
791	Making sure it maintains community culture.
792	I crave some Popeye's Chicken. How long must I wait?
793	Love large nice restaurants, rather than fast food.
794	Invite in the big box stores. Too many people do all their shopping outside of Lawrence. Even the students don't shop here.
796	Improve/clean up what is already built, i.e. 23rd St.
798	New business to grow cultural activities.
799	Need a higher standard for what new shopping centers should look like. Bauer Farms is a travesty vs. what was proposed.
801	Regulated growth and development.
803	More new jobs!
804	Need industry that pays good. Lawrence won't let industry come into city. Mars went to Topeka instead of Lawrence.
805	Remove Berry Plastics building.
807	Commercial development should not receive tax breaks.
811	A shopping mall would be nice!
816	Attention to environmental issues.
818	Make sure it fits the existing character of the area.
819	Let in new types of businesses, new restaurants. Quit chasing businesses away!
820	To do away with all roundabouts. They are more harmful than help. Everyone hates them.
822	IKEA, Costco, or something like that could do very well here and bring in money. Payless doesn't cut it, and there are no decent furniture stores in town.
825	Roads.
826	Sometimes it appears shortsighted when commercial development is a long-term investment in the community.

Reduce rent costs downtown to increase vendors and visibility. $\,$

- Use existing vacant commercial sites.
- 832 It should be more unusual -- unique to Lawrence instead of Johnson County.
- Process too difficult and not consistent. No trust with planning at all.
- 835 Encourage redevelopment of old, abandoned sites.
- 837 Stop it.
- 839 Consistency of style.
- 840 Bring in employment opportunities, not empty retail space.
- Keep the personality and character of downtown -- no more big developments.
- More green space, and lots more trees.
- Make it more accessible by walking or bus, especially grocery stores.
- Consider location to limit sprawl; encourage reuse of existing commercial spaces.
- The same incentives for existing businesses as new.
- Quality and emphasis on local companies.
- 848 Go south or east.

Rent is too high. We lose Old Navy, chain retailers, the strip mall at Bob Billings/Wakarusa, the 23rd St. Kwik Shop, Blockbuster -- empty, too much because

- of high rent.
- 850 Some bulldozing east Lawrence commercial -- clean it up.
- Include in bus routes, fill existing available space, help for new businesses.
- Access to parking lot from street, parking.
- 854 Better organized.

Allow businesses to realistically think about coming to Lawrence. I doubt that many

- feel they have a chance to locate here.
- 859 Conserve natural resources (electric, gas, etc.).
- Preserve the character of downtown.
- Too many vacant businesses on south Iowa.

Improve code requirements for quality and appearance of buildings, green space and

- sees.
- 867 Better separation of commercial and residential areas.
- 868 Lower taxes.
- 869 Control sprawl.
- Make them pay the taxes.
- Keep family-based businesses!

Allow more development at 6th and Wakarusa. Let free market decide store size and

makeup. NO MORE APARTMENTS!

Include lots more trees, greenways, permeable paving. We need cooling shade in

- summer, and natural ways to deal with downpours of rain.
- 876 Stop.
- 877 Appearance.
- Increase variety and more effort into maintaining, rather than focus on growth.

Do NOT affect the historical areas. 879 881 Less development. Decide whether we are going to become a big city, or whether we are going to stay small town. 882 Create mixed use development that is more walkable, cycling friendly. 884 Redevelop some old abandoned areas before allowing new sites. 885 Continue to improve the already admirable balance between downtown establishments and outer strip (Iowa, 6th, 23rd) ones. 886 887 Reduce the barriers, i.e. city council. Stop losing jobs to KC. 888 Architecture doesn't go with current architecture. Fancy changes should not be in developed areas. 889 Get more business and market[s] in Lawrence. 891 Recruit larger companies with more professional or higher paying wages than what 892 retail pays. Developers/businesses pay their share instead of wanting the city and taxpayers to 893 foot the bill. That it be unobtrusive to open space, prefer to operate out of existing buildings before 895 newly developed. Blah -- don't turn more areas into strip malls with a bank, sub shop and nail place. 896 898 Bring employment. Control sign size. 899 Bring more jobs to town \$50,000+. 901 More jobs that pay decent wages. 902 Less modern/industrial/urban please. 903 904 Stop the Johnson County-style suburban blight (McShopping malls). Stop giving tax breaks. 907 Lower sales tax. 908 Not allow development wherever developers want. 909 910 A tech school, higher wages. Make sure it fits with neighborhood. 911 Green space, sidewalks, employment opportunities. 914 Reduce sprawl. 918 Limits. 919 Diversify our shops and bring more mom & pop shops that serve basic functions --923 pharmacy, general store, shoe repair, hardware... Accessibility for both employees and consumers. 926 Aesthetic integrity. 928

Stop discouraging box stores.

931

Have aesthetic control over new apartment complexes. The newest one on 6th and 932 Wakarusa looks like military barracks. Rent too high. Perhaps encourage existing business and new to stay or start downtown some way. I think the major draw of Lawrence for people deciding to move here or visit is our fabulous downtown. We must preserve that integrity. I drive through downtown Topeka several times a week -- it is awful, like a ghost town with the Capitol a block or two away! 938 Jobs. 939 941 City government to make it easier for commercial development. Need more retail stores and restaurants that are chains (ex. Menard's, Lowe's, Old Navy, kids clothing stores) that would attract people to Lawrence. Lack of them, so people go to Topeka and KC to shop there. Total lack of fun centers for kids. Places that have go-karts, mini golf, skating, all things that a city of Lawrence's size should have and is lacking! 943 Keep the community feel. 944 We need retail. Why are we sending our dollars to Johnson County? 946 Encourage development for small and large businesses that offer career-oriented, living wage employment opportunities. 948 Less commercial development. 949 Require developers to use local contractors to complete construction projects to increase jobs and money in Douglas County. 952 More integration of commercial, retail and residential, so cars would not be as necessary. 954 Seriously consider concerns of citizens regarding new commercial development. 959 More v.o.w. or green space between streets and development of parking. 960 Fair bidding process. 961 More rural support stores (lumber yard, farm supply, home improvement) on the west 965 side of town. Public access without car. 967 More local businesses. 968 970 Reviving the east side of the city. 971 Maintain downtown. 972 More transparency. Incorporate walking/bike trails that link across the city and county. 973 High quality sustainable design, not flimsy, formulaic patterns. 975 Support for locally owned and/or operated businesses. 976 977 Limit size of new development, too tall development downtown. 978 I can't think of anything. Need to consider what is wanted by most working families. 981 983 Neighbor area friendly. More input by uses, prospective users. 984

986	I am not strongly dissatisfied now.
987	Refurbishing of historic buildings.
989	Stop bringing in poor wage businesses and call centers.
990	Maintain historic character.
991	Blocking traffic while building library, LAC.
994	Trader Joe's and Whole Foods.
996	Less restrictions on retail business.
997	Don't make tax higher in that development; makes people less likely to go there.
998	Ensure that downtown shops stay vibrant and alive, while offering select, additional retail and restaurant options. Be judicious when reviewing permit requests.
1001	Expand the pool of contractors — minority contractors for major projects. We are controlled by a few of the people. Doesn't look good. There are other talented people! Reach out!
1003	Better retail stores.
1006	Not over-saturate with like businesses. Get and maintain healthy competition, and maintain green space. We have lost too much green space in downtown due to overbuilding on every lot.
1012	Stop over-zoning for commercial. Current business people can't predict well enough to plan ahead because demand is so unpredictable. This is true also for multiple family developments.
1013	K-10 bypass.
	••
1014	Not make it so difficult for out-of-town retailers to establish; eliminate tax abatements for the good ol' boys (i.e. Compton and Fritzel) in Lawrence who seem to benefit from special treatment.
1015	More stores on east side of Lawrence, particularly groceries.
1017	Sprawl. Underused space, empty buildings, urban blight, but you let developers build new neighborhoods, spreading and sprawling while the city of Lawrence has rotten spots all over the middle of it.
1018	More welcoming and helpful to small business; don't give all the breaks and tax help to the big companies.
1019	Fewer big box stores. More boutique stores.
	Don't allow strip malls until you have commitments of new occupancy. Encourage
1020	development of empty buildings before new construction.
1024	Downtown is dull and dirty. Clean it up!
1026	Stop giving taxes away to big developers and expecting property taxes to make up the difference.
1035	A stronger community identity for new development.
1036	Update long-range plan and adhere to it.
1038	Less of it.

1041	The planning commission is very difficult to work with, and do not appear to be consistent in their decisions.
1042	Local, not franchise businesses.
1043	Rein in Doug Compton, or insist that he get a new architect.
1045	Be environment friendly.
1049	Better planning, and talk to neighborhoods.
1050	Input from new ideas/developers.
1051	Infill always improves commerce.
1052	Good quality and good landscaping together.
1053	Stop high-rise construction in downtown area!
1055	Make sure it is incorporated into neighborhoods so people can walk/access it from residences.
1056	Add light to medium manufacturing.
1057	Use more frontage roads for ingress and egress.
1058	Stop building big box stores in the outskirts of town.
1059	Don't limit size, or people will go shop in KC or Topeka, like me.
1060	More islands in parking lots with trees.
1062	Build for the long term, sustainable. Encourage responsible resource stewardship now.
1063	Try to keep development downtown.
1066	Throw the Fritzel family in jail.
1068	Utilize existing empty commercial buildings instead of building new construction.
1068 1069	Utilize existing empty commercial buildings instead of building new construction. Develop public transportation along.
1069	Develop public transportation along. Layout is fine, but seems like a lot of unleased/empty space on 6th/Wakarusa general
1069 1070	Develop public transportation along. Layout is fine, but seems like a lot of unleased/empty space on 6th/Wakarusa general area.
1069 1070 1071	Develop public transportation along. Layout is fine, but seems like a lot of unleased/empty space on 6th/Wakarusa general area. Parks.
1069 1070 1071 1072	Develop public transportation along. Layout is fine, but seems like a lot of unleased/empty space on 6th/Wakarusa general area. Parks. More quality restaurants.
1069 1070 1071 1072 1074	Develop public transportation along. Layout is fine, but seems like a lot of unleased/empty space on 6th/Wakarusa general area. Parks. More quality restaurants. Maintain rural surroundings. It seems dominated by a couple of builders/developers whose 'vision' supersedes a public vision. Mixed use density commercial at ground level and businesses/housing on upper
1069 1070 1071 1072 1074	Develop public transportation along. Layout is fine, but seems like a lot of unleased/empty space on 6th/Wakarusa general area. Parks. More quality restaurants. Maintain rural surroundings. It seems dominated by a couple of builders/developers whose 'vision' supersedes a public vision. Mixed use density — commercial at ground level and businesses/housing on upper levels. Create incentives for development to do this!
1069 1070 1071 1072 1074 1075	Develop public transportation along. Layout is fine, but seems like a lot of unleased/empty space on 6th/Wakarusa general area. Parks. More quality restaurants. Maintain rural surroundings. It seems dominated by a couple of builders/developers whose 'vision' supersedes a public vision. Mixed use density commercial at ground level and businesses/housing on upper
1069 1070 1071 1072 1074 1075	Develop public transportation along. Layout is fine, but seems like a lot of unleased/empty space on 6th/Wakarusa general area. Parks. More quality restaurants. Maintain rural surroundings. It seems dominated by a couple of builders/developers whose 'vision' supersedes a public vision. Mixed use density — commercial at ground level and businesses/housing on upper levels. Create incentives for development to do this! Lots of empty commercial space available, yet new is being built.
1069 1070 1071 1072 1074 1075 1076 1077 1079 1080	Develop public transportation along. Layout is fine, but seems like a lot of unleased/empty space on 6th/Wakarusa general area. Parks. More quality restaurants. Maintain rural surroundings. It seems dominated by a couple of builders/developers whose 'vision' supersedes a public vision. Mixed use density commercial at ground level and businesses/housing on upper levels. Create incentives for development to do this! Lots of empty commercial space available, yet new is being built. Curb the encroachment on downtown! It would seem functional buildings could also be aesthetically pleasing. Larger pad sites to accommodate larger businesses/companies. We need an I-70
1069 1070 1071 1072 1074 1075 1076 1077 1079 1080	Develop public transportation along. Layout is fine, but seems like a lot of unleased/empty space on 6th/Wakarusa general area. Parks. More quality restaurants. Maintain rural surroundings. It seems dominated by a couple of builders/developers whose 'vision' supersedes a public vision. Mixed use density — commercial at ground level and businesses/housing on upper levels. Create incentives for development to do this! Lots of empty commercial space available, yet new is being built. Curb the encroachment on downtown! It would seem functional buildings could also be aesthetically pleasing. Larger pad sites to accommodate larger businesses/companies. We need an I-70 business park!
1069 1070 1071 1072 1074 1075 1076 1077 1079 1080 1081 1082	Develop public transportation along. Layout is fine, but seems like a lot of unleased/empty space on 6th/Wakarusa general area. Parks. More quality restaurants. Maintain rural surroundings. It seems dominated by a couple of builders/developers whose 'vision' supersedes a public vision. Mixed use density — commercial at ground level and businesses/housing on upper levels. Create incentives for development to do this! Lots of empty commercial space available, yet new is being built. Curb the encroachment on downtown! It would seem functional buildings could also be aesthetically pleasing. Larger pad sites to accommodate larger businesses/companies. We need an I-70 business park! Space on lots.
1069 1070 1071 1072 1074 1075 1076 1077 1079 1080	Develop public transportation along. Layout is fine, but seems like a lot of unleased/empty space on 6th/Wakarusa general area. Parks. More quality restaurants. Maintain rural surroundings. It seems dominated by a couple of builders/developers whose 'vision' supersedes a public vision. Mixed use density — commercial at ground level and businesses/housing on upper levels. Create incentives for development to do this! Lots of empty commercial space available, yet new is being built. Curb the encroachment on downtown! It would seem functional buildings could also be aesthetically pleasing. Larger pad sites to accommodate larger businesses/companies. We need an I-70 business park!

- 1088 Quality -- taking time/effort to do it well and not just quickly.
- Better architecture! Enough with the strip malls!
- 1092 Quit allowing cheap big box retail building.
- Less focus on keeping everything downtown. Growth.
- 1100 Traffic lights for congestion.
- 1101 Occupy space already sitting empty.
- Kudos to the ongoing revitalization going on in east Lawrence!
- 1106 Let the free market work its magic.
- 1107 Green, renewable energy creative architecture.
- 1109 Less of it.
- 1110 A mall.
- 1111 Control variety (i.e. no need for ten Walmarts or McDonalds).
- 1112 Ensure easy access in and out of development.
- Hold developers to current and future rules and codes.
- 1117 Make it easier for new commercial chains to enter Lawrence.
- 1119 Match character of downtown Lawrence.
- Occupy the existing empty buildings instead of building more.

More carefully planned and actually meeting community need, such as grocery stores

- in north Lawrence.
- Easy access from highways or streets.
- 1125 Less like Johnson County.
- Lower tax on businesses.
- Don't let the developers have their way.
- Four story height limit should be on Mass!
- No more multi-million dollar parking garages.
- 1133 More parking throughout downtown area.
- 1133 Less restrictions.
- 1133 More access roads for commercial areas.
- Don't play favorites! Make all follow the building code.

Quit multi-story buildings in downtown — they detract from the character of downtown. Need more local businesses in downtown. The rents need to be affordable to encourage local business, not just bars, hotels and restaurants (don't need or want

- 1139 another Aggieville!).
- 1141 Slow down.
- 1142 Adequate parking.
- 1145 More retail, less restaurants in downtown Lawrence.
- 1147 Develop east Lawrence downtown.

It needs to be more condensed, like downtown. New development uses too much

- space, and creates too much non-porous surface area.
 - Do not over-compete with downtown commercial district. Downtown (Mass St.) is a
- 1150 huge draw to the city.

- Bring in tech and healthcare jobs, jobs that match the cost of living rise.
- Different architectural style, more aesthetically pleasing.

Become pro-business, rather than making companies jump through hoops. *Unless you are Compton or Fritzel, of course, and you can do what you want and get paid by

- the government to do so.
- Needs to blend in with community.
- Less restrictions on development; grocery store in north Lawrence area.
- 1160 Continue to focus on appearance and layout of new developments.
- 1162 Avoid expansion while ignoring abandoned commercial areas.
- 1166 Maintaining character for the area.

There is a lot of opportunity for infill, both downtown and on major streets. Would like to see dense/better designed developments in the aging or empty/neglected

- 1167 spaces.
 - Need more rehab/reconstruction of existing commercial areas instead of building new
- and watching the existing deteriorate.

Putting more to work enabling them to pay your high rental rates and support their

- 1169 families.
- None -- continue keeping major franchises out of downtown.

Downtown is nice, needs continued attention. NEEDS FREE PARKING. But

- neighborhoods also need developed commercial segments.
- Better access by car, foot, bike from streets.
- 1178 Satisfied.
- 1180 Environmental friendliness.
- 1182 What new commercial development; Lawrence fights more jobs than they allow.
- 1184 Allow voting before large projects, example Rock Chalk Park.
- Fewer big box stores; don't put on edge of town.
- 1186 Adequate parking.
- 1187 Make them easy in and out.
- There's too much focus on retail, and not enough on business infrastructure.
- 1190 Invest more in downtown and keep its uniqueness.
- Better infrastructure to accommodate growth.

Neighborhood community. Distribute within walking distance, and bring a Costco to

- 1193 Lawrence.
- Need more hobby shops! Have none! i.e. model airplanes, RC cars, etc.
- 1195 Complete bypass around Lawrence; get more aggressive in bio-tech industry.
- 1196 Make certain it fits the culture and history of Lawrence.
- 1197 Attractive landscaping.
- 1198 LEED certified.
- I am not a fan of the high-rise buildup downtown, no matter how it looks.
- 1200 Appropriate access to site while maintaining traffic flow.

1201 Continue to enforce green space in parking areas to avoid acres of nonstop pavement. Update downtown post office! Commercial development seems to be progressing 1202 appropriately. Allow more development. 1204 Develop local business, rather than just importing cookie cutter chain stores. 1205 Ensure new doesn't lead to neglect of existing/empty. 1206 More local, fewer national chains, utilize existing vacant structures before building 1207 more. Better traffic management and bike friendly traffic. 1209 1211 More attempts to integrate designs into existing structures (including height). 1212 Lower taxes and regulation of business. 1214 More blue collar jobs. Require adequate parking. 1215 1216 Quit changing zoning on every request. 1217 Limit sprawl. 1218 Preserve local/small town identity with responsible companies. Incorporate better urban design principles, i.e. green space, use of palazzos, walkability. 1222 More centrally located, particularly grocery type stores near center of town. 1223 Stop putting everything downtown and on south Iowa. 1224 Commercial development in Lawrence is boring. 1226 Obtain more commercial -- make sure building is pleasing to the eye and structurally 1227 strong. Allow full size stores, rather than scaled down versions. 1229 We need open minds to bring large retailers and restaurants to the community to add 1231 growth of jobs and population. Preserve existing structures. 1233 1234 Revitalize/reuse older commercial development for new development. 1237 Move the process quicker. Fewer taxes. 1239 Stop allowing construction of cookie cutter, suburban-style commercial development. 1242 Support companies that offer living wages. 1243 Reach out to more commercial business so there can be more jobs. 1244 Encourage more major retail development. 1245 1247 Get some real business in town. Strong zoning laws: No big signage. Buildings should have some style! 1249 1250 Limit downtown expansion of tall buildings, i.e. hotels. Less bias towards university; parochial attitude towards manufacturing, less influence

from select wealthy inhabitants and developers.

1252

1253 Develop riverfront/mixed use.

Survey Question #14: What is the ONE Most Important Action You Feel Should be Done to Improve New Industrial Development in the City of Lawrence?

- 1 Let there be some.
- 6 Not sure where it's referring to.
- 7 Tax incentives for new businesses.

I think tax incentives should be used judiciously, so that they public doesn't bear the

- burden of a here and gone business.
- Lower taxes to bring in more business opportunities.
- 13 Placement should be more thought out.
- No knowledge of this plan.
- 16 Have some development.
- I think that it is good to use the Farmland plant for industrial area development.
- 22 Stop controlling everything!
- 25 Better quality jobs.
- Allow it in the city; the last expansion for Berry Plastics was in the county.
- 36 Quit trying to save downtown.
- 40 Sound ecology and environmental impact.
- 42 Get some industry in town that actually manufactures something.

Need industry, no "road blocks", but the best industries with good-paying jobs for all,

- 44 environmentally friendly.
- 45 Traffic lights!
- Continue to expand shovel-ready locations for new industrial development.
- Out of sight, out of mind. Make it green.

Access to K-10 from East Lawrence Business Park is dangerous -- poor placement of

- 61 traffic lighting.
- 67 Tax breaks to companies supplying high-paying jobs.
- No tax abatements.
- 70 Utilize existing space before developing new locations.
- Maintain uniqueness and character of Lawrence.
- 75 Efficient zoning.
- Focus on brown fields.
- 81 Keep it all contained to one area.
- No tax breaks.
- 89 Lessen red tape.
- 200 Zoned to one area of county/city.
- 91 Encourage it, welcome it, recruit it, make it a priority.

Make sure the view from K-10 is somewhat pleasing, since it is major entrance to the

- 96 city.
- Encouragement of development in east and north.

New development should compliment existing development. 101 104 Jobs to employ our families on a living wage. Living, not existing. Promotion. 105 Once again, more input from voters. 109 Land major firms to bring more jobs -- I've commuted for 16 years because wages here 110 are so low. 111 Need to attract industrial business first. Do not give tax or credit subsidies. The money lost is never made up. 113 114 Site planning. Accessibility to major roadways. 116 Don't offer enormous tax breaks, especially to some people. So many businesses fold and 119 we lose money. Take your hands off everyone's affairs! 121 122 STUPID ROUNDABOUTS! Cost too much money, and are deteriorating too quickly. Lawrence is anti-business; sign ordinance is ridiculous. Unfair [that] competitors can 123 operate in county for a nominal fee and do not have to pay commercial expenses. Make sure it's pro-jobs and pro-environment. 129 Less taxes 135 138 Incorporated natural areas. 140 I have not noticed any industry growth -- only houses. 142 Employment opportunities for Lawrence residents. 145 Continue to develop intersections/byways. 148 Utilize current structures. A plan to handle the toxic waste that might be generated by new industrial 152 development must be developed. 154 Planning. 155 Don't have anymore. 156 Do nothing. Those that bring in more opportunity to middle wage workers, not just high tech. 159 165 Make it easier for more companies to move or start up here. Fewer tax incentives! 171 Consider impact on neighborhoods. 172175 Attract new industry, support existing industry. Revoke the misguided efforts to preserve farmland, and focus on job creation. Open up 177 the area around the airport for industrial development. Have more of it. 185

187

188

What new industrial development?

Keep it outside of KU.

- 189 What new industrial development? A warehouse on Farmers Turnpike?
 - Look for high tech, good paying firms to move to the area, even in new industrial, not
- just usual warehouse jobs.
- 192 Provide adequate public transportation to remote sites in industrial development.
- 197 Question not clear. Which new industry are you referring to?
- Industry should be encouraged to locate here, but have reasonable zoning requirements.
- 212 Traffic congestion on Hwy 10.
- Need to have more of it.
- 217 Promote strongly the new site (old fertilizer plant).
- 228 Keep it within city limits. Keep rural areas rural.
- 231 Maintain adequate and diverse supply.
- 233 Get more development.
- 234 What new industrial development?
- 235 You're doing good. Former Farmland is best point.
- Do all you can to keep good industry and add more.
- 237 Tax abatements.
 - Improve roadway access around town, and maybe a manufacturing base will show up
- 243 here.
- Focus on creating good jobs in east Lawrence.
- We need an anchor industry; manufacturer would be good!
- 255 Control the taxes.
- 256 Stop dumping it in rural areas and creating light pollution.
- Need more industrial development.
- 260 Encourage more manufacturing.
- Non-obtrusive aesthetics.
- 269 It must be tax and business friendly.
- 272 Create a park or walking trail so that workers can enjoy outdoor beauty.
- Be more creative!
- Get it here.
- 282 Easy access to trucks/transportation.
- 286 Reasonable incentives.
- Hate to repeat, but PLAN BETTER!
- 289 Continued night line services for workers.
 - Ability to provide qualified employees, and ability for employees to get to the industrial
- 290 areas
- 293 Providing ongoing training and professional development opportunities.
- Keep it all in one place.
- 299 Keep it away from commercial and residential areas.
- 304 Attract more industry.

- 306 Develop within existing planning initiatives.
- Ten year tax abatement.
- 308 Trees, natural beauty.
- Research places in north Lawrence.
- Keep it attractive to look at.
- 317 Bring some to existing sites.
- Safe access (entrance and exit) roads for heavier traffic.
- Need to tamp down anti-development/jobs attitudes.
- Making sure these new industrial developments provide safe atmosphere.
- Bonds, easy access, transportation.
- Leave out politics, make new developments pay their taxes.
- 344 Limit it.
- 346 Incorporate green technology.
- 355 Appropriate traffic solutions.
- 357 Easy road connections.
- I think you should let new retailers like Lowe's, Olive Garden, etc., come to Lawrence.
- 364 Clean up Farmland and build.
- 370 Increase natural landscaping and environmental requirements.
- More economic incentives to attract businesses that will use the new areas.
- What industrial development in the city of Lawrence?
- Not sure, but the current improvements of the old Farmland space are starting well.
- Negotiated accommodations, not always tax related.
- Have some -- there has not been much in 50 years.
- 385 Better paying jobs.
- 388 A more unified planned development.
- More attention to developing existing sites.
- Limit number of restaurants downtown.
- Is there industrial development? We need more of it to create jobs.
- 407 Appearance.
- 411 Pursue businesses with incentives.

Make Lawrence want them, instead of trying to figure out why they would not be good

- 413 citizens.
- Not sure -- trees, shrubs, artistic design, less lawn.
- Be consistent with all projects, and hold tax abatements accountable for results.
- 425 Reduce restrictions.
- Legitimate input from the community.
- 432 Include industrial zoning in multi-use neighborhoods.
- Beautification and environmental sensitivity.
- Long-range planning, and following the plan.

- 442 Sustainability -- protect natural resources, encourage alternative energy sources.
- Keep industrial development in/around Farmland.
- 450 High quality employment opportunities.
- More aesthetically pleasing. Everything is beginning to look the same.
- Integrate the Home Depot area to downtown; bikeways?
- 454 Environmental protection.
- Study more the tax abatement. It doesn't seem to work.
 - Give better support to the ones already here. Their recommendations to new prospects
- will speak volumes.
- 459 Tax credits.
- More energy efficient.
- 461 Maintain architectural/environmental integrity.
- 462 More of it.
- Safe working environment, appropriate wages.
- 465 Continue clean up of east Lawrence.
- Entice new jobs.
 - Have new development align with culture and history of city. Improve
- infrastructure/road systems. Get right kinds of industrial development. No plan!
- Growth; need more jobs so there aren't so many going to KC and Topeka.
 - Make it be for the citizens of Lawrence! We are tired of being a 'bedroom' community.
- We would love to work, live, and play here!
- What industrial development?
 - Develop the potential office park area east of Lawrence on K-10, and make an effort to
- attract software/high tech businesses.
- Get some industry in the industrial developments!
- 478 Make sure it is environmentally safe.
- Stop blocking businesses from coming to town!
- Too much based on specific leaders and their influence.
- 490 Land big customer.
- 493 Put some experts in charge of economic development.
- 494 Scrupulous attention to environmental safety.
- More modern/technology looking.
 - Change the attitude of city elites who think that only businesses that require PhDs are
- 508 desirable.
- 510 Industry development should be more concentrated in one area.
- Make it aesthetically pleasing.
- 522 Fill in empty spaces on Mass -- more businesses.
- 523 Locate so as not to downgrade neighborhoods.
- Again, be strategic. Just growing jobs does not indicate economic health.

- Jobs need to be accessible by public transport and bike.
- 528 Having sites actually ready and available to go.
- Why do you take it for granted Lawrence should go to industry?
- 530 Keep green spaces.
- 531 Quality and design.
- 532 Environmentally friendly.
- Fix out streets!
- Manage ability to access highways need a 'ring' road around city.
- Figuring out how to attract industry without giving away too much in tax breaks, etc.
 - It doesn't cost any more to require more aesthetically pleasing buildings and landscape.
- Look at the nicer areas of Scottsdale, AZ to get some good ideas.
- 545 Fiber network.
- Don't sell out and step on the community.
- Better environmental impact attention and compliance.
- Incorporate natural resources in the city.
- 553 Encourage industrial growth.
 - Stop giving away tax breaks to developers who are not accountable for their
- 556 performance.
- Recruit industries that will offer employment opportunities.
- Hire persons that live here in Lawrence first.
- "New" industrial development?
- Ouit trying for only high paying jobs.
- No more industrial park.
- Focus more on existing areas.
- There should be more industrial jobs closer to the city.
- 574 Landscaping.
- Clean up the process, and give incentives to those new businesses.
- Be more sensitive to Native American population.
- 582 Simply always mindful of environment and hazards.
- All industry should be surrounded by trees and bushes.
- Make it easier for new businesses to come to Lawrence.
- What industrial development?
 - Provide potential employers with trained employees. We need vo-tech type training
- 597 facilities.
- Expand business areas to the east of Mass. St.
- 606 Transportation and parking.
- 609 Locate outside of town.
- Allow it to happen.
- Make use of what we have before we build more.
- 623 Allow growth.

- 626 Improve drainage, and mandatory green space.
- Only high paying employment, especially if they are given tax incentives/abatements.
- 629 Provision of attractive land in appropriate locations.
- 632 Marketing improvement.
 - The integrity of downtown should be maintained, and north Lawrence should be
- developed more. Old spaces should be used before new built.
- 640 Consider the environment/neighborhoods.
- 642 Parking, safety.
- Provide more direct access to I-70/K-10 for industry traffic/trucking.
- Move away from residential and commercial.
- 652 Improve the look and feel.
- Appropriate siting to balance environmental and social needs.
- More green space.
- 662 Size and location.
- Set exterior design standards that exclude concrete boxes.
- 667 Limit negative environmental impacts.
- 674 Get trucks and commercial vehicles off our city streets.
- More improvement in west side areas.
- Just allow them to come in -- don't fight so much.
- 681 Again, save prime farmland.
- What new industrial development? Are you referring to former Farmland site?
- Provide natural space between industry and residential zoning.
- 690 Take advantage of existing sites first.
 - Landscaping to include some green space around/between buildings, parking in rear
- when possible.
- Ease up and allow more of it.
- 700 Encourage and pursue it!
- 701 Better parking.
- Attract new industry for jobs should be a priority use tax abatements as needed.
- Work for clean industry (non pollution of water and air).
- 718 Less restrictions and obstacles.
- 719 Diversity.
- 723 Require protection of environment.
- 724 Build it.
- Quit fighting with people who are trying to help downtown!
- 728 Attractive areas.
- 729 Connect quality/living wages to any incentives.
- 731 I-70 access to East Business Park (period).
- 732 See more higher wage employers.

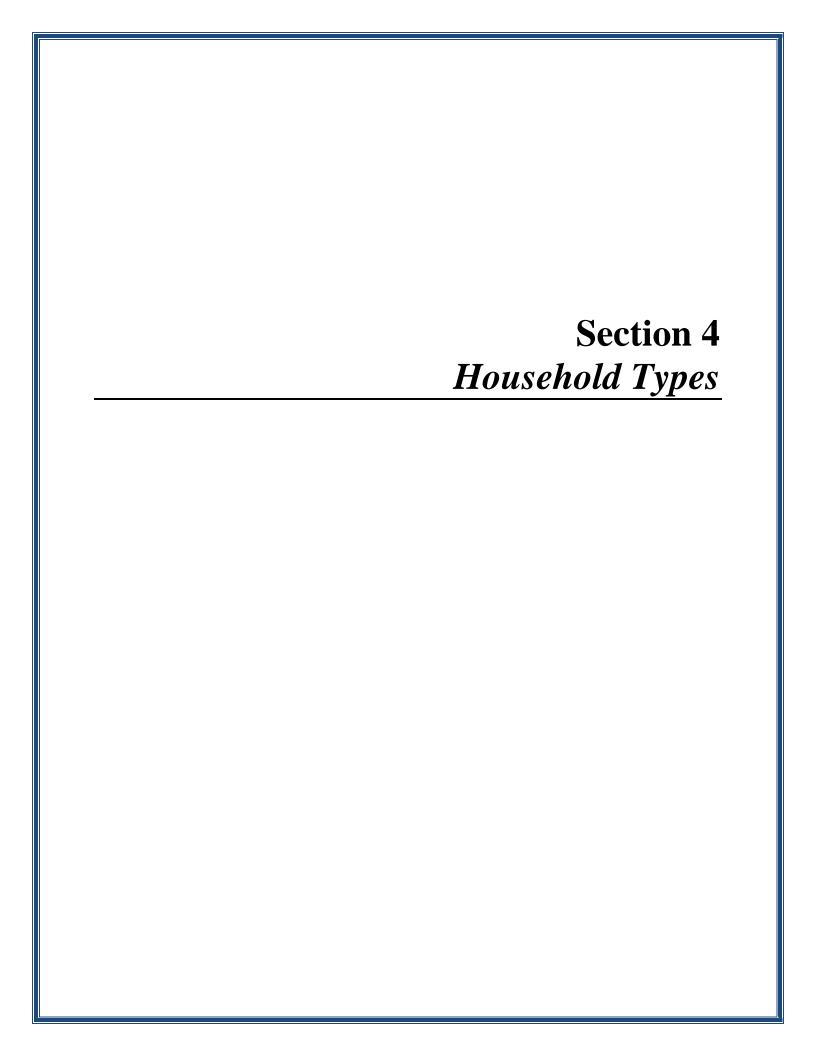
- 737 More industrial jobs.
- We should be sure to use our current industrial sites first before building more.
- Not too many incentives and tax breaks for industry moving in.
 - Put a grocery store in east Lawrence on K-10, and one in north Lawrence. We are just
- as good as those in west Lawrence.
- Mixing the old characteristics with the new.
- 755 Attract industry.
- Need more inventory.
 - Having the opportunity to vote on city decisions of acquisitions, or building multi-
- million dollar projects.
- The Encourage more development with tax incentives.
- The city of Lawrence didn't need to buy the old Farmland place. Money wasted.
- Access to public transportation.
- Parking and entrance.
- 778 More industrial sites.
- 788 Green space ratio/landscaped -- more is better.
- Get more.
- Again pay attention to LEED guidelines, green space, access on foot.
- The Table 2 Ta
- Maintain the streets.
- Job growth.
- 801 Improve schools and infrastructure.
- More new jobs!
- Let industry come to Lawrence.
- 805 Remove Berry Plastics building.
- Keep it [in] outlying area of county.
- Attention to environmental issues.
- 818 Make it attractive.
- More jobs.
- We always do better -- enhance industrial opportunities without giving away the focus.
 - There should be a commitment to bringing in new manufacturing jobs/companies
- similar to Topeka. Better pay for area people.
- 837 Stop it.
- 839 Location and ease of access.
- Make improvements that draws industry to our community.
- More green space and more trees.
- 846 Better access and some buildings.
 - Like the things happening in east Lawrence the new space reclaimed in old industrial
- buildings.

Minimize/eliminate those with dangerous/toxic byproducts (chemicals, nuclear energy, 859 Reduce environmental impact of new industry. 867 More work. 871 Use less concrete, asphalt and block-long buildings; make spaces more campus-like. 873 879 It should merge with the landscape. Look rural. No new development. 881 Finish Chamber's tech training center and USD 497 "tech ed" center. 884 Move more north of the river. 889 Be cautious in spending money on new studies when the old ones are still current and can be used. 893 Use renewable energy, reduce carbon footprint. 895 We need more primary jobs in industry. 897 Employment. 898 Have architectural review to make sure buildings 'fit' into neighborhood. 899 902 More effective marketing. Too much character, quality and agreement with existing structures compromised for development. 903 Better educated workforce. 908 Requiring better wages be paid -- offering incentives. 910 Would like to see enough of this type of development for well-paying, plentiful jobs that 911 will be sustained into the future. 919 Limits. Lawrence is a progressive community; keep industrial development clean. 922 Bring industry that uses responsible practices. 923 Same -- accessibility; many jobs do not pay well and students/lower income folks have to drive miles to get to work when everything is built on the edge of town. Hard to 926 bike/walk to work. Accessibility (training as well as location). 928 Certainly seek out and encourage, but don't provide so many perks it jeopardizes future taxes, etc., too much. Has to be fair. 938 Jobs. 939 City to encourage industrial development, instead of fighting. 941 New retail and restaurants to keep people in Lawrence, rather than traveling to Topeka and KC for them. 943 Offer moderate tax incentives to environmentally sustainable companies that offer career-oriented, living wage employment to Douglas County residents. 948 Less commercial development. 949 Maintain green space in projects. 952

954	We should not expand land space for industrial — just reuse/recycle past industrial space.
955	Road development is adequate to travel to.
959	Industrial development is too scattered; too bad it wasn't planned to be in a central area.
960	Has there been industrial development?
961	Fair bid process.
962	Very carefully plan the impact on our natural resources, and consider recycling, etc., to improve the environment.
967	Improved communications network (fiber).
968	All of the new housing looks the same.
975	Emphasize efficiency and use of natural systems.
978	It's all on the east side; not sure about availability of public transportation to the east side.
984	Ecology, effect on surroundings and city area.
987	Centralization.
989	Environmentally friendly (low noise/pollution).
997	Less pollution.
1001	Get a new set of decision makers who are willing to be creative. Diversify your communities by race, income and background.
1003	One word: Cheese.
1006	Keep separated from other development and protect environment.
1011	Try to get some good paying industrial employment.
1012	Preserve areas with the best transportation access for industrial business parks, and then work with industrial development groups to get candidates to use the space. Provide long-term availability because developing these areas takes longer than other types of uses. Have patience.
1013	K-10 bypass.
1017	Which industrial development are you referring to? The development I know about is residential, commercial, recreational. The new district center was built way away from Lawrence.
1019	Better screening from public spaces.
1020	More clean industrial growth. More of this than retail.
1024	Develop good paying jobs!
1035	Bigger Lawrence city council commission meeting for all. Rate of growth in Lawrence and Douglas County.
1036	Be more aggressive in recruiting and providing incentive to new major employers.
1045	Environmentally friendly.
1049	Keep all industrial in northwest Lawrence.
1050	Good schools so families will move here.

- Greatly reduce all regulations for business. 1056 1058 Bring in higher paying technology/research jobs. What new industrial development -- you mean there are some? 1059 Don't allow metal buildings of any kind. 1060 Environmentally friendly. 1061 Access to public transportation. 1062 1069 Bring more businesses. 1071 Parks. More job opportunities. 1072 1073 Create new good jobs. Create more strict environmental regulations for industry; this leads to healthy 1076 community. Not as boxy, but with character. 1080 1081 Have pad ready sites! 1082 Toxins control. Make sure all environmental/safety regulations are met, and make industrial areas safe 1085 and nice for people who work there! Going after new industry. Identify areas where city and county can work with KU -local jobs for KU graduates. 1093 Let the free market work its magic. 1106 Renewable energy. 1107 1110 Taxes. 1112 Blend industrial with office development. 1117 Keep it on fringes of city. Match character of downtown Lawrence. 1119 Be sure it is actually job-producing and environmentally sound. 1123 1124 Concentrated, rather than many sites. Work with businesses. 1128 City can't improve without a growing base of good jobs to provide revenue. Get realistic about industrial growth. 1129 1132 Clean up old plant (fertilizer) on K-10 East. Let it happen. 1133 More and safer points of access. 1133
 - No more industrial blight industrial parks or tuck-aways, always with quality of the industry and blanding in not a copy thumb or detriment to the environment.
- industry and blending in, not a sore thumb or detriment to the environment.
- 1141 Plan infrastructure better before developing more.
- Keep it in one tight cluster. Use less space build as vertically as possible.
- 1151 Attempt to choose a business that is interested in community support and involvement.

- Varied timing of major construction projects in the same area (i.e. 23rd and Haskell
- 1154 closed at the same time).
- Need to blend in with community.
- Need to explore how to bring more industry to our area.
- 1160 Get some.
- Don't infringe on rural areas!
- 1165 Equal opportunity for employment.
- I guess we need more of it -- more jobs, more tax revenue.
- 1169 Attractive to the eye.
- 1176 Get some.
- 1179 It should stay on the edge of town.
- 1180 Environmental friendliness.
- 1182 Again, what development?
- The Farmland property needs to be developed = more jobs.
- 1193 Bring more jobs.
- 1194 More IT/high tech jobs!
- 1195 Industry recruitment -- focus on bio-tech industries.
- 1196 Make sure it is necessary.
- 1199 Continue to emphasize Farmland, and stay out of north of north Lawrence/NE sector.
- 1201 Access for trailer trucks and use of rail.
- 1202 Attract more industry to promote job opportunities.
- 1204 Encourage more business development.
- Maintaining as much of natural setting as possible.
- 1214 The city has to spend less on it.
- 1215 Provide public transportation to the area.
- 1216 Stick to the codes already present.
- 1219 Keep city integrity; don't lose the trees and nature.
- Get some industry in it. Preferably good paying employers offering good benefits.
- 1227 We need more employment; do what is necessary.
- 1231 Spread it around Lawrence, not all in one area.
- 1233 Green considerations.
- 1237 Be more reasonable in the process.
- 1242 Work aggressively to identify and develop industrial sites.
- 1243 Control the developers, and do not let the developers buy too much favor.
- 1245 Encourage more companies to locate here to provide jobs.
- 1247 Attract sectors with higher paying jobs.
- 1249 Getting some new industries to invest in Lawrence!
- Not sized to bring manufacturing, not logistics-friendly.
- 1253 Provide quality tech training.



<u>Do you live in the City of Lawrence or the Unincorporated Area of Douglas County?</u>

N=1046		Total			
	Households with Children Under Age 10	Households with Children Ages 10-19	Households with Adults Ages 20-54 and No Children	Household with Adults Ages 55+ and No Children	
Do you live in the City of Lawrence	ce or the Unincorporated A	Area of Douglas County?			
City of Lawrence	78.9%	73.2%	81.2%	69.1%	75.7%
Unincorporated Area of Douglas County (Rural- Outside City Limits)	21.1%	26.8%	18.8%	30.9%	24.3%
Q1a. Maintaining rural character					
Very important	28.3%	30.5%	23.9%	39.0%	30.6%
Somewhat important	40.1%	38.4%	43.6%	37.4%	40.2%
Not sure	19.3%	19.9%	18.2%	13.8%	17.2%
Not important	12.3%	11.3%	14.2%	9.8%	12.0%

Q1. For each of the following issues in the City of Lawrence and the Unincorporated Area of Douglas County, please rate whether you feel the issue is very important, somewhat important, not sure or not important by circling the number to the right of each issue:(Without "Don't Know")

N=1046	=1046 Household Types				Total
	Households with Children Under Age 10	Households with Children Ages 10-19	Households with Adults Ages 20-54 and No Children	Household with Adults Ages 55+ and No Children	
Q1b. Preserving historic buildings					
Very important	48.1%	51.6%	57.3%	50.9%	52.5%
Somewhat important	43.9%	40.5%	34.0%	38.6%	38.5%
Not sure	4.2%	5.2%	5.4%	5.1%	5.0%
Not important	3.8%	2.6%	3.3%	5.4%	4.0%
Q1c. Revitalization of older city-ce	enter neighborhoods				
Very important	40.9%	38.2%	44.8%	38.4%	41.0%
Somewhat important	38.6%	50.7%	40.0%	42.3%	42.0%
Not sure	13.0%	6.6%	11.0%	14.8%	12.0%
Not important	7.4%	4.6%	4.2%	4.5%	5.0%

Q1. For each of the following issues in the City of Lawrence and the Unincorporated Area of Douglas County, please rate whether you feel the issue is very important, somewhat important, not sure or not important by circling the number to the right of each issue:(Without "Don't Know")

N=1046	Household Types				Total
	Households with Children Under Age 10	Households with Children Ages 10-19	Households with Adults Ages 20-54 and No Children	Household with Adults Ages 55+ and No Children	
Q1d. Development of the Clinton	Lake Area				
Very important	20.5%	13.2%	21.0%	12.2%	17.0%
Somewhat important	34.9%	32.9%	32.6%	36.3%	34.2%
Not sure	20.5%	19.1%	26.0%	18.9%	21.5%
Not important	24.2%	34.9%	20.4%	32.6%	27.3%
Q1e. Quality housing for all incor	ne groups				
Very important	54.4%	53.9%	56.8%	50.8%	54.0%
Somewhat important	25.1%	28.9%	31.3%	32.9%	30.2%
Not sure	10.7%	9.2%	7.7%	8.8%	8.9%
Not important	9.8%	7.9%	4.2%	7.6%	6.9%

Q1. For each of the following issues in the City of Lawrence and the Unincorporated Area of Douglas County, please rate whether you feel the issue is very important, somewhat important, not sure or not important by circling the number to the right of each issue:(Without "Don't Know")

N=1046		Total			
	Households with Children Under Age 10	Households with Children Ages 10-19	Households with Adults Ages 20-54 and No Children	Household with Adults Ages 55+ and No Children	
Q1f. Walking and biking trails					
Very important	51.9%	52.3%	51.3%	33.0%	45.8%
Somewhat important	36.9%	38.6%	34.9%	43.0%	38.4%
Not sure	6.1%	4.6%	6.3%	10.6%	7.4%
Not important	5.1%	4.6%	7.5%	13.3%	8.4%
Q1g. Maintaining community ide	entity.				
Very important	44.7%	46.4%	50.6%	45.6%	47.2%
Somewhat important	34.0%	35.9%	33.3%	33.1%	33.7%
Not sure	16.3%	13.7%	11.9%	17.9%	15.0%
Not important	5.1%	3.9%	4.2%	3.3%	4.1%

Q1. For each of the following issues in the City of Lawrence and the Unincorporated Area of Douglas County, please rate whether you feel the issue is very important, somewhat important, not sure or not important by circling the number to the right of each issue:(Without "Don't Know")

N=1046	Household Types				
	Households with Children Under Age 10	Households with Children Ages 10-19	Households with Adults Ages 20-54 and No Children	Household with Adults Ages 55+ and No Children	
Q1h. Downtown stability					
Very important	60.0%	68.0%	63.5%	55.0%	60.8%
Somewhat important	28.8%	20.9%	26.4%	31.3%	27.6%
Not sure	5.6%	5.2%	6.5%	7.0%	6.3%
Not important	5.6%	5.9%	3.6%	6.7%	5.3%
Q1i. Transportation alternatives to	the car				
Very important	35.5%	40.5%	42.7%	37.8%	39.4%
Somewhat important	39.3%	30.7%	32.9%	33.2%	33.9%
Not sure	10.7%	15.7%	10.7%	13.0%	12.2%
Not important	14.5%	13.1%	13.6%	16.0%	14.5%

Q1. For each of the following issues in the City of Lawrence and the Unincorporated Area of Douglas County, please rate whether you feel the issue is very important, somewhat important, not sure or not important by circling the number to the right of each issue:(Without "Don't Know")

N=1046 Household Types				Total	
	Households with Children Under Age 10	Households with Children Ages 10-19	Households with Adults Ages 20-54 and No Children	Household with Adults Ages 55+ and No Children	
Q1j. Availability of arts and cultur	ral opportunities			_	
Very important	41.1%	42.5%	39.4%	33.8%	38.6%
Somewhat important	39.7%	38.6%	41.2%	43.8%	41.3%
Not sure	10.3%	11.8%	11.6%	10.6%	11.0%
Not important	8.9%	7.2%	7.8%	11.8%	9.2%
Q1k. Appearance of multi-family	residential developments				
Very important	21.6%	34.0%	22.0%	26.9%	25.3%
Somewhat important	37.1%	33.3%	42.1%	45.2%	40.8%
Not sure	26.8%	19.0%	23.7%	16.1%	21.2%
Not important	14.6%	13.7%	12.2%	11.8%	12.7%

Q1. For each of the following issues in the City of Lawrence and the Unincorporated Area of Douglas County, please rate whether you feel the issue is very important, somewhat important, not sure or not important by circling the number to the right of each issue:(Without "Don't Know")

N=1046 Household Types			Total		
	Households with Children Under Age 10	Households with Children Ages 10-19	Households with Adults Ages 20-54 and No Children	Household with Adults Ages 55+ and No Children	
Q11. Incorporating natural areas in	to development projects				
Very important	45.1%	42.8%	41.8%	41.3%	42.5%
Somewhat important	32.6%	40.1%	28.8%	32.8%	32.6%
Not sure	13.0%	9.2%	16.9%	14.3%	14.1%
Not important	9.3%	7.9%	12.5%	11.6%	10.8%
Q1m. Creating employment oppor	<u>tunities</u>				
Very important	72.0%	78.3%	73.8%	72.0%	73.6%
Somewhat important	22.9%	17.1%	20.8%	22.3%	21.1%
Not sure	2.8%	1.3%	3.0%	4.5%	3.2%
Not important	2.3%	3.3%	2.4%	1.2%	2.1%

Q1. For each of the following issues in the City of Lawrence and the Unincorporated Area of Douglas County, please rate whether you feel the issue is very important, somewhat important, not sure or not important by circling the number to the right of each issue:(Without "Don't Know")

N=1046	N=1046 Household Types			Total	
	Households with Children Under Age 10	Households with Children Ages 10-19	Households with Adults Ages 20-54 and No Children	Household with Adults Ages 55+ and No Children	
Q1n. Parks, recreation, open space	<u>ce</u>				
Very important	63.3%	66.0%	57.1%	51.7%	58.0%
Somewhat important	31.6%	31.4%	36.0%	39.5%	35.5%
Not sure	4.2%	2.0%	4.5%	6.1%	4.6%
Not important	0.9%	0.7%	2.4%	2.7%	1.9%
Q1o. Protecting high value farml	land_				
Very important	41.1%	43.1%	41.5%	51.7%	45.0%
Somewhat important	30.8%	26.8%	31.5%	30.5%	30.3%
Not sure	19.6%	20.9%	18.4%	12.4%	17.1%
Not important	8.4%	9.2%	8.6%	5.4%	7.6%

Q1. For each of the following issues in the City of Lawrence and the Unincorporated Area of Douglas County, please rate whether you feel the issue is very important, somewhat important, not sure or not important by circling the number to the right of each issue:(Without "Don't Know")

N=1046	Household Types				
	Households with Children Under Age 10	Households with Children Ages 10-19	Households with Adults Ages 20-54 and No Children	Household with Adults Ages 55+ and No Children	
Q1p. Appearance of commercial a	<u>areas</u>				
Very important	26.5%	33.1%	28.6%	35.5%	31.1%
Somewhat important	52.1%	48.3%	51.8%	50.9%	51.1%
Not sure	14.9%	12.6%	14.0%	10.2%	12.7%
Not important	6.5%	6.0%	5.7%	3.3%	5.1%
Q1q. Managing future growth					
Very important	60.5%	58.2%	56.7%	58.9%	58.5%
Somewhat important	29.8%	31.4%	34.7%	30.8%	31.9%
Not sure	6.5%	8.5%	5.6%	6.9%	6.6%
Not important	3.3%	2.0%	3.0%	3.3%	3.0%

Q1. For each of the following issues in the City of Lawrence and the Unincorporated Area of Douglas County, please rate whether you feel the issue is very important, somewhat important, not sure or not important by circling the number to the right of each issue:(Without "Don't Know")

N=1046 Household Types			Total		
	Households with Children Under Age 10	Households with Children Ages 10-19	Households with Adults Ages 20-54 and No Children	Household with Adults Ages 55+ and No Children	
Q1r. Activities and housing for	the Retirement Community			_	
Very important	23.0%	25.0%	26.7%	37.5%	29.2%
Somewhat important	49.8%	50.7%	46.3%	45.7%	47.5%
Not sure	17.8%	17.8%	19.0%	11.3%	16.1%
Not important	9.4%	6.6%	8.0%	5.5%	7.3%
Q1s. Other					
Very important	89.5%	86.2%	81.8%	84.8%	85.4%
Somewhat important	7.9%	10.3%	2.3%	8.7%	7.0%
Not sure	0.0%	0.0%	13.6%	0.0%	3.8%
Not important	2.6%	3.4%	2.3%	6.5%	3.8%

N=1046		Total			
	Households with Children Under Age 10	Households with Children Ages 10-19	Households with Adults Ages 20-54 and No Children	Household with Adults Ages 55+ and No Children	
Q2. Most Important					
Maintaining rural character	5.0%	3.9%	4.4%	6.9%	5.3%
Preserving historic buildings	2.8%	0.7%	6.5%	3.6%	3.9%
Revitalization of older city- center neighborhoods	2.3%	7.2%	2.9%	2.7%	3.3%
Development of the Clinton Lake Area	1.4%	1.3%	1.5%	1.2%	1.3%
Quality housing for all income groups	15.1%	12.4%	13.5%	11.4%	13.0%
Walking and biking trails	3.2%	2.0%	5.0%	1.5%	3.1%
Maintaining community identity	5.5%	4.6%	6.8%	4.5%	5.4%
Downtown stability	6.9%	13.7%	10.6%	9.6%	9.9%
Transportation alternatives to the car	3.2%	1.3%	3.2%	2.1%	2.6%

N=1046		Household	* 1		Total
	Households with Children Under Age 10	Households with Children Ages 10-19	Households with Adults Ages 20-54 and No Children	Household with Adults Ages 55+ and No Children	
Q2. Most Important (Cont.)					
Availability of arts and cultural opportunities	1.4%	2.0%	1.2%	0.9%	1.2%
Appearance of multi-family residential developments	0.9%	0.7%	0.3%	0.3%	0.5%
Incorporating natural areas into development projects	1.8%	2.0%	1.5%	1.2%	1.5%
Creating employment opportunities	24.3%	24.8%	24.4%	23.7%	24.3%
Parks, recreation, open space	3.2%	2.0%	1.2%	1.2%	1.7%
Protecting high value farmland	2.3%	2.6%	2.6%	5.7%	3.5%
Appearance of commercial areas	0.5%	0.7%	0.6%	0.6%	0.6%
Managing future growth	7.8%	7.8%	5.9%	6.9%	6.9%
Activities and housing for the Retirement Community	0.5%	0.7%	0.9%	3.3%	1.5%
Other	7.3%	6.5%	4.1%	3.0%	4.9%
None chosen	4.6%	3.3%	2.9%	9.6%	5.4%

N=1046		Househol	<u>, 1</u>		Total
	Households with Children Under Age 10	Households with Children Ages 10-19	Households with Adults Ages 20-54 and No Children	Household with Adults Ages 55+ and No Children	
Q2. 3rd Important					
Maintaining rural character	1.8%	2.0%	2.1%	2.1%	2.0%
Preserving historic buildings	1.4%	3.3%	6.5%	2.4%	3.6%
Revitalization of older city- center neighborhoods	2.3%	4.6%	5.6%	5.1%	4.6%
Development of the Clinton Lake Area	3.7%	1.3%	1.8%	1.8%	2.1%
Quality housing for all income groups	3.2%	9.8%	5.6%	5.7%	5.8%
Walking and biking trails	8.3%	6.5%	6.5%	4.5%	6.2%
Maintaining community identity	3.2%	3.9%	5.3%	2.4%	3.7%
Downtown stability	11.0%	10.5%	7.4%	10.5%	9.6%
Transportation alternatives to the car	8.3%	5.9%	6.2%	5.1%	6.2%

N=1046		Househole	* 1		Total
	Households with Children Under Age 10	Households with Children Ages 10-19	Households with Adults Ages 20-54 and No Children	Household with Adults Ages 55+ and No Children	
Q2. 3rd Important (Cont.)					
Availability of arts and cultural opportunities	4.1%	5.2%	5.9%	3.3%	4.6%
Appearance of multi-family residential developments	1.4%	0.0%	1.2%	1.8%	1.2%
Incorporating natural areas into development projects	5.5%	2.6%	4.1%	5.4%	4.6%
Creating employment opportunities	8.3%	8.5%	10.6%	10.8%	9.8%
Parks, recreation, open space	9.6%	6.5%	8.2%	6.0%	7.6%
Protecting high value farmland	3.7%	9.2%	5.9%	5.1%	5.7%
Appearance of commercial areas	5.5%	2.0%	3.2%	2.1%	3.2%
Managing future growth	9.2%	9.8%	8.2%	9.3%	9.0%
Activities and housing for the Retirement Community	0.9%	1.3%	1.8%	3.3%	2.0%
Other	0.9%	2.0%	0.3%	0.6%	0.8%
None chosen	7.8%	5.2%	3.8%	12.6%	7.6%

N=1046		Househol	d Types		Total
	Households with Children Under Age 10	Households with Children Ages 10-19	Households with Adults Ages 20-54 and No Children	Household with Adults Ages 55+ and No Children	
Q2. 4th Important					
Maintaining rural character	3.7%	3.3%	1.8%	3.3%	2.9%
Preserving historic buildings	1.8%	3.9%	7.4%	4.2%	4.7%
Revitalization of older city- center neighborhoods	0.9%	7.8%	5.3%	5.4%	4.8%
Development of the Clinton Lake Area	2.8%	2.6%	2.9%	2.1%	2.7%
Quality housing for all income groups	4.6%	3.3%	7.1%	4.5%	5.2%
Walking and biking trails	5.0%	5.9%	6.8%	1.8%	4.7%
Maintaining community identity	2.3%	7.2%	5.9%	4.5%	4.9%
Downtown stability	4.1%	5.9%	5.9%	6.0%	5.5%
Transportation alternatives to the car	5.5%	6.5%	4.1%	3.0%	4.4%

N=1046		Househol			Total
	Households with Children Under Age 10	Households with Children Ages 10-19	Households with Adults Ages 20-54 and No Children	Household with Adults Ages 55+ and No Children	
Q2. 4th Important (Cont.)					
Availability of arts and cultural opportunities	6.9%	5.2%	6.2%	5.7%	6.1%
Appearance of multi-family residential developments	1.8%	3.9%	2.6%	2.7%	2.7%
Incorporating natural areas into development projects	6.0%	3.3%	6.2%	3.0%	4.7%
Creating employment opportunities	9.2%	7.2%	5.3%	8.4%	7.4%
Parks, recreation, open space	9.6%	7.8%	5.9%	6.9%	7.3%
Protecting high value farmland	6.0%	5.9%	3.5%	4.5%	4.7%
Appearance of commercial areas	2.3%	1.3%	2.9%	3.0%	2.6%
Managing future growth	10.6%	9.2%	11.8%	9.3%	10.3%
Activities and housing for the					
Retirement Community	4.1%	2.6%	2.6%	5.4%	3.8%
Other	2.8%	1.3%	1.5%	1.2%	1.6%
None chosen	10.1%	5.9%	4.4%	15.0%	9.2%

N=1046		Househol	<u>, , , , , , , , , , , , , , , , , , , </u>		Total
	Households with Children Under Age 10	Households with Children Ages 10-19	Households with Adults Ages 20-54 and No Children	Household with Adults Ages 55+ and No Children	
Q2. Most Important					
Maintaining rural character	13.8%	13.1%	10.3%	17.4%	13.7%
Preserving historic buildings	10.1%	10.5%	23.8%	13.8%	15.8%
Revitalization of older city- center neighborhoods	12.8%	22.9%	17.6%	16.2%	16.9%
Development of the Clinton Lake Area	11.5%	7.8%	9.7%	6.6%	8.9%
Quality housing for all income groups	30.3%	37.3%	37.1%	31.2%	33.8%
Walking and biking trails	22.0%	23.5%	24.1%	9.3%	18.8%
Maintaining community identity	13.8%	20.3%	22.6%	15.6%	18.2%
Downtown stability	35.3%	40.5%	41.2%	37.2%	38.5%
Transportation alternatives to the car	19.3%	19.0%	19.7%	16.5%	18.6%

N=1046		Household	d Types		Total
	Households with Children Under Age 10	Households with Children Ages 10-19	Households with Adults Ages 20-54 and No Children	Household with Adults Ages 55+ and No Children	
Q2. Most Important (Cont.)					
Availability of arts and cultural opportunities	15.1%	16.3%	16.5%	13.2%	15.2%
Appearance of multi-family residential developments	6.9%	6.5%	5.0%	6.6%	6.1%
Incorporating natural areas into development projects	15.6%	11.1%	12.9%	11.7%	12.8%
Creating employment opportunities	56.0%	55.6%	54.7%	55.6%	55.4%
Parks, recreation, open space	31.2%	21.6%	21.2%	18.0%	22.3%
Protecting high value farmland	16.1%	20.3%	17.1%	20.1%	18.4%
Appearance of commercial areas	9.2%	5.9%	7.4%	7.2%	7.5%
Managing future growth	34.4%	34.6%	31.2%	31.8%	32.5%
Activities and housing for the Retirement Community	6.0%	4.6%	7.4%	17.7%	9.9%
Other	12.8%	10.5%	6.5%	6.3%	8.4%
None chosen	4.6%	3.3%	2.9%	9.6%	5.4%

Q3. Community Vision. Several statements about the future of Lawrence and the Unincorporated Area of Douglas County are listed below. Using a scale from "1" to "5", where "1" means "Strongly AGREE" and "5" means "Strongly DISAGREE", please indicate your level of agreement with the following:(Without "Don't Know")

N=1046		Total			
	Households with Children Under Age 10	Households with Children Ages 10-19	Households with Adults Ages 20-54 and No Children	Household with Adults Ages 55+ and No Children	
Q3a. A stronger community ident	ity				
Strongly agree	17.1%	14.1%	17.8%	18.5%	17.5%
Agree	39.3%	42.3%	42.9%	43.2%	42.1%
Neutral	35.1%	38.9%	35.3%	33.3%	35.1%
Disagree	6.2%	4.7%	3.3%	3.4%	4.1%
Strongly disagree	2.4%	0.0%	0.6%	1.5%	1.2%
Q3b. More attractive City entrance	<u>es</u>				
Strongly agree	17.2%	13.9%	9.5%	9.5%	11.8%
Agree	28.8%	35.1%	37.8%	37.9%	35.6%
Neutral	40.0%	39.1%	38.4%	41.6%	39.8%
Disagree	11.2%	8.6%	12.2%	8.0%	10.1%
Strongly disagree	2.8%	3.3%	2.1%	3.1%	2.7%

Q3. Community Vision. Several statements about the future of Lawrence and the Unincorporated Area of Douglas County are listed below. Using a scale from "1" to "5", where "1" means "Strongly AGREE" and "5" means "Strongly DISAGREE", please indicate your level of agreement with the following:(Without "Don't Know")

N=1046		Total			
	Households with Children Under Age 10	Households with Children Ages 10-19	Households with Adults Ages 20-54 and No Children	Household with Adults Ages 55+ and No Children	
Q3c. More parks and open space					
Strongly agree	24.4%	26.3%	23.9%	20.4%	23.3%
Agree	52.6%	42.8%	46.6%	41.7%	45.7%
Neutral	18.8%	28.9%	24.5%	29.9%	25.6%
Disagree	3.3%	1.3%	4.2%	4.9%	3.8%
Strongly disagree	0.9%	0.7%	0.9%	3.1%	1.6%
Q3d. More sidewalks, walking pat	hs, and trails				
Strongly agree	38.9%	36.7%	39.5%	25.6%	34.7%
Agree	40.7%	42.7%	34.7%	33.8%	36.8%
Neutral	12.0%	16.7%	20.5%	29.6%	21.0%
Disagree	5.6%	2.7%	4.5%	7.6%	5.4%
Strongly disagree	2.8%	1.3%	0.9%	3.4%	2.1%

Q3. Community Vision. Several statements about the future of Lawrence and the Unincorporated Area of Douglas County are listed below. Using a scale from "1" to "5", where "1" means "Strongly AGREE" and "5" means "Strongly DISAGREE", please indicate your level of agreement with the following:(Without "Don't Know")

N=1046		Househole	d Types		Total
	Households with Children Under Age 10	Households with Children Ages 10-19	Households with Adults Ages 20-54 and No Children	Household with Adults Ages 55+ and No Children	
Q3e. More bicycle paths and route	<u>es</u>				
Strongly agree	36.0%	32.9%	35.0%	22.5%	31.1%
Agree	29.4%	34.2%	30.6%	28.7%	30.2%
Neutral	20.6%	25.7%	25.8%	33.3%	27.0%
Disagree	9.8%	5.9%	5.6%	10.8%	8.2%
Strongly disagree	4.2%	1.3%	3.0%	4.6%	3.5%
Q3f. More restaurants, entertainme	ent and cultural activities of	lowntown			
Strongly agree	16.3%	15.9%	17.2%	7.6%	13.9%
Agree	36.3%	29.1%	34.7%	25.4%	31.3%
Neutral	31.6%	42.4%	31.5%	43.7%	36.9%
Disagree	12.1%	11.3%	12.8%	17.4%	13.9%
Strongly disagree	3.7%	1.3%	3.9%	5.8%	4.1%

Q3. Community Vision. Several statements about the future of Lawrence and the Unincorporated Area of Douglas County are listed below. Using a scale from "1" to "5", where "1" means "Strongly AGREE" and "5" means "Strongly DISAGREE", please indicate your level of agreement with the following: (Without "Don't Know")

N=1046		Househole	d Types		Total
	Households with Children Under Age 10	Households with Children Ages 10-19	Households with Adults Ages 20-54 and No Children	Household with Adults Ages 55+ and No Children	
Q3g. More housing in and around	l downtown				
Strongly agree	8.8%	11.2%	7.7%	8.0%	8.7%
Agree	19.4%	24.3%	25.5%	22.7%	23.1%
Neutral	48.1%	41.4%	45.1%	46.0%	45.4%
Disagree	19.4%	16.4%	17.2%	17.2%	17.5%
Strongly disagree	4.2%	6.6%	4.5%	6.1%	5.2%
Q3h. More affordable housing wi	thin the City				
Strongly agree	38.3%	31.8%	39.0%	30.7%	35.2%
Agree	28.0%	33.8%	34.8%	39.6%	34.8%
Neutral	24.3%	27.2%	21.4%	22.7%	23.2%
Disagree	6.5%	6.0%	3.3%	5.2%	5.0%
Strongly disagree	2.8%	1.3%	1.5%	1.8%	1.8%

Q3. Community Vision. Several statements about the future of Lawrence and the Unincorporated Area of Douglas County are listed below. Using a scale from "1" to "5", where "1" means "Strongly AGREE" and "5" means "Strongly DISAGREE", please indicate your level of agreement with the following: (Without "Don't Know")

N=1046		Househole	d Types		Total
	Households with Children Under Age 10	Households with Children Ages 10-19	Households with Adults Ages 20-54 and No Children	Household with Adults Ages 55+ and No Children	
Q3i. More employment opportuni	<u>ties</u>				
Strongly agree	61.6%	62.5%	61.7%	60.8%	61.5%
Agree	29.2%	29.6%	28.8%	30.1%	29.4%
Neutral	6.9%	6.6%	8.3%	7.3%	7.4%
Disagree	1.4%	0.7%	0.9%	0.9%	1.0%
Strongly disagree	0.9%	0.7%	0.3%	0.9%	0.7%
Q3j. Better protection of natural re	esources				
Strongly agree	37.5%	33.8%	41.1%	40.7%	39.3%
Agree	42.1%	37.7%	37.2%	37.0%	38.2%
Neutral	14.8%	23.8%	18.2%	17.9%	18.2%
Disagree	3.2%	3.3%	2.7%	2.8%	2.9%
Strongly disagree	2.3%	1.3%	0.9%	1.5%	1.5%

Q3. Community Vision. Several statements about the future of Lawrence and the Unincorporated Area of Douglas County are listed below. Using a scale from "1" to "5", where "1" means "Strongly AGREE" and "5" means "Strongly DISAGREE", please indicate your level of agreement with the following:(Without "Don't Know")

N=1046	Household Types				Total
	Households with Children Under Age 10	Households with Children Ages 10-19	Households with Adults Ages 20-54 and No Children	Household with Adults Ages 55+ and No Children	
Q3k. Expanded public transportation					
Strongly agree	23.9%	26.8%	28.2%	21.7%	25.2%
Agree	31.0%	28.2%	29.7%	26.6%	28.7%
Neutral	29.6%	26.8%	26.4%	37.3%	30.5%
Disagree	6.6%	8.7%	10.4%	8.9%	8.9%
Strongly disagree	8.9%	9.4%	5.3%	5.5%	6.7%
Q31. More recreational opportunities around Clinton Lake					
Strongly agree	17.7%	9.9%	19.3%	8.0%	14.1%
Agree	32.6%	27.6%	29.5%	18.7%	26.5%
Neutral	35.3%	38.2%	34.5%	47.4%	39.2%
Disagree	9.8%	20.4%	11.6%	17.1%	14.2%
Strongly disagree	4.7%	3.9%	5.1%	8.9%	6.0%

Q3. Community Vision. Several statements about the future of Lawrence and the Unincorporated Area of Douglas County are listed below. Using a scale from "1" to "5", where "1" means "Strongly AGREE" and "5" means "Strongly DISAGREE", please indicate your level of agreement with the following: (Without "Don't Know")

N=1046		Househole	d Types		Total
	Households with Children Under Age 10	Households with Children Ages 10-19	Households with Adults Ages 20-54 and No Children	Household with Adults Ages 55+ and No Children	
Q3m. More activities for teenagers	<u>.</u>				
Strongly agree	24.2%	29.6%	15.4%	17.1%	19.9%
Agree	43.3%	42.1%	34.4%	37.5%	38.3%
Neutral	28.4%	28.3%	42.7%	38.7%	36.3%
Disagree	2.3%	0.0%	5.3%	4.9%	3.8%
Strongly disagree	1.9%	0.0%	2.1%	1.8%	1.7%
Q3n. More activities for seniors					
Strongly agree	11.2%	12.5%	10.1%	20.8%	14.2%
Agree	34.4%	41.4%	38.5%	37.3%	37.7%
Neutral	47.4%	41.4%	44.5%	37.6%	42.4%
Disagree	4.2%	4.6%	5.7%	3.1%	4.4%
Strongly disagree	2.8%	0.0%	1.2%	1.2%	1.4%

Q3. Community Vision. Several statements about the future of Lawrence and the Unincorporated Area of Douglas County are listed below. Using a scale from "1" to "5", where "1" means "Strongly AGREE" and "5" means "Strongly DISAGREE", please indicate your level of agreement with the following:(Without "Don't Know")

N=1046		Total			
	Households with Children Under Age 10	Households with Children Ages 10-19	Households with Adults Ages 20-54 and No Children	Household with Adults Ages 55+ and No Children	
Q3o. Improved access to local for	<u>oods</u>				
Strongly agree	23.8%	20.4%	29.1%	19.0%	23.6%
Agree	38.8%	36.2%	35.9%	38.7%	37.4%
Neutral	27.6%	35.5%	28.8%	36.8%	32.0%
Disagree	5.6%	6.6%	4.2%	4.0%	4.8%
Strongly disagree	4.2%	1.3%	2.1%	1.5%	2.2%
Q3p. Better management of grov	<u>wth</u>				
Strongly agree	34.0%	36.7%	36.0%	38.7%	36.7%
Agree	37.2%	30.7%	36.0%	34.5%	34.9%
Neutral	23.3%	25.3%	23.5%	19.8%	22.5%
Disagree	4.7%	6.0%	3.3%	4.6%	4.4%
Strongly disagree	0.9%	1.3%	1.2%	2.4%	1.6%

Q3. Community Vision. Several statements about the future of Lawrence and the Unincorporated Area of Douglas County are listed below. Using a scale from "1" to "5", where "1" means "Strongly AGREE" and "5" means "Strongly DISAGREE", please indicate your level of agreement with the following: (Without "Don't Know")

N=1046		Househole	d Types		Total
	Households with Children Under Age 10	Households with Children Ages 10-19	Households with Adults Ages 20-54 and No Children	Household with Adults Ages 55+ and No Children	
Q3q. Maintaining the rural charac	ter of the County				
Strongly agree	17.7%	21.1%	17.8%	31.0%	22.5%
Agree	35.8%	32.9%	37.1%	33.7%	35.2%
Neutral	35.8%	32.9%	34.1%	27.4%	32.1%
Disagree	7.9%	12.5%	9.5%	5.2%	8.2%
Strongly disagree	2.8%	0.7%	1.5%	2.7%	2.0%
Q3r. New or expanded conference	e space				
Strongly agree	3.7%	5.3%	6.0%	4.9%	5.2%
Agree	19.6%	21.7%	17.9%	20.0%	19.4%
Neutral	50.5%	43.4%	47.3%	52.6%	49.0%
Disagree	20.1%	21.1%	22.3%	15.4%	19.4%
Strongly disagree	6.1%	8.6%	6.5%	7.1%	7.0%

Q3. Community Vision. Several statements about the future of Lawrence and the Unincorporated Area of Douglas County are listed below. Using a scale from "1" to "5", where "1" means "Strongly AGREE" and "5" means "Strongly DISAGREE", please indicate your level of agreement with the following: (Without "Don't Know")

N=1046		Househole	d Types		Total
	Households with Children Under Age 10	Households with Children Ages 10-19	Households with Adults Ages 20-54 and No Children	Household with Adults Ages 55+ and No Children	
Q3s. Multi-use neighborhoods					
Strongly agree	7.1%	9.9%	7.2%	7.1%	7.6%
Agree	31.8%	32.9%	29.3%	29.4%	30.3%
Neutral	46.4%	43.4%	48.5%	48.6%	47.4%
Disagree	10.9%	11.8%	12.6%	9.9%	11.3%
Strongly disagree	3.8%	2.0%	2.4%	5.0%	3.4%
Q3t. Riverfront development with	a mix of uses, public-acce	ess and activities			
Strongly agree	21.0%	22.7%	25.7%	14.3%	20.7%
Agree	39.3%	40.7%	39.7%	39.9%	39.7%
Neutral	30.8%	32.7%	26.0%	36.0%	31.2%
Disagree	5.6%	2.0%	6.9%	5.5%	5.4%
Strongly disagree	3.3%	2.0%	1.8%	4.3%	2.9%

Q3. Community Vision. Several statements about the future of Lawrence and the Unincorporated Area of Douglas County are listed below. Using a scale from "1" to "5", where "1" means "Strongly AGREE" and "5" means "Strongly DISAGREE", please indicate your level of agreement with the following:(Without "Don't Know")

N=1046		Househole	d Types		Total
	Households with Children Under Age 10	Households with Children Ages 10-19	Households with Adults Ages 20-54 and No Children	Household with Adults Ages 55+ and No Children	
Q3u. More arts and cultural oppor	rtunities				
Strongly agree	17.7%	19.7%	16.8%	12.8%	16.2%
Agree	36.7%	42.8%	41.0%	32.4%	37.7%
Neutral	32.1%	29.6%	31.1%	40.1%	33.9%
Disagree	7.9%	5.3%	8.7%	10.1%	8.4%
Strongly disagree	5.6%	2.6%	2.4%	4.6%	3.8%
Q3v. Development of the commu	nications network (fiber)				
Strongly agree	38.8%	32.2%	40.3%	21.6%	32.9%
Agree	34.1%	32.2%	29.9%	33.3%	32.2%
Neutral	23.4%	28.9%	26.3%	36.4%	29.2%
Disagree	2.3%	5.9%	3.0%	5.6%	4.1%
Strongly disagree	1.4%	0.7%	0.6%	3.1%	1.6%

Q3. Community Vision. Several statements about the future of Lawrence and the Unincorporated Area of Douglas County are listed below. Using a scale from "1" to "5", where "1" means "Strongly AGREE" and "5" means "Strongly DISAGREE", please indicate your level of agreement with the following: (Without "Don't Know")

N=1046		Household Types					
	Households with Children Under Age 10	Households with Children Ages 10-19	Households with Adults Ages 20-54 and No Children	Household with Adults Ages 55+ and No Children			
Q3w. Stronger retirement comm	unity						
Strongly agree	8.4%	11.2%	11.4%	22.6%	14.5%		
Agree	28.0%	29.6%	32.1%	39.4%	33.2%		
Neutral	50.0%	52.6%	49.8%	34.9%	45.4%		
Disagree	11.7%	4.6%	4.8%	1.8%	5.3%		
Strong disagree	1.9%	2.0%	1.8%	1.2%	1.7%		
Q3x. Other							
Strongly agree	82.8%	83.3%	72.7%	59.4%	72.9%		
Agree	0.0%	8.3%	3.0%	18.8%	7.5%		
Neutral	10.3%	8.3%	21.2%	9.4%	13.1%		
Disagree	3.4%	0.0%	0.0%	0.0%	0.9%		
Strongly disagree	3.4%	0.0%	3.0%	12.5%	5.6%		

N=1046		Househol	d Types		Total
	Households with Children Under Age 10	Households with Children Ages 10-19	Households with Adults Ages 20-54 and No Children	Household with Adults Ages 55+ and No Children	
Q4. Best Represent					
A stronger community identity	3.2%	2.0%	3.5%	4.5%	3.5%
More attractive City entrances	2.3%	0.7%	0.9%	1.2%	1.2%
More parks and open space	2.3%	3.9%	2.6%	2.4%	2.7%
More sidewalks, walking paths, and trails	4.6%	5.9%	4.7%	3.0%	4.3%
More bicycle paths and routes	1.8%	0.7%	1.5%	1.2%	1.3%
More restaurants, entertainment and cultural activities downtown	2.8%	4.6%	3.2%	1.5%	2.8%
More housing in and around downtown	1.4%	0.7%	2.1%	1.5%	1.5%
More affordable housing within the City	12.8%	11.8%	8.8%	7.2%	9.6%

N=1046		Househol	d Types		Total
	Households with Children Under Age 10	Households with Children Ages 10-19	Households with Adults Ages 20-54 and No Children	Household with Adults Ages 55+ and No Children	
Q4. Best Represent (Cont.)					
More employment opportunities	25.2%	29.4%	28.2%	29.7%	28.2%
Better protection of natural resources	4.1%	5.2%	4.1%	4.8%	4.6%
Expanded public transportation	2.3%	1.3%	2.1%	1.5%	1.8%
More recreational opportunities around Clinton Lake	1.8%	0.0%	2.1%	0.9%	1.3%
More activities for teenagers	1.8%	5.2%	1.2%	1.8%	2.1%
More activities for seniors	0.0%	0.0%	0.0%	1.2%	0.4%
Improved access to local foods	0.9%	0.7%	2.4%	0.6%	1.2%
Better management of growth	4.1%	8.5%	7.4%	10.5%	7.8%
Maintaining the rural character of the County	4.1%	3.3%	2.6%	5.1%	3.8%

N=1046		0.7% 0.0% 0.0% 0.7% 0.9% 0.3% 1.3% 3.2% 0.0%			Total
	Households with Children Under Age 10	Households with Children Ages 10-19	Adults Ages 20-54	Adults Ages 55+ and	
Q4. Best Represent (Cont.)					
New or expanded conference space	0.0%	0.7%	0.0%	0.0%	0.1%
Multi-use neighborhoods	1.4%	0.7%	0.9%	0.3%	0.8%
Riverfront development with a mix of uses, public-access and activities	0.5%	1.3%	3.2%	0.0%	1.3%
More arts and cultural opportunities	0.9%	1.3%	1.2%	1.5%	1.2%
Development of the communications network (fiber)	6.9%	6.5%	4.7%	3.0%	4.9%
Stronger retirement community	0.5%	0.0%	1.2%	3.6%	1.6%
Other	7.3%	2.6%	5.6%	2.7%	4.6%
No response	6.9%	3.3%	5.9%	10.2%	7.2%

N=1046		Househol	d Types		Total
	Households with Children Under Age 10	Households with Children Ages 10-19	Households with Adults Ages 20-54 and No Children	Household with Adults Ages 55+ and No Children	
Q4, 2nd Best Represent					
A stronger community identity	1.8%	1.3%	1.8%	2.4%	1.9%
More attractive City entrances	1.8%	0.7%	1.2%	1.8%	1.4%
More parks and open space	3.7%	3.3%	2.9%	2.7%	3.1%
More sidewalks, walking paths, and trails	7.3%	6.5%	5.3%	3.6%	5.4%
More bicycle paths and routes	5.0%	8.5%	5.9%	2.4%	5.0%
More restaurants, entertainment and cultural activities downtown	4.1%	1.3%	2.9%	1.5%	2.5%
More housing in and around downtown	0.9%	5.2%	1.5%	1.5%	1.9%
More affordable housing within the City	7.8%	7.8%	11.2%	11.4%	10.0%

N=1046		Household Types Households with Households with Adults Ages 20-54 Adults Ages 55+ and hildren Under Age 10 Children Ages 10-19 and No Children No Children			
	Households with Children Under Age 10		Adults Ages 20-54	Adults Ages 55+ and	
Q4, 2nd Best Represent (Cont.)					
More employment opportunities	17.9%	14.4%	10.9%	12.0%	13.2%
Better protection of natural resources	4.6%	5.9%	6.8%	7.2%	6.3%
Expanded public transportation	4.1%	3.3%	5.9%	3.0%	4.3%
More recreational opportunities around Clinton Lake	4.1%	3.3%	5.0%	0.6%	3.2%
More activities for teenagers	3.2%	7.8%	3.2%	3.9%	4.1%
More activities for seniors	0.5%	0.0%	0.6%	4.8%	1.8%
Improved access to local foods	1.4%	1.3%	4.7%	2.1%	2.7%
Better management of growth	11.5%	9.8%	5.0%	8.1%	8.0%
Maintaining the rural character of the County	2.8%	4.6%	2.6%	6.3%	4.1%

N=1046		Househol	V 1		Total
	Households with Children Under Age 10	Households with Children Ages 10-19	Households with Adults Ages 20-54 and No Children	Household with Adults Ages 55+ and No Children	
Q4, 2nd Best Represent (Cont.)					
New or expanded conference space	0.5%	0.7%	1.2%	1.2%	1.0%
Multi-use neighborhoods	0.0%	0.7%	1.2%	0.6%	0.7%
Riverfront development with a mix of uses, public-access and activities	3.2%	3.9%	4.7%	3.0%	3.7%
More arts and cultural opportunities	1.8%	2.0%	0.6%	0.9%	1.1%
Development of the communications network (fiber)	3.2%	2.0%	7.1%	2.7%	4.1%
Stronger retirement community	0.5%	0.0%	0.9%	4.5%	1.8%
Other	0.0%	1.3%	0.3%	0.9%	0.6%
No response	8.3%	4.6%	6.8%	10.8%	8.1%

N=1046		Total			
	Households with Children Under Age 10	Households with Children Ages 10-19	Households with Adults Ages 20-54 and No Children	Household with Adults Ages 55+ and No Children	
Q4. 3rd Best Represent					
A stronger community identity	1.8%	2.0%	2.1%	1.2%	1.7%
More attractive City entrances	2.3%	3.9%	2.1%	2.7%	2.6%
More parks and open space	5.5%	2.0%	1.8%	2.7%	2.9%
More sidewalks, walking paths, and trails	5.5%	5.9%	8.8%	4.8%	6.4%
More bicycle paths and routes	4.6%	3.9%	4.1%	2.4%	3.6%
More restaurants, entertainment and cultural activities downtown	1.8%	3.3%	4.4%	1.2%	2.7%
More housing in and around downtown	0.9%	3.9%	1.5%	1.5%	1.7%
More affordable housing within the City	6.4%	1.3%	3.8%	4.8%	4.3%

N=1046		Househol	d Types		Total
	Households with Children Under Age 10	Households with Children Ages 10-19	Households with Adults Ages 20-54 and No Children	Household with Adults Ages 55+ and No Children	
Q4. 3rd Best Represent (Cont.)					
More employment opportunities	7.3%	6.5%	9.4%	9.6%	8.6%
Better protection of natural resources	5.5%	4.6%	4.7%	7.5%	5.7%
Expanded public transportation	2.3%	6.5%	6.5%	2.7%	4.4%
More recreational opportunities around Clinton Lake	5.0%	1.3%	2.4%	2.1%	2.7%
More activities for teenagers	4.6%	9.8%	2.9%	3.6%	4.5%
More activities for seniors	1.4%	1.3%	3.5%	3.9%	2.9%
Improved access to local foods	4.6%	2.0%	2.6%	3.9%	3.3%
Better management of growth	7.3%	8.5%	7.9%	7.8%	7.9%
Maintaining the rural character of the County	1.8%	4.6%	1.5%	5.7%	3.3%

N=1046		Total			
	Households with Children Under Age 10	Households with Children Ages 10-19	Households with Adults Ages 20-54 and No Children	Household with Adults Ages 55+ and No Children	
Q4. 3rd Best Represent (Cont.)					
New or expanded conference space	0.5%	0.7%	0.6%	2.4%	1.1%
Multi-use neighborhoods	3.2%	2.0%	2.4%	1.5%	2.2%
Riverfront development with a mix of uses, public-access and activities	4.6%	3.9%	6.2%	3.3%	4.6%
More arts and cultural opportunities	2.3%	5.2%	3.5%	1.5%	2.9%
Development of the communications network (fiber)	6.9%	9.2%	7.9%	3.9%	6.6%
Stronger retirement community	0.5%	0.7%	1.5%	4.8%	2.2%
Other	1.4%	0.7%	0.6%	0.3%	0.7%
No response	11.9%	6.5%	7.4%	14.1%	10.4%

N=1046		Total			
	Households with Children Under Age 10	Households with Children Ages 10-19	Households with Adults Ages 20-54 and No Children	Household with Adults Ages 55+ and No Children	
Q4. 4th Best Represent					
A stronger community identity	0.0%	1.3%	2.4%	1.8%	1.5%
More attractive City entrances	2.3%	4.6%	2.9%	2.1%	2.8%
More parks and open space	1.8%	3.3%	3.8%	2.4%	2.9%
More sidewalks, walking paths, and trails	4.6%	6.5%	5.6%	3.0%	4.7%
More bicycle paths and routes	6.0%	3.9%	5.3%	3.0%	4.5%
More restaurants, entertainment and cultural activities downtown	4.6%	2.0%	2.1%	1.5%	2.4%
More housing in and around downtown	0.9%	1.3%	2.1%	0.6%	1.2%
More affordable housing within the City	5.5%	5.2%	5.6%	6.3%	5.7%

N=1046		Househol	<u> </u>		Total
	Households with Children Under Age 10	Households with Children Ages 10-19	Households with Adults Ages 20-54 and No Children	Household with Adults Ages 55+ and No Children	
Q4. 4th Best Represent (Cont.)					
More employment opportunities	2.8%	4.6%	3.5%	6.3%	4.5%
Better protection of natural resources	3.7%	3.3%	7.6%	6.3%	5.7%
Expanded public transportation	4.6%	3.3%	3.8%	3.0%	3.6%
More recreational opportunities around Clinton Lake	3.7%	2.6%	2.9%	1.5%	2.6%
More activities for teenagers	5.5%	7.8%	3.5%	2.4%	4.2%
More activities for seniors	0.0%	0.7%	2.6%	3.0%	1.9%
Improved access to local foods	6.9%	5.9%	2.9%	2.4%	4.0%
Better management of growth	7.3%	5.2%	6.2%	6.6%	6.4%
Maintaining the rural character of the County	3.7%	3.3%	4.4%	3.3%	3.7%

N=1046		Total			
	Households with Children Under Age 10	Households with Children Ages 10-19	Households with Adults Ages 20-54 and No Children	Household with Adults Ages 55+ and No Children	
Q4. 4th Best Represent (Cont.)					
New or expanded conference space	1.4%	3.3%	2.6%	0.9%	1.9%
Multi-use neighborhoods	0.9%	0.7%	0.6%	2.7%	1.3%
Riverfront development with a mix of uses, public-access and activities	5.5%	9.2%	7.1%	6.3%	6.8%
More arts and cultural opportunities	2.8%	4.6%	3.2%	3.9%	3.5%
Development of the communications network (fiber)	6.0%	3.9%	6.8%	4.2%	5.4%
Stronger retirement community	1.4%	2.0%	2.1%	6.0%	3.2%
Other	2.8%	0.7%	0.3%	0.9%	1.1%
No response	15.6%	11.1%	10.0%	19.5%	14.4%

N=1046		Total			
	Households with Children Under Age 10	Households with Children Ages 10-19	Households with Adults Ages 20-54 and No Children	Household with Adults Ages 55+ and No Children	
Q4. Best Represent					
A stronger community identity	6.9%	6.5%	9.7%	9.9%	8.7%
More attractive City entrances	8.7%	9.8%	7.1%	7.8%	8.0%
More parks and open space	13.3%	12.4%	11.2%	10.2%	11.5%
More sidewalks, walking paths, and trails	22.0%	24.8%	24.4%	14.4%	20.7%
More bicycle paths and routes	17.4%	17.0%	16.8%	9.0%	14.4%
More restaurants, entertainment and cultural activities downtown	13.3%	11.1%	12.6%	5.7%	10.3%
More housing in and around downtown	4.1%	11.1%	7.1%	5.1%	6.4%
More affordable housing within the City	32.6%	26.1%	29.4%	29.7%	29.6%

N=1046		Total			
	Households with Children Under Age 10	Households with Children Ages 10-19	Households with Adults Ages 20-54 and No Children	Household with Adults Ages 55+ and No Children	
Q4. Best Represent (Cont.)					
More employment opportunities	53.2%	54.9%	52.1%	57.7%	54.5%
Better protection of natural resources	17.9%	19.0%	23.2%	25.8%	22.4%
Expanded public transportation	13.3%	14.4%	18.2%	10.2%	14.1%
More recreational opportunities around Clinton Lake	14.7%	7.2%	12.4%	5.1%	9.8%
More activities for teenagers	15.1%	30.7%	10.9%	11.7%	14.9%
More activities for seniors	1.8%	2.0%	6.8%	12.9%	7.0%
Improved access to local foods	13.8%	9.8%	12.6%	9.0%	11.3%
Better management of growth	30.3%	32.0%	26.5%	33.0%	30.2%
Maintaining the rural character of the County	12.4%	15.7%	11.2%	20.4%	15.0%

N=1046		Total			
	Households with Children Under Age 10	Households with Children Ages 10-19	Households with Adults Ages 20-54 and No Children	Household with Adults Ages 55+ and No Children	
Q4. Best Represent (Cont.)					
New or expanded conference space	2.3%	5.2%	4.4%	4.5%	4.1%
Multi-use neighborhoods	5.5%	3.9%	5.0%	5.1%	5.0%
Riverfront development with a mix of uses, public-access and activities	13.8%	18.3%	21.2%	12.6%	16.4%
More arts and cultural opportunities	7.8%	13.1%	8.5%	7.8%	8.8%
Development of the communications network (fiber)	22.9%	21.6%	26.5%	13.8%	20.9%
Stronger retirement community	2.8%	2.6%	5.6%	18.9%	8.8%
Other	11.5%	5.2%	6.8%	4.8%	6.9%
No response	6.9%	3.3%	5.9%	10.2%	7.2%

Q5. Using a scale of "5 to "1" where "5" is a Major Strength and "1" is a Major Weakness, please rate each of the following aspects of life in the City of Lawrence and Unincorporated Areas of Douglas County. (Without "Don't Know")

N=1046		Total			
	Households with Children Under Age 10	Households with Children Ages 10-19	Households with Adults Ages 20-54 and No Children	Household with Adults Ages 55+ and No Children	
Q5a. Availability of arts, music a	nd cultural amenities				
Major strength	34.7%	32.7%	36.6%	34.8%	35.0%
Strength	51.9%	48.0%	44.4%	42.5%	45.9%
Neutral	11.1%	16.7%	17.7%	19.7%	16.8%
Weakness	2.3%	2.0%	1.2%	2.8%	2.1%
Major weakness	0.0%	0.7%	0.0%	0.3%	0.2%
Q5b. Availability of retail choice	<u>s</u>				
Major strength	4.6%	4.6%	8.5%	6.7%	6.5%
Strength	42.6%	36.4%	39.1%	37.3%	38.8%
Neutral	29.2%	29.8%	30.3%	28.7%	29.5%
Weakness	20.4%	22.5%	19.1%	21.4%	20.7%
Major weakness	3.2%	6.6%	3.0%	5.8%	4.5%

Q5. Using a scale of "5 to "1" where "5" is a Major Strength and "1" is a Major Weakness, please rate each of the following aspects of life in the City of Lawrence and Unincorporated Areas of Douglas County. (Without "Don't Know")

N=1046		Total			
	Households with Children Under Age 10	Households with Children Ages 10-19	Households with Adults Ages 20-54 and No Children	Household with Adults Ages 55+ and No Children	
Q5c. Existing sidewalk network					
Major strength	6.0%	3.3%	3.9%	2.8%	3.9%
Strength	37.2%	32.0%	32.1%	26.6%	31.4%
Neutral	34.9%	38.7%	43.5%	48.0%	42.4%
Weakness	18.6%	23.3%	18.0%	19.3%	19.5%
Major weakness	3.3%	2.7%	2.4%	3.4%	2.9%
Q5d. Protection of natural resource	<u>es</u>				
Major strength	4.3%	2.7%	3.0%	4.0%	3.5%
Strength	28.4%	23.3%	24.9%	26.8%	26.0%
Neutral	55.5%	53.3%	56.8%	51.1%	54.1%
Weakness	10.0%	18.0%	13.5%	16.0%	14.4%
Major weakness	1.9%	2.7%	1.8%	2.2%	2.1%

Q5. Using a scale of "5 to "1" where "5" is a Major Strength and "1" is a Major Weakness, please rate each of the following aspects of life in the City of Lawrence and Unincorporated Areas of Douglas County. (Without "Don't Know")

N=1046		Total			
	Households with Children Under Age 10	Households with Children Ages 10-19	Households with Adults Ages 20-54 and No Children	Household with Adults Ages 55+ and No Children	
Q5e. Public transportation					
Major strength	6.5%	4.7%	4.5%	4.3%	4.9%
Strength	29.2%	38.0%	33.7%	32.6%	33.0%
Neutral	46.8%	39.3%	40.7%	47.6%	44.0%
Weakness	16.2%	15.3%	17.8%	12.8%	15.5%
Major weakness	1.4%	2.7%	3.3%	2.7%	2.7%
Q5f. Character of neighborhoods					
Major strength	12.1%	7.9%	9.9%	7.1%	9.2%
Strength	46.7%	44.4%	45.5%	44.1%	45.1%
Neutral	31.3%	33.8%	34.1%	37.0%	34.4%
Weakness	8.9%	13.9%	9.6%	10.8%	10.5%
Major weakness	0.9%	0.0%	0.9%	0.9%	0.8%

Q5. Using a scale of "5 to "1" where "5" is a Major Strength and "1" is a Major Weakness, please rate each of the following aspects of life in the City of Lawrence and Unincorporated Areas of Douglas County. (Without "Don't Know")

N=1046		Total			
	Households with Children Under Age 10	Households with Children Ages 10-19	Households with Adults Ages 20-54 and No Children	Household with Adults Ages 55+ and No Children	
Q5g. Availability of housing choice	ces				
Major strength	6.9%	1.3%	4.8%	4.6%	4.7%
Strength	26.9%	24.8%	26.5%	26.4%	26.2%
Neutral	38.4%	45.6%	38.3%	41.7%	40.4%
Weakness	23.6%	25.5%	25.3%	22.1%	24.1%
Major weakness	4.2%	2.7%	5.1%	5.2%	4.6%
Q5h. Availability of parks and ope	en space				
Major strength	18.7%	10.1%	12.7%	12.5%	13.5%
Strength	51.4%	62.4%	58.4%	53.2%	55.8%
Neutral	24.3%	19.5%	24.7%	24.3%	23.8%
Weakness	5.1%	6.7%	3.6%	9.4%	6.2%
Major weakness	0.5%	1.3%	0.6%	0.6%	0.7%

Q5. Using a scale of "5 to "1" where "5" is a Major Strength and "1" is a Major Weakness, please rate each of the following aspects of life in the City of Lawrence and Unincorporated Areas of Douglas County. (Without "Don't Know")

N=1046		Total			
	Households with Children Under Age 10	Households with Children Ages 10-19	Households with Adults Ages 20-54 and No Children	Household with Adults Ages 55+ and No Children	
Q5i. Employment opportunities					
Major strength	3.3%	2.0%	3.9%	5.5%	4.0%
Strength	12.6%	6.7%	8.7%	9.7%	9.5%
Neutral	38.6%	33.3%	36.3%	34.7%	35.9%
Weakness	28.4%	37.3%	33.0%	34.3%	33.0%
Major weakness	17.2%	20.7%	18.0%	15.8%	17.6%
Q5j. Historic buildings and areas					
Major strength	13.9%	13.9%	15.6%	14.1%	14.5%
Strength	53.2%	49.0%	51.7%	47.7%	50.3%
Neutral	30.6%	32.5%	26.4%	34.9%	30.9%
Weakness	2.3%	4.0%	6.0%	3.1%	4.0%
Major weakness	0.0%	0.7%	0.3%	0.3%	0.3%

Q5. Using a scale of "5 to "1" where "5" is a Major Strength and "1" is a Major Weakness, please rate each of the following aspects of life in the City of Lawrence and Unincorporated Areas of Douglas County. (Without "Don't Know")

N=1046		Total			
	Households with Children Under Age 10	Households with Children Ages 10-19	Households with Adults Ages 20-54 and No Children	Household with Adults Ages 55+ and No Children	
Q5k. Rate of growth					
Major strength	5.1%	1.3%	2.4%	4.0%	3.3%
Strength	21.9%	22.1%	21.4%	24.1%	22.4%
Neutral	50.7%	43.0%	54.8%	48.8%	50.4%
Weakness	16.7%	24.2%	18.1%	17.3%	18.4%
Major weakness	5.6%	9.4%	3.3%	5.9%	5.5%
Q51. Unique local identity					
Major strength	38.1%	35.8%	37.2%	25.7%	33.5%
Strength	43.3%	39.7%	39.3%	43.1%	41.4%
Neutral	16.3%	19.2%	21.6%	27.2%	22.0%
Weakness	1.9%	4.6%	1.8%	4.0%	2.9%
Major weakness	0.5%	0.7%	0.0%	0.0%	0.2%

Q5. Using a scale of "5 to "1" where "5" is a Major Strength and "1" is a Major Weakness, please rate each of the following aspects of life in the City of Lawrence and Unincorporated Areas of Douglas County. (Without "Don't Know")

N=1046		Total			
	Households with Children Under Age 10	Households with Children Ages 10-19	Households with Adults Ages 20-54 and No Children	Household with Adults Ages 55+ and No Children	
Q5m. Opportunities for community	y involvement				
Major strength	24.7%	17.9%	18.0%	16.8%	19.0%
Strength	48.8%	54.3%	46.5%	41.6%	46.5%
Neutral	22.3%	23.8%	28.2%	33.0%	28.0%
Weakness	3.7%	3.3%	6.9%	7.0%	5.7%
Major weakness	0.5%	0.7%	0.3%	1.5%	0.8%
Q5n. Attention to environmental is	ssues				
Major strength	13.2%	10.0%	10.6%	8.9%	10.5%
Strength	39.2%	38.0%	36.1%	34.6%	36.4%
Neutral	35.8%	38.7%	38.8%	40.4%	38.7%
Weakness	10.4%	10.7%	13.0%	11.6%	11.8%
Major weakness	1.4%	2.7%	1.5%	4.6%	2.6%

Q5. Using a scale of "5 to "1" where "5" is a Major Strength and "1" is a Major Weakness, please rate each of the following aspects of life in the City of Lawrence and Unincorporated Areas of Douglas County. (Without "Don't Know")

N=1046		Total			
	Households with Children Under Age 10	Households with Children Ages 10-19	Households with Adults Ages 20-54 and No Children	Household with Adults Ages 55+ and No Children	
Q5o. Downtown					
Major strength	50.9%	57.0%	50.8%	38.4%	47.7%
Strength	36.6%	27.8%	34.2%	38.4%	35.1%
Neutral	8.8%	9.9%	9.3%	15.9%	11.5%
Weakness	2.8%	3.3%	4.5%	6.1%	4.5%
Major weakness	0.9%	2.0%	1.2%	1.2%	1.3%
Q5p. Population growth					
Major strength	6.5%	2.7%	2.7%	4.6%	4.1%
Strength	21.9%	26.0%	20.8%	23.8%	22.7%
Neutral	56.7%	53.4%	60.1%	55.7%	57.1%
Weakness	11.2%	13.0%	12.4%	11.8%	12.0%
Major weakness	3.7%	4.8%	3.9%	4.0%	4.0%

Q5. Using a scale of "5 to "1" where "5" is a Major Strength and "1" is a Major Weakness, please rate each of the following aspects of life in the City of Lawrence and Unincorporated Areas of Douglas County. (Without "Don't Know")

N=1046		Total			
	Households with Children Under Age 10	Households with Children Ages 10-19	Households with Adults Ages 20-54 and No Children	Household with Adults Ages 55+ and No Children	
Q5q. Presence of family farms					
Major strength	8.8%	10.7%	10.2%	12.0%	10.5%
Strength	35.2%	36.7%	33.0%	31.6%	33.6%
Neutral	39.4%	39.3%	42.6%	36.8%	39.5%
Weakness	12.0%	10.0%	10.8%	15.6%	12.6%
Major weakness	4.6%	3.3%	3.3%	4.0%	3.8%
Q5r. Quality of life					
Major strength	27.9%	25.2%	29.0%	30.6%	28.7%
Strength	53.5%	60.9%	54.5%	48.3%	53.3%
Neutral	16.7%	9.3%	13.5%	16.5%	14.5%
Weakness	1.4%	4.0%	2.4%	3.1%	2.7%
Major weakness	0.5%	0.7%	0.6%	1.5%	0.9%

Q5. Using a scale of "5 to "1" where "5" is a Major Strength and "1" is a Major Weakness, please rate each of the following aspects of life in the City of Lawrence and Unincorporated Areas of Douglas County. (Without "Don't Know")

N=1046		Total			
	Households with Children Under Age 10	Households with Children Ages 10-19	Households with Adults Ages 20-54 and No Children	Household with Adults Ages 55+ and No Children	
Q5s. Existing roadway network					
Major strength	4.7%	3.3%	3.9%	9.8%	5.8%
Strength	26.5%	26.5%	29.6%	33.3%	29.6%
Neutral	37.2%	31.1%	29.9%	30.0%	31.6%
Weakness	23.7%	24.5%	26.3%	21.1%	24.0%
Major weakness	7.9%	14.6%	10.3%	5.8%	9.0%
Q5t. Other					
Major strength	19.2%	14.3%	10.0%	13.8%	14.0%
Strength	11.5%	0.0%	3.3%	3.4%	5.0%
Neutral	7.7%	0.0%	23.3%	6.9%	11.0%
Weakness	15.4%	28.6%	3.3%	20.7%	15.0%
Major weakness	46.2%	57.1%	60.0%	55.2%	55.0%

N=1046		Total			
	Households with Children Under Age 10	Households with Children Ages 10-19	Households with Adults Ages 20-54 and No Children	Household with Adults Ages 55+ and No Children	
Q6. Most Important					
Availability of arts, music and cultural amenities	8.3%	5.9%	9.4%	7.2%	7.9%
Availability of retail choices	1.4%	1.3%	1.8%	2.1%	1.7%
Existing sidewalk network	0.9%	1.3%	0.6%	0.6%	0.8%
Protection of natural resources	2.3%	3.3%	4.1%	3.3%	3.3%
Public transportation	1.8%	2.0%	2.4%	2.4%	2.2%
Character of neighborhoods	2.3%	1.3%	1.2%	2.1%	1.7%
Availability of housing choices	3.7%	3.3%	3.8%	2.4%	3.3%
Availability of parks and open space	2.8%	2.0%	2.6%	1.5%	2.2%
Employment opportunities	10.1%	13.7%	11.2%	8.4%	10.4%

N=1046		Total			
	Households with Children Under Age 10	Households with Children Ages 10-19	Households with Adults Ages 20-54 and No Children	Household with Adults Ages 55+ and No Children	
Q6. Most Important (Cont.)					
Historic buildings and areas	1.8%	1.3%	1.8%	0.9%	1.4%
Rate of growth	1.8%	1.3%	0.6%	1.2%	1.1%
Unique local identity	11.9%	11.1%	14.4%	10.5%	12.1%
Opportunities for community involvement	1.8%	2.0%	1.2%	1.5%	1.5%
Attention to environmental issues	1.4%	2.0%	0.9%	2.1%	1.5%
Downtown	12.8%	19.6%	14.4%	12.6%	14.2%
Population growth	0.0%	0.0%	0.0%	0.6%	0.2%
Presence of family farms	3.2%	0.0%	1.2%	3.0%	2.0%
Quality of life	13.3%	5.9%	8.8%	14.7%	11.2%
Existing roadway network	3.7%	7.2%	4.1%	3.9%	4.4%
Other	3.7%	0.7%	1.8%	1.8%	2.0%
No response	11.0%	15.0%	13.8%	17.1%	14.5%

N=1046		Total			
	Households with Children Under Age 10	Households with Children Ages 10-19	Households with Adults Ages 20-54 and No Children	Household with Adults Ages 55+ and No Children	
Q6. 2nd Important					
Availability of arts, music and cultural amenities	5.5%	8.5%	3.8%	6.9%	5.8%
Availability of retail choices	0.9%	3.3%	3.2%	3.0%	2.7%
Existing sidewalk network	3.2%	1.3%	1.8%	0.6%	1.6%
Protection of natural resources	3.7%	0.7%	2.6%	2.1%	2.4%
Public transportation	0.5%	3.3%	3.5%	2.1%	2.5%
Character of neighborhoods	5.0%	2.6%	3.5%	2.7%	3.4%
Availability of housing choices	5.0%	3.3%	5.6%	3.0%	4.3%
Availability of parks and open space	4.6%	5.9%	3.2%	2.7%	3.7%
Employment opportunities	10.6%	4.6%	8.2%	8.1%	8.1%

N=1046		Total			
	Households with Children Under Age 10	Households with Children Ages 10-19	Households with Adults Ages 20-54 and No Children	Household with Adults Ages 55+ and No Children	
Q6. 2nd Important (Cont.)					
Historic buildings and areas	1.8%	3.3%	5.3%	3.0%	3.5%
Rate of growth	1.8%	3.3%	0.6%	1.2%	1.4%
Unique local identity	9.2%	7.2%	8.2%	7.5%	8.0%
Opportunities for community involvement	5.5%	3.3%	2.9%	3.3%	3.6%
Attention to environmental issues	1.4%	2.0%	2.4%	1.2%	1.7%
Downtown	15.6%	15.7%	15.3%	12.3%	14.4%
Population growth	0.5%	2.0%	0.3%	1.2%	0.9%
Presence of family farms	1.4%	2.6%	2.9%	3.0%	2.6%
Quality of life	6.9%	8.5%	10.0%	13.2%	10.1%
Existing roadway network	3.2%	0.7%	1.5%	2.4%	2.0%
Other	0.0%	1.3%	0.0%	0.9%	0.5%
No response	13.8%	17.0%	15.0%	19.5%	16.5%

N=1046		Total			
	Households with Children Under Age 10	Households with Children Ages 10-19	Households with Adults Ages 20-54 and No Children	Household with Adults Ages 55+ and No Children	
Q6. 3rd Important					
Availability of arts, music and cultural amenities	11.5%	12.4%	9.4%	6.6%	9.4%
Availability of retail choices	4.1%	5.9%	2.9%	3.9%	3.9%
Existing sidewalk network	2.8%	3.3%	2.1%	0.3%	1.8%
Protection of natural resources	2.3%	2.0%	2.1%	2.1%	2.1%
Public transportation	1.8%	1.3%	3.2%	3.3%	2.7%
Character of neighborhoods	3.2%	0.7%	2.9%	2.4%	2.5%
Availability of housing choices	3.2%	3.9%	4.7%	2.1%	3.4%
Availability of parks and open space	6.0%	2.6%	3.8%	7.2%	5.2%
Employment opportunities	5.0%	2.0%	3.8%	3.6%	3.7%

Q6. Which FOUR of the items listed above in Question #5 do you feel are MOST IMPORTANT to be MAJOR STRENGTHS in the City of Lawrence and Unincorporated Areas of Douglas County?

N=1046		Househol	d Types		Total
	Households with Children Under Age 10	Households with Children Ages 10-19	Households with Adults Ages 20-54 and No Children	Household with Adults Ages 55+ and No Children	
Q6. 3rd Important (Cont.)					
Historic buildings and areas	6.4%	4.6%	1.5%	3.3%	3.5%
Rate of growth	2.8%	3.3%	2.4%	1.5%	2.3%
Unique local identity	6.4%	5.9%	7.4%	7.5%	7.0%
Opportunities for community involvement	5.0%	2.6%	3.8%	3.3%	3.7%
Attention to environmental issues	2.3%	2.6%	3.8%	2.7%	3.0%
Downtown	8.7%	11.8%	10.3%	8.4%	9.6%
Population growth	0.5%	2.0%	1.2%	1.8%	1.3%
Presence of family farms	2.3%	4.6%	2.6%	3.6%	3.2%
Quality of life	8.7%	8.5%	11.8%	8.1%	9.6%
Existing roadway network	0.5%	1.3%	3.2%	4.5%	2.8%
Other	0.5%	0.7%	0.3%	0.6%	0.5%
No response	16.1%	18.3%	16.8%	23.1%	18.9%

Q6. Which FOUR of the items listed above in Question #5 do you feel are MOST IMPORTANT to be MAJOR STRENGTHS in the City of Lawrence and Unincorporated Areas of Douglas County?

N=1046		Househol	d Types		Total
	Households with Children Under Age 10	Households with Children Ages 10-19	Households with Adults Ages 20-54 and No Children	Household with Adults Ages 55+ and No Children	
Q6. 4th Important					
Availability of arts, music and cultural amenities	7.8%	7.8%	7.4%	9.3%	8.2%
Availability of retail choices	2.8%	2.0%	4.1%	5.1%	3.8%
Existing sidewalk network	2.3%	2.6%	1.5%	0.9%	1.6%
Protection of natural resources	1.8%	0.7%	2.6%	1.8%	1.9%
Public transportation	3.2%	3.3%	2.1%	1.5%	2.3%
Character of neighborhoods	0.9%	6.5%	2.9%	3.6%	3.3%
Availability of housing choices	1.4%	3.3%	3.5%	4.8%	3.4%
Availability of parks and open space	8.3%	4.6%	6.5%	3.9%	5.7%
Employment opportunities	2.8%	2.6%	2.1%	1.5%	2.1%

Q6. Which FOUR of the items listed above in Question #5 do you feel are MOST IMPORTANT to be MAJOR STRENGTHS in the City of Lawrence and Unincorporated Areas of Douglas County?

N=1046		Househol	d Types		Total
	Households with Children Under Age 10	Households with Children Ages 10-19	Households with Adults Ages 20-54 and No Children	Household with Adults Ages 55+ and No Children	
Q6. 4th Important (Cont.)					
Historic buildings and areas	1.8%	2.0%	4.4%	4.8%	3.6%
Rate of growth	2.8%	2.6%	2.9%	1.8%	2.5%
Unique local identity	6.4%	6.5%	6.2%	3.9%	5.5%
Opportunities for community involvement	5.0%	2.6%	4.1%	4.2%	4.1%
Attention to environmental issues	3.7%	3.3%	3.2%	1.5%	2.8%
Downtown	10.1%	4.6%	5.9%	7.2%	7.0%
Population growth	2.3%	1.3%	0.9%	1.5%	1.4%
Presence of family farms	4.6%	6.5%	2.1%	2.4%	3.3%
Quality of life	11.5%	11.8%	13.5%	7.8%	11.0%
Existing roadway network	1.4%	2.0%	3.2%	3.0%	2.6%
Other	1.4%	0.7%	0.6%	0.9%	0.9%
No response	17.9%	22.9%	20.3%	28.5%	22.8%

Q6. Which FOUR of the items listed above in Question #5 do you feel are MOST IMPORTANT to be MAJOR STRENGTHS in the City of Lawrence and Unincorporated Areas of Douglas County? (Top Four)

N=1046		Househol	d Types		Total
	Households with Children Under Age 10	Households with Children Ages 10-19	Households with Adults Ages 20-54 and No Children	Household with Adults Ages 55+ and No Children	
Q6. Most Important					
Availability of arts, music and cultural amenities	33.0%	34.6%	30.0%	30.0%	31.4%
Availability of retail choices	9.2%	12.4%	12.1%	14.1%	12.1%
Existing sidewalk network	9.2%	8.5%	5.9%	2.4%	5.8%
Protection of natural resources	10.1%	6.5%	11.5%	9.3%	9.8%
Public transportation	7.3%	9.8%	11.2%	9.3%	9.7%
Character of neighborhoods	11.5%	11.1%	10.6%	10.8%	10.9%
Availability of housing choices	13.3%	13.7%	17.6%	12.3%	14.5%
Availability of parks and open space	21.6%	15.0%	16.2%	15.3%	16.8%
Employment opportunities	28.4%	22.9%	25.3%	21.6%	24.4%

Q6. Which FOUR of the items listed above in Question #5 do you feel are MOST IMPORTANT to be MAJOR STRENGTHS in the City of Lawrence and Unincorporated Areas of Douglas County? (Top Four)

N=1046		Househole	d Types		Total
	Households with Children Under Age 10	Households with Children Ages 10-19	Households with Adults Ages 20-54 and No Children	Household with Adults Ages 55+ and No Children	
Q6. Most Important (Cont.)					
Historic buildings and areas	11.9%	11.1%	12.9%	12.0%	12.1%
Rate of growth	9.2%	10.5%	6.5%	5.7%	7.4%
Unique local identity	33.9%	30.7%	36.2%	29.4%	32.7%
Opportunities for community involvement	17.4%	10.5%	12.1%	12.3%	13.0%
Attention to environmental issues	8.7%	9.8%	10.3%	7.5%	9.0%
Downtown	47.2%	51.6%	45.9%	40.5%	45.2%
Population growth	3.2%	5.2%	2.4%	5.1%	3.8%
Presence of family farms	11.5%	13.7%	8.8%	12.0%	11.1%
Quality of life	40.4%	34.6%	44.1%	43.8%	41.9%
Existing roadway network	8.7%	11.1%	12.1%	13.8%	11.8%
Other	5.5%	3.3%	2.6%	4.2%	3.8%
No response	11.0%	15.0%	13.8%	17.1%	14.5%

Q7. Several components of the City's and County's transportation system are listed below. Please rate your overall satisfaction with each component on a scale of 5 to 1, where 5 means "Very Satisfied" and 1 means "Very Dissatisfied." (Without "Don't Know")

N=1046		Househol	d Types		Total
	Households with Children Under Age 10	Households with Children Ages 10-19	Households with Adults Ages 20-54 and No Children	Household with Adults Ages 55+ and No Children	
Q7a. Ease of travel by car on high	<u>ways</u>				
Very satisfied	22.7%	22.2%	22.6%	22.5%	22.5%
Satisfied	55.1%	49.0%	55.4%	53.5%	53.9%
Neutral	12.0%	13.7%	9.3%	9.5%	10.6%
Dissatisfied	6.5%	9.8%	9.6%	9.8%	9.0%
Very dissatisfied	3.7%	5.2%	3.0%	4.6%	4.0%
Q7b. Ease of travel by car on major	or streets				
Very satisfied	11.1%	13.2%	9.0%	11.8%	10.9%
Satisfied	36.1%	28.9%	34.4%	39.7%	35.8%
Neutral	13.4%	15.8%	20.1%	19.1%	17.7%
Dissatisfied	26.9%	32.2%	27.2%	19.7%	25.4%
Very dissatisfied	12.5%	9.9%	9.3%	9.7%	10.2%

Q7. Several components of the City's and County's transportation system are listed below. Please rate your overall satisfaction with each component on a scale of 5 to 1, where 5 means "Very Satisfied" and 1 means "Very Dissatisfied." (Without "Don't Know")

N=1046		Househol	d Types		Total
	Households with Children Under Age 10	Households with Children Ages 10-19	Households with Adults Ages 20-54 and No Children	Household with Adults Ages 55+ and No Children	
Q7c. Ease of travel by car on neigh	nborhood streets				
Very satisfied	10.6%	12.5%	9.3%	9.4%	10.1%
Satisfied	50.9%	47.4%	49.4%	48.6%	49.3%
Neutral	23.1%	24.3%	22.5%	24.9%	23.6%
Dissatisfied	11.6%	13.2%	14.4%	12.2%	12.9%
Very dissatisfied	3.7%	2.6%	4.5%	4.9%	4.2%
Q7d. Ease of access to major stree	ts from neighborhoods				
Very satisfied	12.6%	12.6%	10.8%	10.7%	11.4%
Satisfied	45.6%	50.3%	45.3%	49.1%	47.4%
Neutral	24.2%	19.2%	28.2%	21.8%	24.0%
Dissatisfied	12.6%	14.6%	11.1%	12.0%	12.2%
Very dissatisfied	5.1%	3.3%	4.5%	6.4%	5.1%

Q7. Several components of the City's and County's transportation system are listed below. Please rate your overall satisfaction with each component on a scale of 5 to 1, where 5 means "Very Satisfied" and 1 means "Very Dissatisfied." (Without "Don't Know")

N=1046		Househole	d Types		Total
	Households with Children Under Age 10	Households with Children Ages 10-19	Households with Adults Ages 20-54 and No Children	Household with Adults Ages 55+ and No Children	
Q7e. Ease of walking in City of La	awrence				
Very satisfied	16.9%	13.6%	16.1%	13.4%	15.1%
Satisfied	49.8%	52.4%	46.9%	43.9%	47.4%
Neutral	15.5%	18.4%	25.5%	26.2%	22.5%
Dissatisfied	16.0%	12.9%	10.6%	12.8%	12.7%
Very dissatisfied	1.9%	2.7%	0.9%	3.6%	2.2%
Q7f. Ease of bicycling in City of L	<u>awrence</u>				
Very satisfied	7.5%	7.4%	6.2%	6.8%	6.8%
Satisfied	33.9%	29.4%	29.1%	23.0%	28.4%
Neutral	29.0%	36.0%	35.3%	42.3%	36.2%
Dissatisfied	24.7%	20.6%	22.5%	20.4%	22.0%
Very dissatisfied	4.8%	6.6%	6.9%	7.5%	6.6%

Q7. Several components of the City's and County's transportation system are listed below. Please rate your overall satisfaction with each component on a scale of 5 to 1, where 5 means "Very Satisfied" and 1 means "Very Dissatisfied." (Without "Don't Know")

N=1046		Househol	d Types		Total
	Households with Children Under Age 10	Households with Children Ages 10-19	Households with Adults Ages 20-54 and No Children	Household with Adults Ages 55+ and No Children	
Q7g. Safety of walking in City of	<u>Lawrence</u>				
Very satisfied	9.0%	11.8%	14.3%	9.3%	11.2%
Satisfied	46.4%	41.0%	40.1%	44.4%	42.9%
Neutral	23.2%	27.8%	25.5%	24.8%	25.1%
Dissatisfied	17.1%	16.7%	16.8%	15.9%	16.6%
Very dissatisfied	4.3%	2.8%	3.4%	5.6%	4.2%
Q7h. Safety of bicycling in City of	f <u>Lawrence</u>				
Very satisfied	6.5%	6.6%	4.8%	5.2%	5.5%
Satisfied	21.6%	18.4%	18.8%	19.6%	19.6%
Neutral	33.5%	39.0%	34.1%	34.1%	34.8%
Dissatisfied	30.3%	27.9%	30.7%	30.0%	29.9%
Very dissatisfied	8.1%	8.1%	11.6%	11.1%	10.2%

Q7. Several components of the City's and County's transportation system are listed below. Please rate your overall satisfaction with each component on a scale of 5 to 1, where 5 means "Very Satisfied" and 1 means "Very Dissatisfied." (Without "Don't Know")

N=1046	N=1046 Household Types				Total			
	Households with Children Under Age 10	Households with Children Ages 10-19	Households with Adults Ages 20-54 and No Children	Household with Adults Ages 55+ and No Children				
Q7i. Existing bicycle system throughout County								
Very satisfied	6.7%	6.2%	3.9%	6.0%	5.5%			
Satisfied	23.6%	18.6%	15.8%	17.5%	18.5%			
Neutral	35.4%	35.7%	46.6%	43.3%	41.5%			
Dissatisfied	28.7%	29.5%	22.9%	21.4%	24.6%			
Very dissatisfied	5.6%	10.1%	10.8%	11.9%	9.9%			
Q7j. Existing walking and hikin	ng system throughout County							
Very satisfied	7.3%	6.6%	5.6%	5.3%	6.0%			
Satisfied	34.9%	32.4%	33.9%	27.7%	32.0%			
Neutral	36.5%	36.8%	39.5%	42.4%	39.2%			
Dissatisfied	17.2%	18.4%	17.1%	17.4%	17.5%			
Very dissatisfied	4.2%	5.9%	3.8%	7.2%	5.2%			

Q7. Several components of the City's and County's transportation system are listed below. Please rate your overall satisfaction with each component on a scale of 5 to 1, where 5 means "Very Satisfied" and 1 means "Very Dissatisfied." (Without "Don't Know")

N=1046		Househol	d Types		Total
	Households with Children Under Age 10	Households with Children Ages 10-19	Households with Adults Ages 20-54 and No Children	Household with Adults Ages 55+ and No Children	
Q7k. Existing road system in Cour	<u>nty</u>				
Very satisfied	8.8%	7.0%	6.6%	7.2%	7.3%
Satisfied	43.6%	42.0%	40.1%	48.0%	43.5%
Neutral	40.2%	32.9%	40.1%	31.9%	36.6%
Dissatisfied	6.9%	15.4%	9.7%	9.5%	9.9%
Very dissatisfied	0.5%	2.8%	3.4%	3.3%	2.7%
Q71. Quality of public transportation	on (bus service)				
Very satisfied	9.1%	8.8%	6.6%	5.2%	7.0%
Satisfied	28.0%	27.2%	29.8%	32.0%	29.8%
Neutral	46.9%	42.4%	42.6%	47.2%	45.0%
Dissatisfied	12.6%	14.4%	16.5%	8.6%	12.8%
Very dissatisfied	3.4%	7.2%	4.4%	7.1%	5.5%

Q7. Several components of the City's and County's transportation system are listed below. Please rate your overall satisfaction with each component on a scale of 5 to 1, where 5 means "Very Satisfied" and 1 means "Very Dissatisfied." (Without "Don't Know")

N=1046		Total			
	Households with Children Under Age 10	Households with Children Ages 10-19	Households with Adults Ages 20-54 and No Children	Household with Adults Ages 55+ and No Children	
Q7m. Other					
Very satisfied	17.6%	12.5%	7.7%	0.0%	8.5%
Satisfied	11.8%	0.0%	3.8%	0.0%	4.2%
Neutral	0.0%	0.0%	19.2%	10.5%	9.9%
Dissatisfied	23.5%	12.5%	23.1%	5.3%	16.9%
Very dissatisfied	47.1%	75.0%	46.2%	84.2%	60.6%

N=1046		Househol	d Types		Total
	Households with Children Under Age 10	Households with Children Ages 10-19	Households with Adults Ages 20-54 and No Children	Household with Adults Ages 55+ and No Children	
Q8. Most Important					
Ease of travel by car on highways	4.1%	11.1%	8.2%	9.0%	8.0%
Ease of travel by car on major streets	28.0%	29.4%	26.5%	24.3%	26.6%
Ease of travel by car on neighborhood streets	1.8%	3.9%	4.7%	3.6%	3.6%
Ease of access to major streets from neighborhoods	1.8%	2.0%	2.9%	2.4%	2.4%
Ease of walking in City of Lawrence	8.3%	4.6%	6.2%	5.1%	6.0%
Ease of bicycling in City of Lawrence	8.7%	6.5%	5.9%	3.9%	5.9%
Safety of walking in City of Lawrence	6.4%	4.6%	4.7%	6.9%	5.7%
Safety of bicycling in City of Lawrence	7.3%	9.2%	7.9%	4.8%	7.0%

N=1046		Househol	d Types		Total
	Households with Children Under Age 10	Households with Children Ages 10-19	Households with Adults Ages 20-54 and No Children	Household with Adults Ages 55+ and No Children	
Q8. Most Important (Cont.)					
Existing bicycle system throughout County	2.8%	0.0%	2.4%	3.0%	2.3%
Existing walking and hiking system throughout County	1.8%	2.6%	2.4%	2.7%	2.4%
Existing road system in County	2.8%	3.3%	3.8%	4.5%	3.7%
Quality of public transportation (bus service)	9.2%	9.8%	10.0%	8.7%	9.4%
Other	1.4%	2.6%	2.9%	3.0%	2.6%
No response	15.6%	10.5%	11.5%	18.0%	14.3%

N=1046		Househol	d Types		Total
	Households with Children Under Age 10	Households with Children Ages 10-19	Households with Adults Ages 20-54 and No Children	Household with Adults Ages 55+ and No Children	
Q8. 2nd Important					
Ease of travel by car on highways	6.4%	3.9%	4.7%	6.6%	5.5%
Ease of travel by car on major streets	8.3%	19.0%	13.8%	11.1%	12.5%
Ease of travel by car on neighborhood streets	6.9%	11.8%	7.9%	7.5%	8.2%
Ease of access to major streets from neighborhoods	6.0%	5.9%	4.4%	4.8%	5.1%
Ease of walking in City of Lawrence	6.9%	2.0%	8.2%	5.1%	6.0%
Ease of bicycling in City of Lawrence	7.3%	9.2%	5.9%	6.3%	6.8%
Safety of walking in City of Lawrence	10.1%	12.4%	8.8%	10.5%	10.1%
Safety of bicycling in City of Lawrence	12.4%	9.2%	12.1%	10.2%	11.1%

N=1046		Househol	d Types		Total
	Households with Children Under Age 10	Households with Children Ages 10-19	Households with Adults Ages 20-54 and No Children	Household with Adults Ages 55+ and No Children	
Q8. 2nd Important (Cont.)					
Existing bicycle system throughout County	1.8%	7.2%	4.4%	2.4%	3.6%
Existing walking and hiking system throughout County	4.6%	0.7%	2.1%	2.1%	2.4%
Existing road system in County	4.6%	0.7%	4.7%	4.5%	4.0%
Quality of public transportation (bus service)	4.1%	2.6%	4.7%	4.5%	4.2%
Other	0.9%	0.0%	0.9%	0.3%	0.6%
No response	19.7%	15.7%	17.4%	24.0%	19.8%

N=1046		Househole	d Types		Total
	Households with Children Under Age 10	Households with Children Ages 10-19	Households with Adults Ages 20-54 and No Children	Household with Adults Ages 55+ and No Children	
Q8. 3rd Important					
Ease of travel by car on highways	3.7%	4.6%	2.1%	2.1%	2.8%
Ease of travel by car on major streets	5.5%	4.6%	5.3%	5.4%	5.3%
Ease of travel by car on neighborhood streets	8.3%	4.6%	7.4%	6.0%	6.7%
Ease of access to major streets from neighborhoods	7.8%	5.2%	7.1%	8.4%	7.4%
Ease of walking in City of Lawrence	8.7%	7.8%	6.2%	6.9%	7.2%
Ease of bicycling in City of Lawrence	3.7%	6.5%	7.9%	4.8%	5.8%
Safety of walking in City of Lawrence	6.9%	7.8%	7.4%	7.5%	7.4%
Safety of bicycling in City of Lawrence	8.3%	9.8%	8.8%	8.1%	8.6%

N=1046		Househol	d Types		Total
	Households with Children Under Age 10	Households with Children Ages 10-19	Households with Adults Ages 20-54 and No Children	Household with Adults Ages 55+ and No Children	
Q8. 3rd Important (Cont.)					
Existing bicycle system throughout County	4.6%	5.2%	5.0%	5.1%	5.0%
Existing walking and hiking system throughout County	7.3%	9.2%	5.9%	5.1%	6.4%
Existing road system in County	4.6%	6.5%	5.0%	5.1%	5.2%
Quality of public transportation (bus service)	8.3%	7.2%	7.9%	4.2%	6.8%
Other	0.5%	0.7%	0.9%	0.3%	0.6%
No response	22.0%	20.3%	23.2%	30.9%	25.0%

N=1046		Househole	d Types		Total
	Households with Children Under Age 10	Households with Children Ages 10-19	Households with Adults Ages 20-54 and No Children	Household with Adults Ages 55+ and No Children	
Q8. Most Important					
Ease of travel by car on highways	14.2%	19.6%	15.0%	17.7%	16.3%
Ease of travel by car on major streets	41.7%	52.9%	45.6%	40.8%	44.4%
Ease of travel by car on neighborhood streets	17.0%	20.3%	20.0%	17.1%	18.5%
Ease of access to major streets from neighborhoods	15.6%	13.1%	14.4%	15.6%	14.8%
Ease of walking in City of Lawrence	23.9%	14.4%	20.6%	17.1%	19.2%
Ease of bicycling in City of Lawrence	19.7%	22.2%	19.7%	15.0%	18.5%
Safety of walking in City of Lawrence	23.4%	24.8%	20.9%	24.9%	23.2%
Safety of bicycling in City of Lawrence	28.0%	28.1%	28.8%	23.1%	26.7%

N=1046		Househol	d Types		Total
	Households with Children Under Age 10	Households with Children Ages 10-19	Households with Adults Ages 20-54 and No Children	Household with Adults Ages 55+ and No Children	
Q8. Most Important (Cont.)					
Existing bicycle system throughout County	9.2%	12.4%	11.8%	10.5%	10.9%
Existing walking and hiking system throughout County	13.8%	12.4%	10.3%	9.9%	11.2%
Existing road system in County	11.9%	10.5%	13.5%	14.1%	12.9%
Quality of public transportation (bus service)	21.6%	19.6%	22.6%	17.4%	20.4%
Other	2.8%	3.3%	4.7%	3.6%	3.7%
No response	15.6%	10.5%	11.5%	18.0%	14.3%

Q9. Overall, how satisfied are you with the quality of new residential subdivisions in the City of Lawrence?

N=1046		Total						
	Households with Children Under Age 10	Households with Children Ages 10-19	Households with Adults Ages 20-54 and No Children	Household with Adults Ages 55+ and No Children				
Q9. How satisfied are you with the quality of new residential subdivisions in the City of Lawrence?								
Very satisfied	5.5%	5.2%	4.1%	7.5%	5.6%			
Satisfied	28.9%	28.1%	25.3%	22.5%	25.6%			
Neutral	28.9%	25.5%	29.1%	32.4%	29.5%			
Dissatisfied	12.4%	17.6%	11.5%	9.6%	12.0%			
Very dissatisfied	5.5%	4.6%	5.0%	5.7%	5.3%			
Don't know	18.8%	19.0%	25.0%	22.2%	21.9%			

Q11. Overall, how satisfied are you with the site layout and architectural design of new commercial development in the City of Lawrence?

N=1046		Househol	d Types		Total	
	Households with Children Under Age 10	Households with Children Ages 10-19	Households with Adults Ages 20-54 and No Children	Household with Adults Ages 55+ and No Children		
Q11. How satisfied are you with the site layout and architectural design of new commercial development in the City of Lawrence?						
Very satisfied	2.8%	4.6%	3.2%	1.8%	2.9%	
Satisfied	29.4%	28.1%	26.8%	31.8%	29.2%	
Neutral	36.2%	36.6%	37.4%	31.5%	35.1%	
Dissatisfied	15.1%	9.8%	13.5%	16.2%	14.2%	
Very dissatisfied	2.8%	5.2%	4.4%	4.5%	4.2%	
Don't know	13.8%	15.7%	14.7%	14.1%	14.4%	

Q13. Overall, how satisfied are you with the site layout and architectural design of new industrial development in the City of Lawrence?

N=1046		Househol	d Types		Total
	Households with Children Under Age 10	Households with Children Ages 10-19	Households with Adults Ages 20-54 and No Children	Household with Adults Ages 55+ and No Children	
Q13. Overall, how satisfied are you	u with the site layout and a	architectural design of ne	w industrial developmen	nt in the City of Lawrence	?
Very satisfied	2.3%	3.3%	1.5%	2.4%	2.2%
Satisfied	21.1%	20.3%	18.2%	18.9%	19.3%
Neutral	36.7%	32.0%	37.9%	42.6%	38.3%
Dissatisfied	2.8%	5.9%	7.6%	4.8%	5.5%
Very dissatisfied	2.3%	2.0%	0.6%	1.8%	1.5%
Don't know	34.9%	36.6%	34.1%	29.4%	33.1%

Q15. Retail Development: Several statements about the future of Lawrence and the Unincorporated Area of Douglas County are listed below. Using a scale from "1" to "5", where "1" means "Strongly AGREE" and "5" means "Strongly DISAGREE", please indicate your level of agreement with the following: (Without "Don't Know")

N=1046		Househol	d Types		Total			
	Households with Children Under Age 10	Households with Children Ages 10-19	Households with Adults Ages 20-54 and No Children	Household with Adults Ages 55+ and No Children				
Q15a. The expansion of retail development should be supported in the downtown area.								
Strongly agree	38.0%	32.0%	28.4%	33.8%	32.7%			
Agree	33.2%	33.3%	41.6%	32.0%	35.6%			
Neutral	19.5%	16.0%	15.9%	20.1%	18.0%			
Disagree	5.4%	14.0%	9.9%	10.7%	9.8%			
Strongly disagree	3.9%	4.7%	4.2%	3.4%	3.9%			
Q15b. Future retail development sl	hould primarily be located	at the intersection of ma	in streets.					
Strongly agree	9.8%	3.3%	4.8%	5.9%	6.0%			
Agree	21.6%	26.7%	18.8%	21.0%	21.2%			
Neutral	42.2%	38.7%	45.8%	42.9%	43.1%			
Disagree	23.0%	30.7%	26.7%	25.6%	26.1%			
Strongly disagree	3.4%	0.7%	3.9%	4.6%	3.6%			

Q15. Retail Development: Several statements about the future of Lawrence and the Unincorporated Area of Douglas County are listed below. Using a scale from "1" to "5", where "1" means "Strongly AGREE" and "5" means "Strongly DISAGREE", please indicate your level of agreement with the following: (Without "Don't Know")

N=1046		Total			
	Households with Children Under Age 10	Households with Children Ages 10-19	Households with Adults Ages 20-54 and No Children	Household with Adults Ages 55+ and No Children	
Q15c. Future retail development	should be located in small c	centers in new and existing	g neighborhoods.		
Strongly agree	8.8%	7.2%	11.7%	8.3%	9.5%
Agree	44.1%	36.2%	33.1%	27.7%	34.0%
Neutral	26.5%	28.9%	34.0%	38.2%	33.1%
Disagree	14.7%	25.0%	16.0%	20.6%	18.5%
Strongly disagree	5.9%	2.6%	5.1%	5.2%	4.9%
Q15d. Available retail space sho	ould be utilized before buildi	ng new retail buildings.			
Strongly agree	59.8%	54.2%	58.8%	50.5%	55.6%
Agree	23.0%	28.1%	23.1%	28.3%	25.6%
Neutral	9.8%	7.8%	9.8%	11.6%	10.0%
Disagree	4.9%	6.5%	6.8%	6.4%	6.2%
Strongly disagree	2.5%	3.3%	1.5%	3.3%	2.5%

Q16. Development Now and In the Future: Several statements about the future of Lawrence and the Unincorporated Area of Douglas County are listed below. Using a scale from "1" to "5", where "1" means "Strongly AGREE" and "5" means "Strongly DISAGREE", please indicate your level of agreement with the following: (Without "Don't Know")

N=1046		Total			
	Households with Children Under Age 10	Households with Children Ages 10-19	Households with Adults Ages 20-54 and No Children	Household with Adults Ages 55+ and No Children	
Q16a. I would like to see agricul	ltural uses maintained in the	County.			
Strongly agree	40.5%	38.2%	43.6%	49.5%	44.2%
Agree	41.0%	36.8%	37.3%	30.9%	35.8%
Neutral	15.6%	19.7%	15.8%	17.4%	16.8%
Disagree	2.4%	5.3%	2.4%	1.8%	2.6%
Strongly disagree	0.5%	0.0%	0.9%	0.3%	0.5%
Q16b. I would like to see major	development directed inside	the City limits.			
Strongly agree	20.8%	16.4%	21.7%	21.0%	20.6%
Agree	40.6%	36.2%	35.2%	37.0%	37.0%
Neutral	29.7%	36.2%	33.7%	28.1%	31.4%
Disagree	7.9%	9.9%	7.8%	10.8%	9.2%
Strongly disagree	1.0%	1.3%	1.5%	3.1%	1.9%

Q16. Development Now and In the Future: Several statements about the future of Lawrence and the Unincorporated Area of Douglas County are listed below. Using a scale from "1" to "5", where "1" means "Strongly AGREE" and "5" means "Strongly DISAGREE", please indicate your level of agreement with the following: (Without "Don't Know")

N=1046		Household Types							
	Households with Children Under Age 10	Households with Children Ages 10-19	Households with Adults Ages 20-54 and No Children	Household with Adults Ages 55+ and No Children					
Q16c. I would like to see more shopping opportunities in or near my neighborhood.									
Strongly agree	14.6%	14.5%	14.3%	7.0%	12.1%				
Agree	31.7%	25.7%	28.3%	22.9%	26.9%				
Neutral	34.6%	31.6%	33.3%	43.9%	36.7%				
Disagree	13.7%	23.0%	19.0%	18.3%	18.3%				
Strongly disagree	5.4%	5.3%	5.1%	7.9%	6.1%				
Q16d. I would like to see more	e employment centers located	near my home.							
Strongly agree	11.3%	17.8%	11.6%	8.2%	11.4%				
Agree	28.4%	25.0%	22.1%	19.8%	23.0%				
Neutral	39.7%	36.8%	45.4%	44.4%	42.7%				
Disagree	15.7%	17.8%	15.5%	18.5%	16.8%				
Strongly disagree	4.9%	2.6%	5.4%	9.1%	6.1%				

Q16. Development Now and In the Future: Several statements about the future of Lawrence and the Unincorporated Area of Douglas County are listed below. Using a scale from "1" to "5", where "1" means "Strongly AGREE" and "5" means "Strongly DISAGREE", please indicate your level of agreement with the following: (Without "Don't Know")

N=1046		Household Types					
	Households with Children Under Age 10	Households with Children Ages 10-19	Households with Adults Ages 20-54 and No Children	Household with Adults Ages 55+ and No Children			
Q16e. I would like to see a mo	dest increase in height of deve	elopment if it means less	expansion of the city ou	t into the County.			
Strongly agree	18.9%	15.3%	16.4%	13.1%	15.8%		
Agree	36.8%	35.3%	37.3%	37.3%	36.9%		
Neutral	30.8%	28.0%	31.6%	30.9%	30.6%		
Disagree	10.9%	16.0%	11.6%	12.8%	12.5%		
Strongly disagree	2.5%	5.3%	3.0%	5.8%	4.1%		
Q16f. I would like to see Down	ntown accommodate more dev	velopment.					
Strongly agree	13.3%	18.4%	15.0%	11.2%	14.0%		
Agree	34.0%	28.3%	36.0%	32.8%	33.4%		
Neutral	32.5%	26.3%	30.0%	36.8%	32.2%		
Disagree	17.7%	17.8%	13.5%	14.3%	15.2%		
Strongly disagree	2.5%	9.2%	5.4%	4.9%	5.2%		

Q16. Development Now and In the Future: Several statements about the future of Lawrence and the Unincorporated Area of Douglas County are listed below. Using a scale from "1" to "5", where "1" means "Strongly AGREE" and "5" means "Strongly DISAGREE", please indicate your level of agreement with the following: (Without "Don't Know")

N=1046		Househol	d Types		Total
	Households with Children Under Age 10	Households with Children Ages 10-19	Households with Adults Ages 20-54 and No Children	Household with Adults Ages 55+ and No Children	
Q16g. I would like to see dev	velopment that includes a better	mix of uses in order to li	ve, work, and play in cl	ose proximity.	
Strongly agree	31.2%	31.8%	31.8%	24.1%	29.3%
Agree	44.4%	41.1%	39.6%	45.7%	42.8%
Neutral	19.0%	20.5%	24.7%	24.4%	22.8%
Disagree	3.4%	5.3%	2.4%	3.0%	3.2%
Strongly disagree	2.0%	1.3%	1.5%	2.7%	2.0%

Q17. From the following list, please check ALL the reasons that make it difficult for you to participate in public discussions about the future of Lawrence and the Unincorporated Area of Douglas County. (Check all that apply)

N=1046		Househol	d Types		Total
	Households with Children Under Age 10	Households with Children Ages 10-19	Households with Adults Ages 20-54 and No Children	Household with Adults Ages 55+ and No Children	
Q17a. The reasons that make it dif County.	ficult for you to participate	e in public discussions at	oout the future of Lawren	nce and the Unincorporate	ted Area of Douglas
Not enough time	55.5%	62.1%	47.4%	26.4%	44.6%
Difficult to travel to meetings	9.6%	7.2%	6.8%	9.9%	8.5%
Not sure how to get involved	39.0%	40.5%	38.2%	28.5%	35.6%
Don't believe I can make a difference	29.4%	35.3%	35.0%	41.1%	35.8%
Don't have enough information	34.9%	43.8%	48.2%	35.4%	40.7%
Other	10.1%	11.1%	9.7%	16.2%	12.1%
None Chosen	7.3%	1.3%	2.9%	5.7%	4.5%

Q18. How knowledgeable do you feel you are with the Comprehensive Plan, Horizon 2020?

N=1046		Househol	d Types	Household Types					
	Households with Children Under Age 10	Households with Children Ages 10-19	Households with Adults Ages 20-54 and No Children	Household with Adults Ages 55+ and No Children					
Q18. How knowledgeable do you feel you are with the Comprehensive Plan, Horizon 2020?									
Very knowledgeable	2.3%	3.3%	1.8%	2.4%	2.3%				
Somewhat knowledgeable	17.0%	24.2%	16.8%	25.8%	20.8%				
Not sure	10.1%	9.2%	12.9%	16.2%	12.8%				
Not knowledgeable	65.1%	62.7%	67.4%	54.1%	62.0%				
Don't Know	5.5%	0.7%	1.2%	1.5%	2.1%				

Q19. How long have you lived in Lawrence/Douglas County?

N=1046		Househol	d Types		Total			
	Households with Children Under Age 10	Households with Children Ages 10-19	Households with Adults Ages 20-54 and No Children	Household with Adults Ages 55+ and No Children				
Q19. How long have you lived in Lawrence/Douglas County?								
0 - 2 years	9.2%	4.6%	8.8%	4.2%	6.9%			
3 - 5 years	6.3%	4.6%	11.2%	3.3%	6.7%			
6 - 10 years	15.5%	11.8%	13.0%	5.1%	10.7%			
11 - 20 years	35.7%	30.1%	26.8%	13.0%	24.6%			
21 years or more	33.3%	49.0%	40.1%	74.4%	51.1%			

Q21. What is your age?

N=1046		Total			
	Households with Children Under Age 10	Households with Children Ages 10-19	Households with Adults Ages 20-54 and No Children	Household with Adults Ages 55+ and No Children	
Q21. What is your age?					
Under 35 years	28.6%	4.6%	29.7%	0.3%	16.3%
35 - 44 years	48.7%	21.7%	15.6%	0.6%	18.1%
45 - 54 years	17.6%	59.9%	36.5%	0.6%	24.6%
55 - 64 years	2.0%	7.9%	10.6%	45.5%	19.8%
65 - 74 years	2.0%	2.6%	4.7%	34.9%	13.7%
75+ years	1.0%	3.3%	2.9%	18.1%	7.5%

Q22. Do you own or rent your home?

N=1046		Total			
	Households with Children Under Age 10	Households with Children Ages 10-19	Households with Adults Ages 20-54 and No Children	Household with Adults Ages 55+ and No Children	
Q22. Do you own or rent your hon	<u>ne?</u>				
Own	83.6%	86.9%	72.1%	92.1%	83.0%
Rent	16.4%	13.1%	27.9%	7.9%	17.0%

Q23. Which of the following best describes your home?

N=1046		Total			
	Households with Children Under Age 10	Households with Children Ages 10-19	Households with Adults Ages 20-54 and No Children	Household with Adults Ages 55+ and No Children	
Q23. Which of the following best	describes your home?				
Single family	86.6%	88.2%	72.6%	88.8%	83.0%
Duplex/triplex	9.9%	5.2%	11.5%	5.4%	8.3%
Apartment/condo	3.5%	4.6%	14.7%	4.5%	7.7%
Mobile home	0.0%	2.0%	1.2%	1.2%	1.1%

Q25. Would you say your total annual household income is:

N=1046		Househol	d Types		Total
	Households with Children Under Age 10	Households with Children Ages 10-19	Households with Adults Ages 20-54 and No Children	Household with Adults Ages 55+ and No Children	
Q25. Would you say your total an	nual household income is:				
Under 25,000	9.7%	2.1%	12.2%	7.2%	8.7%
\$25,000 - \$49,999	13.8%	10.3%	21.6%	19.9%	17.8%
\$50,000 - \$74,999	15.8%	18.6%	21.9%	17.0%	18.6%
\$75,000 - \$99,999	19.4%	20.7%	18.5%	21.6%	20.0%
\$100,000 - \$149,999	25.0%	22.8%	17.9%	22.2%	21.4%
\$150,000 or more	16.3%	25.5%	7.8%	12.1%	13.5%
Q26. Your gender:					
N=1046		Househole	* 1		Total
	Households with Children Under Age 10	Households with Children Ages 10-19	Households with Adults Ages 20-54 and No Children	Household with Adults Ages 55+ and No Children	
Q26. Your gender:					
Male	44.0%	48.0%	45.8%	54.2%	48.4%
Female	56.0%	52.0%	54.2%	45.8%	51.6%

Q27. Are you or other members of your household of Hispanic, Latino, or Spanish ancestry?

N=1046	Household Types				Total
	Households with Children Under Age 10	Households with Children Ages 10-19	Households with Adults Ages 20-54 and No Children	Household with Adults Ages 55+ and No Children	
Q27. Are you or other members of your household of Hispanic, Latino, or Spanish ancestry?					
Yes	5.5%	5.9%	4.8%	2.4%	4.4%
No	94.5%	94.1%	95.2%	97.6%	95.6%
Q28. Which of the following best describes your race? (Without "Not Provided)					
N=1046	Household Types				Total
	Households with Children Under Age 10	Households with Children Ages 10-19	Households with Adults Ages 20-54 and No Children	Household with Adults Ages 55+ and No Children	
Q28. Which of the following best describes your race?					
African American (Non- Hispanic)	0.5%	3.3%	0.9%	1.2%	1.2%
White (Non-Hispanic)	91.3%	86.9%	89.4%	92.8%	90.4%
Native American	4.1%	2.6%	2.1%	1.5%	2.4%
Asian/Pacific Islander	2.3%	2.6%	3.2%	0.0%	1.9%
Other	2.3%	3.3%	3.2%	3.0%	3.0%

Q29. What is your current employment status?

N=1046		Household Types							
	Households with Children Under Age 10	Households with Children Ages 10-19	Households with Adults Ages 20-54 and No Children	Household with Adults Ages 55+ and No Children					
Q29. What is your current employr	nent status?								
Full time employment	75.5%	78.9%	71.6%	36.7%	62.2%				
Part time employment	14.4%	8.6%	10.1%	10.0%	10.8%				
Full-time student	0.9%	0.0%	3.3%	0.0%	1.3%				
Full-time homemaker	4.6%	4.6%	2.1%	1.8%	2.9%				
Unemployed	0.9%	3.3%	5.1%	1.5%	2.8%				
Retired	3.7%	4.6%	7.8%	50.0%	20.0%				

Q30. Where do you work?

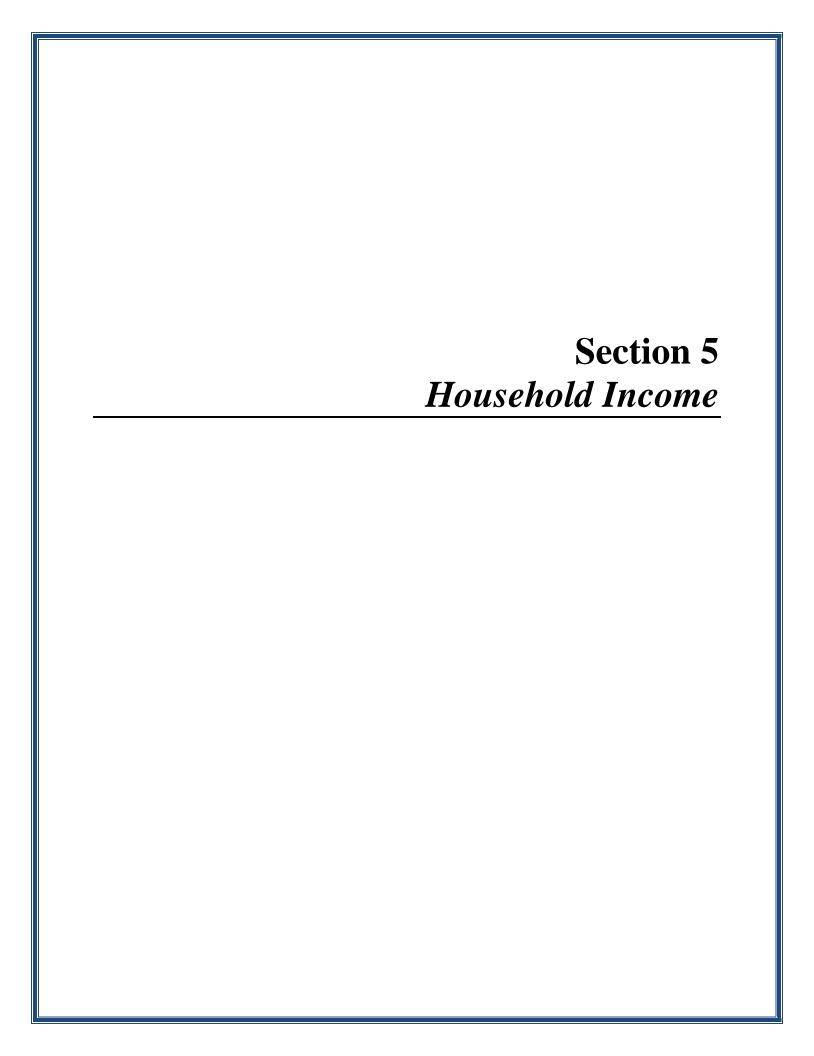
N=756		Househole	d Types		Total
	Households with Children Under Age 10	Households with Children Ages 10-19	Households with Adults Ages 20-54 and No Children	Household with Adults Ages 55+ and No Children	
Q30. Where do you work?					
City of Lawrence	60.8%	54.9%	63.9%	64.3%	61.6%
Douglas County outside of the City of Lawrence	6.2%	10.5%	6.6%	8.4%	7.5%
KC Metro area	11.3%	16.5%	12.8%	11.0%	12.7%
Topeka Metro area	14.4%	12.8%	11.7%	6.5%	11.5%
Other	14.4%	11.3%	9.5%	16.2%	12.4%

Q31. Which of the following best fits the type of work you do?

N=756		Household Types									
	Households with Children Under Age 10	Households with Children Ages 10-19	Households with Adults Ages 20-54 and No Children	Household with Adults Ages 55+ and No Children							
Q31. Which of the following best fits the type of work you do?											
Agriculture	2.1%	3.0%	2.2%	1.9%	2.2%						
Administrative or Support	5.2%	7.5%	5.1%	7.1%	6.0%						
Construction	4.1%	1.5%	2.2%	2.6%	2.6%						
Manufacturing	2.1%	6.8%	4.0%	5.8%	4.4%						
Wholesale Trade	0.5%	0.0%	0.4%	0.0%	0.3%						
Food, Hospitality, Entertainment	3.1%	3.0%	5.1%	1.3%	3.4%						
Retail	4.6%	3.8%	5.5%	7.1%	5.3%						
Health Services	15.5%	12.0%	16.8%	8.4%	13.9%						
Transportation and Warehousing	2.6%	1.5%	0.4%	1.9%	1.5%						
Finance, Insurance, or Real Estate	8.8%	6.8%	4.7%	3.9%	6.0%						
Professional Services	10.3%	13.5%	8.0%	11.7%	10.3%						
Scientific or Technical Services	4.6%	8.3%	7.7%	8.4%	7.1%						

Q31. Which of the following best fits the type of work you do?

N=756	Household Types									
	Households with Children Under Age 10	Households with Children Ages 10-19	Households with Adults Ages 20-54 and No Children	Household with Adults Ages 55+ and No Children						
Q31. Which of the following best fits the type of work you do? (Cont.)										
Educational Services (Preschool-12th grade)	8.8%	10.5%	9.5%	9.1%	9.4%					
Educational Services (University/College)	13.9%	13.5%	12.4%	18.8%	14.4%					
Government	5.2%	3.0%	8.4%	3.9%	5.7%					
Armed Services	0.5%	0.0%	0.7%	0.0%	0.4%					
Other	13.9%	7.5%	12.0%	14.9%	12.3%					



<u>Do you live in the City of Lawrence or the Unincorporated Area of Douglas County?</u>

N=1046		Q25. Would you say your total annual household income is:						
		** **********************************	h		\$100,000 - \$149,	4.50.000		
	Under 25,000	\$25,000 - \$49,999	\$50,000 - \$74,999	\$75,000 - \$99,999	999	\$150,000 or more		
Do you live in the City of Lawrence	or the Unincorpor	rated Area of Douglas	County?					
City of Lawrence	84.5%	80.8%	73.9%	77.2%	72.5%	74.0%	75.7%	
Unincorporated Area of Douglas County (Rural- Outside City Limits)	15.5%	6 19.2%	26.1%	22.8%	27.5%	26.0%	24.3%	
Q1a. Maintaining rural character								
Very important	32.5%	36.8%	29.9%	26.1%	30.7%	24.4%	30.6%	
Somewhat important	42.5%	35.7%	41.4%	45.7%	37.6%	42.5%	40.2%	
Not sure	16.3%	20.5%	15.5%	16.5%	18.0%	15.0%	17.2%	
Not important	8.8%	7.0%	13.2%	11.7%	13.7%	18.1%	12.0%	

Q1. For each of the following issues in the City of Lawrence and the Unincorporated Area of Douglas County, please rate whether you feel the issue is very important, somewhat important, not sure or not important by circling the number to the right of each issue:(Without "Don't Know")

N=1046	Q25. Would you say your total annual household income is:						Total	
	** 1 25 000	\$100,000 - \$149, Under 25,000 \$25,000 - \$49,999 \$50,000 - \$74,999 \$75,000 - \$99,999						
	Under 25,000	\$25,000 - \$49,999	\$50,000 - \$74,999	\$75,000 - \$99,999	999	\$150,000 or more		
Q1b. Preserving historic buildings								
Very important	60.5%	57.3%	54.7%	47.9%	51.2%	48.1%	52.5%	
Somewhat important	30.9%	32.2%	36.9%	44.3%	39.6%	45.0%	38.5%	
Not sure	6.2%	5.8%	5.0%	4.2%	5.3%	4.7%	5.0%	
Not important	2.5%	4.7%	3.4%	3.6%	3.9%	2.3%	4.0%	
Q1c. Revitalization of older city-cer	nter neighborhoods							
Very important	46.9%	42.7%	45.6%	44.5%	36.9%	34.6%	41.0%	
Somewhat important	38.3%	39.2%	41.7%	36.6%	45.1%	52.3%	42.0%	
Not sure	13.6%	15.2%	8.9%	13.1%	11.7%	7.7%	12.0%	
Not important	1.2%	2.9%	3.9%	5.8%	6.3%	5.4%	5.0%	

Q1. For each of the following issues in the City of Lawrence and the Unincorporated Area of Douglas County, please rate whether you feel the issue is very important, somewhat important, not sure or not important by circling the number to the right of each issue:(Without ''Don't Know'')

N=1046	Q25. Would you say your total annual household income is:						Total	
		\$100,000 - \$149,						
	Under 25,000	\$25,000 - \$49,999	\$50,000 - \$74,999	\$75,000 - \$99,999	999	\$150,000 or more		
Q1d. Development of the Clinton I	ake Area							
Very important	31.3%	14.0%	16.9%	15.7%	18.0%	14.7%	17.0%	
Somewhat important	26.3%	35.1%	36.2%	33.5%	37.4%	34.1%	34.2%	
Not sure	18.8%	24.0%	23.2%	23.6%	19.4%	14.0%	21.5%	
Not important	23.8%	26.9%	23.7%	27.2%	25.2%	37.2%	27.3%	
Q1e. Quality housing for all income	e groups							
Very important	70.0%	66.7%	57.2%	57.8%	41.5%	37.2%	54.0%	
Somewhat important	18.8%	23.4%	29.4%	29.2%	38.2%	40.3%	30.2%	
Not sure	8.8%	7.0%	7.8%	6.3%	12.1%	10.1%	8.9%	
Not important	2.5%	2.9%	5.6%	6.8%	8.2%	12.4%	6.9%	

Q1. For each of the following issues in the City of Lawrence and the Unincorporated Area of Douglas County, please rate whether you feel the issue is very important, somewhat important, not sure or not important by circling the number to the right of each issue:(Without "Don't Know")

N=1046	Q25. Would you say your total annual household income is:						Total
					\$100,000 - \$149,	_	
<u>-</u>	Under 25,000	\$25,000 - \$49,999	\$50,000 - \$74,999	\$75,000 - \$99,999	999	\$150,000 or more	
Q1f. Walking and biking trails							
Very important	54.4%	44.2%	46.1%	42.6%	46.6%	52.3%	45.8%
Somewhat important	34.2%	36.0%	43.9%	38.4%	35.9%	37.7%	38.4%
Not sure	5.1%	10.5%	5.0%	6.8%	7.8%	6.2%	7.4%
Not important	6.3%	9.3%	5.0%	12.1%	9.7%	3.8%	8.4%
Q1g. Maintaining community identi	ty.						
Very important	48.1%	46.8%	47.8%	51.3%	45.4%	51.5%	47.2%
Somewhat important	29.6%	31.6%	35.6%	30.2%	38.6%	31.5%	33.7%
Not sure	18.5%	19.3%	11.7%	13.8%	12.6%	13.1%	15.0%
Not important	3.7%	2.3%	5.0%	4.8%	3.4%	3.8%	4.1%

Q1. For each of the following issues in the City of Lawrence and the Unincorporated Area of Douglas County, please rate whether you feel the issue is very important, somewhat important, not sure or not important by circling the number to the right of each issue:(Without "Don't Know")

N=1046	Q25. Would you say your total annual household income is:						Total
					\$100,000 - \$149,	_	
	Under 25,000	\$25,000 - \$49,999	\$50,000 - \$74,999	\$75,000 - \$99,999	999	\$150,000 or more	
Q1h. Downtown stability							
Very important	50.6%	57.9%	60.0%	62.5%	64.1%	67.4%	60.8%
Somewhat important	30.9%	28.1%	30.0%	25.5%	26.7%	24.8%	27.6%
Not sure	17.3%	8.8%	6.1%	5.2%	3.9%	3.1%	6.3%
Not important	1.2%	5.3%	3.9%	6.8%	5.3%	4.7%	5.3%
Q1i. Transportation alternatives to	the car						
Very important	51.3%	48.8%	46.1%	35.6%	32.9%	30.0%	39.4%
Somewhat important	32.5%	32.0%	31.7%	36.1%	34.8%	37.7%	33.9%
Not sure	12.5%	12.2%	8.9%	13.6%	13.5%	12.3%	12.2%
Not important	3.8%	7.0%	13.3%	14.7%	18.8%	20.0%	14.5%

Q1. For each of the following issues in the City of Lawrence and the Unincorporated Area of Douglas County, please rate whether you feel the issue is very important, somewhat important, not sure or not important by circling the number to the right of each issue:(Without "Don't Know")

N=1046	Q25. Would you say your total annual household income is:					Total	
					\$100,000 - \$149,		
	Under 25,000	\$25,000 - \$49,999	\$50,000 - \$74,999	\$75,000 - \$99,999	999	\$150,000 or more	
Q1j. Availability of arts and cultura	l opportunities						
Very important	37.5%	36.6%	41.7%	40.7%	33.8%	42.3%	38.6%
Somewhat important	46.3%	38.4%	43.3%	39.7%	45.9%	41.5%	41.3%
Not sure	15.0%	13.4%	7.2%	6.9%	12.6%	7.7%	11.0%
Not important	1.3%	11.6%	7.8%	12.7%	7.7%	8.5%	9.2%
Q1k. Appearance of multi-family re	esidential developm	nents					
Very important	31.6%	18.6%	21.9%	30.7%	24.4%	25.2%	25.3%
Somewhat important	43.0%	43.0%	38.8%	40.1%	41.0%	40.9%	40.8%
Not sure	20.3%	25.6%	21.9%	18.2%	22.4%	18.9%	21.2%
Not important	5.1%	12.8%	17.4%	10.9%	12.2%	15.0%	12.7%

Q1. For each of the following issues in the City of Lawrence and the Unincorporated Area of Douglas County, please rate whether you feel the issue is very important, somewhat important, not sure or not important by circling the number to the right of each issue:(Without "Don't Know")

N=1046	Q25. Would you say your total annual household income is:							
					\$100,000 - \$149,			
	Under 25,000	\$25,000 - \$49,999	\$50,000 - \$74,999	\$75,000 - \$99,999	999	\$150,000 or more		
Q11. Incorporating natural areas in	nto development proj	ects						
Very important	47.5%	42.7%	41.7%	43.5%	38.2%	48.8%	42.5%	
Somewhat important	23.8%	25.7%	29.4%	31.4%	42.0%	38.0%	32.6%	
Not sure	11.3%	5 19.3%	15.6%	15.7%	11.1%	5.4%	14.1%	
Not important	17.5%	5 12.3%	13.3%	9.4%	8.7%	7.8%	10.8%	
Q1m. Creating employment oppor	tunities							
Very important	70.4%	70.9%	69.1%	81.7%	72.9%	74.4%	73.6%	
Somewhat important	21.0%	5 25.6%	25.3%	15.2%	21.7%	20.2%	21.1%	
Not sure	7.4%	3.5%	2.8%	2.1%	2.4%	3.9%	3.2%	
Not important	1.2%	0.0%	2.8%	1.0%	2.9%	1.6%	2.1%	

Q1. For each of the following issues in the City of Lawrence and the Unincorporated Area of Douglas County, please rate whether you feel the issue is very important, somewhat important, not sure or not important by circling the number to the right of each issue:(Without "Don't Know")

N=1046	Q25. Would you say your total annual household income is:						Total
_					\$100,000 - \$149,		
_	Under 25,000	\$25,000 - \$49,999	\$50,000 - \$74,999	\$75,000 - \$99,999	999	\$150,000 or more	
Q1n. Parks, recreation, open space							
Very important	68.8%	58.7%	54.7%	53.4%	58.1%	63.8%	58.0%
Somewhat important	23.8%	32.6%	41.9%	36.6%	36.0%	34.6%	35.5%
Not sure	6.3%	6.4%	2.8%	5.2%	4.9%	0.8%	4.6%
Not important	1.3%	2.3%	0.6%	4.7%	1.0%	0.8%	1.9%
Q1o. Protecting high value farmland							
Very important	51.9%	54.1%	43.0%	44.0%	40.6%	34.1%	45.0%
Somewhat important	27.2%	29.1%	31.8%	30.9%	33.8%	28.7%	30.3%
Not sure	16.0%	15.1%	17.9%	17.3%	17.4%	21.7%	17.1%
Not important	4.9%	1.7%	7.3%	7.9%	8.2%	15.5%	7.6%

Q1. For each of the following issues in the City of Lawrence and the Unincorporated Area of Douglas County, please rate whether you feel the issue is very important, somewhat important, not sure or not important by circling the number to the right of each issue:(Without "Don't Know")

N=1046		Q25. Wou	ld you say your total	l annual household i	ncome is:		Total
					\$100,000 - \$149,	_	
	Under 25,000	\$25,000 - \$49,999	\$50,000 - \$74,999	\$75,000 - \$99,999	999	\$150,000 or more	
Q1p. Appearance of commercial ar	reas_						
Very important	28.8%	26.7%	25.1%	37.0%	29.1%	36.2%	31.1%
Somewhat important	48.8%	52.3%	51.4%	47.4%	55.3%	50.8%	51.1%
Not sure	20.0%	5 15.1%	15.1%	10.9%	11.7%	9.2%	12.7%
Not important	2.5%	5.8%	8.4%	4.7%	3.9%	3.8%	5.1%
Q1q. Managing future growth							
Very important	55.6%	55.2%	62.8%	58.9%	55.8%	60.0%	58.5%
Somewhat important	30.9%	34.3%	31.7%	32.8%	34.5%	27.7%	31.9%
Not sure	11.1%	8.7%	2.8%	5.7%	7.8%	6.9%	6.6%
Not important	2.5%	1.7%	2.8%	2.6%	1.9%	5.4%	3.0%

Q1. For each of the following issues in the City of Lawrence and the Unincorporated Area of Douglas County, please rate whether you feel the issue is very important, somewhat important, not sure or not important by circling the number to the right of each issue:(Without "Don't Know")

N=1046	Q25. Would you say your total annual household income is:									
		\$100,000 - \$149,								
	Under 25,000	\$25,000 - \$49,999	\$50,000 - \$74,999	\$75,000 - \$99,999	999	\$150,000 or more				
Q1r. Activities and housing for	the Retirement Comm	<u>unity</u>								
Very important	39.59	6 33.5%	29.8%	28.3%	26.1%	17.7%	29.2%			
Somewhat important	35.89	6 50.6%	48.3%	47.1%	48.3%	54.6%	47.5%			
Not sure	19.89	6 12.9%	5 14.0%	15.7%	18.4%	20.8%	16.1%			
Not important	4.9%	6 2.9%	7.9%	8.9%	7.2%	6.9%	7.3%			
Q1s. Other										
Very important	82.49	6 78.9%	84.6%	88.2%	86.2%	94.1%	85.4%			
Somewhat important	0.09	6 10.5%	11.5%	2.9%	6.9%	5.9%	7.0%			
Not sure	17.69	5.3%	3.8%	0.0%	3.4%	0.0%	3.8%			
Not important	0.09	5.3%	0.0%	8.8%	3.4%	0.0%	3.8%			

Q2. Which FOUR of the issues from the list in Question #1 do you feel are most important to be addressed in the City of Lawrence and Unincorporated Area of Douglas County

N=1046		Q25. Would you	say your total annu	ual household incom			Total
	Under 25,000	\$25,000 - \$49,999 \$50,0	00 - \$74,999 \$75,0		0,000 - \$149, 999	\$150,000 or more	
Q2. Most Important							
Maintaining rural character	6.0%	4.1%	3.3%	4.7%	4.8%	8.4%	5.3%
Preserving historic buildings	4.8%	2.9%	5.6%	3.1%	3.4%	3.8%	3.9%
Revitalization of older city- center neighborhoods	2.4%	3.5%	3.9%	5.2%	3.4%	1.5%	3.3%
Development of the Clinton Lake Area	2.4%	0.6%	1.1%	0.5%	1.9%	1.5%	1.3%
Quality housing for all income groups	20.2%	19.2%	16.7%	10.9%	7.7%	8.4%	13.0%
Walking and biking trails	4.8%	2.9%	3.9%	3.6%	2.4%	2.3%	3.1%
Maintaining community identity	2.4%	5.8%	3.3%	7.3%	7.7%	3.8%	5.4%
Downtown stability	3.6%	7.6%	9.4%	11.4%	11.1%	15.3%	9.9%
Transportation alternatives to the car	8.3%	4.1%	2.8%	0.0%	2.4%	2.3%	2.6%

Q2. Which FOUR of the issues from the list in Question #1 do you feel are most important to be addressed in the City of Lawrence and Unincorporated Area of Douglas County

N=1046		Q25. Wou	ld you say your total				Total
	** 1 25 000	*** *** *** ***	4.50.000 4.51.000		\$100,000 - \$149,	44.70.000	
	Under 25,000	\$25,000 - \$49,999	\$50,000 - \$74,999	\$75,000 - \$99,999	999	\$150,000 or more	
Q2. Most Important (Cont.)							
Availability of arts and cultural opportunities	0.0%	0.6%	2.2%	2.6%	0.5%	1.5%	1.2%
Appearance of multi-family residential developments	1.2%	0.6%	0.0%	0.5%	0.0%	1.5%	0.5%
Incorporating natural areas into development projects	1.2%	2.9%	1.1%	0.5%	0.5%	2.3%	1.5%
Creating employment opportunities	13.1%	22.1%	23.3%	26.9%	29.0%	29.0%	24.3%
Parks, recreation, open space	2.4%	1.2%	1.1%	2.1%	2.4%	1.5%	1.7%
Protecting high value farmland	4.8%	8.1%	1.7%	2.6%	3.4%	0.0%	3.5%
Appearance of commercial areas	0.0%	0.0%	0.6%	1.6%	0.5%	0.8%	0.6%
Managing future growth	4.8%	3.5%	8.9%	4.1%	10.1%	8.4%	6.9%
Activities and housing for the Retirement Community	0.0%	2.3%	1.1%	2.1%	1.0%	1.5%	1.5%
Other	9.5%	1.7%	5.0%	4.7%	4.8%	4.6%	4.9%
None chosen	8.3%	6.4%	5.0%	5.7%	2.9%	1.5%	5.4%

Q2. Which FOUR of the issues from the list in Question #1 do you feel are most important to be addressed in the City of Lawrence and Unincorporated Area of Douglas County

N=1046		Q25. Would you say your total annual household income is:						
		*** *** *** *** *** ***			100,000 - \$149,	44.50.000		
	Under 25,000	\$25,000 - \$49,999 \$50,000) - \$74,999 \$75,000	- \$99,999	999	\$150,000 or more		
Q2. 3rd Important								
Maintaining rural character	2.4%	2.9%	2.8%	1.0%	2.4%	0.0%	2.0%	
Preserving historic buildings	4.8%	4.1%	3.3%	3.1%	4.3%	3.1%	3.6%	
Revitalization of older city- center neighborhoods	6.0%	2.9%	6.1%	4.7%	4.8%	4.6%	4.6%	
Development of the Clinton Lake Area	1.2%	2.3%	0.6%	2.1%	3.9%	1.5%	2.1%	
Quality housing for all income groups	8.3%	6.4%	4.4%	4.1%	7.7%	4.6%	5.8%	
Walking and biking trails	7.1%	7.6%	3.9%	5.7%	5.3%	9.9%	6.2%	
Maintaining community identity	4.8%	2.3%	3.3%	3.6%	4.8%	5.3%	3.7%	
Downtown stability	1.2%	11.0%	11.7%	12.4%	8.7%	11.5%	9.6%	
Transportation alternatives to the car	7.1%	8.1%	8.3%	4.7%	4.8%	5.3%	6.2%	

Q2. Which FOUR of the issues from the list in Question #1 do you feel are most important to be addressed in the City of Lawrence and Unincorporated Area of Douglas County

N=1046		Q25. Would	d you say your total				Total
	Under 25,000	\$25,000 - \$49,999	\$50 000 - \$74 999 <i>\$</i>		\$100,000 - \$149, 999	\$150,000 or more	
Q2. 3rd Important (Cont.)	Chact 23,000	Ψ25,000 Ψ+2,222	ψ30,000 Ψ74,555	Ψ13,000 Ψ33,333		\$150,000 of more	
Availability of arts and cultural opportunities	1.2%	5 4.1%	5.0%	4.7%	4.3%	6.9%	4.6%
Appearance of multi-family residential developments	2.4%	5 1.2%	0.6%	1.0%	1.4%	2.3%	1.2%
Incorporating natural areas into development projects	7.1%	2.3%	6.7%	3.6%	5.8%	3.8%	4.6%
Creating employment opportunities	9.5%	5 12.2%	8.3%	9.3%	9.7%	9.2%	9.8%
Parks, recreation, open space	6.0%	5.8%	8.9%	6.2%	6.8%	9.9%	7.6%
Protecting high value farmland	8.3%	5.2%	4.4%	7.3%	5.8%	4.6%	5.7%
Appearance of commercial areas	1.2%	0.6%	2.2%	5.7%	2.9%	5.3%	3.2%
Managing future growth	6.0%	8.1%	10.0%	10.9%	10.6%	6.9%	9.0%
Activities and housing for the Retirement Community	3.6%	3.5%	2.2%	1.0%	1.0%	0.8%	2.0%
Other	0.0%	1.2%	0.0%	1.6%	1.0%	0.0%	0.8%
None chosen	11.9%	8.1%	7.2%	7.3%	3.9%	4.6%	7.6%

Q2. Which FOUR of the issues from the list in Question #1 do you feel are most important to be addressed in the City of Lawrence and Unincorporated Area of Douglas County

N=1046		Q25. Would you say your total annual household income is:						
					00,000 - \$149,		_	
	Under 25,000	\$25,000 - \$49,999 \$50,000	- \$74,999 \$75,000	- \$99,999	999	\$150,000 or more		
Q2. 4th Important								
Maintaining rural character	4.8%	2.3%	2.2%	4.1%	1.4%	3.1%	2.9%	
Preserving historic buildings	3.6%	4.1%	7.8%	4.1%	3.9%	4.6%	4.7%	
Revitalization of older city- center neighborhoods	4.8%	4.7%	7.2%	7.3%	3.4%	1.5%	4.8%	
Development of the Clinton Lake Area	2.4%	1.2%	2.8%	2.6%	4.3%	3.1%	2.7%	
Quality housing for all income groups	7.1%	5.8%	5.0%	6.2%	2.9%	3.1%	5.2%	
Walking and biking trails	6.0%	5.2%	6.1%	2.6%	5.3%	4.6%	4.7%	
Maintaining community identity	4.8%	4.1%	5.6%	4.1%	7.2%	4.6%	4.9%	
Downtown stability	4.8%	4.1%	2.2%	6.7%	7.7%	6.9%	5.5%	
Transportation alternatives to the car	2.4%	7.0%	4.4%	4.1%	4.8%	3.8%	4.4%	

Q2. Which FOUR of the issues from the list in Question #1 do you feel are most important to be addressed in the City of Lawrence and Unincorporated Area of Douglas County

N=1046		Q25. Would you say your total annual household income is:							
	Under 25,000	\$25,000 - \$49,999	\$50,000 \$74,000 \$		\$100,000 - \$149, 999	\$150,000 or more			
	Ulidel 23,000	\$23,000 - \$49,999	\$30,000 - \$74,999 S	\$73,000 - \$99,999	999	\$130,000 of more	-		
Q2. 4th Important (Cont.)									
Availability of arts and cultural opportunities	6.0%	8.7%	3.9%	5.2%	6.8%	9.2%	6.1%		
Appearance of multi-family residential developments	2.4%	1.7%	2.2%	3.1%	2.9%	3.1%	2.7%		
Incorporating natural areas into development projects	4.8%	4.7%	4.4%	4.1%	5.3%	5.3%	4.7%		
Creating employment opportunities	3.6%	8.1%	7.2%	7.8%	10.1%	6.1%	7.4%		
Parks, recreation, open space	6.0%	7.6%	7.8%	5.7%	8.7%	8.4%	7.3%		
Protecting high value farmland	2.4%	3.5%	5.0%	6.2%	1.9%	6.1%	4.7%		
Appearance of commercial areas	6.0%	2.3%	0.6%	2.1%	2.9%	4.6%	2.6%		
Managing future growth	10.7%	9.3%	10.6%	10.4%	9.7%	10.7%	10.3%		
Activities and housing for the Retirement Community	3.6%	5.8%	2.2%	3.6%	3.4%	4.6%	3.8%		
Other	0.0%	1.7%	2.8%	1.0%	2.4%	1.5%	1.6%		
None chosen	14.3%	8.1%	10.0%	8.8%	4.8%	5.3%	9.2%		

Q2. Which FOUR of the issues from the list in Question #1 do you feel are most important to be addressed in the City of Lawrence and Unincorporated Area of Douglas County (Top Four)

N=1046		Q25. Would you say your total annual household income is:						
		*** *** *** *** *** *** *** *** *** **			00,000 - \$149,			
	Under 25,000	\$25,000 - \$49,999 \$50,00	00 - \$74,999 \$75,00)0 - \$99,999	999	\$150,000 or more		
Q2. Most Important								
Maintaining rural character	14.3%	14.0%	12.8%	13.5%	12.6%	13.0%	13.7%	
Preserving historic buildings	21.4%	16.9%	18.3%	13.0%	14.5%	15.3%	15.8%	
Revitalization of older city- center neighborhoods	16.7%	15.7%	23.3%	20.7%	15.9%	11.5%	16.9%	
Development of the Clinton Lake Area	8.3%	6.4%	5.0%	8.8%	13.0%	10.7%	8.9%	
Quality housing for all income groups	47.6%	45.9%	33.3%	36.3%	25.6%	22.1%	33.8%	
Walking and biking trails	25.0%	20.9%	18.3%	15.0%	19.3%	21.4%	18.8%	
Maintaining community identity	11.9%	15.7%	19.4%	18.7%	23.7%	20.6%	18.2%	
Downtown stability	22.6%	31.4%	35.6%	45.1%	43.5%	48.1%	38.5%	
Transportation alternatives to the car	20.2%	26.7%	22.8%	12.4%	18.4%	16.0%	18.6%	

Q2. Which FOUR of the issues from the list in Question #1 do you feel are most important to be addressed in the City of Lawrence and Unincorporated Area of Douglas County (Top Four)

N=1046		Q25. Wou	ld you say your total				Total
	YY 1 25 000	#25 000 #40 000	Φ.50.000 Φ.7.4.000		\$100,000 - \$149,	#1.50.000	
	Under 25,000	\$25,000 - \$49,999	\$50,000 - \$74,999	\$75,000 - \$99,999	999	\$150,000 or more	
Q2. Most Important (Cont.)							
Availability of arts and cultural opportunities	7.1%	15.7%	16.7%	16.6%	14.5%	19.8%	15.2%
Appearance of multi-family residential developments	7.1%	6.4%	3.9%	5.7%	6.3%	9.2%	6.1%
Incorporating natural areas into development projects	13.1%	11.0%	13.9%	9.8%	15.0%	15.3%	12.8%
Creating employment opportunities	48.8%	55.2%	50.6%	55.4%	62.3%	61.1%	55.4%
Parks, recreation, open space	20.2%	19.8%	24.4%	19.2%	23.7%	26.7%	22.3%
Protecting high value farmland	17.9%	21.5%	16.1%	20.7%	15.9%	13.7%	18.4%
Appearance of commercial areas	8.3%	3.5%	4.4%	9.3%	7.7%	13.7%	7.5%
Managing future growth	22.6%	25.0%	37.2%	34.2%	35.7%	32.8%	32.5%
Activities and housing for the Retirement Community	11.9%	14.0%	7.8%	8.3%	8.7%	6.9%	9.9%
Other	10.7%	5.2%	8.9%	9.3%	9.2%	7.6%	8.4%
None chosen	8.3%	6.4%	5.0%	5.7%	2.9%	1.5%	5.4%

Q3. Community Vision. Several statements about the future of Lawrence and the Unincorporated Area of Douglas County are listed below. Using a scale from "1" to "5", where "1" means "Strongly AGREE" and "5" means "Strongly DISAGREE", please indicate your level of agreement with the following:(Without "Don't Know")

N=1046	Q25. Would you say your total annual household income is:						
_					\$100,000 - \$149,		
_	Under 25,000	\$25,000 - \$49,999	\$50,000 - \$74,999	\$75,000 - \$99,999	999	\$150,000 or more	
Q3a. A stronger community identity							
Strongly agree	25.6%	16.6%	16.8%	16.4%	17.2%	19.2%	17.5%
Agree	37.2%	40.2%	49.2%	42.3%	41.9%	34.4%	42.1%
Neutral	34.6%	39.6%	28.5%	35.4%	36.5%	37.6%	35.1%
Disagree	2.6%	3.0%	3.9%	5.3%	3.4%	7.2%	4.1%
Strongly disagree	0.0%	0.6%	1.7%	0.5%	1.0%	1.6%	1.2%
Q3b. More attractive City entrances							
Strongly agree	12.3%	6.4%	9.5%	14.2%	14.1%	19.2%	11.8%
Agree	32.1%	36.3%	29.6%	33.7%	43.7%	29.2%	35.6%
Neutral	45.7%	41.5%	49.2%	39.5%	32.0%	36.2%	39.8%
Disagree	8.6%	12.3%	9.5%	11.1%	7.8%	10.8%	10.1%
Strongly disagree	1.2%	3.5%	2.2%	1.6%	2.4%	4.6%	2.7%

Q3. Community Vision. Several statements about the future of Lawrence and the Unincorporated Area of Douglas County are listed below. Using a scale from "1" to "5", where "1" means "Strongly AGREE" and "5" means "Strongly DISAGREE", please indicate your level of agreement with the following:(Without "Don't Know")

N=1046	Q25. Would you say your total annual household income is:						
<u>-</u>					\$100,000 - \$149,	_	
-	Under 25,000	\$25,000 - \$49,999	\$50,000 - \$74,999	\$75,000 - \$99,999	999	\$150,000 or more	
Q3c. More parks and open space							
Strongly agree	26.3%	21.5%	23.6%	21.4%	26.0%	19.8%	23.3%
Agree	42.5%	44.8%	48.3%	44.4%	46.1%	51.1%	45.7%
Neutral	25.0%	28.5%	25.3%	26.7%	22.5%	24.4%	25.6%
Disagree	5.0%	4.1%	1.7%	5.9%	3.9%	3.1%	3.8%
Strongly disagree	1.3%	1.2%	1.1%	1.6%	1.5%	1.5%	1.6%
Q3d. More sidewalks, walking paths	, and trails						
Strongly agree	46.9%	31.0%	33.1%	32.3%	36.7%	32.8%	34.7%
Agree	29.6%	36.3%	42.7%	37.6%	34.8%	38.9%	36.8%
Neutral	18.5%	22.2%	19.1%	18.5%	22.7%	22.9%	21.0%
Disagree	4.9%	8.2%	3.9%	7.9%	4.3%	3.1%	5.4%
Strongly disagree	0.0%	2.3%	1.1%	3.7%	1.4%	2.3%	2.1%

Q3. Community Vision. Several statements about the future of Lawrence and the Unincorporated Area of Douglas County are listed below. Using a scale from "1" to "5", where "1" means "Strongly AGREE" and "5" means "Strongly DISAGREE", please indicate your level of agreement with the following:(Without "Don't Know")

N=1046	Q25. Would you say your total annual household income is:					Total	
_					\$100,000 - \$149,	_	
_	Under 25,000	\$25,000 - \$49,999	\$50,000 - \$74,999	\$75,000 - \$99,999	999	\$150,000 or more	
Q3e. More bicycle paths and routes							
Strongly agree	38.0%	30.6%	31.1%	29.6%	35.0%	26.2%	31.1%
Agree	29.1%	25.3%	37.8%	33.3%	26.2%	32.3%	30.2%
Neutral	25.3%	30.6%	22.2%	22.8%	27.2%	31.5%	27.0%
Disagree	5.1%	10.0%	6.7%	9.0%	8.7%	6.9%	8.2%
Strongly disagree	2.5%	3.5%	2.2%	5.3%	2.9%	3.1%	3.5%
Q3f. More restaurants, entertainment	and cultural activ	rities downtown					
Strongly agree	18.8%	11.8%	10.0%	12.2%	13.0%	23.1%	13.9%
Agree	25.0%	31.2%	33.9%	28.0%	37.2%	28.5%	31.3%
Neutral	40.0%	31.2%	45.6%	34.9%	34.8%	36.2%	36.9%
Disagree	13.8%	21.2%	8.3%	20.1%	10.6%	8.5%	13.9%
Strongly disagree	2.5%	4.7%	2.2%	4.8%	4.3%	3.8%	4.1%

Q3. Community Vision. Several statements about the future of Lawrence and the Unincorporated Area of Douglas County are listed below. Using a scale from "1" to "5", where "1" means "Strongly AGREE" and "5" means "Strongly DISAGREE", please indicate your level of agreement with the following:(Without "Don't Know")

N=1046		Q25. Would you say your total annual household income is:							
_					\$100,000 - \$149,				
_	Under 25,000	\$25,000 - \$49,999	\$50,000 - \$74,999	\$75,000 - \$99,999	999	\$150,000 or more			
Q3g. More housing in and around do	owntown_								
Strongly agree	7.6%	8.1%	5.0%	10.6%	7.7%	13.7%	8.7%		
Agree	27.8%	19.2%	20.7%	25.4%	24.2%	25.2%	23.1%		
Neutral	40.5%	46.5%	52.5%	42.3%	44.9%	40.5%	45.4%		
Disagree	16.5%	23.8%	16.2%	15.9%	17.4%	16.0%	17.5%		
Strongly disagree	7.6%	2.3%	5.6%	5.8%	5.8%	4.6%	5.2%		
Q3h. More affordable housing within	n the City								
Strongly agree	63.3%	43.3%	40.2%	35.3%	23.3%	24.0%	35.2%		
Agree	24.1%	39.2%	35.8%	36.3%	39.3%	21.7%	34.8%		
Neutral	11.4%	16.4%	21.2%	19.5%	27.2%	41.1%	23.2%		
Disagree	0.0%	1.2%	1.7%	8.4%	5.3%	10.9%	5.0%		
Strongly disagree	1.3%	0.0%	1.1%	0.5%	4.9%	2.3%	1.8%		

Q3. Community Vision. Several statements about the future of Lawrence and the Unincorporated Area of Douglas County are listed below. Using a scale from "1" to "5", where "1" means "Strongly AGREE" and "5" means "Strongly DISAGREE", please indicate your level of agreement with the following:(Without "Don't Know")

N=1046	Q25. Would you say your total annual household income is:					Total	
_					\$100,000 - \$149,		
_	Under 25,000	\$25,000 - \$49,999	\$50,000 - \$74,999	\$75,000 - \$99,999	999	\$150,000 or more	
Q3i. More employment opportunities							
Strongly agree	69.1%	64.3%	56.7%	63.2%	61.2%	63.4%	61.5%
Agree	22.2%	29.2%	36.1%	27.9%	29.6%	24.4%	29.4%
Neutral	8.6%	6.4%	5.0%	6.8%	7.8%	10.7%	7.4%
Disagree	0.0%	0.0%	1.1%	1.6%	1.0%	1.5%	1.0%
Strongly disagree	0.0%	0.0%	1.1%	0.5%	0.5%	0.0%	0.7%
Q3j. Better protection of natural reson	urces_						
Strongly agree	57.0%	48.2%	38.3%	31.9%	36.4%	30.8%	39.3%
Agree	30.4%	38.8%	36.1%	40.4%	39.3%	42.3%	38.2%
Neutral	10.1%	11.8%	22.2%	21.3%	19.9%	20.0%	18.2%
Disagree	1.3%	1.2%	2.2%	4.8%	3.4%	3.8%	2.9%
Strongly disagree	1.3%	0.0%	1.1%	1.6%	1.0%	3.1%	1.5%

Q3. Community Vision. Several statements about the future of Lawrence and the Unincorporated Area of Douglas County are listed below. Using a scale from "1" to "5", where "1" means "Strongly AGREE" and "5" means "Strongly DISAGREE", please indicate your level of agreement with the following:(Without "Don't Know")

N=1046	Q25. Would you say your total annual household income is:					Total	
					\$100,000 - \$149,		
-	Under 25,000	\$25,000 - \$49,999	\$50,000 - \$74,999	\$75,000 - \$99,999	999	\$150,000 or more	
Q3k. Expanded public transportation							
Strongly agree	44.3%	31.6%	29.4%	19.6%	19.1%	17.7%	25.2%
Agree	30.4%	27.5%	30.0%	31.2%	29.9%	24.6%	28.7%
Neutral	21.5%	30.4%	28.9%	30.2%	30.9%	35.4%	30.5%
Disagree	1.3%	8.2%	5.6%	10.6%	12.7%	11.5%	8.9%
Strongly disagree	2.5%	2.3%	6.1%	8.5%	7.4%	10.8%	6.7%
Q31. More recreational opportunities	around Clinton L	<u>ake</u>					
Strongly agree	15.2%	14.5%	14.4%	9.0%	18.0%	13.0%	14.1%
Agree	31.6%	21.5%	27.2%	31.2%	27.2%	22.9%	26.5%
Neutral	39.2%	39.0%	36.7%	40.7%	38.3%	39.7%	39.2%
Disagree	8.9%	16.3%	17.2%	13.8%	11.2%	16.8%	14.2%
Strongly disagree	5.1%	8.7%	4.4%	5.3%	5.3%	7.6%	6.0%

Q3. Community Vision. Several statements about the future of Lawrence and the Unincorporated Area of Douglas County are listed below. Using a scale from "1" to "5", where "1" means "Strongly AGREE" and "5" means "Strongly DISAGREE", please indicate your level of agreement with the following: (Without "Don't Know")

N=1046 Q25. Would you say your total annual household income is:					Total		
_					\$100,000 - \$149,		
-	Under 25,000	\$25,000 - \$49,999	\$50,000 - \$74,999	\$75,000 - \$99,999	999	\$150,000 or more	
Q3m. More activities for teenagers							
Strongly agree	30.4%	23.8%	20.6%	18.4%	16.9%	13.7%	19.9%
Agree	32.9%	38.4%	36.7%	41.6%	39.1%	38.9%	38.3%
Neutral	32.9%	33.7%	36.1%	34.7%	37.7%	41.2%	36.3%
Disagree	2.5%	2.9%	3.9%	3.7%	4.8%	4.6%	3.8%
Strongly disagree	1.3%	1.2%	2.8%	1.6%	1.4%	1.5%	1.7%
Q3n. More activities for seniors							
Strongly agree	26.3%	13.4%	16.8%	14.3%	11.7%	6.1%	14.2%
Agree	36.3%	43.6%	35.2%	36.0%	36.6%	39.7%	37.7%
Neutral	36.3%	41.3%	40.2%	41.8%	44.9%	48.1%	42.4%
Disagree	1.3%	1.2%	5.6%	6.3%	5.4%	5.3%	4.4%
Strongly disagree	0.0%	0.6%	2.2%	1.6%	1.5%	0.8%	1.4%

Q3. Community Vision. Several statements about the future of Lawrence and the Unincorporated Area of Douglas County are listed below. Using a scale from "1" to "5", where "1" means "Strongly AGREE" and "5" means "Strongly DISAGREE", please indicate your level of agreement with the following:(Without "Don't Know")

N=1046	Q25. Would you say your total annual household income is:							
_					\$100,000 - \$149,			
_	Under 25,000	\$25,000 - \$49,999	\$50,000 - \$74,999	\$75,000 - \$99,999	999	\$150,000 or more		
Q3o. Improved access to local foods								
Strongly agree	47.5%	24.6%	24.0%	20.6%	19.8%	18.3%	23.6%	
Agree	27.5%	42.1%	41.9%	38.1%	34.3%	35.1%	37.4%	
Neutral	23.8%	30.4%	29.6%	32.3%	35.3%	35.9%	32.0%	
Disagree	1.3%	2.3%	2.2%	4.2%	8.7%	8.4%	4.8%	
Strongly disagree	0.0%	0.6%	2.2%	4.8%	1.9%	2.3%	2.2%	
Q3p. Better management of growth								
Strongly agree	33.8%	33.7%	35.8%	34.4%	40.8%	36.9%	36.7%	
Agree	37.5%	40.7%	34.6%	38.6%	33.0%	28.5%	34.9%	
Neutral	27.5%	20.3%	24.0%	21.2%	20.4%	24.6%	22.5%	
Disagree	0.0%	3.5%	4.5%	3.7%	4.9%	8.5%	4.4%	
Strongly disagree	1.3%	1.7%	1.1%	2.1%	1.0%	1.5%	1.6%	

Q3. Community Vision. Several statements about the future of Lawrence and the Unincorporated Area of Douglas County are listed below. Using a scale from "1" to "5", where "1" means "Strongly AGREE" and "5" means "Strongly DISAGREE", please indicate your level of agreement with the following:(Without "Don't Know")

N=1046	Q25. Would you say your total annual household income is:					Total	
_					\$100,000 - \$149,		
_	Under 25,000	\$25,000 - \$49,999	\$50,000 - \$74,999	\$75,000 - \$99,999	999	\$150,000 or more	
Q3q. Maintaining the rural character	of the County						
Strongly agree	26.3%	30.2%	22.8%	15.8%	20.8%	18.3%	22.5%
Agree	31.3%	36.0%	36.7%	40.5%	34.8%	29.8%	35.2%
Neutral	36.3%	29.1%	30.6%	34.2%	32.4%	32.8%	32.1%
Disagree	5.0%	4.1%	7.8%	7.4%	9.7%	16.0%	8.2%
Strongly disagree	1.3%	0.6%	2.2%	2.1%	2.4%	3.1%	2.0%
Q3r. New or expanded conference sp	<u>pace</u>						
Strongly agree	10.0%	2.4%	3.9%	7.4%	3.9%	7.7%	5.2%
Agree	18.8%	14.7%	14.4%	20.1%	24.9%	23.8%	19.4%
Neutral	45.0%	51.2%	55.6%	49.7%	42.4%	43.8%	49.0%
Disagree	18.8%	22.9%	19.4%	15.9%	22.4%	19.2%	19.4%
Strongly disagree	7.5%	8.8%	6.7%	6.9%	6.3%	5.4%	7.0%

Q3. Community Vision. Several statements about the future of Lawrence and the Unincorporated Area of Douglas County are listed below. Using a scale from "1" to "5", where "1" means "Strongly AGREE" and "5" means "Strongly DISAGREE", please indicate your level of agreement with the following:(Without "Don't Know")

N=1046	Q25. Would you say your total annual household income is:					Total	
_					\$100,000 - \$149,		_
_	Under 25,000	\$25,000 - \$49,999	\$50,000 - \$74,999	\$75,000 - \$99,999	999	\$150,000 or more	
Q3s. Multi-use neighborhoods							
Strongly agree	16.5%	8.3%	6.7%	7.0%	9.3%	3.8%	7.6%
Agree	27.8%	29.6%	33.3%	32.8%	30.2%	26.2%	30.3%
Neutral	46.8%	49.1%	43.3%	47.8%	43.9%	51.5%	47.4%
Disagree	8.9%	10.1%	12.2%	8.1%	12.2%	15.4%	11.3%
Strongly disagree	0.0%	3.0%	4.4%	4.3%	4.4%	3.1%	3.4%
Q3t. Riverfront development with a	mix of uses, public	c-access and activiti	<u>es</u>				
Strongly agree	25.0%	21.6%	18.0%	21.8%	21.7%	22.3%	20.7%
Agree	36.3%	31.6%	43.8%	36.7%	47.8%	41.5%	39.7%
Neutral	36.3%	35.7%	30.9%	32.4%	24.2%	28.5%	31.2%
Disagree	2.5%	7.6%	5.6%	5.3%	2.9%	6.2%	5.4%
Strongly disagree	0.0%	3.5%	1.7%	3.7%	3.4%	1.5%	2.9%

Q3. Community Vision. Several statements about the future of Lawrence and the Unincorporated Area of Douglas County are listed below. Using a scale from "1" to "5", where "1" means "Strongly AGREE" and "5" means "Strongly DISAGREE", please indicate your level of agreement with the following:(Without "Don't Know")

N=1046	Q25. Would you say your total annual household income is:					Total	
					\$100,000 - \$149,		
-	Under 25,000	\$25,000 - \$49,999	\$50,000 - \$74,999	\$75,000 - \$99,999	999	\$150,000 or more	
Q3u. More arts and cultural opportun	<u>nities</u>						
Strongly agree	22.5%	15.1%	13.9%	18.0%	14.6%	18.5%	16.2%
Agree	37.5%	34.9%	41.1%	33.3%	40.0%	40.8%	37.7%
Neutral	32.5%	36.0%	34.4%	34.4%	33.7%	31.5%	33.9%
Disagree	7.5%	9.9%	6.7%	9.5%	8.8%	4.6%	8.4%
Strongly disagree	0.0%	4.1%	3.9%	4.8%	2.9%	4.6%	3.8%
Q3v. Development of the communic	ations network (fi	<u>ber)</u>					
Strongly agree	31.6%	30.0%	26.8%	30.0%	38.7%	37.7%	32.9%
Agree	29.1%	26.5%	39.1%	35.3%	31.4%	38.5%	32.2%
Neutral	34.2%	38.8%	29.1%	27.9%	24.5%	18.5%	29.2%
Disagree	3.8%	3.5%	3.9%	4.2%	4.4%	4.6%	4.1%
Strongly disagree	1.3%	1.2%	1.1%	2.6%	1.0%	0.8%	1.6%

Q3. Community Vision. Several statements about the future of Lawrence and the Unincorporated Area of Douglas County are listed below. Using a scale from "1" to "5", where "1" means "Strongly AGREE" and "5" means "Strongly DISAGREE", please indicate your level of agreement with the following:(Without "Don't Know")

N=1046	Q25. Would you say your total annual household income is:							
_					\$100,000 - \$149,			
_	Under 25,000	\$25,000 - \$49,999	\$50,000 - \$74,999	\$75,000 - \$99,999	999	\$150,000 or more		
Q3w. Stronger retirement community	<u>/</u>							
Strongly agree	20.0%	15.3%	18.0%	13.8%	12.1%	6.1%	14.5%	
Agree	27.5%	37.6%	28.7%	32.4%	33.5%	36.6%	33.2%	
Neutral	48.8%	43.5%	45.5%	45.7%	47.6%	48.1%	45.4%	
Disagree	2.5%	3.5%	4.5%	5.9%	4.9%	8.4%	5.3%	
Strong disagree	1.3%	0.0%	3.4%	2.1%	1.9%	0.8%	1.7%	
Q3x. Other								
Strongly agree	64.3%	73.3%	81.3%	65.4%	73.7%	90.0%	72.9%	
Agree	0.0%	6.7%	12.5%	11.5%	10.5%	0.0%	7.5%	
Neutral	28.6%	13.3%	6.3%	7.7%	15.8%	10.0%	13.1%	
Disagree	0.0%	0.0%	0.0%	3.8%	0.0%	0.0%	0.9%	
Strongly disagree	7.1%	6.7%	0.0%	11.5%	0.0%	0.0%	5.6%	

Q4. Which FOUR of the statements from the list in Question #3 do you feel best represent YOUR VISION for the FUTURE of the City of Lawrence and the Unincorporated Area of Douglas County?

N=1046		Q25. Would you say your total annual household income is:						
		*** • • • • • • • • • • • • • • • • • •			\$100,000 - \$149,	****		
	Under 25,000	\$25,000 - \$49,999	\$50,000 - \$74,999	\$75,000 - \$99,999	999	\$150,000 or more		
Q4. Best Represent								
A stronger community identity	2.4%	3.5%	2.8%	4.1%	2.4%	3.8%	3.5%	
More attractive City entrances	0.0%	0.6%	1.1%	3.1%	0.5%	2.3%	1.2%	
More parks and open space	1.2%	4.1%	1.7%	3.1%	1.9%	1.5%	2.7%	
More sidewalks, walking paths, and trails	6.0%	4.1%	2.8%	1.6%	5.8%	6.1%	4.3%	
More bicycle paths and routes	2.4%	1.7%	0.0%	2.1%	1.9%	0.8%	1.3%	
More restaurants, entertainment and cultural activities downtown	4.8%	0.6%	2.2%	0.5%	3.4%	7.6%	2.8%	
More housing in and around downtown	0.0%	0.0%	2.2%	1.6%	3.9%	0.0%	1.5%	
More affordable housing within the City	14.3%	14.0%	13.3%	7.8%	6.3%	6.1%	9.6%	
More employment opportunities	20.2%	25.0%	25.0%	33.7%	30.4%	38.2%	28.2%	

N=1046		Q25. Wou	ld you say your total				Total
	YY 1 25 000	Φ 27 000 Φ 40 000	Φ.50,000 Φ.7.4,000		\$100,000 - \$149,	#1.50.000	
	Under 25,000	\$25,000 - \$49,999	\$50,000 - \$74,999	\$75,000 - \$99,999	999	\$150,000 or more	
Q4. Best Represent (Cont.)							
Better protection of natural resources	6.0%	5.8%	6.1%	5.2%	3.4%	0.8%	4.6%
Expanded public transportation	0.0%	1.7%	5.6%	2.1%	0.0%	0.8%	1.8%
More recreational opportunities around Clinton Lake	1.2%	1.7%	0.6%	1.0%	1.4%	2.3%	1.3%
More activities for teenagers	2.4%	2.9%	2.8%	1.0%	2.4%	1.5%	2.1%
More activities for seniors	0.0%	0.0%	1.7%	0.0%	0.5%	0.0%	0.4%
Improved access to local foods	3.6%	2.3%	0.6%	2.6%	0.0%	0.0%	1.2%
Better management of growth	1.2%	4.7%	7.8%	9.3%	11.6%	6.9%	7.8%
Maintaining the rural character of the County	3.6%	3.5%	5.6%	2.1%	3.4%	3.1%	3.8%
New or expanded conference space	0.0%	0.0%	0.0%	0.5%	0.0%	0.0%	0.1%

N=1046		Q25. Wou	ld you say your tota	l annual household i	ncome is:		Total
					\$100,000 - \$149,	_	·
	Under 25,000	\$25,000 - \$49,999	\$50,000 - \$74,999	\$75,000 - \$99,999	999	\$150,000 or more	
Q4. Best Represent (Cont.)							
Multi-use neighborhoods	2.4%	1.2%	0.0%	0.5%	0.5%	0.8%	0.8%
Riverfront development with a mix of uses, public-access and activities	0.0%	2.3%	1.7%	3.1%	0.5%	0.0%	1.3%
More arts and cultural opportunities	1.2%	0.6%	1.1%	2.6%	1.0%	1.5%	1.2%
Development of the communications network (fiber)	2.4%	6.4%	3.3%	2.6%	6.3%	8.4%	4.9%
Stronger retirement community	1.2%	2.9%	1.1%	0.5%	1.9%	0.8%	1.6%
Other	11.9%	3.5%	4.4%	2.6%	4.8%	3.1%	4.6%
No response	11.9%	7.0%	6.7%	6.7%	5.8%	3.8%	7.2%

N=1046		Q25. Woul	ld you say your total				Total
					\$100,000 - \$149,		
	Under 25,000	\$25,000 - \$49,999	\$50,000 - \$74,999	\$75,000 - \$99,999	999	\$150,000 or more	
Q4, 2nd Best Represent							
A stronger community identity	1.2%	0.6%	1.1%	2.6%	3.9%	2.3%	1.9%
More attractive City entrances	2.4%	1.7%	0.6%	1.6%	2.4%	0.8%	1.4%
More parks and open space	1.2%	3.5%	2.2%	3.1%	1.9%	5.3%	3.1%
More sidewalks, walking paths, and trails	4.8%	8.1%	3.3%	6.7%	4.3%	6.1%	5.4%
More bicycle paths and routes	4.8%	7.6%	1.7%	2.6%	6.8%	6.1%	5.0%
More restaurants, entertainment and cultural activities downtown	2.4%	0.6%	2.8%	2.6%	3.4%	3.8%	2.5%
More housing in and around downtown	2.4%	1.2%	0.6%	2.1%	2.4%	3.8%	1.9%
More affordable housing within the City	11.9%	12.2%	13.3%	15.0%	5.3%	4.6%	10.0%
More employment opportunities	13.1%	16.3%	16.7%	8.8%	12.1%	10.7%	13.2%

N=1046		Q25. Would	you say your total	annual household in			Total
	H. 1 25 000	#25 000 #40 000 #	250,000 \$74,000 B		\$100,000 - \$149,	¢150,000	
	Under 25,000	\$25,000 - \$49,999 \$	50,000 - \$74,999 3	5/5,000 - \$99,999	999	\$150,000 or more	
Q4, 2nd Best Represent (Cont.)							
Better protection of natural resources	4.8%	7.0%	6.7%	5.7%	6.8%	6.9%	6.3%
Expanded public transportation	11.9%	2.3%	5.0%	4.1%	3.4%	2.3%	4.3%
More recreational opportunities around Clinton Lake	1.2%	1.7%	3.9%	3.1%	4.8%	4.6%	3.2%
More activities for teenagers	2.4%	5.2%	3.3%	3.6%	5.8%	2.3%	4.1%
More activities for seniors	1.2%	2.9%	2.2%	1.6%	1.4%	1.5%	1.8%
Improved access to local foods	4.8%	2.3%	3.3%	3.1%	2.9%	0.8%	2.7%
Better management of growth	1.2%	5.2%	10.6%	9.3%	8.2%	12.2%	8.0%
Maintaining the rural character of the County	4.8%	3.5%	4.4%	2.1%	3.9%	6.1%	4.1%
New or expanded conference space	0.0%	0.6%	0.0%	1.6%	0.5%	3.1%	1.0%

N=1046		Q25. Wou	ld you say your tota	ıl annual household i	ncome is:		Total
	Under 25,000	\$25,000 - \$49,999	\$50,000 - \$74,999	\$75,000 - \$99,999	\$100,000 - \$149, 999	\$150,000 or more	
Q4, 2nd Best Represent (Cont.)							
Multi-use neighborhoods	1.2%	0.0%	1.1%	0.5%	0.5%	1.5%	0.7%
Riverfront development with a mix of uses, public-access and activities	6.0%	2.9%	1.1%	3.1%	4.3%	6.9%	3.7%
More arts and cultural opportunities	0.0%	0.6%	1.1%	1.6%	1.0%	1.5%	1.1%
Development of the communications network (fiber)	1.2%	4.7%	4.4%	5.2%	5.3%	2.3%	4.1%
Stronger retirement community	1.2%	0.6%	2.8%	1.6%	1.9%	0.0%	1.8%
Other	1.2%	0.6%	0.0%	1.0%	0.5%	0.8%	0.6%
No response	13.1%	8.1%	7.8%	7.8%	6.3%	3.8%	8.1%

N=1046		Q25. Wou	ld you say your tota	l annual household i			Total
	H. 1 25 000	#25 000 #40 000	¢50,000 ¢74,000		\$100,000 - \$149,	¢150,000	
	Under 25,000	\$25,000 - \$49,999	\$50,000 - \$74,999	\$75,000 - \$99,999	999	\$150,000 or more	
Q4. 3rd Best Represent							
A stronger community identity	2.4%	0.0%	2.8%	1.6%	0.5%	3.8%	1.7%
More attractive City entrances	7.1%	0.6%	1.7%	2.1%	3.4%	3.1%	2.6%
More parks and open space	0.0%	4.1%	1.7%	2.1%	5.8%	2.3%	2.9%
More sidewalks, walking paths, and trails	7.1%	5.2%	9.4%	5.7%	5.3%	5.3%	6.4%
More bicycle paths and routes	3.6%	4.1%	5.0%	3.6%	3.4%	3.8%	3.6%
More restaurants, entertainment and cultural activities downtown	3.6%	4.7%	2.8%	1.0%	2.9%	2.3%	2.7%
More housing in and around downtown	0.0%	1.7%	1.7%	3.1%	1.0%	2.3%	1.7%
More affordable housing within the City	2.4%	5.8%	3.3%	3.6%	6.3%	1.5%	4.3%
More employment opportunities	7.1%	6.4%	8.9%	13.0%	6.8%	7.6%	8.6%

N=1046		Q25. Wou	ld you say your total				Total
	11 1 27 000	Φ 2 5 000 Φ40 000	Φ50 000 Φ74 000		\$100,000 - \$149,	Ф170 000	
	Under 25,000	\$25,000 - \$49,999	\$50,000 - \$74,999	\$ /5,000 - \$99,999	999	\$150,000 or more	
Q4. 3rd Best Represent (Cont.)							
Better protection of natural resources	4.8%	8.1%	6.1%	4.7%	4.8%	4.6%	5.7%
Expanded public transportation	6.0%	6.4%	3.3%	3.1%	2.9%	6.9%	4.4%
More recreational opportunities around Clinton Lake	3.6%	1.2%	1.1%	2.1%	4.3%	3.1%	2.7%
More activities for teenagers	9.5%	5.2%	3.9%	3.6%	2.4%	6.9%	4.5%
More activities for seniors	2.4%	4.1%	2.2%	3.1%	2.4%	0.8%	2.9%
Improved access to local foods	8.3%	2.3%	3.3%	3.1%	3.4%	2.3%	3.3%
Better management of growth	3.6%	9.3%	10.6%	4.7%	9.7%	9.9%	7.9%
Maintaining the rural character of the County	0.0%	5.2%	4.4%	4.7%	1.9%	3.1%	3.3%
New or expanded conference space	0.0%	1.2%	1.1%	1.0%	1.9%	1.5%	1.1%

N=1046		Q25. Wou	ld you say your tota	ıl annual household i	ncome is:		Total
	Under 25,000	\$25,000 - \$49,999	\$50,000 - \$74,999	\$75,000 - \$99,999	\$100,000 - \$149, 999	\$150,000 or more	
Q4. 3rd Best Represent (Cont.)							
Multi-use neighborhoods	3.6%	1.2%	3.9%	1.6%	3.9%	0.0%	2.2%
Riverfront development with a mix of uses, public-access and activities	6.0%	2.3%	3.3%	4.1%	5.3%	9.9%	4.6%
More arts and cultural opportunities	1.2%	2.3%	1.1%	5.2%	2.9%	4.6%	2.9%
Development of the communications network (fiber)	3.6%	4.7%	5.6%	7.8%	8.7%	6.9%	6.6%
Stronger retirement community	1.2%	2.3%	2.2%	4.1%	1.0%	0.8%	2.2%
Other	0.0%	0.6%	0.6%	1.0%	1.0%	0.8%	0.7%
No response	13.1%	11.0%	10.0%	10.4%	8.2%	6.1%	10.4%

N=1046		Q25. Wou	ld you say your tota	l annual household i			Total
	YY 1 25 000	427 000 44 0 000	450.000 451.000		\$100,000 - \$149,	44.70.000	
	Under 25,000	\$25,000 - \$49,999	\$50,000 - \$74,999	\$75,000 - \$99,999	999	\$150,000 or more	
Q4. 4th Best Represent							
A stronger community identity	2.4%	2.3%	1.1%	1.6%	1.4%	0.8%	1.5%
More attractive City entrances	2.4%	0.6%	1.7%	4.1%	2.9%	6.1%	2.8%
More parks and open space	1.2%	2.3%	1.7%	1.6%	6.8%	2.3%	2.9%
More sidewalks, walking paths, and trails	3.6%	2.9%	5.6%	4.1%	4.8%	4.6%	4.7%
More bicycle paths and routes	3.6%	4.1%	7.8%	5.7%	3.4%	3.1%	4.5%
More restaurants, entertainment and cultural activities downtown	1.2%	0.6%	0.6%	3.6%	2.9%	5.3%	2.4%
More housing in and around downtown	0.0%	2.3%	0.0%	2.1%	1.0%	1.5%	1.2%
More affordable housing within the City	10.7%	6.4%	6.7%	7.3%	2.9%	3.8%	5.7%
More employment opportunities	1.2%	6.4%	4.4%	3.6%	6.3%	3.1%	4.5%

N=1046		Q25. Woul	d you say your total				Total
	H. 1 25 000	¢25,000 ¢40,000	Φ50,000 Φ74,000 B		\$100,000 - \$149,	¢150,000	
	Under 25,000	\$25,000 - \$49,999	\$50,000 - \$74,999	\$75,000 - \$99,999	999	\$150,000 or more	
Q4. 4th Best Represent (Cont.)							
Better protection of natural resources	9.5%	5.2%	5.6%	4.1%	7.2%	3.8%	5.7%
Expanded public transportation	4.8%	6.4%	4.4%	1.6%	3.9%	0.8%	3.6%
More recreational opportunities around Clinton Lake	1.2%	2.3%	3.3%	1.6%	2.9%	3.1%	2.6%
More activities for teenagers	7.1%	2.9%	4.4%	5.7%	1.9%	3.8%	4.2%
More activities for seniors	2.4%	0.6%	1.1%	4.1%	1.4%	0.8%	1.9%
Improved access to local foods	3.6%	5.2%	5.0%	2.6%	2.9%	6.9%	4.0%
Better management of growth	4.8%	8.1%	5.0%	7.3%	5.3%	6.1%	6.4%
Maintaining the rural character of the County	3.6%	6.4%	3.9%	3.6%	3.4%	0.8%	3.7%
New or expanded conference space	2.4%	0.6%	1.7%	1.6%	2.4%	3.8%	1.9%

N=1046		Q25. Would yo	u say your total	annual household in	ncome is:		Total
	Under 25,000	\$25,000 - \$49,999 \$50,	000 - \$74,999 \$		\$100,000 - \$149, 999	\$150,000 or more	
Q4. 4th Best Represent (Cont.)							
Multi-use neighborhoods	1.2%	1.7%	1.1%	0.5%	1.9%	2.3%	1.3%
Riverfront development with a mix of uses, public-access and activities	6.0%	5.8%	7.2%	6.7%	9.7%	6.1%	6.8%
More arts and cultural opportunities	2.4%	2.3%	4.4%	2.6%	3.4%	7.6%	3.5%
Development of the communications network (fiber)	3.6%	5.8%	6.7%	3.1%	4.3%	9.9%	5.4%
Stronger retirement community	3.6%	4.1%	2.8%	3.6%	3.4%	2.3%	3.2%
Other	0.0%	1.2%	0.6%	1.6%	0.5%	2.3%	1.1%
No response	17.9%	13.4%	13.3%	16.1%	13.0%	9.2%	14.4%

N=1046		Q25. Wou	ld you say your total				Total
					\$100,000 - \$149,		
	Under 25,000	\$25,000 - \$49,999	\$50,000 - \$74,999	\$75,000 - \$99,999	999	\$150,000 or more	
Q4. Best Represent							
A stronger community identity	8.3%	6.4%	7.8%	9.8%	8.2%	10.7%	8.7%
More attractive City entrances	11.9%	3.5%	5.0%	10.9%	9.2%	12.2%	8.0%
More parks and open space	3.6%	14.0%	7.2%	9.8%	16.4%	11.5%	11.5%
More sidewalks, walking paths, and trails	21.4%	20.3%	21.1%	18.1%	20.3%	22.1%	20.7%
More bicycle paths and routes	14.3%	17.4%	14.4%	14.0%	15.5%	13.7%	14.4%
More restaurants, entertainment and cultural activities downtown	11.9%	6.4%	8.3%	7.8%	12.6%	19.1%	10.3%
More housing in and around downtown	2.4%	5.2%	4.4%	8.8%	8.2%	7.6%	6.4%
More affordable housing within the City	39.3%	38.4%	36.7%	33.7%	20.8%	16.0%	29.6%
More employment opportunities	41.7%	54.1%	55.0%	59.1%	55.6%	59.5%	54.5%

N=1046		Q25. Wou	ld you say your tota	l annual household i			Total
					\$100,000 - \$149,		
	Under 25,000	\$25,000 - \$49,999	\$50,000 - \$74,999	\$75,000 - \$99,999	999	\$150,000 or more	
Q4. Best Represent (Cont.)							
Better protection of natural resources	25.0%	26.2%	24.4%	19.7%	22.2%	16.0%	22.4%
Expanded public transportation	22.6%	16.9%	18.3%	10.9%	10.1%	10.7%	14.1%
More recreational opportunities around Clinton Lake	7.1%	7.0%	8.9%	7.8%	13.5%	13.0%	9.8%
More activities for teenagers	21.4%	16.3%	14.4%	14.0%	12.6%	14.5%	14.9%
More activities for seniors	6.0%	7.6%	7.2%	8.8%	5.8%	3.1%	7.0%
Improved access to local foods	20.2%	12.2%	12.2%	11.4%	9.2%	9.9%	11.3%
Better management of growth	10.7%	27.3%	33.9%	30.6%	34.8%	35.1%	30.2%
Maintaining the rural character of the County	11.9%	18.6%	18.3%	12.4%	12.6%	13.0%	15.0%
New or expanded conference space	2.4%	2.3%	2.8%	4.7%	4.8%	8.4%	4.1%

N=1046		Q25. Would	25. Would you say your total annual household income is:					
	Under 25,000	\$25,000 - \$49,999 \$	650,000 - \$74,999	\$75,000 - \$99,999	\$100,000 - \$149, 999	\$150,000 or more		
Q4. Best Represent (Cont.)								
Multi-use neighborhoods	8.3%	4.1%	6.1%	3.1%	6.8%	4.6%	5.0%	
Riverfront development with a mix of uses, public-access and activities	17.9%	13.4%	13.3%	17.1%	19.8%	22.9%	16.4%	
More arts and cultural opportunities	4.8%	5.8%	7.8%	11.9%	8.2%	15.3%	8.8%	
Development of the communications network (fiber)	10.7%	21.5%	20.0%	18.7%	24.6%	27.5%	20.9%	
Stronger retirement community	7.1%	9.9%	8.9%	9.8%	8.2%	3.8%	8.8%	
Other	13.1%	5.8%	5.6%	6.2%	6.8%	6.9%	6.9%	
No response	11.9%	7.0%	6.7%	6.7%	5.8%	3.8%	7.2%	

Q5. Using a scale of "5 to "1" where "5" is a Major Strength and "1" is a Major Weakness, please rate each of the following aspects of life in the City of Lawrence and Unincorporated Areas of Douglas County. (Without "Don't Know")

N=1046		Q25. Would you sa	y your total annual	household inc	come is:		Total
_					100,000 - \$149,		
-	Under 25,000	\$25,000 - \$49,999 \$50,000	- \$74,999 \$75,000	- \$99,999	999	\$150,000 or more	
Q5a. Availability of arts, music and	cultural amenities						
Major strength	29.3%	27.8%	32.4%	37.7%	35.6%	45.3%	35.0%
Strength	40.2%	51.5%	44.9%	49.2%	49.8%	38.3%	45.9%
Neutral	25.6%	19.5%	19.9%	10.5%	12.7%	14.8%	16.8%
Weakness	4.9%	0.6%	2.3%	2.6%	2.0%	1.6%	2.1%
Major weakness	0.0%	0.6%	0.6%	0.0%	0.0%	0.0%	0.2%
Q5b. Availability of retail choices							
Major strength	10.8%	8.4%	7.3%	4.2%	4.4%	4.6%	6.5%
Strength	37.3%	36.5%	43.8%	37.4%	41.9%	35.4%	38.8%
Neutral	31.3%	31.7%	29.2%	26.8%	33.0%	23.8%	29.5%
Weakness	13.3%	21.6%	15.7%	26.8%	16.3%	30.0%	20.7%
Major weakness	7.2%	1.8%	3.9%	4.7%	4.4%	6.2%	4.5%

Q5. Using a scale of "5 to "1" where "5" is a Major Strength and "1" is a Major Weakness, please rate each of the following aspects of life in the City of Lawrence and Unincorporated Areas of Douglas County. (Without "Don't Know")

N=1046		Q25. Would you say your total annual household income is:						
					\$100,000 - \$149,			
-	Under 25,000	\$25,000 - \$49,999	\$50,000 - \$74,999	\$75,000 - \$99,999	999	\$150,000 or more		
Q5c. Existing sidewalk network								
Major strength	6.0%	4.1%	4.0%	3.7%	3.4%	4.6%	3.9%	
Strength	34.9%	24.9%	31.6%	28.6%	40.0%	31.5%	31.4%	
Neutral	30.1%	49.7%	43.5%	46.6%	32.2%	41.5%	42.4%	
Weakness	24.1%	20.1%	19.8%	17.5%	20.0%	20.8%	19.5%	
Major weakness	4.8%	1.2%	1.1%	3.7%	4.4%	1.5%	2.9%	
Q5d. Protection of natural resources	1							
Major strength	6.0%	4.8%	3.4%	3.8%	2.4%	2.3%	3.5%	
Strength	18.1%	22.8%	27.7%	24.2%	28.8%	32.3%	26.0%	
Neutral	53.0%	55.1%	52.5%	54.3%	57.1%	52.3%	54.1%	
Weakness	16.9%	14.4%	15.8%	16.7%	9.8%	11.5%	14.4%	
Major weakness	6.0%	3.0%	0.6%	1.1%	2.0%	1.5%	2.1%	

Q5. Using a scale of "5 to "1" where "5" is a Major Strength and "1" is a Major Weakness, please rate each of the following aspects of life in the City of Lawrence and Unincorporated Areas of Douglas County. (Without "Don't Know")

N=1046	Q25. Would you say your total annual household income is:						
					\$100,000 - \$149,		
	Under 25,000	\$25,000 - \$49,999	\$50,000 - \$74,999	\$75,000 - \$99,999	999	\$150,000 or more	
Q5e. Public transportation							
Major strength	14.5%	7.1%	2.8%	3.1%	4.4%	2.3%	4.9%
Strength	30.1%	39.1%	32.8%	39.8%	29.9%	26.2%	33.0%
Neutral	31.3%	37.3%	44.1%	39.8%	49.5%	54.6%	44.0%
Weakness	15.7%	14.2%	16.9%	15.7%	15.2%	15.4%	15.5%
Major weakness	8.4%	2.4%	3.4%	1.6%	1.0%	1.5%	2.7%
Q5f. Character of neighborhoods							
Major strength	13.3%	7.7%	9.0%	9.0%	8.3%	10.9%	9.2%
Strength	41.0%	47.9%	39.5%	50.8%	49.5%	43.0%	45.1%
Neutral	32.5%	33.7%	40.1%	29.1%	30.4%	33.6%	34.4%
Weakness	12.0%	10.1%	10.2%	11.1%	10.3%	12.5%	10.5%
Major weakness	1.2%	0.6%	1.1%	0.0%	1.5%	0.0%	0.8%

Q5. Using a scale of "5 to "1" where "5" is a Major Strength and "1" is a Major Weakness, please rate each of the following aspects of life in the City of Lawrence and Unincorporated Areas of Douglas County. (Without "Don't Know")

N=1046		Q25. Would you sa	y your total	annual household in	ncome is:		Total
					\$100,000 - \$149,		
-	Under 25,000	\$25,000 - \$49,999 \$50,000	- \$74,999 \$	675,000 - \$99,999	999	\$150,000 or more	
Q5g. Availability of housing choices	<u>i</u>						
Major strength	7.2%	3.0%	6.2%	3.7%	3.9%	3.1%	4.7%
Strength	19.3%	22.0%	18.0%	31.9%	31.2%	30.2%	26.2%
Neutral	36.1%	38.7%	43.8%	37.8%	39.5%	47.3%	40.4%
Weakness	25.3%	31.5%	27.5%	23.4%	22.4%	15.5%	24.1%
Major weakness	12.0%	4.8%	4.5%	3.2%	2.9%	3.9%	4.6%
Q5h. Availability of parks and open	space						
Major strength	16.9%	11.3%	11.9%	15.2%	16.7%	12.3%	13.5%
Strength	44.6%	60.7%	55.7%	59.2%	54.9%	55.4%	55.8%
Neutral	21.7%	21.4%	26.1%	19.4%	24.0%	26.9%	23.8%
Weakness	16.9%	5.4%	5.1%	5.2%	4.4%	4.6%	6.2%
Major weakness	0.0%	1.2%	1.1%	1.0%	0.0%	0.8%	0.7%

Q5. Using a scale of "5 to "1" where "5" is a Major Strength and "1" is a Major Weakness, please rate each of the following aspects of life in the City of Lawrence and Unincorporated Areas of Douglas County. (Without "Don't Know")

N=1046		Q25. Wou	ld you say your total	l annual household i	ncome is:		Total
					\$100,000 - \$149,		
	Under 25,000	\$25,000 - \$49,999	\$50,000 - \$74,999	\$75,000 - \$99,999	999	\$150,000 or more	
Q5i. Employment opportunities							
Major strength	8.4%	4.1%	2.8%	2.6%	2.4%	3.8%	4.0%
Strength	8.4%	7.7%	11.8%	8.9%	9.3%	10.0%	9.5%
Neutral	39.8%	34.9%	39.9%	36.1%	35.1%	33.8%	35.9%
Weakness	26.5%	33.7%	30.9%	33.0%	35.1%	34.6%	33.0%
Major weakness	16.9%	19.5%	14.6%	19.4%	18.0%	17.7%	17.6%
Q5j. Historic buildings and areas							
Major strength	14.5%	9.5%	14.1%	18.8%	13.7%	16.9%	14.5%
Strength	54.2%	55.0%	48.6%	44.0%	52.9%	50.0%	50.3%
Neutral	22.9%	33.7%	31.6%	30.4%	31.4%	30.8%	30.9%
Weakness	6.0%	1.8%	5.6%	6.3%	2.0%	2.3%	4.0%
Major weakness	2.4%	0.0%	0.0%	0.5%	0.0%	0.0%	0.3%

Q5. Using a scale of "5 to "1" where "5" is a Major Strength and "1" is a Major Weakness, please rate each of the following aspects of life in the City of Lawrence and Unincorporated Areas of Douglas County. (Without "Don't Know")

N=1046	Q25. Would you say your total annual household income is:						
					\$100,000 - \$149,		
	Under 25,000	\$25,000 - \$49,999	\$50,000 - \$74,999	\$75,000 - \$99,999	999	\$150,000 or more	
Q5k. Rate of growth							
Major strength	4.8%	3.0%	2.2%	3.2%	2.9%	1.6%	3.3%
Strength	21.7%	17.6%	24.2%	21.1%	25.9%	22.5%	22.4%
Neutral	54.2%	60.6%	55.1%	46.3%	45.4%	42.6%	50.4%
Weakness	14.5%	16.4%	12.4%	25.3%	19.0%	23.3%	18.4%
Major weakness	4.8%	2.4%	6.2%	4.2%	6.8%	10.1%	5.5%
Q51. Unique local identity							
Major strength	33.7%	26.6%	32.6%	36.8%	36.1%	40.3%	33.5%
Strength	34.9%	41.4%	44.9%	38.9%	40.5%	42.6%	41.4%
Neutral	28.9%	27.8%	20.2%	20.5%	20.0%	14.7%	22.0%
Weakness	2.4%	4.1%	2.2%	3.2%	3.4%	1.6%	2.9%
Major weakness	0.0%	0.0%	0.0%	0.5%	0.0%	0.8%	0.2%

Q5. Using a scale of "5 to "1" where "5" is a Major Strength and "1" is a Major Weakness, please rate each of the following aspects of life in the City of Lawrence and Unincorporated Areas of Douglas County. (Without "Don't Know")

N=1046		Total					
		*** • • • • • • • • • • • • • • • • • •			\$100,000 - \$149,	4.70.000	
	Under 25,000	\$25,000 - \$49,999	\$50,000 - \$74,999	\$75,000 - \$99,999	999	\$150,000 or more	
Q5m. Opportunities for community	involvement						
Major strength	18.1%	16.7%	11.2%	21.6%	23.4%	23.8%	19.0%
Strength	36.1%	48.2%	56.7%	45.8%	44.4%	43.8%	46.5%
Neutral	38.6%	26.2%	27.0%	26.3%	26.3%	28.5%	28.0%
Weakness	6.0%	7.1%	4.5%	6.3%	4.9%	3.1%	5.7%
Major weakness	1.2%	1.8%	0.6%	0.0%	1.0%	0.8%	0.8%
Q5n. Attention to environmental iss	sues						
Major strength	 11.3%	9.5%	9.6%	13.2%	9.3%	10.9%	10.5%
Strength	31.3%			35.4%	34.8%		36.4%
_							
Neutral	35.0%	39.9%	28.8%	37.6%	46.1%	44.5%	38.7%
Weakness	15.0%	14.9%	14.1%	12.2%	7.8%	7.8%	11.8%
Major weakness	7.5%	4.8%	1.1%	1.6%	2.0%	0.0%	2.6%

Q5. Using a scale of "5 to "1" where "5" is a Major Strength and "1" is a Major Weakness, please rate each of the following aspects of life in the City of Lawrence and Unincorporated Areas of Douglas County. (Without "Don't Know")

N=1046	Q25. Would you say your total annual household income is:						
					\$100,000 - \$149,		
	Under 25,000	\$25,000 - \$49,999	\$50,000 - \$74,999	\$75,000 - \$99,999	999	\$150,000 or more	
Q5o. Downtown							
Major strength	34.9%	39.1%	51.7%	48.2%	53.4%	53.8%	47.7%
Strength	38.6%	39.1%	35.4%	37.2%	31.4%	36.9%	35.1%
Neutral	18.1%	12.4%	7.9%	11.0%	10.3%	7.7%	11.5%
Weakness	6.0%	7.1%	5.1%	1.6%	4.9%	0.8%	4.5%
Major weakness	2.4%	2.4%	0.0%	2.1%	0.0%	0.8%	1.3%
Q5p. Population growth							
Major strength	7.4%	6.6%	3.4%	3.2%	2.5%	3.9%	4.1%
Strength	17.3%	19.8%	26.6%	20.1%	24.8%	22.7%	22.7%
Neutral	65.4%	59.3%	54.8%	59.8%	56.4%	52.3%	57.1%
Weakness	4.9%	11.4%	9.6%	14.8%	10.9%	18.0%	12.0%
Major weakness	4.9%	3.0%	5.6%	2.1%	5.4%	3.1%	4.0%

Q5. Using a scale of "5 to "1" where "5" is a Major Strength and "1" is a Major Weakness, please rate each of the following aspects of life in the City of Lawrence and Unincorporated Areas of Douglas County. (Without "Don't Know")

N=1046		Q25. Would you say your total annual household income is:						
					\$100,000 - \$149,			
	Under 25,000	\$25,000 - \$49,999	\$50,000 - \$74,999	\$75,000 - \$99,999	999	\$150,000 or more		
Q5q. Presence of family farms								
Major strength	15.7%	8.9%	7.9%	11.6%	12.3%	7.0%	10.5%	
Strength	19.3%	28.4%	39.9%	36.8%	31.9%	37.2%	33.6%	
Neutral	43.4%	40.8%	35.4%	34.2%	42.2%	45.0%	39.5%	
Weakness	15.7%	16.6%	12.9%	13.2%	11.3%	8.5%	12.6%	
Major weakness	6.0%	5.3%	3.9%	4.2%	2.5%	2.3%	3.8%	
Q5r. Quality of life								
Major strength	17.1%	20.1%	29.2%	30.9%	33.0%	35.4%	28.7%	
Strength	48.8%	56.2%	53.9%	57.6%	50.7%	52.3%	53.3%	
Neutral	24.4%	17.8%	13.5%	9.9%	13.3%	11.5%	14.5%	
Weakness	9.8%	3.0%	2.8%	1.6%	2.0%	0.0%	2.7%	
Major weakness	0.0%	3.0%	0.6%	0.0%	1.0%	0.8%	0.9%	

Q5. Using a scale of "5 to "1" where "5" is a Major Strength and "1" is a Major Weakness, please rate each of the following aspects of life in the City of Lawrence and Unincorporated Areas of Douglas County. (Without "Don't Know")

N=1046		Q25. Wot	ıld you say your tota	l annual household	income is:		Total
					\$100,000 - \$149,	_	
	Under 25,000	\$25,000 - \$49,999	\$50,000 - \$74,999	\$75,000 - \$99,999	999	\$150,000 or more	
Q5s. Existing roadway network							
Major strength	7.2%	4.2%	5.1%	7.4%	4.4%	5.4%	5.8%
Strength	26.5%	31.5%	29.8%	21.6%	32.5%	30.8%	29.6%
Neutral	30.1%	36.9%	34.8%	32.1%	27.1%	32.3%	31.6%
Weakness	27.7%	21.4%	19.1%	27.4%	27.1%	23.1%	24.0%
Major weakness	8.4%	6.0%	11.2%	11.6%	8.9%	8.5%	9.0%
Q5t. Other							
Major strength	36.4%	22.2%	15.8%	8.7%	9.1%	9.1%	14.0%
Strength	9.1%	11.1%	0.0%	4.3%	4.5%	9.1%	5.0%
Neutral	27.3%	11.1%	5.3%	4.3%	18.2%	9.1%	11.0%
Weakness	0.0%	11.1%	21.1%	26.1%	9.1%	18.2%	15.0%
Major weakness	27.3%	44.4%	57.9%	56.5%	59.1%	54.5%	55.0%

N=1046		Q25. Wou	ıld you say your tota	l annual household i			Total
					\$100,000 - \$149,		
	Under 25,000	\$25,000 - \$49,999	\$50,000 - \$74,999	\$75,000 - \$99,999	999	\$150,000 or more	
Q6. Most Important							
Availability of arts, music and cultural amenities	10.7%	4.7%	4.4%	8.3%	10.1%	9.2%	7.9%
Availability of retail choices	2.4%	1.2%	2.2%	2.1%	0.5%	0.8%	1.7%
Existing sidewalk network	0.0%	0.6%	0.6%	1.0%	1.4%	0.8%	0.8%
Protection of natural resources	2.4%	5.8%	2.8%	3.1%	3.4%	2.3%	3.3%
Public transportation	9.5%	2.9%	1.1%	1.0%	1.4%	0.8%	2.2%
Character of neighborhoods	1.2%	1.7%	3.3%	1.0%	1.4%	1.5%	1.7%
Availability of housing choices	3.6%	5.8%	4.4%	2.6%	1.0%	3.8%	3.3%
Availability of parks and open space	3.6%	1.2%	3.3%	1.6%	1.9%	2.3%	2.2%
Employment opportunities	10.7%	8.7%	11.1%	15.5%	7.7%	9.2%	10.4%
Historic buildings and areas	1.2%	1.2%	1.1%	2.1%	0.5%	3.1%	1.4%

N=1046		Q25. Would you say your total annual household income is:						
					\$100,000 - \$149,			
	Under 25,000	\$25,000 - \$49,999	\$50,000 - \$74,999	\$75,000 - \$99,999	999	\$150,000 or more		
Q6. Most Important (Cont.)								
Rate of growth	0.0%	2.3%	0.6%	1.0%	1.9%	0.0%	1.1%	
Unique local identity	8.3%	10.5%	10.6%	14.5%	12.6%	15.3%	12.1%	
Opportunities for community involvement	1.2%	2.3%	1.7%	1.6%	1.4%	1.5%	1.5%	
Attention to environmental issues	4.8%	1.7%	1.7%	1.0%	0.0%	2.3%	1.5%	
Downtown	9.5%	12.2%	13.9%	14.0%	20.3%	15.3%	14.2%	
Population growth	0.0%	0.0%	1.1%	0.0%	0.0%	0.0%	0.2%	
Presence of family farms	2.4%	2.3%	1.7%	1.0%	3.9%	0.0%	2.0%	
Quality of life	4.8%	9.9%	13.3%	9.3%	12.1%	14.5%	11.2%	
Existing roadway network	2.4%	4.7%	2.8%	3.6%	6.8%	5.3%	4.4%	
Other	3.6%	1.2%	2.2%	1.6%	3.9%	0.8%	2.0%	
No response	17.9%	19.2%	16.1%	14.0%	7.7%	11.5%	14.5%	

N=1046	Q25. Would you say your total annual household income is:						
					\$100,000 - \$149,		
-	Under 25,000	\$25,000 - \$49,999	\$50,000 - \$74,999	\$75,000 - \$99,999	999	\$150,000 or more	
Q6. 2nd Important							
Availability of arts, music and cultural amenities	1.2%	5.8%	3.3%	9.3%	5.8%	4.6%	5.8%
Availability of retail choices	3.6%	2.3%	1.1%	3.1%	3.4%	2.3%	2.7%
Existing sidewalk network	2.4%	1.2%	2.2%	2.1%	1.9%	0.8%	1.6%
Protection of natural resources	7.1%	2.9%	1.7%	1.6%	1.4%	3.1%	2.4%
Public transportation	4.8%	2.3%	1.1%	1.0%	3.4%	2.3%	2.5%
Character of neighborhoods	4.8%	2.9%	3.9%	4.1%	3.4%	3.1%	3.4%
Availability of housing choices	4.8%	7.0%	3.9%	5.2%	2.9%	0.8%	4.3%
Availability of parks and open space	2.4%	6.4%	2.2%	3.1%	4.3%	3.8%	3.7%
Employment opportunities	13.1%	9.3%	7.8%	10.4%	4.8%	6.1%	8.1%
Historic buildings and areas	6.0%	1.2%	4.4%	2.6%	4.8%	3.1%	3.5%

N=1046		Q25. Wot	ıld you say your tota	l annual household i			Total
					\$100,000 - \$149,		
	Under 25,000	\$25,000 - \$49,999	\$50,000 - \$74,999	\$75,000 - \$99,999	999	\$150,000 or more	
Q6. 2nd Important (Cont.)							
Rate of growth	2.4%	1.2%	1.1%	1.6%	1.4%	1.5%	1.4%
Unique local identity	7.1%	6.4%	8.3%	7.3%	8.7%	9.9%	8.0%
Opportunities for community involvement	2.4%	2.3%	3.9%	2.6%	5.3%	6.1%	3.6%
Attention to environmental issues	2.4%	2.3%	2.8%	1.0%	1.9%	0.0%	1.7%
Downtown	8.3%	11.6%	15.6%	14.0%	15.0%	19.8%	14.4%
Population growth	0.0%	1.2%	0.0%	1.6%	1.4%	0.8%	0.9%
Presence of family farms	3.6%	4.1%	3.3%	1.6%	1.4%	2.3%	2.6%
Quality of life	2.4%	9.3%	11.1%	8.3%	15.0%	13.0%	10.1%
Existing roadway network	0.0%	1.2%	2.2%	3.1%	2.9%	2.3%	2.0%
Other	0.0%	0.0%	0.0%	1.6%	0.5%	0.8%	0.5%
No response	21.4%	19.2%	20.0%	15.0%	10.1%	13.7%	16.5%

N=1046		Q25. Wot	ıld you say your tota	l annual household i			Total
					\$100,000 - \$149,		
	Under 25,000	\$25,000 - \$49,999	\$50,000 - \$74,999	\$75,000 - \$99,999	999	\$150,000 or more	
Q6. 3rd Important							
Availability of arts, music and cultural amenities	7.1%	5.8%	7.8%	7.8%	13.0%	14.5%	9.4%
Availability of retail choices	2.4%	2.3%	5.6%	4.1%	5.3%	3.8%	3.9%
Existing sidewalk network	2.4%	0.6%	1.7%	2.6%	2.4%	0.8%	1.8%
Protection of natural resources	1.2%	2.9%	2.2%	3.1%	1.4%	0.8%	2.1%
Public transportation	4.8%	5.2%	4.4%	2.1%	0.5%	1.5%	2.7%
Character of neighborhoods	3.6%	2.9%	1.7%	2.1%	2.9%	2.3%	2.5%
Availability of housing choices	7.1%	2.9%	2.8%	4.1%	3.4%	3.1%	3.4%
Availability of parks and open space	6.0%	6.4%	3.3%	6.7%	4.8%	3.1%	5.2%
Employment opportunities	6.0%	7.0%	3.3%	2.6%	2.9%	3.1%	3.7%
Historic buildings and areas	3.6%	3.5%	2.8%	3.6%	3.9%	3.8%	3.5%

N=1046		Q25. Would you say your total annual household income is:						
					\$100,000 - \$149,			
	Under 25,000	\$25,000 - \$49,999	\$50,000 - \$74,999	\$75,000 - \$99,999	999	\$150,000 or more		
Q6. 3rd Important (Cont.)								
Rate of growth	1.2%	1.2%	2.2%	4.1%	2.9%	1.5%	2.3%	
Unique local identity	7.1%	3.5%	10.0%	4.7%	8.7%	11.5%	7.0%	
Opportunities for community involvement	1.2%	7.0%	3.3%	2.6%	3.9%	2.3%	3.7%	
Attention to environmental issues	3.6%	2.3%	3.9%	2.6%	2.9%	0.8%	3.0%	
Downtown	2.4%	8.7%	11.7%	7.3%	13.5%	11.5%	9.6%	
Population growth	1.2%	1.2%	0.0%	1.0%	1.9%	2.3%	1.3%	
Presence of family farms	3.6%	3.5%	2.2%	3.6%	2.4%	3.1%	3.2%	
Quality of life	6.0%	8.1%	7.2%	14.5%	8.7%	9.9%	9.6%	
Existing roadway network	4.8%	3.5%	2.8%	2.1%	1.4%	3.8%	2.8%	
Other	0.0%	0.6%	0.6%	1.0%	0.5%	0.0%	0.5%	
No response	25.0%	20.9%	20.6%	17.6%	12.6%	16.8%	18.9%	

N=1046	Q25. Would you say your total annual household income is:						
		*****	***		\$100,000 - \$149,	****	
-	Under 25,000	\$25,000 - \$49,999	\$50,000 - \$74,999	\$75,000 - \$99,999	999	\$150,000 or more	
Q6. 4th Important							
Availability of arts, music and cultural amenities	9.5%	7.0%	11.1%	7.3%	9.2%	6.9%	8.2%
Availability of retail choices	3.6%	4.7%	1.7%	5.2%	4.8%	3.8%	3.8%
Existing sidewalk network	1.2%	1.7%	1.1%	1.0%	3.4%	0.8%	1.6%
Protection of natural resources	3.6%	1.2%	2.8%	0.5%	2.9%	0.8%	1.9%
Public transportation	2.4%	2.9%	1.1%	2.6%	3.4%	0.8%	2.3%
Character of neighborhoods	0.0%	2.9%	2.2%	4.1%	3.4%	5.3%	3.3%
Availability of housing choices	1.2%	2.3%	4.4%	3.1%	3.9%	6.1%	3.4%
Availability of parks and open space	1.2%	7.0%	5.0%	6.7%	6.3%	3.8%	5.7%
Employment opportunities	2.4%	1.7%	2.2%	3.1%	1.4%	2.3%	2.1%
Historic buildings and areas	2.4%	5.2%	3.3%	2.1%	4.8%	4.6%	3.6%

N=1046		Q25. Wou	ıld you say your tota	l annual household i			Total
					\$100,000 - \$149,		
	Under 25,000	\$25,000 - \$49,999	\$50,000 - \$74,999	\$75,000 - \$99,999	999	\$150,000 or more	
Q6. 4th Important (Cont.)							
Rate of growth	4.8%	2.9%	1.7%	3.6%	2.4%	0.0%	2.5%
Unique local identity	4.8%	7.0%	3.9%	3.6%	8.7%	3.8%	5.5%
Opportunities for community involvement	3.6%	2.9%	3.9%	4.1%	5.8%	3.8%	4.1%
Attention to environmental issues	2.4%	3.5%	3.3%	3.1%	1.4%	3.1%	2.8%
Downtown	11.9%	4.7%	7.8%	7.8%	3.9%	9.2%	7.0%
Population growth	1.2%	1.7%	1.7%	0.0%	1.4%	3.8%	1.4%
Presence of family farms	4.8%	2.9%	5.6%	1.6%	4.8%	0.8%	3.3%
Quality of life	8.3%	10.5%	10.0%	11.4%	12.6%	16.0%	11.0%
Existing roadway network	1.2%	1.7%	2.8%	4.1%	0.0%	3.8%	2.6%
Other	0.0%	0.6%	1.1%	2.1%	0.0%	0.8%	0.9%
No response	29.8%	25.0%	23.3%	22.8%	15.5%	19.8%	22.8%

N=1046		Q25. Would you say your total annual household income is:						
		*** • • • • • • • • • • • • • • • • • •			\$100,000 - \$149,			
-	Under 25,000	\$25,000 - \$49,999	\$50,000 - \$74,999	\$75,000 - \$99,999	999	\$150,000 or more		
Q6. Most Important								
Availability of arts, music and cultural amenities	28.6%	23.3%	26.7%	32.6%	38.2%	35.1%	31.4%	
Availability of retail choices	11.9%	10.5%	10.6%	14.5%	14.0%	10.7%	12.1%	
Existing sidewalk network	6.0%	4.1%	5.6%	6.7%	9.2%	3.1%	5.8%	
Protection of natural resources	14.3%	12.8%	9.4%	8.3%	9.2%	6.9%	9.8%	
Public transportation	21.4%	13.4%	7.8%	6.7%	8.7%	5.3%	9.7%	
Character of neighborhoods	9.5%	10.5%	11.1%	11.4%	11.1%	12.2%	10.9%	
Availability of housing choices	16.7%	18.0%	15.6%	15.0%	11.1%	13.7%	14.5%	
Availability of parks and open space	13.1%	20.9%	13.9%	18.1%	17.4%	13.0%	16.8%	
Employment opportunities	32.1%	26.7%	24.4%	31.6%	16.9%	20.6%	24.4%	
Historic buildings and areas	13.1%	11.0%	11.7%	10.4%	14.0%	14.5%	12.1%	

N=1046		Q25. Wou	ıld you say your tota	Q25. Would you say your total annual household income is:					
					\$100,000 - \$149,				
	Under 25,000	\$25,000 - \$49,999	\$50,000 - \$74,999	\$75,000 - \$99,999	999	\$150,000 or more			
Q6. Most Important (Cont.)									
Rate of growth	8.3%	7.6%	5.6%	10.4%	8.7%	3.1%	7.4%		
Unique local identity	27.4%	27.3%	32.8%	30.1%	38.6%	40.5%	32.7%		
Opportunities for community involvement	8.3%	14.5%	12.8%	10.9%	16.4%	13.7%	13.0%		
Attention to environmental issues	13.1%	9.9%	11.7%	7.8%	6.3%	6.1%	9.0%		
Downtown	32.1%	37.2%	48.9%	43.0%	52.7%	55.7%	45.2%		
Population growth	2.4%	4.1%	2.8%	2.6%	4.8%	6.9%	3.8%		
Presence of family farms	14.3%	12.8%	12.8%	7.8%	12.6%	6.1%	11.1%		
Quality of life	21.4%	37.8%	41.7%	43.5%	48.3%	53.4%	41.9%		
Existing roadway network	8.3%	11.0%	10.6%	13.0%	11.1%	15.3%	11.8%		
Other	3.6%	2.3%	3.9%	6.2%	4.8%	2.3%	3.8%		
No response	17.9%	19.2%	16.1%	14.0%	7.7%	11.5%	14.5%		

Q7. Several components of the City's and County's transportation system are listed below. Please rate your overall satisfaction with each component on a scale of 5 to 1, where 5 means "Very Satisfied" and 1 means "Very Dissatisfied." (Without "Don't Know")

N=1046	Q25. Would you say your total annual household income is:						Total
					\$100,000 - \$149,		
-	Under 25,000	\$25,000 - \$49,999	\$50,000 - \$74,999	\$75,000 - \$99,999	999	\$150,000 or more	
Q7a. Ease of travel by car on highw	a <u>ys</u>						
Very satisfied	21.0%	22.0%	21.8%	22.0%	21.5%	27.5%	22.5%
Satisfied	46.9%	57.1%	62.0%	49.2%	55.1%	47.3%	53.9%
Neutral	21.0%	11.9%	5.0%	12.6%	7.8%	12.2%	10.6%
Dissatisfied	7.4%	6.5%	9.5%	9.4%	10.7%	9.2%	9.0%
Very dissatisfied	3.7%	2.4%	1.7%	6.8%	4.9%	3.8%	4.0%
Q7b. Ease of travel by car on major	<u>streets</u>						
Very satisfied	13.6%	11.2%	9.6%	9.4%	11.2%	16.0%	10.9%
Satisfied	37.0%	33.5%	36.0%	35.4%	35.6%	32.1%	35.8%
Neutral	24.7%	16.5%	21.9%	19.3%	13.2%	16.8%	17.7%
Dissatisfied	14.8%	27.1%	23.6%	24.0%	29.8%	28.2%	25.4%
Very dissatisfied	9.9%	11.8%	9.0%	12.0%	10.2%	6.9%	10.2%

Q7. Several components of the City's and County's transportation system are listed below. Please rate your overall satisfaction with each component on a scale of 5 to 1, where 5 means "Very Satisfied" and 1 means "Very Dissatisfied." (Without "Don't Know")

N=1046	Q25. Would you say your total annual household income is:						
					\$100,000 - \$149,		
	Under 25,000	\$25,000 - \$49,999 \$5	50,000 - \$74,999	\$75,000 - \$99,999	999	\$150,000 or more	
Q7c. Ease of travel by car on neig	ghborhood streets						
Very satisfied	7.4%	11.2%	8.4%	7.9%	12.7%	14.5%	10.1%
Satisfied	43.2%	45.9%	50.6%	50.8%	47.8%	55.7%	49.3%
Neutral	29.6%	21.8%	26.4%	22.0%	26.8%	19.1%	23.6%
Dissatisfied	14.8%	15.3%	11.2%	13.1%	9.8%	9.9%	12.9%
Very dissatisfied	4.9%	5.9%	3.4%	6.3%	2.9%	0.8%	4.2%
Q7d. Ease of access to major stre	ets from neighborhoo	<u>ds</u>					
Very satisfied	12.2%	12.4%	9.6%	7.9%	14.2%	14.7%	11.4%
Satisfied	40.2%	40.8%	50.8%	49.7%	47.1%	55.8%	47.4%
Neutral	30.5%	23.1%	23.7%	22.5%	24.5%	19.4%	24.0%
Dissatisfied	17.1%	14.8%	11.9%	12.0%	10.3%	7.8%	12.2%
Very dissatisfied	0.0%	8.9%	4.0%	7.9%	3.9%	2.3%	5.1%

Q7. Several components of the City's and County's transportation system are listed below. Please rate your overall satisfaction with each component on a scale of 5 to 1, where 5 means "Very Satisfied" and 1 means "Very Dissatisfied." (Without "Don't Know")

N=1046	Q25. Would you say your total annual household income is:						
					00,000 - \$149,	*	·
-	Under 25,000	\$25,000 - \$49,999 \$50,000	- \$74,999 \$75,00	0 - \$99,999	999	\$150,000 or more	
Q7e. Ease of walking in City of Law	<u>rence</u>						
Very satisfied	16.3%	15.4%	12.7%	16.1%	16.3%	15.0%	15.1%
Satisfied	42.5%	46.9%	60.1%	44.4%	41.8%	48.8%	47.4%
Neutral	23.8%	22.2%	13.9%	23.3%	28.6%	22.0%	22.5%
Dissatisfied	15.0%	13.6%	12.7%	12.8%	9.7%	13.4%	12.7%
Very dissatisfied	2.5%	1.9%	0.6%	3.3%	3.6%	0.8%	2.2%
Q7f. Ease of bicycling in City of Lav	wrence_						
Very satisfied	8.8%	6.9%	4.4%	9.4%	6.5%	5.3%	6.8%
Satisfied	33.8%	22.9%	29.6%	25.6%	29.2%	36.0%	28.4%
Neutral	32.4%	40.3%	39.6%	38.8%	32.7%	28.1%	36.2%
Dissatisfied	20.6%	23.6%	22.0%	21.3%	22.0%	22.8%	22.0%
Very dissatisfied	4.4%	6.3%	4.4%	5.0%	9.5%	7.9%	6.6%

Q7. Several components of the City's and County's transportation system are listed below. Please rate your overall satisfaction with each component on a scale of 5 to 1, where 5 means "Very Satisfied" and 1 means "Very Dissatisfied." (Without "Don't Know")

N=1046		Q25. Would you sa	Q25. Would you say your total annual household income is:						
					100,000 - \$149,				
-	Under 25,000	\$25,000 - \$49,999 \$50,000	- \$74,999 \$7	75,000 - \$99,999	999	\$150,000 or more			
Q7g. Safety of walking in City of La	<u>awrence</u>								
Very satisfied	13.0%	8.7%	9.2%	13.7%	10.3%	15.3%	11.2%		
Satisfied	36.4%	41.6%	48.6%	37.9%	44.6%	46.8%	42.9%		
Neutral	26.0%	31.1%	28.3%	22.5%	23.1%	20.2%	25.1%		
Dissatisfied	20.8%	13.7%	13.3%	20.9%	16.9%	15.3%	16.6%		
Very dissatisfied	3.9%	5.0%	0.6%	4.9%	5.1%	2.4%	4.2%		
Q7h. Safety of bicycling in City of I	<u> awrence</u>								
Very satisfied	7.5%	2.1%	3.7%	8.6%	5.9%	6.2%	5.5%		
Satisfied	19.4%	18.8%	22.8%	17.8%	20.0%	20.4%	19.6%		
Neutral	32.8%	38.2%	35.2%	31.3%	35.9%	35.4%	34.8%		
Dissatisfied	32.8%	28.5%	32.1%	34.4%	25.9%	27.4%	29.9%		
Very dissatisfied	7.5%	12.5%	6.2%	8.0%	12.4%	10.6%	10.2%		

Q7. Several components of the City's and County's transportation system are listed below. Please rate your overall satisfaction with each component on a scale of 5 to 1, where 5 means "Very Satisfied" and 1 means "Very Dissatisfied." (Without "Don't Know")

N=1046		Q25. Would you say your total annual household income is:						
		*** • • • • • • • • • • • • • • • • • •			5100,000 - \$149,			
	Under 25,000	\$25,000 - \$49,999 \$50,	,000 - \$74,999 \$75,	,000 - \$99,999	999	\$150,000 or more		
Q7i. Existing bicycle system thro	oughout County							
Very satisfied	6.2%	3.5%	3.3%	6.7%	6.2%	8.1%	5.5%	
Satisfied	20.0%	16.3%	19.0%	17.3%	18.0%	23.4%	18.5%	
Neutral	46.2%	44.0%	43.1%	44.0%	37.3%	35.1%	41.5%	
Dissatisfied	18.5%	27.0%	25.5%	25.3%	25.5%	23.4%	24.6%	
Very dissatisfied	9.2%	9.2%	9.2%	6.7%	13.0%	9.9%	9.9%	
Q7j. Existing walking and hiking	g system throughout C	<u>ounty</u>						
Very satisfied	9.4%	4.2%	6.4%	6.3%	6.8%	6.0%	6.0%	
Satisfied	29.7%	31.9%	32.5%	34.4%	29.9%	35.3%	32.0%	
Neutral	39.1%	45.1%	34.4%	41.9%	39.0%	33.6%	39.2%	
Dissatisfied	15.6%	17.4%	20.4%	13.8%	17.5%	19.0%	17.5%	
Very dissatisfied	6.3%	1.4%	6.4%	3.8%	6.8%	6.0%	5.2%	

Q7. Several components of the City's and County's transportation system are listed below. Please rate your overall satisfaction with each component on a scale of 5 to 1, where 5 means "Very Satisfied" and 1 means "Very Dissatisfied." (Without "Don't Know")

N=1046	Q25. Would you say your total annual household income is:							
					100,000 - \$149,	*		
-	Under 25,000	\$25,000 - \$49,999 \$50,000	- \$74,999 \$7	5,000 - \$99,999	999	\$150,000 or more		
Q7k. Existing road system in County								
Very satisfied	8.0%	8.1%	7.2%	5.6%	9.7%	5.5%	7.3%	
Satisfied	40.0%	43.5%	45.2%	46.4%	38.3%	43.3%	43.5%	
Neutral	40.0%	39.1%	38.6%	34.6%	34.2%	38.6%	36.6%	
Dissatisfied	9.3%	8.1%	7.2%	10.1%	13.8%	8.7%	9.9%	
Very dissatisfied	2.7%	1.2%	1.8%	3.4%	4.1%	3.9%	2.7%	
Q71. Quality of public transportation	(bus service)							
Very satisfied	11.0%	5.6%	4.1%	8.9%	7.5%	7.1%	7.0%	
Satisfied	34.2%	32.2%	34.5%	27.4%	28.9%	21.2%	29.8%	
Neutral	35.6%	44.8%	41.4%	43.9%	49.7%	50.5%	45.0%	
Dissatisfied	13.7%	12.6%	16.6%	12.7%	10.1%	14.1%	12.8%	
Very dissatisfied	5.5%	4.9%	3.4%	7.0%	3.8%	7.1%	5.5%	

Q7. Several components of the City's and County's transportation system are listed below. Please rate your overall satisfaction with each component on a scale of 5 to 1, where 5 means "Very Satisfied" and 1 means "Very Dissatisfied." (Without "Don't Know")

N=1046		Q25. Would you say your total annual household income is:								
	Under 25,000	\$25.000 - \$49.999	\$50,000 - \$74,999	\$75.000 - \$99.999	\$100,000 - \$149, 999	\$150,000 or more				
Q7m. Other		+,	+	+,						
Very satisfied	22.2%	25.0%	7.1%	0.0%	0.0%	0.0%	8.5%			
Satisfied	0.0%	0.0%	14.3%	0.0%	0.0%	0.0%	4.2%			
Neutral	33.3%	16.7%	7.1%	0.0%	10.0%	0.0%	9.9%			
Dissatisfied	11.1%	16.7%	28.6%	16.7%	20.0%	0.0%	16.9%			
Very dissatisfied	33.3%	41.7%	42.9%	83.3%	70.0%	100.0%	60.6%			

N=1046		Q25. Wou	ld you say your tota	ıl annual household i			Total
	Under 25,000	\$25,000 - \$49,999	\$50,000 - \$74,999	\$75,000 - \$99,999	\$100,000 - \$149, 999	\$150,000 or more	
Q8. Most Important	Chact 23,000	Ψ25,000 - Ψ+2,222	ψ30,000 - ψ14,777	Ψ13,000 - Ψ77,777	777	ψ130,000 of more	
Ease of travel by car on highways	7.1%	4.7%	9.4%	9.3%	7.2%	7.6%	8.0%
Ease of travel by car on major streets	14.3%	27.3%	23.9%	26.4%	32.9%	30.5%	26.6%
Ease of travel by car on neighborhood streets	1.2%	5.8%	3.9%	5.7%	1.0%	3.8%	3.6%
Ease of access to major streets from neighborhoods	3.6%	1.2%	3.3%	2.6%	1.9%	2.3%	2.4%
Ease of walking in City of Lawrence	10.7%	6.4%	5.6%	5.7%	5.3%	6.9%	6.0%
Ease of bicycling in City of Lawrence	6.0%	8.1%	6.7%	4.7%	4.8%	5.3%	5.9%
Safety of walking in City of Lawrence	8.3%	2.9%	5.0%	8.3%	7.7%	3.8%	5.7%
Safety of bicycling in City of Lawrence	4.8%	8.1%	7.2%	7.8%	6.8%	4.6%	7.0%
Existing bicycle system throughout County	0.0%	1.7%	2.2%	1.6%	2.9%	3.8%	2.3%

N=1046		Q25. Wou	lld you say your total	l annual household i			Total
					\$100,000 - \$149,		
	Under 25,000	\$25,000 - \$49,999	\$50,000 - \$74,999	\$75,000 - \$99,999	999	\$150,000 or more	
Q8. Most Important (Cont.)							
Existing walking and hiking system throughout County	2.4%	2.3%	3.9%	0.5%	1.4%	3.8%	2.4%
Existing road system in County	2.4%	4.1%	2.8%	4.1%	4.8%	3.8%	3.7%
Quality of public transportation (bus service)	15.5%	11.0%	11.1%	9.3%	7.2%	6.9%	9.4%
Other	6.0%	2.3%	1.1%	1.6%	2.9%	3.1%	2.6%
No response	17.9%	14.0%	13.9%	12.4%	13.0%	13.7%	14.3%

N=1046		Q25. Wou	ıld you say your tota	ıl annual household i			Total
	TT 1 25 000	#27 000 #40 000	Φ 5 0.000 Φ 7 4.000	477 000 4 00 000	\$100,000 - \$149,	Φ1. 5 0.000	
	Under 25,000	\$25,000 - \$49,999	\$50,000 - \$74,999	\$75,000 - \$99,999	999	\$150,000 or more	
Q8. 2nd Important							
Ease of travel by car on highways	3.6%	4.1%	3.3%	6.2%	8.7%	6.9%	5.5%
Ease of travel by car on major streets	6.0%	8.7%	15.0%	17.1%	12.1%	9.9%	12.5%
Ease of travel by car on neighborhood streets	10.7%	8.1%	8.3%	7.8%	6.8%	7.6%	8.2%
Ease of access to major streets from neighborhoods	2.4%	7.6%	4.4%	6.7%	5.3%	3.8%	5.1%
Ease of walking in City of Lawrence	9.5%	4.1%	6.1%	5.7%	7.7%	4.6%	6.0%
Ease of bicycling in City of Lawrence	4.8%	5.8%	7.2%	6.2%	7.7%	9.2%	6.8%
Safety of walking in City of Lawrence	14.3%	8.7%	11.1%	11.4%	10.6%	6.1%	10.1%
Safety of bicycling in City of Lawrence	9.5%	19.2%	8.3%	8.8%	9.2%	15.3%	11.1%
Existing bicycle system throughout County	2.4%	2.3%	6.7%	3.1%	2.9%	3.8%	3.6%

N=1046		Q25. Woul	d you say your total	annual household i	ncome is:		Total
					\$100,000 - \$149,		
	Under 25,000	\$25,000 - \$49,999	\$50,000 - \$74,999	\$75,000 - \$99,999	999	\$150,000 or more	
Q8. 2nd Important (Cont.)							
Existing walking and hiking system throughout County	1.2%	2.3%	2.2%	2.1%	2.4%	3.1%	2.4%
Existing road system in County	2.4%	4.1%	3.9%	3.6%	4.8%	4.6%	4.0%
Quality of public transportation (bus service)	7.1%	4.7%	4.4%	3.6%	3.9%	4.6%	4.2%
Other	0.0%	0.0%	0.0%	1.6%	1.4%	0.0%	0.6%
No response	26.2%	20.3%	18.9%	16.1%	16.4%	20.6%	19.8%

N=1046		Q25. Wou	ld you say your tota	ıl annual household i			Total
	Under 25,000	\$25,000 - \$49,999	\$50,000 - \$74,999	\$75,000 - \$99,999	\$100,000 - \$149, 999	\$150,000 or more	
Q8. 3rd Important	Onder 23,000	Ψ25,000 - Ψ+2,222	ψ30,000 - ψ1 4 ,777	Ψ13,000 - Ψ22,222	777	\$150,000 of more	
Ease of travel by car on highways	3.6%	4.1%	0.6%	2.6%	4.3%	3.1%	2.8%
Ease of travel by car on major streets	7.1%	5.2%	2.2%	6.7%	5.3%	4.6%	5.3%
Ease of travel by car on neighborhood streets	9.5%	7.0%	6.1%	6.2%	6.3%	5.3%	6.7%
Ease of access to major streets from neighborhoods	7.1%	8.7%	6.7%	6.2%	7.7%	7.6%	7.4%
Ease of walking in City of Lawrence	4.8%	6.4%	9.4%	6.7%	6.8%	9.2%	7.2%
Ease of bicycling in City of Lawrence	6.0%	6.4%	7.2%	5.2%	6.8%	4.6%	5.8%
Safety of walking in City of Lawrence	6.0%	7.6%	7.8%	8.8%	7.7%	6.1%	7.4%
Safety of bicycling in City of Lawrence	10.7%	7.0%	8.9%	8.3%	7.7%	10.7%	8.6%
Existing bicycle system throughout County	1.2%	7.0%	3.3%	5.2%	5.3%	6.9%	5.0%

N=1046		Q25. Would	d you say your total	annual household in	ncome is:		Total
	Under 25,000	\$25,000 - \$49,999	\$50.000 - \$74.999 \$		\$100,000 - \$149, 999	\$150,000 or more	
Q8. 3rd Important (Cont.)	20,000	4-0 ,000 4 12,222	,,,,,,,,,,,,,,,,,,,,,,,,,,,,,,,,,,,,,,,	,,,,,,,,,,,,,,,,,,,,,,,,,,,,,,,,,,,,,,,	777	**************************************	
Existing walking and hiking system throughout County	3.6%	6.4%	8.9%	5.2%	6.3%	7.6%	6.4%
Existing road system in County	2.4%	3.5%	7.8%	6.2%	5.8%	2.3%	5.2%
Quality of public transportation (bus service)	7.1%	7.6%	4.4%	8.3%	7.2%	7.6%	6.8%
Other	0.0%	0.0%	1.7%	1.0%	0.0%	0.0%	0.6%
No response	31.0%	23.3%	25.0%	23.3%	22.7%	24.4%	25.0%

N=1046		Q25. Woul	ld you say your tota	l annual household			Total
	Under 25,000	\$25,000 - \$49,999	\$50,000 - \$74,999	\$75.000 - \$99.999	\$100,000 - \$149, 999	\$150,000 or more	
Q8. Most Important				,			
Ease of travel by car on highways	14.3%	5 12.8%	13.3%	18.1%	20.3%	17.6%	16.3%
Ease of travel by car on major streets	27.4%	41.3%	41.1%	50.3%	50.2%	45.0%	44.4%
Ease of travel by car on neighborhood streets	21.4%	20.9%	18.3%	19.7%	14.0%	16.8%	18.5%
Ease of access to major streets from neighborhoods	13.1%	5 17.4%	14.4%	15.5%	15.0%	13.7%	14.8%
Ease of walking in City of Lawrence	25.0%	16.9%	21.1%	18.1%	19.8%	20.6%	19.2%
Ease of bicycling in City of Lawrence	16.7%	20.3%	21.1%	16.1%	19.3%	19.1%	18.5%
Safety of walking in City of Lawrence	28.6%	5 19.2%	23.9%	28.5%	26.1%	16.0%	23.2%
Safety of bicycling in City of Lawrence	25.0%	34.3%	24.4%	24.9%	23.7%	30.5%	26.7%
Existing bicycle system throughout County	3.6%	5 11.0%	12.2%	9.8%	11.1%	14.5%	10.9%

N=1046		Q25. Wou	ld you say your total	l annual household i	ncome is:		Total
					\$100,000 - \$149,		
	Under 25,000	\$25,000 - \$49,999	\$50,000 - \$74,999	\$75,000 - \$99,999	999	\$150,000 or more	
Q8. Most Important (Cont.)							
Existing walking and hiking system throughout County	7.1%	11.0%	15.0%	7.8%	10.1%	14.5%	11.2%
Existing road system in County	7.1%	11.6%	14.4%	14.0%	15.5%	10.7%	12.9%
Quality of public transportation (bus service)	29.8%	23.3%	20.0%	21.2%	18.4%	19.1%	20.4%
Other	6.0%	2.3%	2.8%	4.1%	4.3%	3.1%	3.7%
No response	17.9%	14.0%	13.9%	12.4%	13.0%	13.7%	14.3%

Q9. Overall, how satisfied are you with the quality of new residential subdivisions in the City of Lawrence?

N=1046		Q25. Would you say your total annual household income is:							
					\$100,000 - \$149,				
,	Under 25,000	\$25,000 - \$49,999	\$50,000 - \$74,999	\$75,000 - \$99,999	999	\$150,000 or more			
Q9. How satisfied are you with the	quality of new resid	lential subdivisions in	the City of Lawrer	nce?					
Very satisfied	8.3%	1.7%	6.1%	4.1%	7.2%	7.6%	5.6%		
Satisfied	23.8%	22.7%	22.8%	28.5%	30.0%	27.5%	25.6%		
Neutral	22.6%	26.7%	30.0%	30.1%	32.9%	29.8%	29.5%		
Dissatisfied	10.7%	12.8%	12.8%	13.0%	7.2%	15.3%	12.0%		
Very dissatisfied	7.1%	7.6%	4.4%	3.1%	5.8%	5.3%	5.3%		
Don't know	27.4%	28.5%	23.9%	21.2%	16.9%	14.5%	21.9%		

Q11. Overall, how satisfied are you with the site layout and architectural design of new commercial development in the City of Lawrence?

N=1046		Q25. Would y	you say your total a	nnual household ir	ncome is:		Total
	Under 25,000 \$	625,000 - \$49,999 \$5	0,000 - \$74,999 \$		\$100,000 - \$149, 999	\$150,000 or more	
Q11. How satisfied are you with the	e site layout and archi	tectural design of nev	w commercial deve	lopment in the City	y of Lawrence?		
Very satisfied	4.8%	1.7%	2.2%	2.1%	2.9%	5.3%	2.9%
Satisfied	27.4%	25.6%	26.1%	33.2%	32.9%	33.6%	29.2%
Neutral	29.8%	36.0%	40.0%	31.1%	37.2%	31.3%	35.1%
Dissatisfied	11.9%	12.8%	10.6%	16.1%	14.5%	16.8%	14.2%
Very dissatisfied	8.3%	5.2%	2.2%	4.7%	2.4%	5.3%	4.2%
Don't know	17.9%	18.6%	18.9%	13.0%	10.1%	7.6%	14.4%

Q13. Overall, how satisfied are you with the site layout and architectural design of new industrial development in the City of Lawrence?

N=1046		Q25. Would you say your total annual household income is:							
					\$100,000 - \$149,				
	Under 25,000	\$25,000 - \$49,999 \$	550,000 - \$74,999	\$75,000 - \$99,999	999	\$150,000 or more			
Q13. Overall, how satisfied are you	with the site layou	t and architectural des	ign of new industri	al development in the	he City of Lawrence	<u>e?</u>			
Very satisfied	1.2%	1.7%	2.2%	2.1%	2.9%	2.3%	2.2%		
Satisfied	16.7%	18.0%	15.6%	25.4%	22.7%	17.6%	19.3%		
Neutral	35.7%	36.0%	42.8%	35.2%	41.1%	42.7%	38.3%		
Dissatisfied	9.5%	4.7%	5.0%	6.2%	4.3%	3.8%	5.5%		
Very dissatisfied	2.4%	1.2%	0.0%	1.6%	1.4%	3.1%	1.5%		
Don't know	34.5%	38.4%	34.4%	29.5%	27.5%	30.5%	33.1%		

Q15. Retail Development: Several statements about the future of Lawrence and the Unincorporated Area of Douglas County are listed below. Using a scale from "1" to "5", where "1" means "Strongly AGREE" and "5" means "Strongly DISAGREE", please indicate your level of agreement with the following: (Without "Don't Know")

N=1046	Q25. Would you say your total annual household income is:						
					\$100,000 - \$149,		
_	Under 25,000	\$25,000 - \$49,999	\$50,000 - \$74,999	\$75,000 - \$99,999	999	\$150,000 or more	
Q15a. The expansion of retail develo	opment should be	supported in the dov	vntown area.				
Strongly agree	21.4%	24.3%	28.8%	35.4%	40.1%	40.3%	32.7%
Agree	28.6%	45.0%	37.3%	36.5%	31.7%	34.1%	35.6%
Neutral	31.0%	6 16.6%	22.0%	16.1%	15.8%	11.6%	18.0%
Disagree	13.1%	5 10.7%	7.3%	7.8%	9.9%	10.1%	9.8%
Strongly disagree	6.0%	3.6%	4.5%	4.2%	2.5%	3.9%	3.9%
Q15b. Future retail development sho	uld primarily be l	ocated at the intersec	ction of main streets.	<u>.</u>			
Strongly agree	3.7%	3.0%	2.3%	8.9%	10.3%	6.2%	6.0%
Agree	22.0%	21.1%	19.5%	22.0%	19.7%	24.6%	21.2%
Neutral	37.8%	47.0%	46.0%	39.8%	44.3%	39.2%	43.1%
Disagree	28.0%	25.3%	29.9%	23.6%	22.2%	29.2%	26.1%
Strongly disagree	8.5%	3.6%	2.3%	5.8%	3.4%	0.8%	3.6%

Q15. Retail Development: Several statements about the future of Lawrence and the Unincorporated Area of Douglas County are listed below. Using a scale from "1" to "5", where "1" means "Strongly AGREE" and "5" means "Strongly DISAGREE", please indicate your level of agreement with the following: (Without "Don't Know")

N=1046		Q25. Wou	ıld you say your tota	l annual household i			Total		
					\$100,000 - \$149,				
-	Under 25,000	\$25,000 - \$49,999	\$50,000 - \$74,999	\$75,000 - \$99,999	999	\$150,000 or more			
Q15c. Future retail development should be located in small centers in new and existing neighborhoods.									
Strongly agree	13.3%	8.3%	6.2%	9.4%	12.4%	8.5%	9.5%		
Agree	33.7%	36.3%	40.1%	30.9%	32.2%	33.1%	34.0%		
Neutral	30.1%	33.9%	35.0%	31.9%	33.2%	31.5%	33.1%		
Disagree	16.9%	16.7%	15.3%	22.0%	16.3%	23.1%	18.5%		
Strongly disagree	6.0%	4.8%	3.4%	5.8%	5.9%	3.8%	4.9%		
Q15d. Available retail space should be	oe utilized before	building new retail l	buildings.						
Strongly agree	56.0%	60.8%	59.3%	60.2%	48.5%	47.3%	55.6%		
Agree	20.2%	26.9%	26.6%	19.9%	30.9%	26.7%	25.6%		
Neutral	20.2%	6.4%	7.3%	12.0%	9.8%	8.4%	10.0%		
Disagree	2.4%	3.5%	4.5%	6.3%	8.3%	11.5%	6.2%		
Strongly disagree	1.2%	2.3%	2.3%	1.6%	2.5%	6.1%	2.5%		

Q16. Development Now and In the Future: Several statements about the future of Lawrence and the Unincorporated Area of Douglas County are listed below. Using a scale from "1" to "5", where "1" means "Strongly AGREE" and "5" means "Strongly DISAGREE", please indicate your level of agreement with the following: (Without "Don't Know")

N=1046		Q25. Would you sa	y your total annual l	household in	come is:		Total
	** 1 25 000	42× 000 440 000 4×0 000	454 000 455 000		\$100,000 - \$149,	44.50.000	
_	Under 25,000	\$25,000 - \$49,999 \$50,000	- \$74,999 \$75,000	- \$99,999	999	\$150,000 or more	
Q16a. I would like to see agricultura	l uses maintained i	in the County.					
Strongly agree	52.4%	51.5%	49.4%	40.8%	38.8%	34.6%	44.2%
Agree	26.8%	32.0%	33.7%	38.2%	40.3%	38.5%	35.8%
Neutral	17.1%	14.8%	15.2%	18.3%	16.0%	20.8%	16.8%
Disagree	3.7%	0.6%	1.1%	2.6%	3.9%	6.2%	2.6%
Strongly disagree	0.0%	1.2%	0.6%	0.0%	1.0%	0.0%	0.5%
Q16b. I would like to see major deve	elopment directed i	inside the City limits.					
	•	•					
Strongly agree	22.5%	22.8%	17.6%	22.6%	16.7%	28.5%	20.6%
Agree	37.5%	38.3%	37.5%	34.2%	43.1%	31.5%	37.0%
Neutral	32.5%	29.3%	31.8%	31.1%	31.9%	26.9%	31.4%
Disagree	6.3%	8.4%	9.1%	10.5%	7.4%	11.5%	9.2%
Strongly disagree	1.3%	1.2%	4.0%	1.6%	1.0%	1.5%	1.9%

Q16. Development Now and In the Future: Several statements about the future of Lawrence and the Unincorporated Area of Douglas County are listed below. Using a scale from "1" to "5", where "1" means "Strongly AGREE" and "5" means "Strongly DISAGREE", please indicate your level of agreement with the following: (Without "Don't Know")

N=1046		Q25. Would you s	ay your total an	nual household inco			Total
	Under 25,000	\$25,000 - \$49,999 \$50,000) - \$74,999 \$7:		0,000 - \$149, 999	\$150,000 or more	
Q16c. I would like to see more shop	oping opportunities	in or near my neighborhood	<u>.</u>				
Strongly agree	20.5%	11.2%	10.7%	12.0%	10.7%	12.2%	12.1%
Agree	25.3%	27.6%	24.2%	25.1%	33.2%	23.7%	26.9%
Neutral	36.1%	35.3%	44.4%	36.1%	31.7%	32.8%	36.7%
Disagree	15.7%	20.6%	16.3%	19.4%	15.1%	24.4%	18.3%
Strongly disagree	2.4%	5.3%	4.5%	7.3%	9.3%	6.9%	6.1%
Q16d. I would like to see more emp	oloyment centers lo	cated near my home.					
Strongly agree	22.9%	12.9%	7.3%	7.3%	10.6%	15.4%	11.4%
Agree	28.9%	22.9%	22.6%	25.1%	23.7%	15.4%	23.0%
Neutral	30.1%	43.5%	48.6%	42.9%	44.0%	36.9%	42.7%
Disagree	12.0%	14.7%	16.9%	18.3%	13.5%	26.9%	16.8%
Strongly disagree	6.0%	5.9%	4.5%	6.3%	8.2%	5.4%	6.1%

O16. Development Now and In the Future: Several statements about the future of Lawrence and the Unincorporated Area of Douglas County are listed below. Using a scale from "1" to "5", where "1" means "Strongly AGREE" and "5" means "Strongly DISAGREE", please indicate your level of agreement with the following: (Without "Don't Know")

N=1046	Q25. Would you say your total annual household income is:						
	II 1 25 000	Φ 25 000 Φ40 000 Φ 5 6	2 2 2 2 2 2 2 2 2 2 2 2 2 2 2 2 2 2 2 2		\$100,000 - \$149,	ф150,000	
-	Under 25,000	\$25,000 - \$49,999 \$50	0,000 - \$74,999 \$7	5,000 - \$99,999	999	\$150,000 or more	-
Q16e. I would like to see a modest i	ncrease in height o	f development if it mean	ns less expansion o	f the city out into the	he County.		
Strongly agree	18.5%	15.0%	11.8%	16.4%	17.4%	21.5%	15.8%
Agree	27.2%	47.3%	44.9%	33.3%	35.3%	31.5%	36.9%
Neutral	37.0%	26.9%	24.7%	33.9%	31.4%	28.5%	30.6%
Disagree	9.9%	7.2%	15.2%	12.7%	14.0%	11.5%	12.5%
Strongly disagree	7.4%	3.6%	3.4%	3.7%	1.9%	6.9%	4.1%
Q16f. I would like to see Downtown	n accommodate mo	re development					
Q101. I would like to see Downtown	i decommodate me	re de velopment.					
Strongly agree	13.3%	12.9%	11.2%	12.7%	15.0%	23.1%	14.0%
Agree	22.9%	28.2%	34.3%	35.4%	41.5%	35.4%	33.4%
Neutral	36.1%	39.4%	28.7%	33.9%	28.5%	23.1%	32.2%
Disagree	21.7%	15.3%	19.1%	12.7%	11.6%	10.8%	15.2%
Strongly disagree	6.0%	4.1%	6.7%	5.3%	3.4%	7.7%	5.2%

Q16. Development Now and In the Future: Several statements about the future of Lawrence and the Unincorporated Area of Douglas County are listed below. Using a scale from "1" to "5", where "1" means "Strongly AGREE" and "5" means "Strongly DISAGREE", please indicate your level of agreement with the following: (Without "Don't Know")

N=1046		Q25. Would you say your total annual household income is:							
					\$100,000 - \$149,	_			
	Under 25,000	\$25,000 - \$49,999	\$50,000 - \$74,999	\$75,000 - \$99,999	999	\$150,000 or more			
Q16g. I would like to see developm	nent that includes a b	petter mix of uses in	order to live, work,	and play in close pr	oximity.				
Strongly agree	34.5%	33.7%	26.4%	27.2%	31.4%	28.7%	29.3%		
Agree	40.5%	41.4%	44.9%	41.9%	40.6%	45.0%	42.8%		
Neutral	23.8%	19.5%	20.8%	26.2%	22.2%	22.5%	22.8%		
Disagree	1.2%	3.0%	4.5%	3.7%	3.4%	2.3%	3.2%		
Strongly disagree	0.0%	2.4%	3.4%	1.0%	2.4%	1.6%	2.0%		

Q17. From the following list, please check ALL the reasons that make it difficult for you to participate in public discussions about the future of Lawrence and the Unincorporated Area of Douglas County. (Check all that apply)

N=1046		Q25. Would	d you say your total	annual household is			Total
	Under 25,000	\$25,000 - \$49,999	\$50,000 - \$74,999		\$100,000 - \$149, 999	\$150,000 or more	
Q17a. The reasons that make it diff	ficult for you to par	ticipate in public disc	ussions about the fu	ture of Lawrence an	nd the Unincorpora	ted Area of Douglas	County.
Not enough time	40.59	39.5%	43.3%	39.9%	53.1%	56.5%	44.6%
Difficult to travel to meetings	19.0%	6 8.7%	6.1%	7.8%	5.8%	9.2%	8.5%
Not sure how to get involved	40.5%	6 33.7%	43.9%	37.3%	34.8%	35.9%	35.6%
Don't believe I can make a difference	29.89	6 37.8%	35.6%	39.4%	33.8%	33.6%	35.8%
Don't have enough information	52.49	6 48.3%	47.2%	42.0%	28.0%	38.2%	40.7%
Other	13.19	6 11.6%	15.6%	15.0%	7.7%	10.7%	12.1%
None Chosen	0.09	6 4.1%	2.8%	4.1%	4.3%	3.1%	4.5%

Q18. How knowledgeable do you feel you are with the Comprehensive Plan, Horizon 2020?

N=1046		Q25. Would you say your total annual household income is:							
	Undon 25 000	\$25,000 \$40,000	\$50,000 - \$74,999	\$75,000 \$00,000	\$100,000 - \$149,	\$150,000 or more			
	Under 25,000	\$23,000 - \$49,999	\$30,000 - \$74,999	\$73,000 - \$99,999	999	\$150,000 or more			
Q18. How knowledgeable do you f	eel you are with the	Comprehensive Pla	nn, Horizon 2020?						
Very knowledgeable	1.2%	0.0%	1.7%	2.6%	2.9%	5.3%	2.3%		
Somewhat knowledgeable	10.7%	15.7%	17.2%	21.2%	31.4%	22.9%	20.8%		
Not sure	13.1%	16.3%	13.3%	11.4%	10.1%	13.7%	12.8%		
Not knowledgeable	75.0%	67.4%	66.7%	62.7%	55.1%	58.0%	62.0%		
Don't Know	0.0%	0.6%	1.1%	2.1%	0.5%	0.0%	2.1%		

Q19. How long have you lived in Lawrence/Douglas County?

N=1046		Q25. Would you say your total annual household income is:					
	Under 25,000	\$25,000 - \$49,999	\$50,000 - \$74,999		\$100,000 - \$149, 999	\$150,000 or more	
Q19. How long have you lived in I	Lawrence/Douglas C	ounty?					
0 - 2 years	15.5%	8.8%	7.8%	4.1%	5.3%	5.3%	6.9%
3 - 5 years	9.5%	12.9%	5.0%	5.2%	3.9%	6.1%	6.7%
6 - 10 years	13.1%	7.0%	10.0%	10.4%	11.7%	13.7%	10.7%
11 - 20 years	15.5%	19.3%	23.9%	23.8%	30.6%	32.1%	24.6%
21 years or more	46.4%	52.0%	53.3%	56.5%	48.5%	42.7%	51.1%

Q21. What is your age?

N=1046	Q25. Would you say your total annual household income is:						Total
					\$100,000 - \$149,		
	Under 25,000	\$25,000 - \$49,999	\$50,000 - \$74,999	\$75,000 - \$99,999	999	\$150,000 or more	
Q21. What is your age?							
Under 35 years	42.9%	26.7%	15.7%	13.0%	12.6%	3.1%	16.3%
35 - 44 years	11.9%	11.0%	20.8%	16.1%	21.7%	24.4%	18.1%
45 - 54 years	11.9%	18.0%	27.0%	25.5%	26.6%	35.1%	24.6%
55 - 64 years	8.3%	20.9%	15.2%	19.3%	25.1%	22.1%	19.8%
65 - 74 years	6.0%	11.6%	15.7%	15.6%	11.1%	14.5%	13.7%
75+ years	19.0%	11.6%	5.6%	10.4%	2.9%	0.8%	7.5%

Q22. Do you own or rent your home?

N=1046	Q25. Would you say your total annual household income is:					Total		
		\$100,000 - \$149,						
-	Under 25,000	\$25,000 - \$49,999	\$50,000 - \$74,999	\$75,000 - \$99,999	999	\$150,000 or more		
Q22. Do you own or rent your home	<u>??</u>							
Own	37.8%	63.7%	81.1%	91.7%	96.1%	98.5%	83.0%	
Rent	62.2%	36.3%	18.9%	8.3%	3.9%	1.5%	17.0%	

Q23. Which of the following best describes your home?

N=1046		Q25. Would you say your total annual household income is:					
_					\$100,000 - \$149,	_	
<u>-</u>	Under 25,000	\$25,000 - \$49,999 \$3	50,000 - \$74,999	\$75,000 - \$99,999	999	\$150,000 or more	
Q23. Which of the following best de	scribes your home	<u>?</u>					
Single family	42.2%	66.9%	83.9%	88.0%	95.7%	98.5%	83.0%
Duplex/triplex	19.3%	13.4%	10.0%	7.8%	3.9%	1.5%	8.3%
Apartment/condo	31.3%	18.6%	5.6%	4.2%	0.5%	0.0%	7.7%
Mobile home	7.2%	1.2%	0.6%	0.0%	0.0%	0.0%	1.1%

Q25. Would you say your total annual household income is:

N=1046	Q25. Would you say your total annual household income is:					Total	
	Under 25,000	\$25,000 \$40,000	\$50,000 - \$74,999	\$75,000 \$00,000	\$100,000 - \$149, 999	\$150,000 or more	
-	Olidel 25,000	\$25,000 - \$49,999	\$30,000 - \$74,999	\$73,000 - \$99,999	999	\$150,000 of more	
Q25. Would you say your total annu	al household incor	me is:					
Under 25,000	100.0%	0.0%	0.0%	0.0%	0.0%	0.0%	8.7%
\$25,000 - \$49,999	0.0%	100.0%	0.0%	0.0%	0.0%	0.0%	17.8%
\$50,000 - \$74,999	0.0%	0.0%	100.0%	0.0%	0.0%	0.0%	18.6%
\$75,000 - \$99,999	0.0%	0.0%	0.0%	100.0%	0.0%	0.0%	20.0%
\$100,000 - \$149,999	0.0%	0.0%	0.0%	0.0%	100.0%	0.0%	21.4%
\$150,000 or more	0.0%	0.0%	0.0%	0.0%	0.0%	100.0%	13.5%
Q26. Your gender:							
N=1046		Q25. Wou	ld you say your total	annual household i	ncome is:		Total
-					\$100,000 - \$149,		
-	Under 25,000	\$25,000 - \$49,999	\$50,000 - \$74,999	\$75,000 - \$99,999	999	\$150,000 or more	
Q26. Your gender:							
Male	33.7%	41.1%	46.9%	51.6%	50.7%	64.3%	48.4%
Female	66.3%	58.9%	53.1%	48.4%	49.3%	35.7%	51.6%

Q27. Are you or other members of your household of Hispanic, Latino, or Spanish ancestry?

N=1046	Q25. Would you say your total annual household income is:					Total	
	Under 25,000	\$25,000 - \$49,999	\$50,000 - \$74,999	\$75,000 - \$99,999	\$100,000 - \$149, 999	\$150,000 or more	
Q27. Are you or other members of	your household of I	Hispanic, Latino, or	Spanish ancestry?			·	
Yes	8.5%	4.1%	6.2%	2.6%	3.9%	4.7%	4.4%
No	91.5%	95.9%	93.8%	97.4%	96.1%	95.3%	95.6%
Q28. Which of the following best describes your race? (Without "Not Provided)							
N=1046		Q25. Wou	ld you say your total	l annual household i			Total
	Under 25,000	\$25,000 - \$49,999	\$50,000 - \$74,999	\$75,000 - \$99,999	\$100,000 - \$149, 999	\$150,000 or more	
Q28. Which of the following best d	lescribes your race?						
African American (Non-							
Hispanic)	1.2%	2.3%	0.6%	1.6%	0.5%	1.5%	1.2%
White (Non-Hispanic)	89.3%	89.5%	92.8%	89.1%	95.2%	90.8%	90.4%
Native American	6.0%	3.5%	2.2%	3.6%	0.0%	1.5%	2.4%
Asian/Pacific Islander	6.0%	1.7%	0.6%	2.1%	1.0%	2.3%	1.9%
Other	2.4%	4.1%	2.8%	4.1%	2.4%	3.1%	3.0%

Q29. What is your current employment status?

N=1046		Total					
					\$100,000 - \$149,		
	Under 25,000	\$25,000 - \$49,999	\$50,000 - \$74,999	\$75,000 - \$99,999	999	\$150,000 or more	
Q29. What is your current employment status?							
Full time employment	20.2%	55.6%	68.0%	64.4%	75.4%	76.3%	62.2%
Part time employment	28.6%	11.1%	10.7%	6.8%	7.2%	6.9%	10.8%
Full-time student	7.1%	2.9%	0.6%	0.0%	0.0%	0.0%	1.3%
Full-time homemaker	2.4%	1.2%	2.2%	2.6%	3.4%	5.3%	2.9%
Unemployed	15.5%	1.8%	1.1%	1.6%	1.9%	0.8%	2.8%
Retired	26.2%	27.5%	17.4%	24.6%	12.1%	10.7%	20.0%

Q30. Where do you work?

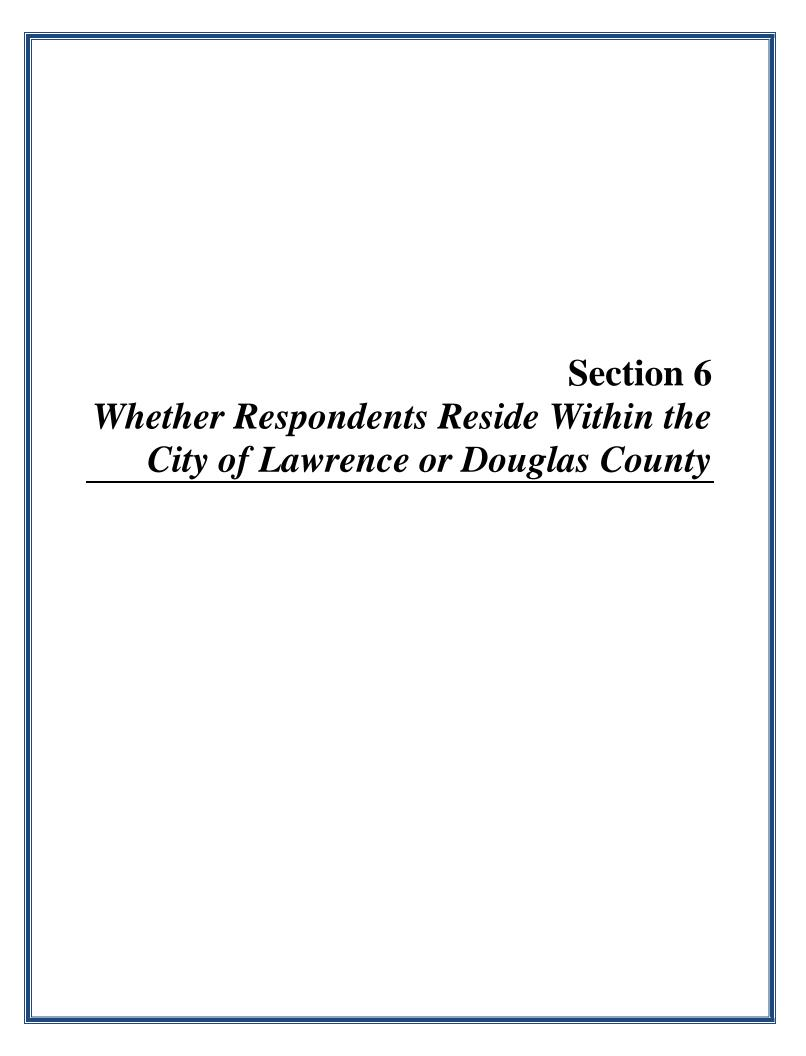
N=756	Q25. Would you say your total annual household income is:						Total
					\$100,000 - \$149,		
	Under 25,000	\$25,000 - \$49,999	\$50,000 - \$74,999	\$75,000 - \$99,999	999	\$150,000 or more	
Q30. Where do you work?							
City of Lawrence	82.9%	68.4%	62.9%	61.8%	52.6%	56.9%	61.6%
Douglas County outside of the City of Lawrence	4.9%	3.5%	14.3%	6.6%	7.0%	6.4%	7.5%
KC Metro area	4.9%	5.3%	8.6%	14.7%	17.0%	17.4%	12.7%
Topeka Metro area	4.9%	5.3%	8.6%	9.6%	19.9%	14.7%	11.5%
Other	7.3%	20.2%	10.7%	11.8%	8.8%	17.4%	12.4%

Q31. Which of the following best fits the type of work you do?

N=756	Q25. Would you say your total annual household income is:						Total
	Under 25,000	\$25,000 - \$49,999	\$50,000 - \$74,999		\$100,000 - \$149, 999	\$150,000 or more	
Q31. Which of the following best fits			φ30,000 φ71,777	φ10,000 φ33,333	777	\$150,000 of more	
Agriculture	2.4%	2.6%	3.6%	0.7%	2.9%	0.9%	2.2%
Administrative or Support	4.9%	7.0%	8.6%	5.9%	5.3%	2.8%	6.0%
Construction	2.4%	4.4%	4.3%	1.5%	0.6%	2.8%	2.6%
Manufacturing	4.9%	2.6%	5.0%	6.6%	1.8%	6.4%	4.4%
Wholesale Trade	0.0%	0.0%	0.7%	0.7%	0.0%	0.0%	0.3%
Food, Hospitality, Entertainment	19.5%	7.9%	0.7%	3.7%	0.6%	1.8%	3.4%
Retail	12.2%	8.8%	5.0%	3.7%	3.5%	3.7%	5.3%
Health Services	22.0%	13.2%	8.6%	11.8%	15.2%	20.2%	13.9%
Transportation and Warehousing	4.9%	3.5%	1.4%	2.2%	0.0%	0.0%	1.5%
Finance, Insurance, or Real Estate	2.4%	1.8%	4.3%	8.1%	8.8%	9.2%	6.0%
Professional Services	2.4%	3.5%	10.0%	10.3%	12.9%	17.4%	10.3%
Scientific or Technical Services	0.0%	8.8%	8.6%	4.4%	8.8%	7.3%	7.1%

Q31. Which of the following best fits the type of work you do?

N=756		Q25. Would you say your total annual household income is:					
		\$100,000 - \$149,					
	Under 25,000	\$25,000 - \$49,999 \$50,000	- \$74,999 \$75,000	- \$99,999	999	\$150,000 or more	
Q31. Which of the following best fits the type of work you do? (Cont.)							
Educational Services (Preschool-12th grade)	7.3%	11.4%	14.3%	12.5%	7.0%	0.9%	9.4%
Educational Services (University/College)	14.6%	11.4%	12.9%	12.5%	17.5%	13.8%	14.4%
Government	0.0%	2.6%	10.7%	5.1%	7.6%	1.8%	5.7%
Armed Services	0.0%	0.0%	0.0%	1.5%	0.6%	0.0%	0.4%
Other	7.3%	19.3%	7.1%	12.5%	12.3%	13.8%	12.3%



By City Residents and Residents Outside the City

Q1. For each of the following issues in the City of Lawrence and the Unincorporated Area of Douglas County, please rate whether you feel the issue is very important, somewhat important, not sure or not important by circling the number to the right of each issue:(Without ''Don't Know'')

N=1046		live in the City of Lawrence or the Unincorporated Area of Douglas County?				
	City of Lawrence	Unincorporated Area of Douglas County (Rural- Outside City Limits)				
Q1a. Maintaining rural character						
Very important	19.9%	63.1%	30.6%			
Somewhat important	44.5%	27.0%	40.2%			
Not sure	20.7%	6.7%	17.2%			
Not important	15.0%	3.2%	12.0%			
Q1b. Preserving historic buildings						
Very important	55.0%	44.6%	52.5%			
Somewhat important	36.4%	45.0%	38.5%			
Not sure	4.9%	5.6%	5.0%			
Not important	3.7%	4.8%	4.0%			

By City Residents and Residents Outside the City

Q1. For each of the following issues in the City of Lawrence and the Unincorporated Area of Douglas County, please rate whether you feel the issue is very important, somewhat important, not sure or not important by circling the number to the right of each issue:(Without ''Don't Know'')

N=1046	Do you live in the City of Law Area of Dougl	Total	
	City of Lawrence	Unincorporated Area of Douglas County (Rural- Outside City Limits)	
Q1c. Revitalization of older city	-center neighborhoods		
Very important	45.4%	27.2%	41.0%
Somewhat important	41.3%	44.4%	42.0%
Not sure	9.4%	20.0%	12.0%
Not important	3.9%	8.4%	5.0%
Q1d. Development of the Clinton	n Lake Area		
Very important	17.4%	15.5%	17.0%
Somewhat important	35.4%	30.7%	34.2%
Not sure	20.9%	23.5%	21.5%
Not important	26.3%	30.3%	27.3%

N=1046	Do you live in the City of Lawrence or the Unincorporated Area of Douglas County?		Total
	City of Lawrence	Unincorporated Area of Douglas County (Rural- Outside City Limits)	
Q1e. Quality housing for all incom	ne groups		
Very important	57.2%	43.8%	54.0%
Somewhat important	29.9%	31.1%	30.2%
Not sure	7.8%	12.4%	8.9%
Not important	5.1%	12.7%	6.9%
Q1f. Walking and biking trails			
Very important	50.1%	32.4%	45.8%
Somewhat important	37.8%	40.4%	38.4%
Not sure	5.7%	12.4%	7.4%
Not important	6.4%	14.8%	8.4%

N=1046	Do you live in the City of Lawrence or the Unincorporated Area of Douglas County?		Total
	City of Lawrence	Unincorporated Area of Douglas County (Rural- Outside City Limits)	
Q1g. Maintaining community identi	ty.		
Very important	51.8%	32.9%	47.2%
Somewhat important	32.7%	36.9%	33.7%
Not sure	12.8%	21.7%	15.0%
Not important	2.7%	8.4%	4.1%
Q1h. Downtown stability			
Very important	66.5%	43.0%	60.8%
Somewhat important	25.5%	34.3%	27.6%
Not sure	4.7%	11.2%	6.3%
Not important	3.3%	11.6%	5.3%

N=1046		Do you live in the City of Lawrence or the Unincorporated Area of Douglas County?	
	City of Lawrence	Unincorporated Area of Douglas County (Rural- Outside City Limits)	
Q1i. Transportation alternatives	to the car		
Very important	42.7%	29.1%	39.4%
Somewhat important	35.2%	29.9%	33.9%
Not sure	10.2%	18.3%	12.2%
Not important	11.8%	22.7%	14.5%
Q1j. Availability of arts and cult	tural opportunities		
Very important	43.8%	22.0%	38.6%
Somewhat important	40.5%	43.6%	41.3%
Not sure	9.0%	17.2%	11.0%
Not important	6.6%	17.2%	9.2%

N=1046	Do you live in the City of Lawrence or the Unincorporated Area of Douglas County? Unincorporated Area of Douglas County (Rural- City of Lawrence Outside City Limits)		Total		
Q1k. Appearance of multi-family re	esidential developments				
Very important	25.4%	24.9%	25.3%		
Somewhat important	42.0%	36.9%	40.8%		
Not sure	20.5%	23.3%	21.2%		
Not important	12.1%	14.9%	12.7%		
Q11. Incorporating natural areas into development projects					
Very important	43.9%	38.0%	42.5%		
Somewhat important	32.5%	32.8%	32.6%		
Not sure	13.0%	17.6%	14.1%		
Not important	10.6%	11.6%	10.8%		

N=1046		Do you live in the City of Lawrence or the Unincorporated Area of Douglas County?	
	City of Lawrence	Unincorporated Area of Douglas County (Rural- Outside City Limits)	
Q1m. Creating employment oppo	ortunities		
Very important	74.9%	69.4%	73.6%
Somewhat important	19.4%	26.6%	21.1%
Not sure	4.0%	0.8%	3.2%
Not important	1.8%	3.2%	2.1%
Q1n. Parks, recreation, open space	e <u>e</u>		
Very important	61.7%	46.4%	58.0%
Somewhat important	32.5%	44.8%	35.5%
Not sure	4.5%	4.8%	4.6%
Not important	1.3%	4.0%	1.9%

N=1046		Do you live in the City of Lawrence or the Unincorporated Area of Douglas County?	
	City of Lawrence	Unincorporated Area of Douglas County (Rural- Outside City Limits)	
Q1o. Protecting high value farmla	<u>nd</u>		
Very important	39.4%	62.5%	45.0%
Somewhat important	32.8%	22.5%	30.3%
Not sure	19.8%	8.7%	17.1%
Not important	8.0%	6.3%	7.6%
Q1p. Appearance of commercial a	<u>ureas</u>		
Very important	31.3%	30.3%	31.1%
Somewhat important	51.1%	51.0%	51.1%
Not sure	12.9%	12.4%	12.7%
Not important	4.7%	6.4%	5.1%

N=1046	Do you live in the City of Lawrence or the Unincorporated Area of Douglas County?		Total
	City of Lawrence	Unincorporated Area of Douglas County (Rural- Outside City Limits)	
Q1q. Managing future growth			
Very important	60.4%	52.6%	58.5%
Somewhat important	30.7%	35.5%	31.9%
Not sure	6.4%	7.6%	6.6%
Not important	2.5%	4.4%	3.0%
Q1r. Activities and housing for the	Retirement Community		
Very important	29.2%	28.9%	29.2%
Somewhat important	47.1%	48.6%	47.5%
Not sure	16.5%	14.9%	16.1%
Not important	7.2%	7.6%	7.3%

N=1046	•	Do you live in the City of Lawrence or the Unincorporated Area of Douglas County?	
	City of Lawrence	Unincorporated Area of Douglas County (Rural- Outside City Limits)	
Q1s. Other			
Very important	87.1%	80.5%	85.4%
Somewhat important	5.2%	12.2%	7.0%
Not sure	4.3%	2.4%	3.8%
Not important	3.4%	4.9%	3.8%

N=1046	Do you live in the City of Lawrence or the Unincorporated Area of Douglas County?		Total
	City of Lawrence	Unincorporated Area of Douglas County (Rural- Outside City Limits)	
Q2. Most Important			
Maintaining rural character	1.0%	18.5%	5.3%
Preserving historic buildings	4.8%	1.2%	3.9%
Revitalization of older city- center neighborhoods	3.9%	1.6%	3.3%
Development of the Clinton Lake Area	1.6%	0.4%	1.3%
Quality housing for all income groups	14.5%	8.3%	13.0%
Walking and biking trails	3.4%	2.0%	3.1%
Maintaining community identity	6.2%	3.1%	5.4%
Downtown stability	11.9%	3.9%	9.9%
Transportation alternatives to the car	3.2%	0.8%	2.6%

N=1046	Do you live in the City of Lawrence or the Unincorporated Area of Douglas County?		Total
	City of Lawrence	Unincorporated Area of Douglas County (Rural- Outside City Limits)	
Q2. Most Important (Cont.)			
Availability of arts and cultural opportunities	1.3%	1.2%	1.2%
Appearance of multi-family residential developments	0.5%	0.4%	0.5%
Incorporating natural areas into development projects	1.4%	2.0%	1.5%
Creating employment opportunities	24.1%	24.8%	24.3%
Parks, recreation, open space	2.0%	0.8%	1.7%
Protecting high value farmland	1.5%	9.8%	3.5%
Appearance of commercial areas	0.8%	0.0%	0.6%
Managing future growth	6.9%	6.7%	6.9%
Activities and housing for the Retirement Community	1.5%	1.6%	1.5%
Other	4.8%	5.1%	4.9%
None chosen ©Leisure Vision/ETC Institute	4.7% e for the City of Lawrence & D	7.9% ouglas County	5.4%

N=1046	Do you live in the City of Lawrence or the Unincorporated Area of Douglas County?		Total
	City of Lawrence	Unincorporated Area of Douglas County (Rural- Outside City Limits)	
Q2. 3rd Important			
Maintaining rural character	0.8%	5.9%	2.0%
Preserving historic buildings	3.5%	3.9%	3.6%
Revitalization of older city- center neighborhoods	4.9%	3.5%	4.6%
Development of the Clinton Lake Area	1.8%	3.1%	2.1%
Quality housing for all income groups	6.1%	5.1%	5.8%
Walking and biking trails	7.1%	3.5%	6.2%
Maintaining community identity	4.4%	1.6%	3.7%
Downtown stability	9.8%	8.7%	9.6%
Transportation alternatives to the car	6.3%	5.9%	6.2%

N=1046	Do you live in the City of Lawrence or the Unincorporated Area of Douglas County?		Total
	City of Lawrence	Unincorporated Area of Douglas County (Rural-Outside City Limits)	
Q2. 3rd Important (Cont.)			
Availability of arts and cultural opportunities	5.4%	2.0%	4.6%
Appearance of multi-family residential developments	1.4%	0.8%	1.2%
Incorporating natural areas into development projects	5.1%	3.1%	4.6%
Creating employment opportunities	9.6%	10.6%	9.8%
Parks, recreation, open space	8.0%	6.3%	7.6%
Protecting high value farmland	4.4%	9.8%	5.7%
Appearance of commercial areas	3.3%	2.8%	3.2%
Managing future growth	9.0%	9.1%	9.0%
Activities and housing for the Retirement Community	1.6%	3.1%	2.0%
Other	0.8%	0.8%	0.8%
None chosen ©Leisure Vision/ETC Institute	6.8% e for the City of Lawrence & D	10.2% ouglas County	7.6%

N=1046	Do you live in the City of Lawrence or the Unincorporated Area of Douglas County?		Total
	City of Lawrence	Unincorporated Area of Douglas County (Rural- Outside City Limits)	
Q2. 4th Important			
Maintaining rural character	1.1%	8.3%	2.9%
Preserving historic buildings	4.7%	4.7%	4.7%
Revitalization of older city- center neighborhoods	5.1%	3.9%	4.8%
Development of the Clinton Lake Area	2.9%	2.0%	2.7%
Quality housing for all income groups	5.6%	3.9%	5.2%
Walking and biking trails	5.1%	3.5%	4.7%
Maintaining community identity	5.3%	3.5%	4.9%
Downtown stability	6.4%	2.8%	5.5%
Transportation alternatives to the car	4.5%	3.9%	4.4%

N=1046	Do you live in the City of Lawrence or the Unincorporated Area of Douglas County?		Total
	City of Lawrence	Unincorporated Area of Douglas County (Rural-Outside City Limits)	
Q2. 4th Important (Cont.)			
Availability of arts and cultural opportunities	7.1%	3.1%	6.1%
Appearance of multi-family residential developments	2.9%	2.0%	2.7%
Incorporating natural areas into development projects	5.2%	3.1%	4.7%
Creating employment opportunities	6.7%	9.4%	7.4%
Parks, recreation, open space	7.6%	6.3%	7.3%
Protecting high value farmland	3.7%	7.9%	4.7%
Appearance of commercial areas	2.5%	2.8%	2.6%
Managing future growth	9.8%	11.8%	10.3%
Activities and housing for the Retirement Community	3.8%	3.9%	3.8%
Other	1.4%	2.4%	1.6%
None chosen ©Leisure Vision/ETC Institut	8.7% e for the City of Lawrence & Do	10.6% ouglas County	9.2%

N=1046	Do you live in the City of Lawrence or the Unincorporated Area of Douglas County?		Total
	City of Lawrence	Unincorporated Area of Douglas County (Rural- Outside City Limits)	
Q2. Most Important			
Maintaining rural character	4.7%	41.7%	13.7%
Preserving historic buildings	16.2%	14.6%	15.8%
Revitalization of older city- center neighborhoods	18.9%	10.6%	16.9%
Development of the Clinton Lake Area	8.6%	9.8%	8.9%
Quality housing for all income groups	37.0%	24.0%	33.8%
Walking and biking trails	21.1%	11.8%	18.8%
Maintaining community identity	20.5%	11.0%	18.2%
Downtown stability	43.1%	24.4%	38.5%
Transportation alternatives to the car	19.6%	15.7%	18.6%

N=1046	Do you live in the City of Lawrence or the Unincorporated Area of Douglas County?		Total
	City of Lawrence	Unincorporated Area of Douglas County (Rural- Outside City Limits)	
Q2. Most Important (Cont.)			
Availability of arts and cultural opportunities	17.7%	7.5%	15.2%
Appearance of multi-family residential developments	6.2%	5.9%	6.1%
Incorporating natural areas into development projects	13.3%	11.4%	12.8%
Creating employment opportunities	54.3%	58.7%	55.4%
Parks, recreation, open space	23.6%	18.1%	22.3%
Protecting high value farmland	12.2%	37.4%	18.4%
Appearance of commercial areas	8.0%	5.9%	7.5%
Managing future growth	32.3%	33.1%	32.5%
Activities and housing for the Retirement Community	9.1%	12.6%	9.9%
Other	8.3%	8.7%	8.4%
None chosen ©Leisure Vision/ETC Institute	4.7% e for the City of Lawrence & D	7.9% ouglas County	5.4%

N=1046	Do you live in the City of Lawrence or the Unincorporated Area of Douglas County?		Total
- -	City of Lawrence	Unincorporated Area of Douglas County (Rural- Outside City Limits)	
Q3a. A stronger community identity			
Strongly agree	18.1%	15.6%	17.5%
Agree	43.6%	37.3%	42.1%
Neutral	34.2%	38.1%	35.1%
Disagree	3.1%	7.4%	4.1%
Strongly disagree	1.0%	1.6%	1.2%
Q3b. More attractive City entrances			
Strongly agree	12.1%	10.9%	11.8%
Agree	35.5%	35.9%	35.6%
Neutral	39.6%	40.3%	39.8%
Disagree	11.0%	7.3%	10.1%
Strongly disagree	1.8%	5.6%	2.7%

N=1046	Do you live in the City of Lawrence or the Unincorporated Area of Douglas County?		Total
	City of Lawrence	Unincorporated Area of Douglas County (Rural- Outside City Limits)	
Q3c. More parks and open space			
Strongly agree	25.5%	16.3%	23.3%
Agree	46.9%	41.9%	45.7%
Neutral	23.2%	33.3%	25.6%
Disagree	3.3%	5.3%	3.8%
Strongly disagree	1.0%	3.3%	1.6%
Q3d. More sidewalks, walking pat	hs, and trails		
Strongly agree	39.0%	20.9%	34.7%
Agree	37.0%	36.1%	36.8%
Neutral	18.1%	30.1%	21.0%
Disagree	4.5%	8.4%	5.4%
Strongly disagree	1.4%	4.4%	2.1%

N=1046		Do you live in the City of Lawrence or the Unincorporated Area of Douglas County?	
	City of Lawrence	Unincorporated Area of Douglas County (Rural- Outside City Limits)	
Q3e. More bicycle paths and ro	<u>utes</u>		
Strongly agree	35.1%	18.5%	31.1%
Agree	30.8%	28.5%	30.2%
Neutral	24.6%	34.5%	27.0%
Disagree	7.1%	11.6%	8.2%
Strongly disagree	2.4%	6.8%	3.5%
Q3f. More restaurants, entertain	ment and cultural activities downtown	<u>1</u>	
Strongly agree	16.1%	6.8%	13.9%
Agree	31.7%	30.0%	31.3%
Neutral	37.1%	36.4%	36.9%
Disagree	12.0%	19.6%	13.9%
Strongly disagree	3.1%	7.2%	4.1%

N=1046	Do you live in the City of Lawrence or the Unincorporated Area of Douglas County?		Total
	City of Lawrence	Unincorporated Area of Douglas County (Rural- Outside City Limits)	
Q3g. More housing in and aroun	nd downtown		
Strongly agree	10.0%	4.8%	8.7%
Agree	24.9%	17.6%	23.1%
Neutral	44.6%	48.0%	45.4%
Disagree	16.2%	21.6%	17.5%
Strongly disagree	4.3%	8.0%	5.2%
Q3h. More affordable housing w	vithin the City		
Strongly agree	39.1%	22.9%	35.2%
Agree	32.4%	42.2%	34.8%
Neutral	22.1%	26.9%	23.2%
Disagree	4.6%	6.0%	5.0%
Strongly disagree	1.8%	2.0%	1.8%

N=1046	Do you live in the City of Lawrence or the Unincorporated Area of Douglas County?		Total
	City of Lawrence	Unincorporated Area of Douglas County (Rural- Outside City Limits)	
Q3i. More employment opportunit	<u>ties</u>		
Strongly agree	62.4%	58.6%	61.5%
Agree	28.2%	33.5%	29.4%
Neutral	7.5%	7.2%	7.4%
Disagree	1.1%	0.4%	1.0%
Strongly disagree	0.8%	0.4%	0.7%
Q3j. Better protection of natural re	<u>esources</u>		
Strongly agree	39.1%	39.9%	39.3%
Agree	38.3%	37.9%	38.2%
Neutral	18.4%	17.3%	18.2%
Disagree	2.7%	3.6%	2.9%
Strongly disagree	1.5%	1.2%	1.5%

N=1046	Do you live in the City of Lawrence or the Unincorporated Area of Douglas County?		Total
	City of Lawrence	Unincorporated Area of Douglas County (Rural- Outside City Limits)	
Q3k. Expanded public transportation	<u>on</u>		
Strongly agree	28.1%	15.9%	25.2%
Agree	29.4%	26.4%	28.7%
Neutral	28.3%	37.8%	30.5%
Disagree	7.9%	11.8%	8.9%
Strongly disagree	6.3%	8.1%	6.7%
Q31. More recreational opportuniti	ies around Clinton Lake		
Strongly agree	14.8%	11.6%	14.1%
Agree	26.6%	26.1%	26.5%
Neutral	40.0%	36.9%	39.2%
Disagree	13.0%	18.1%	14.2%
Strongly disagree	5.6%	7.2%	6.0%

N=1046	Do you live in the City of Lawrence or the Unincorporated Area of Douglas County?		Total
-	City of Lawrence	Unincorporated Area of Douglas County (Rural- Outside City Limits)	
Q3m. More activities for teenagers			
Strongly agree	20.9%	16.9%	19.9%
Agree	37.6%	40.6%	38.3%
Neutral	36.3%	36.1%	36.3%
Disagree	3.6%	4.4%	3.8%
Strongly disagree	1.7%	2.0%	1.7%
Q3n. More activities for seniors			
Strongly agree	13.1%	17.4%	14.2%
Agree	37.1%	39.7%	37.7%
Neutral	44.3%	36.4%	42.4%
Disagree	4.3%	4.5%	4.4%
Strongly disagree	1.1%	2.0%	1.4%

N=1046	Do you live in the City of Lawrence or the Unincorporated Area of Douglas County?		Total
_ 	City of Lawrence	Unincorporated Area of Douglas County (Rural- Outside City Limits)	
Q3o. Improved access to local foods			
Strongly agree	24.5%	20.6%	23.6%
Agree	38.0%	35.6%	37.4%
Neutral	31.1%	34.8%	32.0%
Disagree	4.6%	5.3%	4.8%
Strongly disagree	1.8%	3.6%	2.2%
Q3p. Better management of growth			
Strongly agree	36.9%	36.0%	36.7%
Agree	34.2%	37.2%	34.9%
Neutral	23.4%	19.6%	22.5%
Disagree	4.1%	5.2%	4.4%
Strongly disagree	1.4%	2.0%	1.6%

N=1046	Do you live in the City of Lawrence or the Unincorporated Area of Douglas County?		Total
	City of Lawrence	Unincorporated Area of Douglas County (Rural- Outside City Limits)	
Q3q. Maintaining the rural chara	acter of the County		
Strongly agree	14.6%	47.2%	22.5%
Agree	36.2%	32.0%	35.2%
Neutral	36.7%	17.6%	32.1%
Disagree	10.1%	2.4%	8.2%
Strongly disagree	2.4%	0.8%	2.0%
Q3r. New or expanded conferen	ce space		
Strongly agree	5.1%	5.2%	5.2%
Agree	20.1%	17.3%	19.4%
Neutral	48.5%	50.4%	49.0%
Disagree	19.6%	19.0%	19.4%
Strongly disagree	6.7%	8.1%	7.0%

N=1046	Do you live in the City of Lawrence or the Unincorporated Area of Douglas County?		Total
	City of Lawrence	Unincorporated Area of Douglas County (Rural- Outside City Limits)	
Q3s. Multi-use neighborhoods			
Strongly agree	8.9%	3.6%	7.6%
Agree	32.3%	24.3%	30.3%
Neutral	44.9%	55.1%	47.4%
Disagree	11.6%	10.1%	11.3%
Strongly disagree	2.3%	6.9%	3.4%
Q3t. Riverfront development with	a mix of uses, public-access and ac	<u>ctivities</u>	
Strongly agree	22.8%	14.1%	20.7%
Agree	40.8%	36.5%	39.7%
Neutral	29.0%	38.2%	31.2%
Disagree	4.4%	8.8%	5.4%
Strongly disagree	3.1%	2.4%	2.9%

N=1046	Do you live in the City of Lawrence or the Unincorporated Area of Douglas County?		Total
	City of Lawrence	Unincorporated Area of Douglas County (Rural- Outside City Limits)	
Q3u. More arts and cultural oppor	<u>rtunities</u>		
Strongly agree	19.0%	7.6%	16.2%
Agree	39.4%	32.1%	37.7%
Neutral	31.9%	40.2%	33.9%
Disagree	7.4%	11.6%	8.4%
Strongly disagree	2.3%	8.4%	3.8%
Q3v. Development of the commu	nications network (fiber)		
Strongly agree	34.1%	29.1%	32.9%
Agree	31.7%	34.0%	32.2%
Neutral	28.6%	31.2%	29.2%
Disagree	4.2%	3.6%	4.1%
Strongly disagree	1.4%	2.0%	1.6%

N=1046	Do you live in the City of Lawrence or the Unincorporated Area of Douglas County?		Total
	City of Lawrence	Unincorporated Area of Douglas County (Rural- Outside City Limits)	
Q3w. Stronger retirement community	<u>Y</u>		
Strongly agree	14.1%	15.7%	14.5%
Agree	31.5%	38.6%	33.2%
Neutral	47.0%	40.6%	45.4%
Disagree	5.8%	3.6%	5.3%
Strong disagree	1.7%	1.6%	1.7%
Q3x. Other			
Strongly agree	74.1%	69.2%	72.9%
Agree	8.6%	3.8%	7.5%
Neutral	12.3%	15.4%	13.1%
Disagree	1.2%	0.0%	0.9%
Strongly disagree	3.7%	11.5%	5.6%

N=1046	Do you live in the City of Law Area of Dougl		Total
	City of Lawrence	Unincorporated Area of Douglas County (Rural- Outside City Limits)	
Q4. Best Represent			
A stronger community identity	3.7%	3.1%	3.5%
More attractive City entrances	1.3%	1.2%	1.2%
More parks and open space	3.0%	1.6%	2.7%
More sidewalks, walking paths, and trails	5.2%	1.6%	4.3%
More bicycle paths and routes	1.3%	1.6%	1.3%
More restaurants, entertainment and cultural activities downtown	2.8%	2.8%	2.8%
More housing in and around downtown	1.5%	1.6%	1.5%
More affordable housing within the City	11.2%	4.3%	9.6%

N=1046	Do you live in the City of Lawrence or the Unincorporated Area of Douglas County?		Total
	City of Lawrence	Unincorporated Area of Douglas County (Rural- Outside City Limits)	
Q4. Best Represent (Cont.)			
More employment opportunities	28.2%	28.3%	28.2%
Better protection of natural resources	3.8%	7.1%	4.6%
Expanded public transportation	2.0%	1.2%	1.8%
More recreational opportunities around Clinton			
Lake	1.4%	1.2%	1.3%
More activities for teenagers	2.4%	1.2%	2.1%
More activities for seniors	0.3%	0.8%	0.4%
Improved access to local foods	1.6%	0.0%	1.2%
Better management of growth	8.0%	7.5%	7.8%
Maintaining the rural character of the County	1.1%	12.2%	3.8%

N=1046	Do you live in the City of Law Area of Doug		Total
	City of Lawrence	Unincorporated Area of Douglas County (Rural- Outside City Limits)	
Q4. Best Represent (Cont.)			
New or expanded conference space	0.1%	0.0%	0.1%
Multi-use neighborhoods	0.8%	0.8%	0.8%
Riverfront development with a mix of uses, public-access and activities	1.5%	0.8%	1.3%
More arts and cultural opportunities	1.3%	1.2%	1.2%
Development of the communications network (fiber)	5.6%	2.8%	4.9%
Stronger retirement community	1.1%	3.1%	1.6%
Other	4.9%	3.5%	4.6%
No response	6.1%	10.6%	7.2%

N=1046	Do you live in the City of Law Area of Dougl		Total
	City of Lawrence	Unincorporated Area of Douglas County (Rural- Outside City Limits)	
Q4, 2nd Best Represent			
A stronger community identity	1.6%	2.8%	1.9%
More attractive City entrances	1.6%	0.8%	1.4%
More parks and open space	3.3%	2.4%	3.1%
More sidewalks, walking paths, and trails	5.7%	4.3%	5.4%
More bicycle paths and routes	5.8%	2.4%	5.0%
More restaurants, entertainment and cultural activities downtown	2.9%	1.2%	2.5%
More housing in and around downtown	2.1%	1.2%	1.9%
More affordable housing within the City	11.1%	6.7%	10.0%

N=1046	Do you live in the City of Lawrence or the Unincorporated Area of Douglas County?		Total
	City of Lawrence	Unincorporated Area of Douglas County (Rural- Outside City Limits)	
Q4, 2nd Best Represent (Cont.)			
More employment opportunities	13.5%	12.2%	13.2%
Better protection of natural resources	5.6%	8.7%	6.3%
Expanded public transportation	5.2%	1.6%	4.3%
More recreational opportunities around Clinton			
Lake	2.8%	4.3%	3.2%
More activities for teenagers	4.3%	3.5%	4.1%
More activities for seniors	1.3%	3.5%	1.8%
Improved access to local foods	2.8%	2.4%	2.7%
Better management of growth	7.4%	9.8%	8.0%
Maintaining the rural character of the County	1.8%	11.4%	4.1%

N=1046	Do you live in the City of Lawrence or the Unincorporated Area of Douglas County?		Total
	City of Lawrence	Unincorporated Area of Douglas County (Rural- Outside City Limits)	
Q4, 2nd Best Represent (Cont.)			
New or expanded conference space	1.0%	0.8%	1.0%
Multi-use neighborhoods	0.8%	0.4%	0.7%
Riverfront development with a mix of uses, public-access and activities	4.3%	2.0%	3.7%
More arts and cultural opportunities	1.3%	0.8%	1.1%
Development of the communications network (fiber)	4.4%	3.1%	4.1%
Stronger retirement community	1.8%	2.0%	1.8%
Other	0.6%	0.4%	0.6%
No response	7.1%	11.4%	8.1%

N=1046		Do you live in the City of Lawrence or the Unincorporated Area of Douglas County?	
	City of Lawrence	Unincorporated Area of Douglas County (Rural- Outside City Limits)	
Q4. 3rd Best Represent			
A stronger community identity	1.9%	1.2%	1.7%
More attractive City entrances	2.4%	3.1%	2.6%
More parks and open space	3.3%	1.6%	2.9%
More sidewalks, walking paths, and trails	8.0%	1.6%	6.4%
More bicycle paths and routes	3.9%	2.8%	3.6%
More restaurants, entertainment and cultural activities downtown	3.0%	1.6%	2.7%
More housing in and around downtown	2.1%	0.4%	1.7%
More affordable housing within the City	4.3%	4.3%	4.3%

N=1046	Do you live in the City of Lawrence or the Unincorporated Area of Douglas County?		Total
	City of Lawrence	Unincorporated Area of Douglas County (Rural- Outside City Limits)	
Q4. 3rd Best Represent (Cont.)			
More employment opportunities	7.6%	11.8%	8.6%
Better protection of natural resources	5.4%	6.7%	5.7%
Expanded public transportation	4.8%	3.1%	4.4%
More recreational opportunities around Clinton			
Lake	2.4%	3.5%	2.7%
More activities for teenagers	4.3%	5.1%	4.5%
More activities for seniors	3.0%	2.4%	2.9%
Improved access to local foods	3.5%	2.8%	3.3%
Better management of growth	7.3%	9.8%	7.9%
Maintaining the rural character of the County	1.5%	9.1%	3.3%

N=1046	Do you live in the City of Lawrence or the Unincorporated Area of Douglas County?		Total
	City of Lawrence	Unincorporated Area of Douglas County (Rural- Outside City Limits)	
Q4. 3rd Best Represent (Cont.)			
New or expanded conference space	1.4%	0.4%	1.1%
Multi-use neighborhoods	2.5%	1.2%	2.2%
Riverfront development with a mix of uses, public-access and activities	5.2%	2.8%	4.6%
More arts and cultural opportunities	3.4%	1.2%	2.9%
Development of the communications network (fiber)	6.7%	6.3%	6.6%
Stronger retirement community	1.9%	3.1%	2.2%
Other	0.6%	0.8%	0.7%
No response	9.5%	13.4%	10.4%

N=1046	Do you live in the City of Law Area of Dougl		Total
	City of Lawrence	Unincorporated Area of Douglas County (Rural- Outside City Limits)	
Q4. 4th Best Represent			
A stronger community identity	1.5%	1.6%	1.5%
More attractive City entrances	2.5%	3.5%	2.8%
More parks and open space	3.2%	2.0%	2.9%
More sidewalks, walking paths, and trails	5.4%	2.4%	4.7%
More bicycle paths and routes	5.3%	2.0%	4.5%
More restaurants, entertainment and cultural activities downtown	2.9%	0.8%	2.4%
More housing in and around downtown	1.3%	1.2%	1.2%
More affordable housing within the City	6.1%	4.7%	5.7%

N=1046	Do you live in the City of Lawrence or the Unincorporated Area of Douglas County?		Total
	City of Lawrence	Unincorporated Area of Douglas County (Rural- Outside City Limits)	
Q4. 4th Best Represent (Cont.)			
More employment opportunities	4.0%	5.9%	4.5%
Better protection of natural resources	5.8%	5.5%	5.7%
Expanded public transportation	3.8%	3.1%	3.6%
More recreational opportunities around Clinton			
Lake	3.0%	1.2%	2.6%
More activities for teenagers	4.4%	3.5%	4.2%
More activities for seniors	1.6%	2.8%	1.9%
Improved access to local foods	3.9%	4.3%	4.0%
Better management of growth	6.2%	7.1%	6.4%
Maintaining the rural character of the County	2.8%	6.7%	3.7%

N=1046	Do you live in the City of Lawrence or the Unincorporated Area of Douglas County?		Total
	City of Lawrence	Unincorporated Area of Douglas County (Rural- Outside City Limits)	
Q4. 4th Best Represent (Cont.)			
New or expanded conference space	1.9%	2.0%	1.9%
Multi-use neighborhoods	1.5%	0.8%	1.3%
Riverfront development with a mix of uses, public-access and activities	6.3%	8.3%	6.8%
More arts and cultural opportunities	3.9%	2.4%	3.5%
Development of the communications network (fiber)	5.1%	6.3%	5.4%
Stronger retirement community	3.2%	3.1%	3.2%
Other	1.0%	1.2%	1.1%
No response	13.4%	17.7%	14.4%

N=1046	Do you live in the City of Law Area of Dougl		Total
	City of Lawrence	Unincorporated Area of Douglas County (Rural- Outside City Limits)	
Q4. Best Represent			
A stronger community identity	8.7%	8.7%	8.7%
More attractive City entrances	7.8%	8.7%	8.0%
More parks and open space	12.8%	7.5%	11.5%
More sidewalks, walking paths, and trails	24.2%	9.8%	20.7%
More bicycle paths and routes	16.3%	8.7%	14.4%
More restaurants, entertainment and cultural activities downtown	11.6%	6.3%	10.3%
More housing in and around downtown	7.1%	4.3%	6.4%
More affordable housing within the City	32.7%	20.1%	29.6%

N=1046	Do you live in the City of Lawrence or the Unincorporated Area of Douglas County?		Total
	City of Lawrence	Unincorporated Area of Douglas County (Rural- Outside City Limits)	
Q4. Best Represent (Cont.)			
More employment opportunities	53.3%	58.3%	54.5%
Better protection of natural resources	20.6%	28.0%	22.4%
Expanded public transportation	15.8%	9.1%	14.1%
More recreational opportunities around Clinton			
Lake	9.6%	10.2%	9.8%
More activities for teenagers	15.4%	13.4%	14.9%
More activities for seniors	6.2%	9.4%	7.0%
Improved access to local foods	11.9%	9.4%	11.3%
Better management of growth	28.9%	34.3%	30.2%
Maintaining the rural character of the County	7.2%	39.4%	15.0%

N=1046	Do you live in the City of Lawrence or the Unincorporated Area of Douglas County?		Total
	City of Lawrence	Unincorporated Area of Douglas County (Rural- Outside City Limits)	
Q4. Best Represent (Cont.)			
New or expanded conference space	4.4%	3.1%	4.1%
Multi-use neighborhoods	5.6%	3.1%	5.0%
Riverfront development with a mix of uses, public-access and activities	17.3%	13.8%	16.4%
More arts and cultural opportunities	9.8%	5.5%	8.8%
Development of the communications network (fiber)	21.7%	18.5%	20.9%
Stronger retirement community	8.0%	11.4%	8.8%
Other	7.2%	5.9%	6.9%
No response	6.1%	10.6%	7.2%

N=1046	Do you live in the City of Lawrence or the Unincorporated Area of Douglas County?		Total
	City of Lawrence	Unincorporated Area of Douglas County (Rural- Outside City Limits)	
Q5a. Availability of arts, music a	nd cultural amenities		
Major strength	39.2%	21.8%	35.0%
Strength	46.3%	44.8%	45.9%
Neutral	12.9%	29.0%	16.8%
Weakness	1.5%	4.0%	2.1%
Major weakness	0.1%	0.4%	0.2%
Q5b. Availability of retail choices	<u>s</u>		
Major strength	7.1%	4.8%	6.5%
Strength	38.7%	39.0%	38.8%
Neutral	30.1%	27.7%	29.5%
Weakness	19.6%	24.1%	20.7%
Major weakness	4.5%	4.4%	4.5%

N=1046	Do you live in the City of Lawrence or the Unincorporated Area of Douglas County?		Total
- -	City of Lawrence	Unincorporated Area of Douglas County (Rural- Outside City Limits)	
Q5c. Existing sidewalk network			
Major strength	4.4%	2.4%	3.9%
Strength	31.1%	32.1%	31.4%
Neutral	39.8%	50.4%	42.4%
Weakness	21.5%	13.0%	19.5%
Major weakness	3.2%	2.0%	2.9%
Q5d. Protection of natural resources			
Major strength	3.4%	4.1%	3.5%
Strength	25.4%	27.8%	26.0%
Neutral	56.1%	47.8%	54.1%
Weakness	13.3%	18.0%	14.4%
Major weakness	1.9%	2.4%	2.1%

N=1046	Do you live in the City of Lawrence or the Unincorporated Area of Douglas County?		Total
	City of Lawrence	Unincorporated Area of Douglas County (Rural- Outside City Limits)	
Q5e. Public transportation			
Major strength	5.4%	3.2%	4.9%
Strength	33.8%	30.4%	33.0%
Neutral	42.8%	47.8%	44.0%
Weakness	15.7%	14.6%	15.5%
Major weakness	2.3%	4.0%	2.7%
Q5f. Character of neighborhoods			
Major strength	10.4%	5.2%	9.2%
Strength	48.0%	35.9%	45.1%
Neutral	30.5%	46.8%	34.4%
Weakness	10.4%	10.9%	10.5%
Major weakness	0.6%	1.2%	0.8%

N=1046		Do you live in the City of Lawrence or the Unincorporated Area of Douglas County?	
	City of Lawrence	Unincorporated Area of Douglas County (Rural- Outside City Limits)	
Q5g. Availability of housing choice	<u>ces</u>		
Major strength	5.5%	2.0%	4.7%
Strength	26.8%	24.4%	26.2%
Neutral	38.5%	46.3%	40.4%
Weakness	24.4%	23.2%	24.1%
Major weakness	4.7%	4.1%	4.6%
Q5h. Availability of parks and ope	en space		
Major strength	14.7%	10.1%	13.5%
Strength	58.1%	48.4%	55.8%
Neutral	21.1%	32.3%	23.8%
Weakness	5.4%	8.9%	6.2%
Major weakness	0.8%	0.4%	0.7%

N=1046	Do you live in the City of Lawrence or the Unincorporated Area of Douglas County?		Total
	City of Lawrence	Unincorporated Area of Douglas County (Rural- Outside City Limits)	
Q5i. Employment opportunities			
Major strength	3.6%	5.2%	4.0%
Strength	8.5%	12.9%	9.5%
Neutral	37.4%	30.9%	35.9%
Weakness	32.6%	34.5%	33.0%
Major weakness	17.9%	16.5%	17.6%
Q5j. Historic buildings and areas			
Major strength	15.6%	10.8%	14.5%
Strength	51.9%	45.4%	50.3%
Neutral	28.7%	37.8%	30.9%
Weakness	3.6%	5.2%	4.0%
Major weakness	0.1%	0.8%	0.3%

N=1046	Do you live in the City of Lawrence or the Unincorporated Area of Douglas County?		Total
	City of Lawrence	Unincorporated Area of Douglas County (Rural- Outside City Limits)	
Q5k. Rate of growth			
Major strength	3.5%	2.8%	3.3%
Strength	22.0%	23.6%	22.4%
Neutral	51.5%	46.7%	50.4%
Weakness	18.0%	19.5%	18.4%
Major weakness	4.9%	7.3%	5.5%
Q51. Unique local identity			
Major strength	38.1%	18.7%	33.5%
Strength	40.4%	44.7%	41.4%
Neutral	18.7%	32.5%	22.0%
Weakness	2.7%	3.7%	2.9%
Major weakness	0.1%	0.4%	0.2%

N=1046		Do you live in the City of Lawrence or the Unincorporated Area of Douglas County?	
	City of Lawrence	Unincorporated Area of Douglas County (Rural- Outside City Limits)	
Q5m. Opportunities for commun	nity involvement		
Major strength	21.5%	10.9%	19.0%
Strength	48.1%	41.3%	46.5%
Neutral	25.0%	37.7%	28.0%
Weakness	4.7%	8.9%	5.7%
Major weakness	0.6%	1.2%	0.8%
Q5n. Attention to environmenta	<u>l issues</u>		
Major strength	10.7%	9.7%	10.5%
Strength	38.8%	29.1%	36.4%
Neutral	37.3%	42.9%	38.7%
Weakness	11.0%	14.2%	11.8%
Major weakness	2.2%	4.0%	2.6%

N=1046	Do you live in the City of Lawrence or the Unincorporated Area of Douglas County?		Total
	City of Lawrence	Unincorporated Area of Douglas County (Rural- Outside City Limits)	
Q5o. Downtown			
Major strength	52.9%	31.3%	47.7%
Strength	34.3%	37.8%	35.1%
Neutral	9.2%	18.5%	11.5%
Weakness	3.1%	8.8%	4.5%
Major weakness	0.5%	3.6%	1.3%
Q5p. Population growth			
Major strength	4.5%	2.8%	4.1%
Strength	21.6%	26.4%	22.7%
Neutral	58.2%	53.7%	57.1%
Weakness	12.1%	11.8%	12.0%
Major weakness	3.6%	5.3%	4.0%

N=1046	Do you live in the City of Lawrence or the Unincorporated Area of Douglas County?		Total
	City of Lawrence	Unincorporated Area of Douglas County (Rural- Outside City Limits)	
Q5q. Presence of family farms			
Major strength	8.2%	17.7%	10.5%
Strength	34.1%	32.1%	33.6%
Neutral	43.7%	26.5%	39.5%
Weakness	10.9%	17.7%	12.6%
Major weakness	3.1%	6.0%	3.8%
Q5r. Quality of life			
Major strength	31.2%	20.9%	28.7%
Strength	53.3%	53.0%	53.3%
Neutral	12.2%	21.7%	14.5%
Weakness	2.4%	3.6%	2.7%
Major weakness	0.9%	0.8%	0.9%

N=1046	Do you live in the City of Lawrence or the Unincorporated Area of Douglas County?		Total
	City of Lawrence	Unincorporated Area of Douglas County (Rural- Outside City Limits)	
Q5s. Existing roadway network			
Major strength	4.6%	9.7%	5.8%
Strength	28.7%	32.7%	29.6%
Neutral	34.2%	23.4%	31.6%
Weakness	23.8%	24.6%	24.0%
Major weakness	8.7%	9.7%	9.0%
Q5t. Other			
Major strength	18.2%	0.0%	14.0%
Strength	6.5%	0.0%	5.0%
Neutral	9.1%	17.4%	11.0%
Weakness	16.9%	8.7%	15.0%
Major weakness	49.4%	73.9%	55.0%

N=1046	Do you live in the City of Lawrence or the Unincorporated Area of Douglas County?		Total
	City of Lawrence	Unincorporated Area of Douglas County (Rural- Outside City Limits)	
Q6. Most Important			
Availability of arts, music and cultural amenities	7.8%	8.3%	7.9%
Availability of retail choices	1.6%	2.0%	1.7%
Existing sidewalk network	1.0%	0.0%	0.8%
Protection of natural resources	3.7%	2.4%	3.3%
Public transportation	2.4%	1.6%	2.2%
Character of neighborhoods	1.9%	1.2%	1.7%
Availability of housing choices	4.2%	0.8%	3.3%
Availability of parks and open space	2.1%	2.4%	2.2%
Employment opportunities	10.0%	11.8%	10.4%

N=1046	Do you live in the City of Lawrence or the Unincorporated Area of Douglas County?		Total
	City of Lawrence	Unincorporated Area of Douglas County (Rural- Outside City Limits)	
Q6. Most Important (Cont.)			
Historic buildings and areas	1.3%	2.0%	1.4%
Rate of growth	1.0%	1.6%	1.1%
Unique local identity	13.3%	8.7%	12.1%
Opportunities for community involvement	1.5%	1.6%	1.5%
Attention to environmental issues	1.8%	0.8%	1.5%
Downtown	15.4%	10.6%	14.2%
Population growth	0.1%	0.4%	0.2%
Presence of family farms	0.9%	5.5%	2.0%
Quality of life	10.7%	12.6%	11.2%
Existing roadway network	4.2%	5.1%	4.4%
Other	2.1%	1.6%	2.0%
No response	13.0%	19.3%	14.5%

N=1046	Do you live in the City of Lawrence or the Unincorporated Area of Douglas County?		Total
	City of Lawrence	Unincorporated Area of Douglas County (Rural- Outside City Limits)	
Q6. 2nd Important			
Availability of arts, music and cultural amenities	6.2%	4.7%	5.8%
Availability of retail choices	2.4%	3.5%	2.7%
Existing sidewalk network	1.8%	1.2%	1.6%
Protection of natural resources	2.3%	2.8%	2.4%
Public transportation	2.9%	1.2%	2.5%
Character of neighborhoods	3.8%	2.4%	3.4%
Availability of housing choices	4.8%	2.8%	4.3%
Availability of parks and open space	3.5%	4.3%	3.7%
Employment opportunities	8.6%	6.7%	8.1%

N=1046	Do you live in the City of Law Area of Dougl		Total
	City of Lawrence	Unincorporated Area of Douglas County (Rural- Outside City Limits)	
Q6. 2nd Important (Cont.)			
Historic buildings and areas	3.8%	2.8%	3.5%
Rate of growth	1.6%	0.8%	1.4%
Unique local identity	7.8%	8.7%	8.0%
Opportunities for community involvement	4.3%	1.6%	3.6%
Attention to environmental issues	1.3%	3.1%	1.7%
Downtown	14.9%	13.0%	14.4%
Population growth	0.9%	0.8%	0.9%
Presence of family farms	1.1%	7.1%	2.6%
Quality of life	10.7%	8.3%	10.1%
Existing roadway network	1.6%	3.1%	2.0%
Other	0.5%	0.4%	0.5%
No response	15.2%	20.9%	16.5%

N=1046	Do you live in the City of Lawrence or the Unincorporated Area of Douglas County?		Total
	City of Lawrence	Unincorporated Area of Douglas County (Rural- Outside City Limits)	
Q6. 3rd Important			
Availability of arts, music and cultural amenities	10.4%	6.3%	9.4%
Availability of retail choices	3.3%	5.9%	3.9%
Existing sidewalk network	1.8%	2.0%	1.8%
Protection of natural resources	2.0%	2.4%	2.1%
Public transportation	3.0%	1.6%	2.7%
Character of neighborhoods	2.4%	2.8%	2.5%
Availability of housing choices	3.7%	2.8%	3.4%
Availability of parks and open space	5.6%	3.9%	5.2%
Employment opportunities	3.5%	4.3%	3.7%

N=1046	Do you live in the City of Lawrence or the Unincorporated Area of Douglas County?		Total
	City of Lawrence	Unincorporated Area of Douglas County (Rural- Outside City Limits)	
Q6. 3rd Important (Cont.)			
Historic buildings and areas	3.3%	4.3%	3.5%
Rate of growth	2.5%	1.6%	2.3%
Unique local identity	7.3%	5.9%	7.0%
Opportunities for community involvement	4.0%	2.8%	3.7%
Attention to environmental issues	2.7%	3.9%	3.0%
Downtown	10.2%	7.5%	9.6%
Population growth	1.4%	1.2%	1.3%
Presence of family farms	1.9%	7.1%	3.2%
Quality of life	10.7%	5.9%	9.6%
Existing roadway network	2.4%	3.9%	2.8%
Other	0.6%	0.0%	0.5%
No response	17.3%	24.0%	18.9%

N=1046	Do you live in the City of Lawrence or the Unincorporated Area of Douglas County?		Total
	City of Lawrence	Unincorporated Area of Douglas County (Rural- Outside City Limits)	
Q6. 4th Important			
Availability of arts, music and cultural amenities	8.7%	6.7%	8.2%
Availability of retail choices	3.9%	3.5%	3.8%
Existing sidewalk network	1.8%	1.2%	1.6%
Protection of natural resources	1.8%	2.4%	1.9%
Public transportation	1.9%	3.5%	2.3%
Character of neighborhoods	3.5%	2.4%	3.3%
Availability of housing choices	3.4%	3.5%	3.4%
Availability of parks and open space	6.1%	4.7%	5.7%
Employment opportunities	2.1%	2.0%	2.1%

N=1046	Do you live in the City of Law Area of Dougl		Total
	City of Lawrence	Unincorporated Area of Douglas County (Rural- Outside City Limits)	
Q6. 4th Important (Cont.)			
Historic buildings and areas	4.3%	1.6%	3.6%
Rate of growth	2.7%	2.0%	2.5%
Unique local identity	5.6%	5.5%	5.5%
Opportunities for community involvement	4.3%	3.5%	4.1%
Attention to environmental issues	2.5%	3.5%	2.8%
Downtown	7.8%	4.3%	7.0%
Population growth	1.5%	1.2%	1.4%
Presence of family farms	2.7%	5.5%	3.3%
Quality of life	11.4%	9.8%	11.0%
Existing roadway network	2.1%	3.9%	2.6%
Other	0.9%	0.8%	0.9%
No response	21.1%	28.3%	22.8%

N=1046	Do you live in the City of Lawrence or the Unincorporated Area of Douglas County?		Total
	City of Lawrence	Unincorporated Area of Douglas County (Rural- Outside City Limits)	
Q6. Most Important			
Availability of arts, music and cultural amenities	33.1%	26.0%	31.4%
Availability of retail choices	11.2%	15.0%	12.1%
Existing sidewalk network	6.3%	4.3%	5.8%
Protection of natural resources	9.7%	9.8%	9.8%
Public transportation	10.2%	7.9%	9.7%
Character of neighborhoods	11.6%	8.7%	10.9%
Availability of housing choices	16.0%	9.8%	14.5%
Availability of parks and open space	17.3%	15.4%	16.8%
Employment opportunities	24.2%	24.8%	24.4%

N=1046	Do you live in the City of Law Area of Dougl		Total
	City of Lawrence	Unincorporated Area of Douglas County (Rural- Outside City Limits)	
Q6. Most Important (Cont.)			
Historic buildings and areas	12.6%	10.6%	12.1%
Rate of growth	7.8%	5.9%	7.4%
Unique local identity	34.0%	28.7%	32.7%
Opportunities for community involvement	14.1%	9.4%	13.0%
Attention to environmental issues	8.2%	11.4%	9.0%
Downtown	48.4%	35.4%	45.2%
Population growth	3.9%	3.5%	3.8%
Presence of family farms	6.6%	25.2%	11.1%
Quality of life	43.6%	36.6%	41.9%
Existing roadway network	10.4%	16.1%	11.8%
Other	4.2%	2.8%	3.8%
No response	13.0%	19.3%	14.5%

N=1046		Do you live in the City of Lawrence or the Unincorporated Area of Douglas County?	
	City of Lawrence	Unincorporated Area of Douglas County (Rural- Outside City Limits)	
Q7a. Ease of travel by car on hig	<u>thways</u>		
Very satisfied	23.3%	19.8%	22.5%
Satisfied	54.3%	52.8%	53.9%
Neutral	10.8%	9.9%	10.6%
Dissatisfied	8.5%	10.7%	9.0%
Very dissatisfied	3.1%	6.7%	4.0%
Q7b. Ease of travel by car on ma	ijor streets		
Very satisfied	11.3%	9.9%	10.9%
Satisfied	37.2%	31.3%	35.8%
Neutral	17.6%	17.9%	17.7%
Dissatisfied	24.6%	28.2%	25.4%
Very dissatisfied	9.3%	12.7%	10.2%

N=1046	Do you live in the City of Lawrence or the Unincorporated Area of Douglas County?		Total
	City of Lawrence	Unincorporated Area of Douglas County (Rural- Outside City Limits)	
Q7c. Ease of travel by car on neig	ghborhood streets		
Very satisfied	10.6%	8.4%	10.1%
Satisfied	53.5%	36.3%	49.3%
Neutral	20.1%	34.7%	23.6%
Dissatisfied	12.5%	13.9%	12.9%
Very dissatisfied	3.3%	6.8%	4.2%
Q7d. Ease of access to major street	ets from neighborhoods		
Very satisfied	12.5%	7.7%	11.4%
Satisfied	51.7%	33.7%	47.4%
Neutral	20.9%	33.7%	24.0%
Dissatisfied	10.2%	18.3%	12.2%
Very dissatisfied	4.6%	6.5%	5.1%

N=1046	Do you live in the City of Lawrence or the Unincorporated Area of Douglas County?		Total
	City of Lawrence	Unincorporated Area of Douglas County (Rural- Outside City Limits)	
Q7e. Ease of walking in City of L	<u>awrence</u>		
Very satisfied	15.1%	15.1%	15.1%
Satisfied	48.6%	43.4%	47.4%
Neutral	20.5%	29.7%	22.5%
Dissatisfied	13.6%	9.6%	12.7%
Very dissatisfied	2.2%	2.3%	2.2%
Q7f. Ease of bicycling in City of	<u>Lawrence</u>		
Very satisfied	6.4%	8.4%	6.8%
Satisfied	29.1%	25.8%	28.4%
Neutral	34.2%	43.7%	36.2%
Dissatisfied	23.5%	16.3%	22.0%
Very dissatisfied	6.8%	5.8%	6.6%

N=1046		Do you live in the City of Lawrence or the Unincorporated Area of Douglas County?	
	City of Lawrence	Unincorporated Area of Douglas County (Rural- Outside City Limits)	
Q7g. Safety of walking in City o	f Lawrence		
Very satisfied	11.1%	11.5%	11.2%
Satisfied	44.8%	36.4%	42.9%
Neutral	22.4%	34.6%	25.1%
Dissatisfied	17.1%	14.7%	16.6%
Very dissatisfied	4.6%	2.8%	4.2%
Q7h. Safety of bicycling in City	of Lawrence		
Very satisfied	5.4%	6.1%	5.5%
Satisfied	20.3%	17.2%	19.6%
Neutral	32.7%	41.9%	34.8%
Dissatisfied	31.0%	26.3%	29.9%
Very dissatisfied	10.6%	8.6%	10.2%

N=1046	Do you live in the City of Lawrence or the Unincorporated Area of Douglas County?		Total		
	City of Lawrence	Unincorporated Area of Douglas County (Rural- Outside City Limits)			
Q7i. Existing bicycle system thro	oughout County				
Very satisfied	5.0%	7.0%	5.5%		
Satisfied	19.5%	15.0%	18.5%		
Neutral	43.0%	37.0%	41.5%		
Dissatisfied	24.1%	26.5%	24.6%		
Very dissatisfied	8.4%	14.5%	9.9%		
Q7j. Existing walking and hiking system throughout County					
Very satisfied	6.5%	4.4%	6.0%		
Satisfied	33.5%	26.8%	32.0%		
Neutral	39.9%	37.1%	39.2%		
Dissatisfied	15.9%	22.9%	17.5%		
Very dissatisfied	4.2%	8.8%	5.2%		

N=1046	Do you live in the City of Lawrence or the Unincorporated Area of Douglas County?		Total
	City of Lawrence	Unincorporated Area of Douglas County (Rural- Outside City Limits)	
Q7k. Existing road system in Coun	<u>ty</u>		
Very satisfied	6.1%	10.9%	7.3%
Satisfied	42.3%	47.0%	43.5%
Neutral	41.2%	23.1%	36.6%
Dissatisfied	9.2%	11.7%	9.9%
Very dissatisfied	1.1%	7.3%	2.7%
Q71. Quality of public transportation	n (bus service)		
Very satisfied	7.8%	4.3%	7.0%
Satisfied	32.3%	20.9%	29.8%
Neutral	41.8%	56.1%	45.0%
Dissatisfied	12.8%	12.8%	12.8%
Very dissatisfied	5.3%	5.9%	5.5%

N=1046	Do you live in the City of Lawrence or the Unincorporated Area of Douglas County?		Total
	City of Lawrence	Unincorporated Area of Douglas County (Rural- Outside City Limits)	
Q7m. Other			
Very satisfied	11.5%	0.0%	8.5%
Satisfied	3.8%	5.3%	4.2%
Neutral	9.6%	10.5%	9.9%
Dissatisfied	17.3%	15.8%	16.9%
Very dissatisfied	57.7%	68.4%	60.6%

Q8. Which THREE of the components of the City's and County's transportation system do you feel are most important to improve in the City of Lawrence and Unincorporated Areas of Douglas County?

N=1046	Do you live in the City of Lawrence or the Unincorporated Area of Douglas County?		Total
	City of Lawrence	Unincorporated Area of Douglas County (Rural- Outside City Limits)	
Q8. Most Important			
Ease of travel by car on highways	7.7%	9.1%	8.0%
Ease of travel by car on major streets	26.4%	27.2%	26.6%
Ease of travel by car on neighborhood streets	3.8%	3.1%	3.6%
Ease of access to major streets from neighborhoods	2.7%	1.6%	2.4%
Ease of walking in City of Lawrence	7.3%	2.0%	6.0%
Ease of bicycling in City of Lawrence	7.1%	2.4%	5.9%
Safety of walking in City of Lawrence	6.4%	3.5%	5.7%
Safety of bicycling in City of Lawrence	7.4%	5.5%	7.0%

Q8. Which THREE of the components of the City's and County's transportation system do you feel are most important to improve in the City of Lawrence and Unincorporated Areas of Douglas County?

N=1046	Do you live in the City of Lawrence or the Unincorporated Area of Douglas County?		Total
	City of Lawrence	Unincorporated Area of Douglas County (Rural- Outside City Limits)	
Q8. Most Important (Cont.)			
Existing bicycle system throughout County	1.4%	5.1%	2.3%
Existing walking and hiking system throughout County	2.4%	2.4%	2.4%
Existing road system in County	1.5%	10.6%	3.7%
Quality of public transportation (bus service)	10.4%	6.3%	9.4%
Other	2.8%	2.0%	2.6%
No response	12.8%	19.3%	14.3%

N=1046	Do you live in the City of Lawrence or the Unincorporated Area of Douglas County?		Total
	City of Lawrence	Unincorporated Area of Douglas County (Rural- Outside City Limits)	
Q8. 2nd Important			
Ease of travel by car on highways	4.3%	9.4%	5.5%
Ease of travel by car on major streets	12.8%	11.8%	12.5%
Ease of travel by car on neighborhood streets	8.8%	6.3%	8.2%
Ease of access to major streets from neighborhoods	4.7%	6.3%	5.1%
Ease of walking in City of Lawrence	6.6%	4.3%	6.0%
Ease of bicycling in City of Lawrence	7.4%	4.7%	6.8%
Safety of walking in City of Lawrence	11.0%	7.5%	10.1%
Safety of bicycling in City of Lawrence	13.1%	4.7%	11.1%

N=1046	Do you live in the City of Lawrence or the Unincorporated Area of Douglas County?		Total
	City of Lawrence	Unincorporated Area of Douglas County (Rural- Outside City Limits)	
Q8. 2nd Important (Cont.)			
Existing bicycle system throughout County	3.7%	3.5%	3.6%
Existing walking and hiking system throughout County	1.8%	4.3%	2.4%
Existing road system in County	2.7%	8.3%	4.0%
Quality of public transportation (bus service)	4.5%	3.1%	4.2%
Other	0.4%	1.2%	0.6%
No response	18.3%	24.4%	19.8%

N=1046	Do you live in the City of Lawrence or the Unincorporated Area of Douglas County?		Total
	City of Lawrence	Unincorporated Area of Douglas County (Rural- Outside City Limits)	
Q8. 3rd Important			
Ease of travel by car on highways	2.3%	4.3%	2.8%
Ease of travel by car on major streets	4.7%	7.1%	5.3%
Ease of travel by car on neighborhood streets	6.9%	5.9%	6.7%
Ease of access to major streets from neighborhoods	7.3%	7.5%	7.4%
Ease of walking in City of Lawrence	8.3%	3.5%	7.2%
Ease of bicycling in City of Lawrence	6.6%	3.5%	5.8%
Safety of walking in City of Lawrence	8.6%	3.5%	7.4%
Safety of bicycling in City of Lawrence	9.6%	5.5%	8.6%

N=1046	Do you live in the City of Lawrence or the Unincorporated Area of Douglas County?		Total
	City of Lawrence	Unincorporated Area of Douglas County (Rural- Outside City Limits)	
Q8. 3rd Important (Cont.)			
Existing bicycle system throughout County	4.9%	5.1%	5.0%
Existing walking and hiking system throughout County	6.7%	5.5%	6.4%
Existing road system in County	3.4%	10.6%	5.2%
Quality of public transportation (bus service)	6.9%	6.3%	6.8%
Other	0.5%	0.8%	0.6%
No response	23.2%	30.7%	25.0%

N=1046	Do you live in the City of Lawrence or the Unincorporated Area of Douglas County?		Total
	City of Lawrence	Unincorporated Area of Douglas County (Rural- Outside City Limits)	
Q8. Most Important			
Ease of travel by car on highways	14.3%	22.8%	16.3%
Ease of travel by car on major streets	43.8%	46.1%	44.4%
Ease of travel by car on neighborhood streets	19.6%	15.4%	18.5%
Ease of access to major streets from neighborhoods	14.6%	15.4%	14.8%
Ease of walking in City of Lawrence	22.2%	9.8%	19.2%
Ease of bicycling in City of Lawrence	21.1%	10.6%	18.5%
Safety of walking in City of Lawrence	26.0%	14.6%	23.2%
Safety of bicycling in City of Lawrence	30.2%	15.7%	26.7%

N=1046	Do you live in the City of Lawrence or the Unincorporated Area of Douglas County?		Total
	City of Lawrence	Unincorporated Area of Douglas County (Rural- Outside City Limits)	
Q8. Most Important (Cont.)			
Existing bicycle system throughout County	10.0%	13.8%	10.9%
Existing walking and hiking system throughout County	10.9%	12.2%	11.2%
Existing road system in County	7.6%	29.5%	12.9%
Quality of public transportation (bus service)	21.8%	15.7%	20.4%
Other	3.7%	3.9%	3.7%
No response	12.8%	19.3%	14.3%

Q9. Overall, how satisfied are you with the quality of new residential subdivisions in the City of Lawrence?

N=1046	Do you live in the City of Lawrence or the Unincorporated Area of Douglas County?		Total
	City of Lawrence	Unincorporated Area of Douglas County (Rural- Outside City Limits)	
Q9. How satisfied are you with the	ne quality of new residential subdiv	isions in the City of Lawrence?	
Very satisfied	6.1%	4.3%	5.6%
Satisfied	27.9%	18.5%	25.6%
Neutral	28.7%	32.3%	29.5%
Dissatisfied	12.9%	9.4%	12.0%
Very dissatisfied	5.1%	5.9%	5.3%
Don't know	19.4%	29.5%	21.9%

Q11. Overall, how satisfied are you with the site layout and architectural design of new commercial development in the City of Lawrence?

N=1046	Do you live in the City of Lawrence or the Unincorporated Area of Douglas County?		Total
	City of Lawrence	Unincorporated Area of Douglas County (Rural- Outside City Limits)	
Q11. How satisfied are you with	the site layout and architectural des	ign of new commercial developn	nent in the City of Lawrence?
Very satisfied	2.9%	2.8%	2.9%
Satisfied	30.1%	26.4%	29.2%
Neutral	36.5%	30.7%	35.1%
Dissatisfied	13.8%	15.7%	14.2%
Very dissatisfied	3.8%	5.5%	4.2%
Don't know	13.0%	18.9%	14.4%

Q13. Overall, how satisfied are you with the site layout and architectural design of new industrial development in the City of Lawrence?

N=1046	Do you live in the City of Lawrence or the Unincorporated Area of Douglas County?		Total
	City of Lawrence	Unincorporated Area of Douglas County (Rural- Outside City Limits)	
Q13. Overall, how satisfied are yo	ou with the site layout and architect	ural design of new industrial dev	elopment in the City of Lawrence?
Very satisfied	2.5%	1.2%	2.2%
Satisfied	19.3%	19.3%	19.3%
Neutral	38.4%	38.2%	38.3%
Dissatisfied	5.3%	6.3%	5.5%
Very dissatisfied	1.0%	3.1%	1.5%
Don't know	33.5%	31.9%	33.1%

Q15. Retail Development: Several statements about the future of Lawrence and the Unincorporated Area of Douglas County are listed below. Using a scale from "1" to "5", where "1" means "Strongly AGREE" and "5" means "Strongly DISAGREE", please indicate your level of agreement with the following: (Without "Don't Know")

N=1046		Do you live in the City of Lawrence or the Unincorporated Area of Douglas County?		
	City of Lawrence	Unincorporated Area of Douglas County (Rural- Outside City Limits)		
Q15a. The expansion of retail de	evelopment should be supported in th	e downtown area.		
Strongly agree	34.5%	26.8%	32.7%	
Agree	36.6%	32.5%	35.6%	
Neutral	17.2%	20.3%	18.0%	
Disagree	7.9%	15.9%	9.8%	
Strongly disagree	3.8%	4.5%	3.9%	
Q15b. Future retail development should primarily be located at the intersection of main streets.				
Strongly agree	6.5%	4.6%	6.0%	
Agree	19.8%	25.7%	21.2%	
Neutral	45.4%	35.7%	43.1%	
Disagree	24.7%	30.7%	26.1%	
Strongly disagree	3.6%	3.3%	3.6%	

Q15. Retail Development: Several statements about the future of Lawrence and the Unincorporated Area of Douglas County are listed below. Using a scale from "1" to "5", where "1" means "Strongly AGREE" and "5" means "Strongly DISAGREE", please indicate your level of agreement with the following: (Without "Don't Know")

N=1046	Do you live in the City of Lawrence or the Unincorporated Area of Douglas County?		Total
	City of Lawrence	Unincorporated Area of Douglas County (Rural- Outside City Limits)	
Q15c. Future retail development	should be located in small centers in	new and existing neighborhood	<u>s.</u>
Strongly agree	10.4%	6.6%	9.5%
Agree	34.4%	32.8%	34.0%
Neutral	34.2%	29.5%	33.1%
Disagree	16.5%	25.0%	18.5%
Strongly disagree	4.5%	6.1%	4.9%
Q15d. Available retail space sho	ould be utilized before building new re	etail buildings.	
Strongly agree	57.2%	50.6%	55.6%
Agree	24.6%	28.7%	25.6%
Neutral	9.3%	12.6%	10.0%
Disagree	6.2%	6.5%	6.2%
Strongly disagree	2.8%	1.6%	2.5%

Q16. Development Now and In the Future: Several statements about the future of Lawrence and the Unincorporated Area of Douglas County are listed below. Using a scale from "1" to "5", where "1" means "Strongly AGREE" and "5" means "Strongly DISAGREE", please indicate your level of agreement with the following: (Without "Don't Know")

N=1046	Do you live in the City of Lawrence or the Unincorporated Area of Douglas County?		Total
	City of Lawrence	Unincorporated Area of Douglas County (Rural- Outside City Limits)	
Q16a. I would like to see agricu	ultural uses maintained in the County.		
Strongly agree	38.8%	61.0%	44.2%
Agree	37.8%	29.7%	35.8%
Neutral	20.1%	6.5%	16.8%
Disagree	2.8%	2.0%	2.6%
Strongly disagree	0.4%	0.8%	0.5%
Q16b. I would like to see major	development directed inside the City	limits.	
Strongly agree	19.3%	24.6%	20.6%
Agree	35.7%	41.0%	37.0%
Neutral	33.7%	24.2%	31.4%
Disagree	9.4%	8.6%	9.2%
Strongly disagree	2.0%	1.6%	1.9%

Q16. Development Now and In the Future: Several statements about the future of Lawrence and the Unincorporated Area of Douglas County are listed below. Using a scale from "1" to "5", where "1" means "Strongly AGREE" and "5" means "Strongly DISAGREE", please indicate your level of agreement with the following: (Without "Don't Know")

N=1046	Do you live in the City of Lawrence or the Unincorporated Area of Douglas County?		Total
	City of Lawrence	Unincorporated Area of Douglas County (Rural- Outside City Limits)	
Q16c. I would like to see more s	hopping opportunities in or near my	neighborhood.	
Strongly agree	13.4%	8.2%	12.1%
Agree	28.4%	22.0%	26.9%
Neutral	35.1%	41.6%	36.7%
Disagree	18.5%	17.6%	18.3%
Strongly disagree	4.6%	10.6%	6.1%
Q16d. I would like to see more e	mployment centers located near my	home.	
Strongly agree	12.3%	8.9%	11.4%
Agree	23.9%	20.2%	23.0%
Neutral	42.5%	43.3%	42.7%
Disagree	16.9%	16.6%	16.8%
Strongly disagree	4.5%	10.9%	6.1%

Q16. Development Now and In the Future: Several statements about the future of Lawrence and the Unincorporated Area of Douglas County are listed below. Using a scale from "1" to "5", where "1" means "Strongly AGREE" and "5" means "Strongly DISAGREE", please indicate your level of agreement with the following: (Without "Don't Know")

N=1046	Do you live in the City of Lawrence or the Unincorporated Area of Douglas County?		Total
	City of Lawrence	Unincorporated Area of Douglas County (Rural-Outside City Limits)	
Q16e. I would like to see a mode	est increase in height of development	if it means less expansion of the	e city out into the County.
Strongly agree	15.2%	17.6%	15.8%
Agree	35.3%	42.0%	36.9%
Neutral	31.8%	26.9%	30.6%
Disagree	13.5%	9.4%	12.5%
Strongly disagree	4.2%	4.1%	4.1%
Q16f. I would like to see Downto	own accommodate more developmen	<u>ıt.</u>	
Strongly agree	15.7%	8.9%	14.0%
Agree	33.1%	34.1%	33.4%
Neutral	31.7%	33.7%	32.2%
Disagree	15.0%	15.9%	15.2%
Strongly disagree	4.5%	7.3%	5.2%

Q16. Development Now and In the Future: Several statements about the future of Lawrence and the Unincorporated Area of Douglas County are listed below. Using a scale from "1" to "5", where "1" means "Strongly AGREE" and "5" means "Strongly DISAGREE", please indicate your level of agreement with the following: (Without "Don't Know")

N=1046	Do you live in the City of Lawrence or the Unincorporated Area of Douglas County?		Total
	City of Lawrence	Unincorporated Area of Douglas County (Rural- Outside City Limits)	
Q16g. I would like to see developm	ent that includes a better mix of u	ses in order to live, work, and pla	y in close proximity.
Strongly agree	32.0%	20.4%	29.3%
Agree	43.1%	41.6%	42.8%
Neutral	20.2%	31.0%	22.8%
Disagree	3.0%	4.1%	3.2%
Strongly disagree	1.7%	2.9%	2.0%

Q17. From the following list, please check ALL the reasons that make it difficult for you to participate in public discussions about the future of Lawrence and the Unincorporated Area of Douglas County. (Check all that apply)

N=1046	Do you live in the City of Lawrence or the Unincorporated Area of Douglas County?		Total
	City of Lawrence	Unincorporated Area of Douglas County (Rural- Outside City Limits)	
Q17a. The reasons that make it diff Unincorporated Area of Douglas C		ic discussions about the future of	f Lawrence and the
Not enough time	47.5%	35.8%	44.6%
Difficult to travel to meetings	8.6%	8.3%	8.5%
Not sure how to get involved	37.0%	31.1%	35.6%
Don't believe I can make a difference	34.6%	39.4%	35.8%
Don't have enough information	39.9%	43.3%	40.7%
Other	12.2%	11.8%	12.1%
None Chosen	4.3%	5.1%	4.5%

Q18. How knowledgeable do you feel you are with the Comprehensive Plan, Horizon 2020?

N=1046	Do you live in the City of Lawrence or the Unincorporated Area of Douglas County?		Total
	City of Lawrence	Unincorporated Area of Douglas County (Rural- Outside City Limits)	
Q18. How knowledgeable do you t	eel you are with the Comprehensi	ve Plan, Horizon 2020?	
Very knowledgeable	2.5%	1.6%	2.3%
Somewhat knowledgeable	21.3%	19.3%	20.8%
Not sure	12.8%	13.0%	12.8%
Not knowledgeable	61.9%	62.2%	62.0%
Don't Know	1.5%	3.9%	2.1%

Q19. How long have you lived in Lawrence/Douglas County?

N=1046	•	Do you live in the City of Lawrence or the Unincorporated Area of Douglas County?	
	City of Lawrence	Unincorporated Area of Douglas County (Rural- Outside City Limits)	
Q19. How long have you lived in	n Lawrence/Douglas County?		
0 - 2 years	8.3%	2.4%	6.9%
3 - 5 years	7.3%	4.8%	6.7%
6 - 10 years	10.8%	10.4%	10.7%
11 - 20 years	27.2%	16.5%	24.6%
21 years or more	46.4%	65.9%	51.1%

Q21. What is your age?

N=1046	Do you live in the City of Lawrence or the Unincorporated Area of Douglas County?		Total
	City of Lawrence	Unincorporated Area of Douglas County (Rural- Outside City Limits)	
Q21. What is your age?			
Under 35 years	20.0%	4.5%	16.3%
35 - 44 years	19.4%	13.9%	18.1%
45 - 54 years	24.4%	25.4%	24.6%
55 - 64 years	17.3%	27.9%	19.8%
65 - 74 years	11.3%	21.3%	13.7%
75+ years	7.7%	7.0%	7.5%

Q22. Do you own or rent your home?

N=1046	Do you live in the City of Lawrence Area of Douglas O		Total
	Ţ	Jnincorporated Area of Douglas County (Rural- Outside City Limits)	
Q22. Do you own or rent yo	our home?		
Own	78.4%	97.6%	83.0%
Rent	21.6%	2.4%	17.0%
Q23. Which of the foll N=1046	Do you live in the City of Lawrence	ce or the Unincorporated	
	Area of Douglas C		Total
Q23. Which of the followin	Area of Douglas C	County? Unincorporated Area of Douglas County (Rural-	Total
Q23. Which of the followin	Area of Douglas G U City of Lawrence	County? Unincorporated Area of Douglas County (Rural-	Total 83.0%
	Area of Douglas O City of Lawrence g best describes your home?	County? Jinincorporated Area of Douglas County (Rural- Outside City Limits)	
Single family	Area of Douglas G City of Lawrence g best describes your home? 78.5%	County? Unincorporated Area of Douglas County (Rural- Outside City Limits) 97.2%	83.0%

Q25. Would you say your total annual household income is:

N=1046	Do you live in the City of Lawrence or the Unincorporated Area of Douglas County?		Total
	City of Lawrence	Unincorporated Area of Douglas County (Rural- Outside City Limits)	
Q25. Would you say your total ann	nual household income is:		
Under 25,000	9.6%	5.7%	8.7%
\$25,000 - \$49,999	18.8%	14.5%	17.8%
\$50,000 - \$74,999	18.0%	20.6%	18.6%
\$75,000 - \$99,999	20.2%	19.3%	20.0%
\$100,000 - \$149,999	20.3%	25.0%	21.4%
\$150,000 or more	13.1%	14.9%	13.5%
Q26. Your gender:			
N=1046	Do you live in the City of Law Area of Dougl		Total
	City of Lawrence	Unincorporated Area of Douglas County (Rural- Outside City Limits)	
Q26. Your gender:			
Male	47.3%	51.9%	48.4%
Female	52.7%	48.1%	51.6%

Q27. Are you or other members of your household of Hispanic, Latino, or Spanish ancestry?

N=1046		Do you live in the City of Lawrence or the Unincorporated Area of Douglas County? Unincorporated Area of	
	City of Lawrence	Douglas County (Rural- Outside City Limits)	
Q27. Are you or other members of	of your household of Hispanic, Latino	o, or Spanish ancestry?	
Yes	4.7%	3.7%	4.4%
No	95.3%	96.3%	95.6%
Q28. Which of the followi N=1046	Do you live in the City of Lawrence City of Lawrence	rence or the Unincorporated	Total
Q28. Which of the following bes	t describes your race?		
African American (Non- Hispanic)	1.6%	0.0%	1.2%
White (Non-Hispanic)	89.9%	92.1%	90.4%
Native American	2.7%	1.6%	2.4%
Asian/Pacific Islander	2.3%	0.8%	1.9%
Other	3.4%	1.6%	3.0%

Q29. What is your current employment status?

N=1046	Do you live in the City of Lawrence or the Unincorporated Area of Douglas County?		Total
	City of Lawrence	Unincorporated Area of Douglas County (Rural- Outside City Limits)	
Q29. What is your current employs	ment status?		
Full time employment	62.8%	60.5%	62.2%
Part time employment	11.4%	8.9%	10.8%
Full-time student	1.7%	0.0%	1.3%
Full-time homemaker	2.3%	4.8%	2.9%
Unemployed	3.0%	2.0%	2.8%
Retired	18.8%	23.8%	20.0%

Q30. Where do you work?

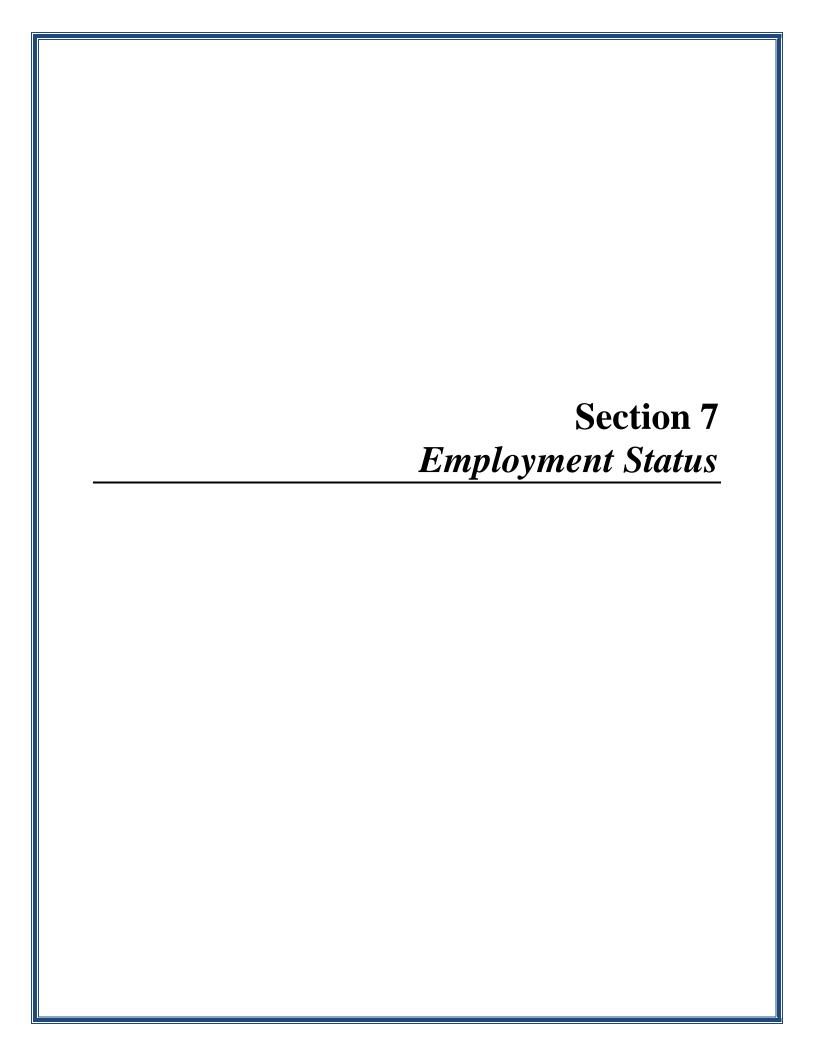
N=756	Do you live in the City of Lawrence or the Unincorporated Area of Douglas County?		Total
	City of Lawrence	Unincorporated Area of Douglas County (Rural- Outside City Limits)	
Q30. Where do you work?			
City of Lawrence	66.6%	44.8%	61.6%
Douglas County outside of the City of Lawrence	3.4%	21.5%	7.5%
KC Metro area	12.3%	14.0%	12.7%
Topeka Metro area	11.8%	10.5%	11.5%
Other	10.4%	19.2%	12.4%

Q31. Which of the following best fits the type of work you do?

N=756	Do you live in the City of Law Area of Doug	Total	
	City of Lawrence		
Q31. Which of the following best	fits the type of work you do?		
Agriculture	0.9%	7.0%	2.2%
Administrative or Support	6.0%	5.8%	6.0%
Construction	1.7%	5.8%	2.6%
Manufacturing	3.8%	6.4%	4.4%
Wholesale Trade	0.2%	0.6%	0.3%
Food, Hospitality, Entertainment	4.5%	0.0%	3.4%
Retail	5.3%	5.2%	5.3%
Health Services	13.5%	15.1%	13.9%
Transportation and Warehousing	1.0%	2.9%	1.5%
Finance, Insurance, or Real Estate	6.8%	2.9%	6.0%
Professional Services	10.1%	11.0%	10.3%
Scientific or Technical Services	6.5%	9.3%	7.1%

Q31. Which of the following best fits the type of work you do?

N=756		Do you live in the City of Lawrence or the Unincorporated Area of Douglas County?					
	City of Lawrence	Unincorporated Area of Douglas County (Rural- City of Lawrence Outside City Limits)					
Q31. Which of the following bes	t fits the type of work you do? (Co	<u>nt.)</u>					
Educational Services (Preschool-12th grade)	9.8%	8.1%	9.4%				
Educational Services (University/College)	16.1%	8.7%	14.4%				
Government	5.8%	5.2%	5.7%				
Armed Services	0.3%	0.6%	0.4%				
Other	11.8%	14.0%	12.3%				



<u>Do you live in the City of Lawrence or the Unincorporated Area of Douglas County?</u>

N=1046	Q29. What is your current employment status?						
	Full time employment	Part time employment	Full-time student	Full-time homemaker	Unemployed	Retired	
Do you live in the City of Lawrence	or the Unincorp	oorated Area of D	ouglas County?				
City of Lawrence	76.7%	80.4%	100.0%	60.0%	82.8%	71.5%	75.7%
Unincorporated Area of Douglas County (Rural- Outside City Limits)	23.3%	19.6%	0.0%	40.0%	17.2%	28.5%	24.3%
Q1a. Maintaining rural character							
Very important	27.1%	36.4%	7.7%	41.4%	28.6%	36.3%	30.6%
Somewhat important	41.1%	42.7%	30.8%	34.5%	39.3%	39.2%	40.2%
Not sure	17.8%	10.9%	30.8%	24.1%	21.4%	16.2%	17.2%
Not important	14.0%	10.0%	30.8%	0.0%	10.7%	8.3%	12.0%

Q1. For each of the following issues in the City of Lawrence and the Unincorporated Area of Douglas County, please rate whether you feel the issue is very important, somewhat important, not sure or not important by circling the number to the right of each issue:(Without ''Don't Know'')

N=1046	Q29. What is your current employment status?						Total
	Full time employment	Part time employment	Full-time student	Full-time homemaker	Unemployed	Retired	
Q1b. Preserving historic buildings						_	
Very important	52.0%	67.6%	46.2%	51.7%	51.7%	46.4%	52.5%
Somewhat important	38.9%	28.8%	38.5%	44.8%	37.9%	41.5%	38.5%
Not sure	5.8%	2.7%	7.7%	3.4%	6.9%	3.9%	5.0%
Not important	3.3%	0.9%	7.7%	0.0%	3.4%	8.2%	4.0%
Q1c. Revitalization of older city-cer	nter neighborhoo	<u>ds</u>					
Very important	43.3%	48.2%	23.1%	41.4%	31.0%	33.0%	41.0%
Somewhat important	39.0%	43.6%	76.9%	48.3%	44.8%	47.6%	42.0%
Not sure	12.5%	6.4%	0.0%	10.3%	13.8%	13.1%	12.0%
Not important	5.2%	1.8%	0.0%	0.0%	10.3%	6.3%	5.0%

Q1. For each of the following issues in the City of Lawrence and the Unincorporated Area of Douglas County, please rate whether you feel the issue is very important, somewhat important, not sure or not important by circling the number to the right of each issue:(Without ''Don't Know'')

N=1046	Q29. What is your current employment status?					Total	
	Full time employment	Part time employment	Full-time student	Full-time homemaker	Unemployed	Retired	
Q1d. Development of the Clinton I	Lake Area						
Very important	18.1%	24.3%	23.1%	3.4%	10.3%	12.7%	17.0%
Somewhat important	32.9%	32.4%	46.2%	27.6%	37.9%	38.2%	34.2%
Not sure	22.2%	18.9%	7.7%	34.5%	10.3%	21.1%	21.5%
Not important	26.8%	24.3%	23.1%	34.5%	41.4%	27.9%	27.3%
Q1e. Quality housing for all income	e groups						
Very important	53.4%	63.1%	76.9%	55.2%	41.4%	52.7%	54.0%
Somewhat important	29.7%	27.9%	23.1%	27.6%	37.9%	31.7%	30.2%
Not sure	9.1%	4.5%	0.0%	13.8%	17.2%	8.8%	8.9%
Not important	7.8%	4.5%	0.0%	3.4%	3.4%	6.8%	6.9%

Q1. For each of the following issues in the City of Lawrence and the Unincorporated Area of Douglas County, please rate whether you feel the issue is very important, somewhat important, not sure or not important by circling the number to the right of each issue:(Without ''Don't Know'')

N=1046	Q29. What is your current employment status?					Total	
	Full time employment	Part time employment	Full-time student	Full-time homemaker	Unemployed	Retired	
Q1f. Walking and biking trails						_	
Very important	48.3%	60.9%	84.6%	48.3%	44.8%	28.8%	45.8%
Somewhat important	37.5%	34.5%	15.4%	34.5%	34.5%	45.4%	38.4%
Not sure	6.7%	1.8%	0.0%	10.3%	6.9%	11.7%	7.4%
Not important	7.5%	2.7%	0.0%	6.9%	13.8%	14.1%	8.4%
Q1g. Maintaining community identi	ity.						
Very important	46.9%	56.8%	61.5%	41.4%	32.1%	45.9%	47.2%
Somewhat important	34.9%	27.9%	30.8%	31.0%	35.7%	33.7%	33.7%
Not sure	13.9%	13.5%	7.7%	20.7%	25.0%	16.1%	15.0%
Not important	4.2%	1.8%	0.0%	6.9%	7.1%	4.4%	4.1%

Q1. For each of the following issues in the City of Lawrence and the Unincorporated Area of Douglas County, please rate whether you feel the issue is very important, somewhat important, not sure or not important by circling the number to the right of each issue:(Without ''Don't Know'')

N=1046	Q29. What is your current employment status?						
	Full time employment	Part time employment	Full-time student	Full-time homemaker	Unemployed	Retired	
Q1h. Downtown stability							
Very important	63.1%	64.5%	84.6%	55.2%	41.4%	54.9%	60.8%
Somewhat important	25.7%	26.4%	15.4%	34.5%	34.5%	32.0%	27.6%
Not sure	6.3%	6.4%	0.0%	0.0%	13.8%	6.3%	6.3%
Not important	5.0%	2.7%	0.0%	10.3%	10.3%	6.8%	5.3%
Q1i. Transportation alternatives to t	he car						
Very important	38.1%	47.7%	61.5%	34.5%	37.9%	39.0%	39.4%
Somewhat important	33.4%	31.5%	30.8%	44.8%	24.1%	36.1%	33.9%
Not sure	11.9%	9.9%	0.0%	10.3%	17.2%	14.6%	12.2%
Not important	16.6%	10.8%	7.7%	10.3%	20.7%	10.2%	14.5%

Q1. For each of the following issues in the City of Lawrence and the Unincorporated Area of Douglas County, please rate whether you feel the issue is very important, somewhat important, not sure or not important by circling the number to the right of each issue:(Without ''Don't Know'')

N=1046	Q29. What is your current employment status?						Total
	Full time employment	Part time employment	Full-time student	Full-time homemaker	Unemployed	Retired	
Q1j. Availability of arts and cultura	l opportunities						
Very important	39.1%	48.6%	61.5%	37.9%	31.0%	32.2%	38.6%
Somewhat important	41.5%	36.0%	30.8%	41.4%	41.4%	44.4%	41.3%
Not sure	10.3%	9.9%	0.0%	17.2%	27.6%	10.2%	11.0%
Not important	9.1%	5.4%	7.7%	3.4%	0.0%	13.2%	9.2%
Q1k. Appearance of multi-family re	sidential develor	oments					
Very important	24.1%	27.5%	23.1%	6.9%	17.2%	31.0%	25.3%
Somewhat important	38.3%	41.3%	53.8%	51.7%	44.8%	45.8%	40.8%
Not sure	23.0%	21.1%	7.7%	24.1%	34.5%	13.8%	21.2%
Not important	14.6%	10.1%	15.4%	17.2%	3.4%	9.4%	12.7%

Q1. For each of the following issues in the City of Lawrence and the Unincorporated Area of Douglas County, please rate whether you feel the issue is very important, somewhat important, not sure or not important by circling the number to the right of each issue:(Without ''Don't Know'')

N=1046	Q29. What is your current employment status?						
	Full time employment	Part time employment	Full-time student	Full-time homemaker	Unemployed	Retired	
Q11. Incorporating natural areas into	o development pi	rojects					
Very important	41.8%	54.1%	38.5%	55.2%	37.9%	37.7%	42.5%
Somewhat important	34.1%	26.1%	30.8%	17.2%	31.0%	33.8%	32.6%
Not sure	14.2%	9.9%	0.0%	20.7%	13.8%	16.2%	14.1%
Not important	9.9%	9.9%	30.8%	6.9%	17.2%	12.3%	10.8%
Q1m. Creating employment opports	<u>unities</u>						
Very important	74.1%	75.7%	53.8%	80.0%	69.0%	72.9%	73.6%
Somewhat important	21.5%	19.8%	38.5%	16.7%	13.8%	19.8%	21.1%
Not sure	2.0%	2.7%	7.7%	3.3%	10.3%	5.8%	3.2%
Not important	2.4%	1.8%	0.0%	0.0%	6.9%	1.4%	2.1%

Q1. For each of the following issues in the City of Lawrence and the Unincorporated Area of Douglas County, please rate whether you feel the issue is very important, somewhat important, not sure or not important by circling the number to the right of each issue:(Without ''Don't Know'')

N=1046		Q29. W	hat is your curre	ent employment	status?		Total
	Full time employment	Part time employment	Full-time student	Full-time homemaker	Unemployed	Retired	
Q1n. Parks, recreation, open space							
Very important	57.6%	68.5%	84.6%	58.6%	57.1%	52.5%	58.0%
Somewhat important	36.7%	27.9%	7.7%	37.9%	35.7%	36.3%	35.5%
Not sure	4.1%	2.7%	0.0%	0.0%	7.1%	7.8%	4.6%
Not important	1.6%	0.9%	7.7%	3.4%	0.0%	3.4%	1.9%
Q1o. Protecting high value farmland	<u>.</u>						
Very important	41.9%	50.5%	23.1%	60.0%	37.9%	51.2%	45.0%
Somewhat important	31.6%	28.8%	38.5%	13.3%	41.4%	27.1%	30.3%
Not sure	18.1%	14.4%	23.1%	23.3%	17.2%	15.0%	17.1%
Not important	8.5%	6.3%	15.4%	3.3%	3.4%	6.8%	7.6%

Q1. For each of the following issues in the City of Lawrence and the Unincorporated Area of Douglas County, please rate whether you feel the issue is very important, somewhat important, not sure or not important by circling the number to the right of each issue:(Without ''Don't Know'')

N=1046		Q29. What is your current employment status?					
	Full time employment	Part time employment	Full-time student	Full-time homemaker	Unemployed	Retired	
Q1p. Appearance of commercial are	eas_						
Very important	28.4%	30.6%	30.8%	27.6%	21.4%	42.0%	31.1%
Somewhat important	51.9%	52.3%	69.2%	48.3%	46.4%	47.3%	51.1%
Not sure	14.3%	9.9%	0.0%	17.2%	25.0%	7.7%	12.7%
Not important	5.5%	7.2%	0.0%	6.9%	7.1%	2.9%	5.1%
Q1q. Managing future growth							
Very important	57.9%	57.7%	76.9%	79.3%	41.4%	58.5%	58.5%
Somewhat important	33.0%	33.3%	23.1%	17.2%	34.5%	30.0%	31.9%
Not sure	6.6%	5.4%	0.0%	0.0%	17.2%	7.7%	6.6%
Not important	2.5%	3.6%	0.0%	3.4%	6.9%	3.9%	3.0%

Q1. For each of the following issues in the City of Lawrence and the Unincorporated Area of Douglas County, please rate whether you feel the issue is very important, somewhat important, not sure or not important by circling the number to the right of each issue:(Without ''Don't Know'')

N=1046	Q29. What is your current employment status?							
	Full time employment	Part time employment	Full-time student	Full-time homemaker	Unemployed	Retired		
Q1r. Activities and housing for the	Retirement Com	munity_						
Very important	24.9%	38.7%	23.1%	13.8%	13.8%	42.4%	29.2%	
Somewhat important	47.7%	45.0%	46.2%	65.5%	48.3%	45.4%	47.5%	
Not sure	19.4%	10.8%	23.1%	17.2%	20.7%	7.8%	16.1%	
Not important	8.0%	5.4%	7.7%	3.4%	17.2%	4.4%	7.3%	
Q1s. Other								
Very important	88.5%	83.3%	0.0%	100.0%	42.9%	89.7%	85.4%	
Somewhat important	6.3%	16.7%	0.0%	0.0%	14.3%	3.4%	7.0%	
Not sure	3.1%	0.0%	100.0%	0.0%	28.6%	0.0%	3.8%	
Not important	2.1%	0.0%	0.0%	0.0%	14.3%	6.9%	3.8%	

Q2. Which FOUR of the issues from the list in Question #1 do you feel are most important to be addressed in the City of Lawrence and Unincorporated Area of Douglas County

N=1046	Q29. What is your current employment status?							
	Full time employment	Part time employment	Full-time student	Full-time homemaker	Unemployed	Retired		
Q2. Most Important								
Maintaining rural character	4.7%	0.9%	7.7%	6.7%	3.4%	7.7%	5.3%	
Preserving historic buildings	3.4%	4.5%	7.7%	0.0%	13.8%	3.9%	3.9%	
Revitalization of older city- center neighborhoods	3.7%	2.7%	0.0%	3.3%	0.0%	2.9%	3.3%	
Development of the Clinton Lake Area	1.4%	1.8%	0.0%	0.0%	0.0%	1.4%	1.3%	
Quality housing for all income groups	12.9%	19.6%	23.1%	6.7%	10.3%	10.1%	13.0%	
Walking and biking trails	3.4%	5.4%	0.0%	0.0%	3.4%	1.4%	3.1%	
Maintaining community identity	7.0%	5.4%	15.4%	0.0%	0.0%	1.9%	5.4%	
Downtown stability	10.7%	10.7%	0.0%	13.3%	3.4%	8.7%	9.9%	
Transportation alternatives to the car	1.9%	1.8%	30.8%	3.3%	13.8%	1.9%	2.6%	

Q2. Which FOUR of the issues from the list in Question #1 do you feel are most important to be addressed in the City of Lawrence and Unincorporated Area of Douglas County

N=1046	Q29. What is your current employment status?							
	Full time employment	Part time employment	Full-time student	Full-time homemaker	Unemployed	Retired		
Q2. Most Important (Cont.)								
Availability of arts and cultural opportunities	1.4%	0.0%	0.0%	3.3%	3.4%	1.0%	1.2%	
Appearance of multi-family residential developments	0.5%	0.9%	0.0%	0.0%	0.0%	0.5%	0.5%	
Incorporating natural areas into development projects	1.4%	2.7%	0.0%	0.0%	3.4%	1.0%	1.5%	
Creating employment opportunities	26.7%	17.0%	7.7%	30.0%	24.1%	22.2%	24.3%	
Parks, recreation, open space	2.0%	1.8%	0.0%	3.3%	3.4%	0.5%	1.7%	
Protecting high value farmland	3.0%	3.6%	0.0%	13.3%	6.9%	3.9%	3.5%	
Appearance of commercial areas	0.8%	0.0%	0.0%	0.0%	0.0%	0.5%	0.6%	
Managing future growth	6.2%	7.1%	7.7%	6.7%	0.0%	9.7%	6.9%	
Activities and housing for the Retirement Community	0.9%	0.9%	0.0%	3.3%	3.4%	3.4%	1.5%	
Other	5.0%	5.4%	0.0%	3.3%	3.4%	5.3%	4.9%	
None chosen	3.1%	8.0%	0.0%	3.3%	3.4%	12.1%	5.4%	

Q2. Which FOUR of the issues from the list in Question #1 do you feel are most important to be addressed in the City of Lawrence and Unincorporated Area of Douglas County

N=1046	Q29. What is your current employment status?							
	Full time employment	Part time employment	Full-time student	Full-time homemaker	Unemployed	Retired		
Q2. 3rd Important								
Maintaining rural character	2.0%	1.8%	0.0%	3.3%	3.4%	1.4%	2.0%	
Preserving historic buildings	3.9%	0.9%	7.7%	3.3%	10.3%	3.4%	3.6%	
Revitalization of older city- center neighborhoods	5.1%	5.4%	0.0%	0.0%	3.4%	3.9%	4.6%	
Development of the Clinton Lake Area	2.5%	1.8%	0.0%	0.0%	0.0%	1.9%	2.1%	
Quality housing for all income groups	5.7%	5.4%	7.7%	13.3%	3.4%	5.8%	5.8%	
Walking and biking trails	6.7%	7.1%	30.8%	10.0%	10.3%	1.9%	6.2%	
Maintaining community identity	4.0%	3.6%	7.7%	6.7%	6.9%	1.9%	3.7%	
Downtown stability	11.2%	2.7%	0.0%	3.3%	0.0%	11.1%	9.6%	
Transportation alternatives to the car	5.9%	7.1%	7.7%	3.3%	10.3%	6.3%	6.2%	

Q2. Which FOUR of the issues from the list in Question #1 do you feel are most important to be addressed in the City of Lawrence and Unincorporated Area of Douglas County

N=1046	Q29. What is your current employment status?							
	Full time employment	Part time employment	Full-time student	Full-time homemaker	Unemployed	Retired		
Q2. 3rd Important (Cont.)								
Availability of arts and cultural opportunities	5.6%	1.8%	15.4%	0.0%	3.4%	3.4%	4.6%	
Appearance of multi-family residential developments	1.2%	0.0%	0.0%	0.0%	0.0%	2.4%	1.2%	
Incorporating natural areas into development projects	4.2%	5.4%	0.0%	6.7%	3.4%	5.8%	4.6%	
Creating employment opportunities	9.6%	10.7%	7.7%	13.3%	13.8%	9.2%	9.8%	
Parks, recreation, open space	7.0%	15.2%	7.7%	3.3%	6.9%	5.3%	7.6%	
Protecting high value farmland	5.7%	6.3%	0.0%	3.3%	3.4%	6.8%	5.7%	
Appearance of commercial areas	3.9%	0.9%	7.7%	0.0%	3.4%	2.4%	3.2%	
Managing future growth	8.7%	10.7%	0.0%	13.3%	10.3%	7.7%	9.0%	
Activities and housing for the	4.40	4.50	0.004	2.20	0.004	2.004	• • • • • • • • • • • • • • • • • • • •	
Retirement Community	1.1%	4.5%	0.0%	3.3%	0.0%	3.9%	2.0%	
Other	0.9%	0.0%	0.0%	3.3%	0.0%	0.0%	0.8%	
None chosen	5.0%	8.9%	0.0%	10.0%	6.9%	15.5%	7.6%	

Q2. Which FOUR of the issues from the list in Question #1 do you feel are most important to be addressed in the City of Lawrence and Unincorporated Area of Douglas County

N=1046	Q29. What is your current employment status?							
	Full time employment	Part time employment	Full-time student	Full-time homemaker	Unemployed	Retired		
Q2. 4th Important								
Maintaining rural character	3.4%	2.7%	0.0%	3.3%	0.0%	1.9%	2.9%	
Preserving historic buildings	5.3%	5.4%	7.7%	10.0%	0.0%	1.4%	4.7%	
Revitalization of older city- center neighborhoods	5.1%	4.5%	0.0%	3.3%	6.9%	3.9%	4.8%	
Development of the Clinton Lake Area	3.7%	0.9%	0.0%	0.0%	3.4%	1.0%	2.7%	
Quality housing for all income groups	5.6%	4.5%	0.0%	6.7%	6.9%	4.3%	5.2%	
Walking and biking trails	4.2%	5.4%	15.4%	6.7%	17.2%	3.4%	4.7%	
Maintaining community identity	5.0%	2.7%	0.0%	0.0%	0.0%	7.7%	4.9%	
Downtown stability	5.0%	6.3%	7.7%	6.7%	3.4%	5.8%	5.5%	
Transportation alternatives to the car	5.6%	3.6%	0.0%	3.3%	0.0%	2.4%	4.4%	

Q2. Which FOUR of the issues from the list in Question #1 do you feel are most important to be addressed in the City of Lawrence and Unincorporated Area of Douglas County

N=1046	Q29. What is your current employment status?							
	Full time employment	Part time employment	Full-time student	Full-time homemaker	Unemployed	Retired		
Q2. 4th Important (Cont.)								
Availability of arts and cultural opportunities	6.2%	6.3%	15.4%	10.0%	10.3%	4.3%	6.1%	
Appearance of multi-family residential developments	2.2%	3.6%	7.7%	0.0%	6.9%	3.4%	2.7%	
Incorporating natural areas into development projects	4.8%	6.3%	0.0%	10.0%	6.9%	2.4%	4.7%	
Creating employment opportunities	7.1%	7.1%	0.0%	3.3%	6.9%	9.2%	7.4%	
Parks, recreation, open space	7.8%	8.9%	23.1%	3.3%	3.4%	5.3%	7.3%	
Protecting high value farmland	5.0%	5.4%	7.7%	3.3%	0.0%	3.9%	4.7%	
Appearance of commercial areas	2.0%	2.7%	7.7%	3.3%	3.4%	3.9%	2.6%	
Managing future growth	11.5%	6.3%	7.7%	13.3%	13.8%	8.7%	10.3%	
Activities and housing for the								
Retirement Community	3.0%	4.5%	0.0%	0.0%	0.0%	7.2%	3.8%	
Other	1.7%	2.7%	0.0%	3.3%	0.0%	1.0%	1.6%	
None chosen	5.9%	10.7%	0.0%	10.0%	10.3%	18.8%	9.2%	

Q2. Which FOUR of the issues from the list in Question #1 do you feel are most important to be addressed in the City of Lawrence and Unincorporated Area of Douglas County (Top Four)

N=1046	Q29. What is your current employment status?							
	Full time employment	Part time employment	Full-time student	Full-time homemaker	Unemployed	Retired		
Q2. Most Important								
Maintaining rural character	12.9%	8.9%	7.7%	20.0%	13.8%	16.4%	13.7%	
Preserving historic buildings	16.0%	15.2%	23.1%	16.7%	31.0%	12.1%	15.8%	
Revitalization of older city- center neighborhoods	18.6%	17.0%	0.0%	13.3%	10.3%	14.0%	16.9%	
Development of the Clinton Lake Area	10.4%	9.8%	7.7%	0.0%	6.9%	5.3%	8.9%	
Quality housing for all income groups	34.2%	36.6%	53.8%	40.0%	27.6%	30.9%	33.8%	
Walking and biking trails	20.3%	22.3%	53.8%	16.7%	31.0%	9.2%	18.8%	
Maintaining community identity	20.0%	14.3%	23.1%	10.0%	6.9%	17.9%	18.2%	
Downtown stability	41.9%	32.1%	38.5%	40.0%	20.7%	33.3%	38.5%	
Transportation alternatives to the car	19.6%	17.0%	46.2%	20.0%	24.1%	14.5%	18.6%	

Q2. Which FOUR of the issues from the list in Question #1 do you feel are most important to be addressed in the City of Lawrence and Unincorporated Area of Douglas County (Top Four)

N=1046	Q29. What is your current employment status?							
	Full time employment	Part time employment	Full-time student	Full-time homemaker	Unemployed	Retired		
Q2. Most Important (Cont.)								
Availability of arts and cultural opportunities	16.9%	9.8%	38.5%	13.3%	20.7%	11.6%	15.2%	
Appearance of multi-family residential developments	6.1%	4.5%	7.7%	0.0%	6.9%	7.2%	6.1%	
Incorporating natural areas into development projects	12.4%	15.2%	0.0%	20.0%	17.2%	11.6%	12.8%	
Creating employment opportunities	56.7%	52.7%	23.1%	63.3%	72.4%	52.2%	55.4%	
Parks, recreation, open space	22.8%	29.5%	38.5%	16.7%	27.6%	15.9%	22.3%	
Protecting high value farmland	18.0%	21.4%	7.7%	26.7%	13.8%	17.4%	18.4%	
Appearance of commercial areas	7.6%	4.5%	15.4%	3.3%	6.9%	9.2%	7.5%	
Managing future growth	32.9%	30.4%	15.4%	33.3%	31.0%	32.9%	32.5%	
Activities and housing for the Retirement Community	6.4%	12.5%	0.0%	6.7%	3.4%	21.7%	9.9%	
Other	8.4%	10.7%	0.0%	13.3%	3.4%	7.7%	8.4%	
None chosen	3.1%	8.0%	0.0%	3.3%	3.4%	12.1%	5.4%	

Q3. Community Vision. Several statements about the future of Lawrence and the Unincorporated Area of Douglas County are listed below. Using a scale from "1" to "5", where "1" means "Strongly AGREE" and "5" means "Strongly DISAGREE", please indicate your level of agreement with the following: (Without "Don't Know")

N=1046	Q29. What is your current employment status?							
	Full time employment	Part time employment	Full-time student	Full-time homemaker	Unemployed	Retired		
Q3a. A stronger community identity								
Strongly agree	18.2%	17.0%	30.8%	3.6%	17.9%	17.1%	17.5%	
Agree	40.8%	49.1%	30.8%	42.9%	35.7%	44.2%	42.1%	
Neutral	35.4%	30.2%	30.8%	46.4%	46.4%	33.2%	35.1%	
Disagree	4.6%	3.8%	7.7%	7.1%	0.0%	3.0%	4.1%	
Strongly disagree	1.1%	0.0%	0.0%	0.0%	0.0%	2.5%	1.2%	
Q3b. More attractive City entrances								
Strongly agree	11.0%	15.3%	23.1%	10.7%	10.7%	12.4%	11.8%	
Agree	33.2%	31.5%	53.8%	39.3%	39.3%	43.1%	35.6%	
Neutral	41.0%	43.2%	7.7%	35.7%	39.3%	36.1%	39.8%	
Disagree	11.9%	8.1%	7.7%	14.3%	7.1%	5.9%	10.1%	
Strongly disagree	3.0%	1.8%	7.7%	0.0%	3.6%	2.5%	2.7%	

Q3. Community Vision. Several statements about the future of Lawrence and the Unincorporated Area of Douglas County are listed below. Using a scale from "1" to "5", where "1" means "Strongly AGREE" and "5" means "Strongly DISAGREE", please indicate your level of agreement with the following: (Without "Don't Know")

N=1046	Q29. What is your current employment status?						Total
	Full time employment	Part time employment	Full-time student	Full-time homemaker	Unemployed	Retired	
Q3c. More parks and open space							
Strongly agree	23.6%	29.4%	30.8%	20.7%	25.9%	18.3%	23.3%
Agree	47.5%	46.8%	61.5%	44.8%	44.4%	39.1%	45.7%
Neutral	24.7%	21.1%	7.7%	27.6%	22.2%	32.2%	25.6%
Disagree	3.5%	2.8%	0.0%	6.9%	7.4%	5.0%	3.8%
Strongly disagree	0.8%	0.0%	0.0%	0.0%	0.0%	5.4%	1.6%
Q3d. More sidewalks, walking path	s, and trails						
Strongly agree	34.8%	49.1%	53.8%	39.3%	32.1%	24.5%	34.7%
Agree	37.8%	36.4%	46.2%	32.1%	39.3%	34.3%	36.8%
Neutral	20.6%	12.7%	0.0%	14.3%	25.0%	27.9%	21.0%
Disagree	5.2%	1.8%	0.0%	14.3%	3.6%	7.8%	5.4%
Strongly disagree	1.6%	0.0%	0.0%	0.0%	0.0%	5.4%	2.1%

Q3. Community Vision. Several statements about the future of Lawrence and the Unincorporated Area of Douglas County are listed below. Using a scale from "1" to "5", where "1" means "Strongly AGREE" and "5" means "Strongly DISAGREE", please indicate your level of agreement with the following: (Without "Don't Know")

N=1046	Q29. What is your current employment status?							
	Full time employment	Part time employment	Full-time student	Full-time homemaker	Unemployed	Retired		
Q3e. More bicycle paths and routes								
Strongly agree	31.8%	43.6%	46.2%	34.5%	39.3%	19.9%	31.1%	
Agree	30.3%	31.8%	53.8%	31.0%	25.0%	28.4%	30.2%	
Neutral	27.1%	17.3%	0.0%	20.7%	25.0%	34.8%	27.0%	
Disagree	7.5%	7.3%	0.0%	10.3%	7.1%	10.9%	8.2%	
Strongly disagree	3.3%	0.0%	0.0%	3.4%	3.6%	6.0%	3.5%	
Q3f. More restaurants, entertainmen	t and cultural ac	tivities downtowr	<u>1</u>					
Strongly agree	15.3%	17.3%	38.5%	13.8%	14.3%	5.9%	13.9%	
Agree	33.3%	36.4%	30.8%	17.2%	35.7%	24.6%	31.3%	
Neutral	35.7%	34.5%	30.8%	44.8%	35.7%	41.4%	36.9%	
Disagree	12.2%	11.8%	0.0%	24.1%	3.6%	20.7%	13.9%	
Strongly disagree	3.4%	0.0%	0.0%	0.0%	10.7%	7.4%	4.1%	

Q3. Community Vision. Several statements about the future of Lawrence and the Unincorporated Area of Douglas County are listed below. Using a scale from "1" to "5", where "1" means "Strongly AGREE" and "5" means "Strongly DISAGREE", please indicate your level of agreement with the following:(Without "Don't Know")

N=1046	Q29. What is your current employment status?						
	Full time employment	Part time employment	Full-time student	Full-time homemaker	Unemployed	Retired	
Q3g. More housing in and around	downtown						
Strongly agree	9.2%	7.2%	15.4%	6.9%	3.6%	9.0%	8.7%
Agree	22.9%	29.7%	30.8%	17.2%	21.4%	21.4%	23.1%
Neutral	44.1%	50.5%	30.8%	41.4%	53.6%	46.8%	45.4%
Disagree	19.7%	9.0%	15.4%	31.0%	7.1%	14.4%	17.5%
Strongly disagree	4.1%	3.6%	7.7%	3.4%	14.3%	8.5%	5.2%
Q3h. More affordable housing wit	hin the City						
Strongly agree	35.2%	44.0%	53.8%	27.6%	42.9%	30.5%	35.2%
Agree	33.0%	33.9%	46.2%	37.9%	25.0%	41.4%	34.8%
Neutral	24.5%	16.5%	0.0%	31.0%	25.0%	21.2%	23.2%
Disagree	5.3%	4.6%	0.0%	3.4%	3.6%	4.9%	5.0%
Strongly disagree	2.0%	0.9%	0.0%	0.0%	3.6%	2.0%	1.8%

Q3. Community Vision. Several statements about the future of Lawrence and the Unincorporated Area of Douglas County are listed below. Using a scale from "1" to "5", where "1" means "Strongly AGREE" and "5" means "Strongly DISAGREE", please indicate your level of agreement with the following: (Without "Don't Know")

N=1046	Q29. What is your current employment status?						
	Full time employment	Part time employment	Full-time student	Full-time homemaker	Unemployed	Retired	
Q3i. More employment opportunition	<u>es</u>						
Strongly agree	63.2%	57.7%	15.4%	66.7%	67.9%	60.5%	61.5%
Agree	27.1%	35.1%	84.6%	26.7%	17.9%	31.2%	29.4%
Neutral	7.7%	7.2%	0.0%	6.7%	14.3%	6.3%	7.4%
Disagree	1.3%	0.0%	0.0%	0.0%	0.0%	1.0%	1.0%
Strongly disagree	0.8%	0.0%	0.0%	0.0%	0.0%	1.0%	0.7%
Q3j. Better protection of natural res	ources_						
Strongly agree	37.7%	50.5%	30.8%	41.4%	42.9%	37.9%	39.3%
Agree	38.6%	32.4%	38.5%	34.5%	42.9%	40.4%	38.2%
Neutral	19.1%	14.4%	23.1%	17.2%	14.3%	17.7%	18.2%
Disagree	2.8%	2.7%	7.7%	3.4%	0.0%	3.0%	2.9%
Strongly disagree	1.9%	0.0%	0.0%	3.4%	0.0%	1.0%	1.5%

Q3. Community Vision. Several statements about the future of Lawrence and the Unincorporated Area of Douglas County are listed below. Using a scale from "1" to "5", where "1" means "Strongly AGREE" and "5" means "Strongly DISAGREE", please indicate your level of agreement with the following: (Without "Don't Know")

N=1046		Q29. What is your current employment status?						
	Full time employment	Part time employment	Full-time student	Full-time homemaker	Unemployed	Retired		
Q3k. Expanded public transportation	<u>n</u>							
Strongly agree	23.9%	33.3%	53.8%	20.7%	28.6%	23.9%	25.2%	
Agree	28.5%	36.0%	30.8%	27.6%	28.6%	24.4%	28.7%	
Neutral	29.4%	22.5%	7.7%	41.4%	25.0%	39.3%	30.5%	
Disagree	10.4%	5.4%	7.7%	6.9%	7.1%	7.0%	8.9%	
Strongly disagree	7.9%	2.7%	0.0%	3.4%	10.7%	5.5%	6.7%	
Q31. More recreational opportunities	s around Clinton	<u>Lake</u>						
Strongly agree	14.9%	20.7%	23.1%	6.9%	14.3%	8.4%	14.1%	
Agree	27.5%	27.9%	46.2%	31.0%	32.1%	18.8%	26.5%	
Neutral	36.6%	36.0%	23.1%	51.7%	28.6%	50.5%	39.2%	
Disagree	15.3%	11.7%	0.0%	3.4%	14.3%	15.3%	14.2%	
Strongly disagree	5.6%	3.6%	7.7%	6.9%	10.7%	6.9%	6.0%	

Q3. Community Vision. Several statements about the future of Lawrence and the Unincorporated Area of Douglas County are listed below. Using a scale from "1" to "5", where "1" means "Strongly AGREE" and "5" means "Strongly DISAGREE", please indicate your level of agreement with the following: (Without "Don't Know")

N=1046	Q29. What is your current employment status?						
	Full time employment	Part time employment	Full-time student	Full-time homemaker	Unemployed	Retired	
Q3m. More activities for teenagers						_	
Strongly agree	18.4%	25.2%	15.4%	20.7%	17.9%	21.8%	19.9%
Agree	38.2%	36.0%	38.5%	44.8%	35.7%	39.6%	38.3%
Neutral	36.8%	35.1%	46.2%	34.5%	39.3%	34.7%	36.3%
Disagree	4.5%	2.7%	0.0%	0.0%	7.1%	2.5%	3.8%
Strongly disagree	2.0%	0.9%	0.0%	0.0%	0.0%	1.5%	1.7%
Q3n. More activities for seniors							
Strongly agree	10.3%	21.6%	7.7%	14.3%	14.3%	22.4%	14.2%
Agree	36.3%	40.5%	53.8%	28.6%	42.9%	40.3%	37.7%
Neutral	46.3%	36.0%	38.5%	53.6%	39.3%	33.3%	42.4%
Disagree	5.6%	1.8%	0.0%	3.6%	3.6%	2.5%	4.4%
Strongly disagree	1.6%	0.0%	0.0%	0.0%	0.0%	1.5%	1.4%

Q3. Community Vision. Several statements about the future of Lawrence and the Unincorporated Area of Douglas County are listed below. Using a scale from "1" to "5", where "1" means "Strongly AGREE" and "5" means "Strongly DISAGREE", please indicate your level of agreement with the following: (Without "Don't Know")

N=1046	Q29. What is your current employment status?							
	Full time employment	Part time employment	Full-time student	Full-time homemaker	Unemployed	Retired		
Q3o. Improved access to local foods	<u>3</u>							
Strongly agree	23.9%	30.9%	61.5%	31.0%	32.1%	13.9%	23.6%	
Agree	34.7%	46.4%	30.8%	37.9%	35.7%	42.1%	37.4%	
Neutral	33.3%	21.8%	7.7%	24.1%	28.6%	35.6%	32.0%	
Disagree	5.0%	0.9%	0.0%	6.9%	3.6%	6.4%	4.8%	
Strongly disagree	3.0%	0.0%	0.0%	0.0%	0.0%	2.0%	2.2%	
Q3p. Better management of growth								
Strongly agree	35.0%	42.3%	30.8%	27.6%	32.1%	42.1%	36.7%	
Agree	35.1%	33.3%	53.8%	41.4%	35.7%	32.2%	34.9%	
Neutral	23.7%	20.7%	15.4%	20.7%	28.6%	19.3%	22.5%	
Disagree	4.5%	3.6%	0.0%	6.9%	3.6%	4.5%	4.4%	
Strongly disagree	1.7%	0.0%	0.0%	3.4%	0.0%	2.0%	1.6%	

Q3. Community Vision. Several statements about the future of Lawrence and the Unincorporated Area of Douglas County are listed below. Using a scale from "1" to "5", where "1" means "Strongly AGREE" and "5" means "Strongly DISAGREE", please indicate your level of agreement with the following: (Without "Don't Know")

N=1046	Q29. What is your current employment status?						
	Full time employment	Part time employment	Full-time student	Full-time homemaker	Unemployed	Retired	
Q3q. Maintaining the rural characte	er of the County						
Strongly agree	20.0%	24.3%	7.7%	17.2%	25.0%	29.6%	22.5%
Agree	34.3%	36.0%	23.1%	48.3%	35.7%	36.0%	35.2%
Neutral	34.3%	28.8%	38.5%	31.0%	25.0%	28.6%	32.1%
Disagree	9.4%	8.1%	30.8%	3.4%	14.3%	3.4%	8.2%
Strongly disagree	2.0%	2.7%	0.0%	0.0%	0.0%	2.5%	2.0%
Q3r. New or expanded conference s	space_						
Strongly agree	5.3%	3.6%	23.1%	0.0%	0.0%	6.0%	5.2%
Agree	19.8%	21.6%	15.4%	17.2%	10.7%	19.4%	19.4%
Neutral	46.2%	51.4%	38.5%	55.2%	42.9%	56.2%	49.0%
Disagree	22.0%	17.1%	23.1%	17.2%	35.7%	11.4%	19.4%
Strongly disagree	6.8%	6.3%	0.0%	10.3%	10.7%	7.0%	7.0%

Q3. Community Vision. Several statements about the future of Lawrence and the Unincorporated Area of Douglas County are listed below. Using a scale from "1" to "5", where "1" means "Strongly AGREE" and "5" means "Strongly DISAGREE", please indicate your level of agreement with the following: (Without "Don't Know")

N=1046	Q29. What is your current employment status?							
	Full time employment	Part time employment	Full-time student	Full-time homemaker	Unemployed	Retired		
Q3s. Multi-use neighborhoods								
Strongly agree	8.4%	8.3%	7.7%	3.4%	7.1%	5.9%	7.6%	
Agree	28.8%	33.9%	61.5%	34.5%	28.6%	31.2%	30.3%	
Neutral	47.2%	50.5%	23.1%	44.8%	46.4%	47.0%	47.4%	
Disagree	12.0%	6.4%	7.7%	17.2%	17.9%	9.9%	11.3%	
Strongly disagree	3.5%	0.9%	0.0%	0.0%	0.0%	5.9%	3.4%	
Q3t. Riverfront development with a	mix of uses, pub	olic-access and ac	etivities					
Strongly agree	21.7%	26.1%	23.1%	10.3%	21.4%	15.8%	20.7%	
Agree	40.9%	38.7%	61.5%	37.9%	42.9%	36.1%	39.7%	
Neutral	29.7%	27.9%	15.4%	41.4%	32.1%	36.6%	31.2%	
Disagree	5.0%	2.7%	0.0%	10.3%	3.6%	7.4%	5.4%	
Strongly disagree	2.7%	4.5%	0.0%	0.0%	0.0%	4.0%	2.9%	

Q3. Community Vision. Several statements about the future of Lawrence and the Unincorporated Area of Douglas County are listed below. Using a scale from "1" to "5", where "1" means "Strongly AGREE" and "5" means "Strongly DISAGREE", please indicate your level of agreement with the following: (Without "Don't Know")

N=1046	Q29. What is your current employment status?						
	Full time employment	Part time employment	Full-time student	Full-time homemaker	Unemployed	Retired	
Q3u. More arts and cultural opport	<u>unities</u>						
Strongly agree	17.2%	25.2%	30.8%	13.8%	17.9%	8.0%	16.2%
Agree	38.7%	36.9%	53.8%	37.9%	32.1%	35.3%	37.7%
Neutral	32.8%	28.8%	7.7%	31.0%	46.4%	39.8%	33.9%
Disagree	7.5%	8.1%	0.0%	17.2%	3.6%	10.9%	8.4%
Strongly disagree	3.8%	0.9%	7.7%	0.0%	0.0%	6.0%	3.8%
Q3v. Development of the commun	ications network ((fiber)					
Strongly agree	35.4%	40.0%	53.8%	31.0%	32.1%	20.6%	32.9%
Agree	33.1%	27.3%	30.8%	31.0%	35.7%	32.7%	32.2%
Neutral	26.8%	27.3%	7.7%	34.5%	25.0%	37.7%	29.2%
Disagree	3.4%	4.5%	0.0%	3.4%	7.1%	6.0%	4.1%
Strongly disagree	1.3%	0.9%	7.7%	0.0%	0.0%	3.0%	1.6%

Q3. Community Vision. Several statements about the future of Lawrence and the Unincorporated Area of Douglas County are listed below. Using a scale from "1" to "5", where "1" means "Strongly AGREE" and "5" means "Strongly DISAGREE", please indicate your level of agreement with the following: (Without "Don't Know")

N=1046	Q29. What is your current employment status?							
	Full time employment	Part time employment	Full-time student	Full-time homemaker	Unemployed	Retired		
Q3w. Stronger retirement commun	<u>nity</u>							
Strongly agree	10.2%	20.9%	0.0%	0.0%	7.4%	28.2%	14.5%	
Agree	32.3%	32.7%	46.2%	32.1%	44.4%	34.7%	33.2%	
Neutral	49.1%	42.7%	53.8%	57.1%	33.3%	34.7%	45.4%	
Disagree	6.3%	3.6%	0.0%	10.7%	11.1%	1.5%	5.3%	
Strong disagree	2.2%	0.0%	0.0%	0.0%	3.7%	1.0%	1.7%	
Q3x. Other								
Strongly agree	82.1%	72.7%	50.0%	100.0%	0.0%	57.9%	72.9%	
Agree	6.0%	9.1%	0.0%	0.0%	0.0%	15.8%	7.5%	
Neutral	10.4%	9.1%	50.0%	0.0%	75.0%	10.5%	13.1%	
Disagree	0.0%	9.1%	0.0%	0.0%	0.0%	0.0%	0.9%	
Strongly disagree	1.5%	0.0%	0.0%	0.0%	25.0%	15.8%	5.6%	

N=1046	Q29. What is your current employment status?						Total
	Full time employment	Part time employment	Full-time student	Full-time homemaker	Unemployed	Retired	
Q4. Best Represent						_	
A stronger community identity	3.7%	0.9%	7.7%	0.0%	0.0%	5.3%	3.5%
More attractive City entrances	1.1%	2.7%	0.0%	3.3%	0.0%	1.0%	1.2%
More parks and open space	3.0%	2.7%	0.0%	3.3%	3.4%	1.9%	2.7%
More sidewalks, walking paths, and trails	4.7%	5.4%	0.0%	0.0%	6.9%	2.9%	4.3%
More bicycle paths and routes	1.4%	2.7%	0.0%	0.0%	0.0%	1.0%	1.3%
More restaurants, entertainment and cultural activities downtown	3.1%	3.6%	15.4%	10.0%	0.0%	0.0%	2.8%
More housing in and around downtown	1.7%	0.9%	0.0%	0.0%	0.0%	1.9%	1.5%
More affordable housing within the City	9.6%	9.8%	15.4%	3.3%	6.9%	9.7%	9.6%
More employment opportunities	29.3%	23.2%	7.7%	46.7%	31.0%	26.6%	28.2%

N=1046		Q29. W	hat is your curre	ent employment	status?		Total
	Full time employment	Part time employment	Full-time student	Full-time homemaker	Unemployed	Retired	
Q4. Best Represent (Cont.)							
Better protection of natural resources	4.2%	7.1%	0.0%	10.0%	0.0%	4.3%	4.6%
Expanded public transportation	2.0%	0.9%	7.7%	0.0%	3.4%	1.4%	1.8%
More recreational opportunities around Clinton Lake	1.6%	2.7%	0.0%	0.0%	0.0%	0.5%	1.3%
More activities for teenagers	2.6%	0.0%	0.0%	0.0%	3.4%	1.9%	2.1%
More activities for seniors	0.2%	0.9%	0.0%	0.0%	0.0%	1.0%	0.4%
Improved access to local foods	0.5%	4.5%	15.4%	0.0%	3.4%	1.0%	1.2%
Better management of growth	7.3%	6.3%	0.0%	6.7%	3.4%	11.6%	7.8%
Maintaining the rural character of the County	3.3%	3.6%	0.0%	3.3%	3.4%	4.8%	3.8%
New or expanded conference space	0.2%	0.0%	0.0%	0.0%	0.0%	0.0%	0.1%

N=1046	Q29. What is your current employment status?							
	Full time employment	Part time employment	Full-time student	Full-time homemaker	Unemployed	Retired		
Q4. Best Represent (Cont.)								
Multi-use neighborhoods	0.8%	0.0%	0.0%	0.0%	3.4%	1.0%	0.8%	
Riverfront development with a mix of uses, public-access and activities	1.9%	1.8%	0.0%	0.0%	0.0%	0.0%	1.3%	
More arts and cultural opportunities	1.4%	0.0%	7.7%	0.0%	3.4%	1.0%	1.2%	
Development of the communications network (fiber)	5.9%	2.7%	23.1%	0.0%	10.3%	1.9%	4.9%	
Stronger retirement community	0.8%	4.5%	0.0%	3.3%	0.0%	2.9%	1.6%	
Other	5.1%	4.5%	0.0%	3.3%	6.9%	3.4%	4.6%	
No response	4.8%	8.9%	0.0%	6.7%	10.3%	13.0%	7.2%	

N=1046	Q29. What is your current employment status?							
	Full time employment	Part time employment	Full-time student	Full-time homemaker	Unemployed	Retired		
Q4, 2nd Best Represent								
A stronger community identity	2.0%	1.8%	0.0%	0.0%	0.0%	2.4%	1.9%	
More attractive City entrances	1.6%	0.0%	0.0%	0.0%	0.0%	2.4%	1.4%	
More parks and open space	2.6%	0.9%	15.4%	3.3%	0.0%	4.3%	3.1%	
More sidewalks, walking paths, and trails	5.3%	8.0%	0.0%	13.3%	6.9%	3.4%	5.4%	
More bicycle paths and routes	5.7%	7.1%	7.7%	3.3%	3.4%	1.9%	5.0%	
More restaurants, entertainment and cultural activities downtown	3.4%	0.9%	0.0%	0.0%	6.9%	0.5%	2.5%	
More housing in and around downtown	2.0%	0.9%	0.0%	3.3%	0.0%	2.4%	1.9%	
More affordable housing within the City	10.1%	11.6%	15.4%	6.7%	17.2%	8.7%	10.0%	
More employment opportunities	13.7%	13.4%	0.0%	6.7%	6.9%	14.0%	13.2%	

N=1046	Q29. What is your current employment status?							
	Full time employment	Part time employment	Full-time student	Full-time homemaker	Unemployed	Retired		
Q4, 2nd Best Represent (Cont.)								
Better protection of natural resources	6.2%	6.3%	7.7%	10.0%	3.4%	5.8%	6.3%	
Expanded public transportation	3.4%	6.3%	15.4%	6.7%	10.3%	3.9%	4.3%	
More recreational opportunities around Clinton Lake	4.5%	2.7%	0.0%	0.0%	3.4%	0.0%	3.2%	
More activities for teenagers	4.3%	3.6%	0.0%	3.3%	6.9%	3.4%	4.1%	
More activities for seniors	0.8%	1.8%	0.0%	3.3%	0.0%	5.3%	1.8%	
Improved access to local foods	3.0%	2.7%	15.4%	3.3%	0.0%	1.4%	2.7%	
Better management of growth	7.9%	8.0%	0.0%	13.3%	3.4%	8.7%	8.0%	
Maintaining the rural character of the County	3.9%	3.6%	0.0%	10.0%	0.0%	5.3%	4.1%	
New or expanded conference space	1.4%	0.0%	0.0%	0.0%	0.0%	0.5%	1.0%	

N=1046	Q29. What is your current employment status?							
	Full time employment	Part time employment	Full-time student	Full-time homemaker	Unemployed	Retired		
Q4, 2nd Best Represent (Cont.)							_	
Multi-use neighborhoods	0.8%	0.0%	7.7%	0.0%	0.0%	0.5%	0.7%	
Riverfront development with a mix of uses, public-access and activities	3.9%	3.6%	7.7%	0.0%	10.3%	2.9%	3.7%	
More arts and cultural opportunities	1.2%	3.6%	0.0%	0.0%	0.0%	0.0%	1.1%	
Development of the communications network (fiber)	4.7%	1.8%	7.7%	3.3%	6.9%	3.4%	4.1%	
Stronger retirement community	0.9%	1.8%	0.0%	0.0%	0.0%	5.3%	1.8%	
Other	0.6%	0.9%	0.0%	0.0%	3.4%	0.0%	0.6%	
No response	6.1%	8.9%	0.0%	10.0%	10.3%	13.5%	8.1%	

N=1046	Q29. What is your current employment status?							
	Full time employment	Part time employment	Full-time student	Full-time homemaker	Unemployed	Retired		
Q4. 3rd Best Represent						-		
A stronger community identity	2.3%	0.0%	7.7%	0.0%	3.4%	0.5%	1.7%	
More attractive City entrances	2.5%	3.6%	0.0%	3.3%	10.3%	1.4%	2.6%	
More parks and open space	2.6%	5.4%	0.0%	0.0%	0.0%	3.4%	2.9%	
More sidewalks, walking paths, and trails	6.8%	6.3%	15.4%	6.7%	6.9%	4.8%	6.4%	
More bicycle paths and routes	4.5%	2.7%	7.7%	3.3%	3.4%	1.4%	3.6%	
More restaurants, entertainment and cultural activities downtown	3.1%	1.8%	15.4%	0.0%	6.9%	1.0%	2.7%	
More housing in and around downtown	2.2%	0.9%	0.0%	0.0%	0.0%	1.4%	1.7%	
More affordable housing within the City	3.7%	4.5%	0.0%	3.3%	0.0%	7.2%	4.3%	
More employment opportunities	8.9%	6.3%	0.0%	10.0%	6.9%	9.2%	8.6%	

N=1046	Q29. What is your current employment status?							
	Full time employment	Part time employment	Full-time student	Full-time homemaker	Unemployed	Retired		
Q4. 3rd Best Represent (Cont.)								
Better protection of natural resources	6.2%	7.1%	0.0%	3.3%	3.4%	4.3%	5.7%	
Expanded public transportation	3.7%	5.4%	30.8%	3.3%	6.9%	3.9%	4.4%	
More recreational opportunities around Clinton Lake	3.0%	1.8%	7.7%	3.3%	6.9%	1.4%	2.7%	
More activities for teenagers	3.7%	4.5%	0.0%	6.7%	3.4%	7.2%	4.5%	
More activities for seniors	2.0%	4.5%	0.0%	0.0%	3.4%	4.8%	2.9%	
Improved access to local foods	2.6%	5.4%	0.0%	10.0%	6.9%	3.4%	3.3%	
Better management of growth	8.2%	7.1%	7.7%	10.0%	3.4%	7.2%	7.9%	
Maintaining the rural character of the County	3.0%	2.7%	0.0%	0.0%	3.4%	5.8%	3.3%	
New or expanded conference space	1.1%	0.9%	0.0%	0.0%	0.0%	1.9%	1.1%	

N=1046		Q29. W	hat is your curre	nt employment s	status?		Total
	Full time employment	Part time employment	Full-time student	Full-time homemaker	Unemployed	Retired	
Q4. 3rd Best Represent (Cont.)							
Multi-use neighborhoods	2.0%	2.7%	0.0%	6.7%	0.0%	2.4%	2.2%
Riverfront development with a mix of uses, public-access and activities	5.3%	5.4%	0.0%	6.7%	3.4%	1.9%	4.6%
More arts and cultural opportunities	3.7%	1.8%	0.0%	3.3%	3.4%	1.0%	2.9%
Development of the communications network (fiber)	8.5%	6.3%	0.0%	6.7%	6.9%	1.4%	6.6%
Stronger retirement community	1.4%	2.7%	0.0%	0.0%	0.0%	5.3%	2.2%
Other	0.6%	0.9%	7.7%	0.0%	0.0%	0.5%	0.7%
No response	8.2%	9.8%	0.0%	13.3%	10.3%	16.9%	10.4%

N=1046	Q29. What is your current employment status?							
	Full time employment	Part time employment	Full-time student	Full-time homemaker	Unemployed	Retired		
Q4. 4th Best Represent								
A stronger community identity	1.1%	3.6%	0.0%	0.0%	6.9%	1.4%	1.5%	
More attractive City entrances	2.8%	0.9%	7.7%	3.3%	3.4%	3.4%	2.8%	
More parks and open space	3.0%	2.7%	0.0%	0.0%	13.8%	1.9%	2.9%	
More sidewalks, walking paths, and trails	5.0%	5.4%	23.1%	0.0%	0.0%	3.4%	4.7%	
More bicycle paths and routes	4.8%	5.4%	0.0%	6.7%	3.4%	3.4%	4.5%	
More restaurants, entertainment and cultural activities downtown	3.0%	1.8%	0.0%	0.0%	0.0%	1.9%	2.4%	
More housing in and around downtown	1.6%	0.9%	7.7%	0.0%	0.0%	0.5%	1.2%	
More affordable housing within the City	5.7%	8.9%	15.4%	13.3%	3.4%	2.9%	5.7%	
More employment opportunities	3.7%	7.1%	15.4%	3.3%	3.4%	5.3%	4.5%	

N=1046	Q29. What is your current employment status?							
	Full time employment	Part time employment	Full-time student	Full-time homemaker	Unemployed	Retired		
Q4. 4th Best Represent (Cont.)								
Better protection of natural resources	5.7%	5.4%	7.7%	3.3%	10.3%	5.3%	5.7%	
Expanded public transportation	3.9%	5.4%	0.0%	3.3%	0.0%	2.9%	3.6%	
More recreational opportunities around Clinton Lake	3.0%	2.7%	0.0%	3.3%	0.0%	1.9%	2.6%	
More activities for teenagers	4.2%	2.7%	7.7%	10.0%	0.0%	3.4%	4.2%	
More activities for seniors	1.7%	2.7%	0.0%	0.0%	3.4%	1.9%	1.9%	
Improved access to local foods	4.8%	6.3%	0.0%	3.3%	3.4%	1.0%	4.0%	
Better management of growth	6.8%	4.5%	7.7%	3.3%	10.3%	6.3%	6.4%	
Maintaining the rural character of the County	3.4%	3.6%	0.0%	6.7%	6.9%	3.9%	3.7%	
New or expanded conference space	2.5%	1.8%	0.0%	0.0%	0.0%	1.0%	1.9%	

N=1046	Q29. What is your current employment status?						
	Full time employment	Part time employment	Full-time student	Full-time homemaker	Unemployed	Retired	
Q4. 4th Best Represent (Cont.)							
Multi-use neighborhoods	1.4%	0.9%	0.0%	0.0%	0.0%	1.9%	1.3%
Riverfront development with a mix of uses, public-access and activities	7.0%	6.3%	0.0%	10.0%	6.9%	6.3%	6.8%
More arts and cultural opportunities	3.9%	0.9%	0.0%	6.7%	6.9%	3.4%	3.5%
Development of the communications network (fiber)	5.9%	5.4%	7.7%	6.7%	0.0%	4.3%	5.4%
Stronger retirement community	2.3%	2.7%	0.0%	0.0%	0.0%	7.2%	3.2%
Other	1.2%	0.0%	0.0%	3.3%	0.0%	1.0%	1.1%
No response	11.6%	12.5%	0.0%	13.3%	17.2%	24.2%	14.4%

N=1046	Q29. What is your current employment status?							
	Full time employment	Part time employment	Full-time student	Full-time homemaker	Unemployed	Retired		
Q4. Best Represent								
A stronger community identity	9.2%	6.3%	15.4%	0.0%	10.3%	9.7%	8.7%	
More attractive City entrances	7.9%	7.1%	7.7%	10.0%	13.8%	8.2%	8.0%	
More parks and open space	11.2%	11.6%	15.4%	6.7%	17.2%	11.6%	11.5%	
More sidewalks, walking paths, and trails	21.7%	25.0%	38.5%	20.0%	20.7%	14.5%	20.7%	
More bicycle paths and routes	16.5%	17.9%	15.4%	13.3%	10.3%	7.7%	14.4%	
More restaurants, entertainment and cultural activities downtown	12.6%	8.0%	30.8%	10.0%	13.8%	3.4%	10.3%	
More housing in and around downtown	7.5%	3.6%	7.7%	3.3%	0.0%	6.3%	6.4%	
More affordable housing within the City	29.2%	34.8%	46.2%	26.7%	27.6%	28.5%	29.6%	
More employment opportunities	55.6%	50.0%	23.1%	66.7%	48.3%	55.1%	54.5%	

N=1046	Q29. What is your current employment status?						
	Full time employment	Part time employment	Full-time student	Full-time homemaker	Unemployed	Retired	
Q4. Best Represent (Cont.)							
Better protection of natural resources	22.4%	25.9%	15.4%	26.7%	17.2%	19.8%	22.4%
Expanded public transportation	13.0%	17.9%	53.8%	13.3%	20.7%	12.1%	14.1%
More recreational opportunities around Clinton Lake	12.0%	9.8%	7.7%	6.7%	10.3%	3.9%	9.8%
More activities for teenagers	14.9%	10.7%	7.7%	20.0%	13.8%	15.9%	14.9%
More activities for seniors	4.7%	9.8%	0.0%	3.3%	6.9%	13.0%	7.0%
Improved access to local foods	10.9%	18.8%	30.8%	16.7%	13.8%	6.8%	11.3%
Better management of growth	30.3%	25.9%	15.4%	33.3%	20.7%	33.8%	30.2%
Maintaining the rural character of the County	13.5%	13.4%	0.0%	20.0%	13.8%	19.8%	15.0%
New or expanded conference space	5.1%	2.7%	0.0%	0.0%	0.0%	3.4%	4.1%

N=1046	Q29. What is your current employment status?							
	Full time employment	Part time employment	Full-time student	Full-time homemaker	Unemployed	Retired		
Q4. Best Represent (Cont.)								
Multi-use neighborhoods	5.0%	3.6%	7.7%	6.7%	3.4%	5.8%	5.0%	
Riverfront development with a mix of uses, public-access and activities	18.0%	17.0%	7.7%	16.7%	20.7%	11.1%	16.4%	
More arts and cultural opportunities	10.2%	6.3%	7.7%	10.0%	13.8%	5.3%	8.8%	
Development of the communications network (fiber)	25.0%	16.1%	38.5%	16.7%	24.1%	11.1%	20.9%	
Stronger retirement community	5.4%	11.6%	0.0%	3.3%	0.0%	20.8%	8.8%	
Other	7.6%	6.3%	7.7%	6.7%	10.3%	4.8%	6.9%	
No response	4.8%	8.9%	0.0%	6.7%	10.3%	13.0%	7.2%	

Q5. Using a scale of "5 to "1" where "5" is a Major Strength and "1" is a Major Weakness, please rate each of the following aspects of life in the City of Lawrence and Unincorporated Areas of Douglas County. (Without "Don't Know")

N=1046		Q29. What is your current employment status?							
	Full time employment	Part time employment	Full-time student	Full-time homemaker	Unemployed	Retired			
Q5a. Availability of arts, musi-	c and cultural ameniti	<u>es</u>				_			
Major strength	34.9%	40.9%	30.8%	46.4%	14.3%	33.8%	35.0%		
Strength	47.6%	42.7%	53.8%	42.9%	50.0%	41.8%	45.9%		
Neutral	14.8%	14.5%	15.4%	7.1%	35.7%	22.4%	16.8%		
Weakness	2.4%	1.8%	0.0%	3.6%	0.0%	2.0%	2.1%		
Major weakness	0.3%	0.0%	0.0%	0.0%	0.0%	0.0%	0.2%		
Q5b. Availability of retail choi	<u>ices</u>								
Major strength	6.2%	5.4%	7.7%	3.6%	10.7%	7.9%	6.5%		
Strength	38.5%	49.5%	69.2%	32.1%	28.6%	34.0%	38.8%		
Neutral	30.6%	26.1%	15.4%	17.9%	32.1%	31.0%	29.5%		
Weakness	21.5%	14.4%	0.0%	39.3%	21.4%	19.7%	20.7%		
Major weakness	3.2%	4.5%	7.7%	7.1%	7.1%	7.4%	4.5%		

Q5. Using a scale of "5 to "1" where "5" is a Major Strength and "1" is a Major Weakness, please rate each of the following aspects of life in the City of Lawrence and Unincorporated Areas of Douglas County. (Without "Don't Know")

N=1046	Q29. What is your current employment status?							
	Full time employment	Part time employment	Full-time student	Full-time homemaker	Unemployed	Retired		
Q5c. Existing sidewalk network								
Major strength	4.4%	2.7%	0.0%	3.6%	0.0%	3.9%	3.9%	
Strength	31.5%	35.5%	61.5%	42.9%	35.7%	24.6%	31.4%	
Neutral	42.2%	36.4%	23.1%	35.7%	35.7%	48.8%	42.4%	
Weakness	19.2%	21.8%	15.4%	17.9%	21.4%	20.2%	19.5%	
Major weakness	2.7%	3.6%	0.0%	0.0%	7.1%	2.5%	2.9%	
Q5d. Protection of natural resources	<u>S</u>							
Major strength	2.7%	3.7%	0.0%	6.9%	3.6%	6.0%	3.5%	
Strength	25.7%	25.9%	23.1%	31.0%	28.6%	26.1%	26.0%	
Neutral	55.5%	53.7%	61.5%	41.4%	53.6%	51.8%	54.1%	
Weakness	14.4%	14.8%	7.7%	17.2%	10.7%	13.6%	14.4%	
Major weakness	1.7%	1.9%	7.7%	3.4%	3.6%	2.5%	2.1%	

Q5. Using a scale of "5 to "1" where "5" is a Major Strength and "1" is a Major Weakness, please rate each of the following aspects of life in the City of Lawrence and Unincorporated Areas of Douglas County. (Without "Don't Know")

N=1046	Q29. What is your current employment status?							
	Full time employment	Part time employment	Full-time student	Full-time homemaker	Unemployed	Retired		
Q5e. Public transportation								
Major strength	4.1%	4.5%	7.7%	7.1%	14.3%	5.9%	4.9%	
Strength	32.7%	37.8%	38.5%	28.6%	17.9%	32.7%	33.0%	
Neutral	45.8%	35.1%	23.1%	46.4%	42.9%	45.5%	44.0%	
Weakness	15.1%	17.1%	30.8%	17.9%	17.9%	14.4%	15.5%	
Major weakness	2.4%	5.4%	0.0%	0.0%	7.1%	1.5%	2.7%	
Q5f. Character of neighborhoods								
Major strength	10.4%	8.1%	7.7%	3.4%	3.6%	7.5%	9.2%	
Strength	46.2%	42.3%	53.8%	51.7%	42.9%	42.0%	45.1%	
Neutral	33.1%	31.5%	38.5%	27.6%	46.4%	39.0%	34.4%	
Weakness	9.6%	16.2%	0.0%	17.2%	3.6%	11.0%	10.5%	
Major weakness	0.6%	1.8%	0.0%	0.0%	3.6%	0.5%	0.8%	

Q5. Using a scale of "5 to "1" where "5" is a Major Strength and "1" is a Major Weakness, please rate each of the following aspects of life in the City of Lawrence and Unincorporated Areas of Douglas County. (Without "Don't Know")

N=1046	Q29. What is your current employment status?							
	Full time employment	Part time employment	Full-time student	Full-time homemaker	Unemployed	Retired		
Q5g. Availability of housing choice	<u>es</u>							
Major strength	3.9%	4.5%	7.7%	3.7%	7.1%	6.5%	4.7%	
Strength	25.2%	26.1%	38.5%	14.8%	28.6%	30.3%	26.2%	
Neutral	41.3%	39.6%	23.1%	40.7%	32.1%	40.8%	40.4%	
Weakness	24.6%	26.1%	15.4%	37.0%	25.0%	19.9%	24.1%	
Major weakness	5.0%	3.6%	15.4%	3.7%	7.1%	2.5%	4.6%	
Q5h. Availability of parks and ope	n space							
Major strength	12.8%	15.5%	7.7%	21.4%	10.7%	15.3%	13.5%	
Strength	57.1%	60.9%	46.2%	53.6%	57.1%	50.2%	55.8%	
Neutral	25.2%	14.5%	30.8%	10.7%	21.4%	25.6%	23.8%	
Weakness	4.3%	7.3%	15.4%	14.3%	10.7%	8.4%	6.2%	
Major weakness	0.6%	1.8%	0.0%	0.0%	0.0%	0.5%	0.7%	

Q5. Using a scale of "5 to "1" where "5" is a Major Strength and "1" is a Major Weakness, please rate each of the following aspects of life in the City of Lawrence and Unincorporated Areas of Douglas County. (Without "Don't Know")

N=1046	Q29. What is your current employment status?							
	Full time employment	Part time employment	Full-time student	Full-time homemaker	Unemployed	Retired		
Q5i. Employment opportunities								
Major strength	3.1%	2.7%	7.7%	6.9%	3.6%	6.4%	4.0%	
Strength	9.1%	13.6%	15.4%	3.4%	0.0%	10.8%	9.5%	
Neutral	34.6%	40.0%	46.2%	27.6%	32.1%	38.4%	35.9%	
Weakness	34.1%	33.6%	15.4%	34.5%	32.1%	31.0%	33.0%	
Major weakness	19.0%	10.0%	15.4%	27.6%	32.1%	13.3%	17.6%	
Q5j. Historic buildings and areas								
Major strength	15.7%	13.5%	7.7%	14.3%	10.7%	12.3%	14.5%	
Strength	48.7%	62.2%	61.5%	53.6%	46.4%	48.8%	50.3%	
Neutral	31.9%	17.1%	30.8%	28.6%	32.1%	36.0%	30.9%	
Weakness	3.5%	7.2%	0.0%	0.0%	7.1%	3.0%	4.0%	
Major weakness	0.2%	0.0%	0.0%	3.6%	3.6%	0.0%	0.3%	

Q5. Using a scale of "5 to "1" where "5" is a Major Strength and "1" is a Major Weakness, please rate each of the following aspects of life in the City of Lawrence and Unincorporated Areas of Douglas County. (Without "Don't Know")

N=1046	Q29. What is your current employment status?							
	Full time employment	Part time employment	Full-time student	Full-time homemaker	Unemployed	Retired		
Q5k. Rate of growth								
Major strength	2.4%	2.7%	7.7%	3.7%	3.6%	6.0%	3.3%	
Strength	21.1%	25.5%	15.4%	11.1%	10.7%	28.5%	22.4%	
Neutral	51.4%	50.9%	61.5%	55.6%	53.6%	45.5%	50.4%	
Weakness	18.6%	19.1%	7.7%	22.2%	25.0%	16.0%	18.4%	
Major weakness	6.5%	1.8%	7.7%	7.4%	7.1%	4.0%	5.5%	
Q51. Unique local identity								
Major strength	36.6%	37.8%	38.5%	39.3%	10.7%	23.8%	33.5%	
Strength	40.6%	44.1%	53.8%	28.6%	39.3%	45.0%	41.4%	
Neutral	20.1%	14.4%	7.7%	32.1%	46.4%	26.7%	22.0%	
Weakness	2.4%	3.6%	0.0%	0.0%	3.6%	4.5%	2.9%	
Major weakness	0.3%	0.0%	0.0%	0.0%	0.0%	0.0%	0.2%	

Q5. Using a scale of "5 to "1" where "5" is a Major Strength and "1" is a Major Weakness, please rate each of the following aspects of life in the City of Lawrence and Unincorporated Areas of Douglas County. (Without "Don't Know")

N=1046		Q29. What is your current employment status?							
	Full time employment	Part time employment	Full-time student	Full-time homemaker	Unemployed	Retired			
Q5m. Opportunities for comm	unity involvement								
Major strength	20.1%	19.8%	15.4%	17.9%	10.7%	17.4%	19.0%		
Strength	47.7%	51.4%	69.2%	50.0%	46.4%	37.8%	46.5%		
Neutral	25.9%	26.1%	15.4%	25.0%	42.9%	35.3%	28.0%		
Weakness	6.0%	2.7%	0.0%	7.1%	0.0%	6.5%	5.7%		
Major weakness	0.3%	0.0%	0.0%	0.0%	0.0%	3.0%	0.8%		
Q5n. Attention to environment	tal issues								
Major strength	11.2%	8.3%	15.4%	13.8%	7.1%	9.5%	10.5%		
Strength	35.9%	43.1%	53.8%	37.9%	32.1%	34.2%	36.4%		
Neutral	40.1%	33.9%	15.4%	31.0%	42.9%	39.2%	38.7%		
Weakness	10.3%	11.9%	15.4%	13.8%	7.1%	15.1%	11.8%		
Major weakness	2.5%	2.8%	0.0%	3.4%	10.7%	2.0%	2.6%		

Q5. Using a scale of "5 to "1" where "5" is a Major Strength and "1" is a Major Weakness, please rate each of the following aspects of life in the City of Lawrence and Unincorporated Areas of Douglas County. (Without "Don't Know")

N=1046	Q29. What is your current employment status?							
	Full time employment	Part time employment	Full-time student	Full-time homemaker	Unemployed	Retired		
Q5o. Downtown								
Major strength	52.7%	51.4%	69.2%	53.6%	32.1%	31.0%	47.7%	
Strength	33.6%	38.7%	30.8%	32.1%	32.1%	37.9%	35.1%	
Neutral	10.0%	6.3%	0.0%	3.6%	28.6%	18.7%	11.5%	
Weakness	3.0%	2.7%	0.0%	7.1%	7.1%	9.4%	4.5%	
Major weakness	0.6%	0.9%	0.0%	3.6%	0.0%	3.0%	1.3%	
Q5p. Population growth								
Major strength	3.5%	2.8%	0.0%	3.6%	0.0%	7.7%	4.1%	
Strength	21.4%	28.4%	23.1%	28.6%	7.1%	25.5%	22.7%	
Neutral	58.1%	56.0%	53.8%	57.1%	75.0%	53.1%	57.1%	
Weakness	12.7%	8.3%	15.4%	10.7%	7.1%	11.7%	12.0%	
Major weakness	4.4%	4.6%	7.7%	0.0%	10.7%	2.0%	4.0%	

Q5. Using a scale of "5 to "1" where "5" is a Major Strength and "1" is a Major Weakness, please rate each of the following aspects of life in the City of Lawrence and Unincorporated Areas of Douglas County. (Without "Don't Know")

N=1046	Q29. What is your current employment status?							
	Full time employment	Part time employment	Full-time student	Full-time homemaker	Unemployed	Retired		
Q5q. Presence of family farms							_	
Major strength	9.4%	12.6%	30.8%	17.2%	7.1%	10.9%	10.5%	
Strength	34.8%	38.7%	15.4%	48.3%	21.4%	28.4%	33.6%	
Neutral	41.1%	32.4%	53.8%	17.2%	50.0%	38.8%	39.5%	
Weakness	11.7%	9.9%	0.0%	13.8%	10.7%	17.9%	12.6%	
Major weakness	3.0%	6.3%	0.0%	3.4%	10.7%	4.0%	3.8%	
Q5r. Quality of life								
Major strength	27.5%	33.6%	30.8%	44.8%	17.9%	29.7%	28.7%	
Strength	55.6%	52.7%	61.5%	41.4%	42.9%	50.0%	53.3%	
Neutral	14.8%	9.1%	7.7%	3.4%	32.1%	13.9%	14.5%	
Weakness	1.6%	4.5%	0.0%	10.3%	7.1%	4.0%	2.7%	
Major weakness	0.6%	0.0%	0.0%	0.0%	0.0%	2.5%	0.9%	

Q5. Using a scale of "5 to "1" where "5" is a Major Strength and "1" is a Major Weakness, please rate each of the following aspects of life in the City of Lawrence and Unincorporated Areas of Douglas County. (Without "Don't Know")

N=1046	Q29. What is your current employment status?							
	Full time employment	Part time employment	Full-time student	Full-time homemaker	Unemployed	Retired		
Q5s. Existing roadway network								
Major strength	4.4%	4.6%	7.7%	13.8%	0.0%	10.3%	5.8%	
Strength	27.1%	37.6%	46.2%	10.3%	17.9%	36.5%	29.6%	
Neutral	34.4%	18.3%	23.1%	41.4%	42.9%	27.1%	31.6%	
Weakness	24.3%	27.5%	23.1%	27.6%	25.0%	20.7%	24.0%	
Major weakness	9.8%	11.9%	0.0%	6.9%	14.3%	5.4%	9.0%	
Q5t. Other								
Major strength	16.4%	16.7%	0.0%	0.0%	0.0%	12.5%	14.0%	
Strength	3.3%	8.3%	0.0%	0.0%	0.0%	12.5%	5.0%	
Neutral	9.8%	8.3%	100.0%	33.3%	40.0%	0.0%	11.0%	
Weakness	13.1%	16.7%	0.0%	0.0%	0.0%	31.3%	15.0%	
Major weakness	57.4%	50.0%	0.0%	66.7%	60.0%	43.8%	55.0%	

N=1046	Q29. What is your current employment status?							
	Full time employment	Part time employment	Full-time student	Full-time homemaker	Unemployed	Retired		
Q6. Most Important								
Availability of arts, music and cultural amenities	9.0%	6.3%	15.4%	3.3%	0.0%	7.2%	7.9%	
Availability of retail choices	1.1%	1.8%	0.0%	3.3%	0.0%	3.9%	1.7%	
Existing sidewalk network	0.9%	0.9%	7.7%	0.0%	0.0%	0.0%	0.8%	
Protection of natural resources	3.6%	3.6%	0.0%	0.0%	3.4%	2.9%	3.3%	
Public transportation	1.4%	4.5%	7.7%	0.0%	17.2%	1.4%	2.2%	
Character of neighborhoods	2.0%	0.9%	0.0%	0.0%	6.9%	1.0%	1.7%	
Availability of housing choices	3.3%	4.5%	7.7%	6.7%	3.4%	1.9%	3.3%	
Availability of parks and open space	2.6%	0.9%	0.0%	3.3%	3.4%	1.4%	2.2%	
Employment opportunities	11.0%	8.0%	7.7%	13.3%	24.1%	7.2%	10.4%	
Historic buildings and areas	1.1%	3.6%	0.0%	0.0%	0.0%	1.9%	1.4%	

N=1046	Q29. What is your current employment status?							
	Full time employment	Part time employment	Full-time student	Full-time homemaker	Unemployed	Retired		
Q6. Most Important (Cont.)						_		
Rate of growth	1.2%	0.0%	0.0%	0.0%	0.0%	1.9%	1.1%	
Unique local identity	13.4%	12.5%	15.4%	10.0%	0.0%	9.7%	12.1%	
Opportunities for community involvement	1.7%	2.7%	0.0%	3.3%	3.4%	0.0%	1.5%	
Attention to environmental issues	1.4%	4.5%	0.0%	0.0%	0.0%	1.0%	1.5%	
Downtown	15.4%	17.0%	23.1%	16.7%	10.3%	9.7%	14.2%	
Population growth	0.0%	0.9%	0.0%	0.0%	0.0%	0.5%	0.2%	
Presence of family farms	1.9%	0.9%	0.0%	6.7%	3.4%	1.9%	2.0%	
Quality of life	10.4%	9.8%	7.7%	16.7%	0.0%	15.5%	11.2%	
Existing roadway network	5.3%	1.8%	0.0%	0.0%	10.3%	3.4%	4.4%	
Other	1.9%	1.8%	0.0%	0.0%	0.0%	3.4%	2.0%	
No response	11.5%	13.4%	7.7%	16.7%	13.8%	24.2%	14.5%	

N=1046	Q29. What is your current employment status?							
	Full time employment	Part time employment	Full-time student	Full-time homemaker	Unemployed	Retired		
Q6. 2nd Important								
Availability of arts, music and cultural amenities	4.8%	5.4%	7.7%	23.3%	3.4%	6.8%	5.8%	
Availability of retail choices	2.8%	1.8%	7.7%	0.0%	6.9%	2.4%	2.7%	
Existing sidewalk network	1.9%	1.8%	7.7%	0.0%	0.0%	1.0%	1.6%	
Protection of natural resources	2.0%	4.5%	7.7%	6.7%	3.4%	1.0%	2.4%	
Public transportation	2.0%	3.6%	7.7%	3.3%	3.4%	2.9%	2.5%	
Character of neighborhoods	4.3%	1.8%	7.7%	0.0%	3.4%	1.9%	3.4%	
Availability of housing choices	4.2%	3.6%	7.7%	6.7%	10.3%	3.9%	4.3%	
Availability of parks and open space	4.3%	3.6%	0.0%	0.0%	0.0%	2.9%	3.7%	
Employment opportunities	7.8%	8.9%	15.4%	3.3%	10.3%	9.2%	8.1%	
Historic buildings and areas	3.7%	3.6%	0.0%	3.3%	6.9%	2.9%	3.5%	

N=1046	Q29. What is your current employment status?							
	Full time employment	Part time employment	Full-time student	Full-time homemaker	Unemployed	Retired		
Q6. 2nd Important (Cont.)						_		
Rate of growth	0.9%	2.7%	0.0%	3.3%	6.9%	1.4%	1.4%	
Unique local identity	9.3%	8.0%	0.0%	3.3%	3.4%	5.8%	8.0%	
Opportunities for community involvement	4.5%	1.8%	0.0%	0.0%	3.4%	2.9%	3.6%	
Attention to environmental issues	2.2%	0.9%	0.0%	0.0%	6.9%	0.0%	1.7%	
Downtown	16.1%	11.6%	15.4%	13.3%	10.3%	11.1%	14.4%	
Population growth	0.9%	0.0%	0.0%	0.0%	0.0%	1.4%	0.9%	
Presence of family farms	2.5%	3.6%	7.7%	3.3%	0.0%	2.4%	2.6%	
Quality of life	9.6%	13.4%	0.0%	13.3%	6.9%	10.6%	10.1%	
Existing roadway network	1.6%	2.7%	0.0%	0.0%	0.0%	3.9%	2.0%	
Other	0.3%	2.7%	0.0%	0.0%	0.0%	0.0%	0.5%	
No response	14.1%	14.3%	7.7%	16.7%	13.8%	25.6%	16.5%	

N=1046	Q29. What is your current employment status?							
	Full time employment	Part time employment	Full-time student	Full-time homemaker	Unemployed	Retired		
Q6. 3rd Important								
Availability of arts, music and cultural amenities	11.0%	10.7%	15.4%	10.0%	3.4%	4.3%	9.4%	
Availability of retail choices	3.7%	4.5%	7.7%	3.3%	6.9%	3.4%	3.9%	
Existing sidewalk network	2.0%	1.8%	0.0%	3.3%	6.9%	0.5%	1.8%	
Protection of natural resources	2.3%	1.8%	0.0%	0.0%	6.9%	1.0%	2.1%	
Public transportation	1.6%	2.7%	7.7%	0.0%	6.9%	5.8%	2.7%	
Character of neighborhoods	2.2%	4.5%	7.7%	3.3%	0.0%	1.9%	2.5%	
Availability of housing choices	3.6%	4.5%	7.7%	0.0%	3.4%	2.9%	3.4%	
Availability of parks and open space	4.7%	3.6%	23.1%	6.7%	3.4%	6.8%	5.2%	
Employment opportunities	3.7%	4.5%	7.7%	6.7%	3.4%	2.4%	3.7%	
Historic buildings and areas	3.9%	4.5%	0.0%	0.0%	6.9%	2.4%	3.5%	

N=1046	Q29. What is your current employment status?							
	Full time employment	Part time employment	Full-time student	Full-time homemaker	Unemployed	Retired		
Q6. 3rd Important (Cont.)						_		
Rate of growth	2.8%	1.8%	0.0%	0.0%	3.4%	1.4%	2.3%	
Unique local identity	7.8%	9.8%	0.0%	13.3%	0.0%	3.9%	7.0%	
Opportunities for community involvement	4.2%	3.6%	0.0%	3.3%	0.0%	3.4%	3.7%	
Attention to environmental issues	2.6%	3.6%	7.7%	6.7%	0.0%	2.4%	3.0%	
Downtown	11.5%	5.4%	7.7%	3.3%	6.9%	7.7%	9.6%	
Population growth	0.9%	1.8%	0.0%	10.0%	0.0%	1.4%	1.3%	
Presence of family farms	3.1%	2.7%	0.0%	0.0%	3.4%	3.9%	3.2%	
Quality of life	9.6%	11.6%	0.0%	3.3%	10.3%	10.1%	9.6%	
Existing roadway network	1.9%	0.9%	0.0%	10.0%	3.4%	5.8%	2.8%	
Other	0.8%	0.0%	0.0%	0.0%	0.0%	0.0%	0.5%	
No response	16.1%	16.1%	7.7%	16.7%	24.1%	28.5%	18.9%	

N=1046	Q29. What is your current employment status?							
	Full time employment	Part time employment	Full-time student	Full-time homemaker	Unemployed	Retired		
Q6. 4th Important								
Availability of arts, music and cultural amenities	7.6%	10.7%	15.4%	6.7%	3.4%	9.2%	8.2%	
Availability of retail choices	3.7%	1.8%	7.7%	3.3%	6.9%	4.8%	3.8%	
Existing sidewalk network	2.5%	0.0%	0.0%	0.0%	0.0%	0.5%	1.6%	
Protection of natural resources	1.9%	1.8%	7.7%	0.0%	0.0%	2.4%	1.9%	
Public transportation	2.5%	1.8%	7.7%	3.3%	3.4%	1.0%	2.3%	
Character of neighborhoods	3.7%	0.9%	0.0%	0.0%	0.0%	4.3%	3.3%	
Availability of housing choices	3.3%	2.7%	0.0%	10.0%	0.0%	4.3%	3.4%	
Availability of parks and open space	6.2%	5.4%	0.0%	3.3%	6.9%	4.8%	5.7%	
Employment opportunities	2.0%	0.9%	0.0%	6.7%	6.9%	1.9%	2.1%	
Historic buildings and areas	3.1%	8.9%	0.0%	3.3%	0.0%	3.4%	3.6%	

N=1046	Q29. What is your current employment status?							
	Full time employment	Part time employment	Full-time student	Full-time homemaker	Unemployed	Retired		
Q6. 4th Important (Cont.)								
Rate of growth	2.5%	0.9%	15.4%	3.3%	10.3%	1.4%	2.5%	
Unique local identity	5.7%	8.0%	15.4%	3.3%	0.0%	4.3%	5.5%	
Opportunities for community involvement	4.2%	4.5%	7.7%	6.7%	0.0%	3.4%	4.1%	
Attention to environmental issues	3.4%	1.8%	7.7%	3.3%	3.4%	1.0%	2.8%	
Downtown	6.7%	10.7%	7.7%	3.3%	0.0%	7.7%	7.0%	
Population growth	1.7%	0.9%	0.0%	0.0%	0.0%	1.4%	1.4%	
Presence of family farms	3.3%	4.5%	0.0%	6.7%	6.9%	1.4%	3.3%	
Quality of life	13.2%	8.0%	0.0%	10.0%	13.8%	6.3%	11.0%	
Existing roadway network	2.3%	3.6%	0.0%	0.0%	6.9%	2.9%	2.6%	
Other	0.9%	0.9%	0.0%	3.3%	0.0%	0.5%	0.9%	
No response	19.6%	21.4%	7.7%	23.3%	31.0%	32.9%	22.8%	

N=1046	Q29. What is your current employment status?							
	Full time employment	Part time employment	Full-time student	Full-time homemaker	Unemployed	Retired		
Q6. Most Important								
Availability of arts, music and cultural amenities	32.5%	33.0%	53.8%	43.3%	10.3%	27.5%	31.4%	
Availability of retail choices	11.3%	9.8%	23.1%	10.0%	20.7%	14.5%	12.1%	
Existing sidewalk network	7.3%	4.5%	15.4%	3.3%	6.9%	1.9%	5.8%	
Protection of natural resources	9.8%	11.6%	15.4%	6.7%	13.8%	7.2%	9.8%	
Public transportation	7.5%	12.5%	30.8%	6.7%	31.0%	11.1%	9.7%	
Character of neighborhoods	12.3%	8.0%	15.4%	3.3%	10.3%	9.2%	10.9%	
Availability of housing choices	14.3%	15.2%	23.1%	23.3%	17.2%	13.0%	14.5%	
Availability of parks and open space	17.9%	13.4%	23.1%	13.3%	13.8%	15.9%	16.8%	
Employment opportunities	24.5%	22.3%	30.8%	30.0%	44.8%	20.8%	24.4%	
Historic buildings and areas	11.8%	20.5%	0.0%	6.7%	13.8%	10.6%	12.1%	

N=1046	Q29. What is your current employment status?							
	Full time employment	Part time employment	Full-time student	Full-time homemaker	Unemployed	Retired		
Q6. Most Important (Cont.)						_		
Rate of growth	7.5%	5.4%	15.4%	6.7%	20.7%	6.3%	7.4%	
Unique local identity	36.2%	38.4%	30.8%	30.0%	3.4%	23.7%	32.7%	
Opportunities for community involvement	14.6%	12.5%	7.7%	13.3%	6.9%	9.7%	13.0%	
Attention to environmental issues	9.6%	10.7%	15.4%	10.0%	10.3%	4.3%	9.0%	
Downtown	49.7%	44.6%	53.8%	36.7%	27.6%	36.2%	45.2%	
Population growth	3.6%	3.6%	0.0%	10.0%	0.0%	4.8%	3.8%	
Presence of family farms	10.7%	11.6%	7.7%	16.7%	13.8%	9.7%	11.1%	
Quality of life	42.9%	42.9%	7.7%	43.3%	31.0%	42.5%	41.9%	
Existing roadway network	11.0%	8.9%	0.0%	10.0%	20.7%	15.9%	11.8%	
Other	3.9%	5.4%	0.0%	3.3%	0.0%	3.9%	3.8%	
No response	11.5%	13.4%	7.7%	16.7%	13.8%	24.2%	14.5%	

Q7. Several components of the City's and County's transportation system are listed below. Please rate your overall satisfaction with each component on a scale of 5 to 1, where 5 means "Very Satisfied" and 1 means "Very Dissatisfied." (Without "Don't Know")

N=1046	Q29. What is your current employment status?						
	Full time employment	Part time employment	Full-time student	Full-time homemaker	Unemployed	Retired	
Q7a. Ease of travel by car on highw	<u>rays</u>						
Very satisfied	22.6%	22.0%	38.5%	20.0%	3.4%	24.0%	22.5%
Satisfied	53.1%	56.0%	46.2%	63.3%	48.3%	56.0%	53.9%
Neutral	10.2%	9.2%	7.7%	10.0%	24.1%	10.5%	10.6%
Dissatisfied	9.6%	8.3%	7.7%	3.3%	13.8%	7.5%	9.0%
Very dissatisfied	4.4%	4.6%	0.0%	3.3%	10.3%	2.0%	4.0%
Q7b. Ease of travel by car on major	streets						
Very satisfied	10.8%	7.3%	7.7%	10.0%	6.9%	14.8%	10.9%
Satisfied	33.1%	39.1%	53.8%	50.0%	34.5%	40.4%	35.8%
Neutral	16.8%	20.0%	23.1%	3.3%	17.2%	20.7%	17.7%
Dissatisfied	28.2%	24.5%	15.4%	26.7%	27.6%	16.7%	25.4%
Very dissatisfied	11.1%	9.1%	0.0%	10.0%	13.8%	7.4%	10.2%

Q7. Several components of the City's and County's transportation system are listed below. Please rate your overall satisfaction with each component on a scale of 5 to 1, where 5 means "Very Satisfied" and 1 means "Very Dissatisfied." (Without "Don't Know")

N=1046		Q29. What is your current employment status?							
	Full time employment	Part time employment	Full-time student	Full-time homemaker	Unemployed	Retired			
Q7c. Ease of travel by car on	neighborhood streets								
Very satisfied	11.0%	10.0%	0.0%	10.0%	3.4%	8.9%	10.1%		
Satisfied	48.2%	50.9%	53.8%	60.0%	55.2%	49.8%	49.3%		
Neutral	23.5%	22.7%	30.8%	10.0%	24.1%	25.6%	23.6%		
Dissatisfied	13.5%	10.9%	7.7%	16.7%	13.8%	10.8%	12.9%		
Very dissatisfied	3.8%	5.5%	7.7%	3.3%	3.4%	4.9%	4.2%		
Q7d. Ease of access to major	streets from neighborh	oods_							
Very satisfied	10.9%	8.3%	23.1%	10.7%	6.9%	14.8%	11.4%		
Satisfied	46.4%	56.9%	61.5%	64.3%	37.9%	45.3%	47.4%		
Neutral	24.6%	22.0%	7.7%	17.9%	31.0%	22.2%	24.0%		
Dissatisfied	13.1%	9.2%	7.7%	7.1%	20.7%	10.8%	12.2%		
Very dissatisfied	5.0%	3.7%	0.0%	0.0%	3.4%	6.9%	5.1%		

Q7. Several components of the City's and County's transportation system are listed below. Please rate your overall satisfaction with each component on a scale of 5 to 1, where 5 means "Very Satisfied" and 1 means "Very Dissatisfied." (Without "Don't Know")

N=1046		Q29. What is your current employment status?						
	Full time employment	Part time employment	Full-time student	Full-time homemaker	Unemployed	Retired		
Q7e. Ease of walking in City of	of Lawrence							
Very satisfied	15.5%	14.7%	0.0%	6.9%	3.6%	17.5%	15.1%	
Satisfied	47.8%	49.5%	69.2%	65.5%	50.0%	40.4%	47.4%	
Neutral	22.3%	15.6%	23.1%	17.2%	25.0%	28.4%	22.5%	
Dissatisfied	12.9%	17.4%	7.7%	6.9%	17.9%	9.8%	12.7%	
Very dissatisfied	1.5%	2.8%	0.0%	3.4%	3.6%	3.8%	2.2%	
Q7f. Ease of bicycling in City	of Lawrence							
Very satisfied	7.0%	7.1%	0.0%	0.0%	0.0%	8.5%	6.8%	
Satisfied	28.6%	31.3%	36.4%	30.8%	34.6%	23.5%	28.4%	
Neutral	35.4%	26.3%	9.1%	34.6%	38.5%	47.1%	36.2%	
Dissatisfied	21.8%	28.3%	45.5%	30.8%	11.5%	17.6%	22.0%	
Very dissatisfied	7.2%	7.1%	9.1%	3.8%	15.4%	3.3%	6.6%	

Q7. Several components of the City's and County's transportation system are listed below. Please rate your overall satisfaction with each component on a scale of 5 to 1, where 5 means "Very Satisfied" and 1 means "Very Dissatisfied." (Without "Don't Know")

N=1046		Q29. What is your current employment status?						
	Full time employment	Part time employment	Full-time student	Full-time homemaker	Unemployed	Retired		
Q7g. Safety of walking in C	City of Lawrence							
Very satisfied	11.4%	11.9%	0.0%	3.4%	7.1%	12.8%	11.2%	
Satisfied	42.3%	40.4%	53.8%	51.7%	42.9%	45.3%	42.9%	
Neutral	24.6%	25.7%	30.8%	20.7%	28.6%	26.3%	25.1%	
Dissatisfied	18.4%	16.5%	7.7%	20.7%	17.9%	10.6%	16.6%	
Very dissatisfied	3.4%	5.5%	7.7%	3.4%	3.6%	5.0%	4.2%	
Q7h. Safety of bicycling in	City of Lawrence							
Very satisfied	5.4%	7.9%	0.0%	0.0%	3.7%	5.8%	5.5%	
Satisfied	19.9%	13.9%	18.2%	18.5%	18.5%	22.7%	19.6%	
Neutral	34.1%	26.7%	18.2%	37.0%	37.0%	42.2%	34.8%	
Dissatisfied	30.3%	40.6%	36.4%	33.3%	18.5%	22.7%	29.9%	
Very dissatisfied	10.2%	10.9%	27.3%	11.1%	22.2%	6.5%	10.2%	

Q7. Several components of the City's and County's transportation system are listed below. Please rate your overall satisfaction with each component on a scale of 5 to 1, where 5 means "Very Satisfied" and 1 means "Very Dissatisfied." (Without "Don't Know")

N=1046		Q29. What is your current employment status?							
	Full time employment	Part time employment	Full-time student	Full-time homemaker	Unemployed	Retired			
Q7i. Existing bicycle system	throughout County								
Very satisfied	5.3%	6.2%	0.0%	0.0%	0.0%	7.4%	5.5%		
Satisfied	19.0%	17.5%	10.0%	23.1%	12.0%	17.6%	18.5%		
Neutral	40.0%	32.0%	50.0%	42.3%	48.0%	51.4%	41.5%		
Dissatisfied	25.8%	36.1%	40.0%	23.1%	12.0%	14.9%	24.6%		
Very dissatisfied	9.9%	8.2%	0.0%	11.5%	28.0%	8.8%	9.9%		
Q7j. Existing walking and hik	cing system throughout	County							
Very satisfied	5.7%	7.4%	0.0%	0.0%	3.8%	7.6%	6.0%		
Satisfied	33.4%	24.2%	11.1%	33.3%	30.8%	32.9%	32.0%		
Neutral	38.4%	32.6%	66.7%	41.7%	42.3%	44.3%	39.2%		
Dissatisfied	18.2%	28.4%	11.1%	20.8%	3.8%	10.8%	17.5%		
Very dissatisfied	4.3%	7.4%	11.1%	4.2%	19.2%	4.4%	5.2%		

Q7. Several components of the City's and County's transportation system are listed below. Please rate your overall satisfaction with each component on a scale of 5 to 1, where 5 means "Very Satisfied" and 1 means "Very Dissatisfied." (Without "Don't Know")

N=1046	Q29. What is your current employment status?							
	Full time employment	Part time employment	Full-time student	Full-time homemaker	Unemployed	Retired		
Q7k. Existing road system in Cou	nty						_	
Very satisfied	8.0%	5.8%	0.0%	3.3%	3.7%	6.9%	7.3%	
Satisfied	42.0%	42.3%	45.5%	46.7%	44.4%	50.0%	43.5%	
Neutral	37.5%	37.5%	45.5%	40.0%	44.4%	30.3%	36.6%	
Dissatisfied	10.1%	12.5%	9.1%	6.7%	7.4%	9.0%	9.9%	
Very dissatisfied	2.5%	1.9%	0.0%	3.3%	0.0%	3.7%	2.7%	
Q7l. Quality of public transportati	on (bus service)							
Very satisfied	7.4%	9.1%	8.3%	8.3%	4.2%	4.9%	7.0%	
Satisfied	27.8%	26.3%	41.7%	25.0%	29.2%	37.8%	29.8%	
Neutral	44.8%	46.5%	8.3%	50.0%	45.8%	47.0%	45.0%	
Dissatisfied	14.5%	11.1%	41.7%	12.5%	16.7%	6.1%	12.8%	
Very dissatisfied	5.5%	7.1%	0.0%	4.2%	4.2%	4.3%	5.5%	

Q7. Several components of the City's and County's transportation system are listed below. Please rate your overall satisfaction with each component on a scale of 5 to 1, where 5 means "Very Satisfied" and 1 means "Very Dissatisfied." (Without "Don't Know")

N=1046		Q29. What is your current employment status?							
	Full time employment	Part time employment	Full-time student	Full-time homemaker	Unemployed	Retired			
Q7m. Other									
Very satisfied	10.5%	0.0%	0.0%	0.0%	0.0%	7.7%	8.5%		
Satisfied	5.3%	0.0%	0.0%	0.0%	0.0%	7.7%	4.2%		
Neutral	5.3%	10.0%	50.0%	0.0%	40.0%	7.7%	9.9%		
Dissatisfied	21.1%	10.0%	50.0%	0.0%	0.0%	15.4%	16.9%		
Very dissatisfied	57.9%	80.0%	0.0%	0.0%	60.0%	61.5%	60.6%		

N=1046	Q29. What is your current employment status?							
	Full time employment	Part time employment	Full-time student	Full-time homemaker	Unemployed	Retired		
Q8. Most Important								
Ease of travel by car on highways	8.7%	5.4%	0.0%	10.0%	10.3%	7.2%	8.0%	
Ease of travel by car on major streets	27.8%	25.0%	30.8%	33.3%	24.1%	22.2%	26.6%	
Ease of travel by car on neighborhood streets	3.7%	1.8%	7.7%	0.0%	6.9%	3.9%	3.6%	
Ease of access to major streets from neighborhoods	2.0%	2.7%	7.7%	3.3%	3.4%	2.4%	2.4%	
Ease of walking in City of Lawrence	6.1%	6.3%	7.7%	3.3%	3.4%	6.3%	6.0%	
Ease of bicycling in City of Lawrence	6.5%	8.0%	7.7%	6.7%	3.4%	3.4%	5.9%	
Safety of walking in City of Lawrence	5.7%	7.1%	0.0%	6.7%	0.0%	5.8%	5.7%	
Safety of bicycling in City of Lawrence	7.3%	8.9%	0.0%	6.7%	6.9%	5.8%	7.0%	
Existing bicycle system throughout County	2.5%	0.0%	0.0%	0.0%	3.4%	3.4%	2.3%	

N=1046	Q29. What is your current employment status?						
	Full time employment	Part time employment	Full-time student	Full-time homemaker	Unemployed	Retired	
Q8. Most Important (Cont.)							
Existing walking and hiking system throughout County	2.3%	4.5%	0.0%	0.0%	0.0%	2.4%	2.4%
Existing road system in County	3.1%	3.6%	0.0%	0.0%	3.4%	6.3%	3.7%
Quality of public transportation (bus service)	9.5%	9.8%	23.1%	10.0%	13.8%	7.7%	9.4%
Other	2.6%	3.6%	7.7%	3.3%	6.9%	1.0%	2.6%
No response	12.1%	13.4%	7.7%	16.7%	13.8%	22.2%	14.3%

N=1046	Q29. What is your current employment status?							
	Full time employment	Part time employment	Full-time student	Full-time homemaker	Unemployed	Retired		
Q8. 2nd Important						_		
Ease of travel by car on highways	5.9%	2.7%	7.7%	6.7%	10.3%	5.3%	5.5%	
Ease of travel by car on major streets	14.0%	11.6%	0.0%	10.0%	10.3%	10.1%	12.5%	
Ease of travel by car on neighborhood streets	7.9%	8.0%	7.7%	3.3%	13.8%	9.2%	8.2%	
Ease of access to major streets from neighborhoods	5.3%	1.8%	0.0%	3.3%	10.3%	5.3%	5.1%	
Ease of walking in City of Lawrence	6.2%	9.8%	7.7%	3.3%	3.4%	3.9%	6.0%	
Ease of bicycling in City of Lawrence	8.1%	7.1%	7.7%	3.3%	6.9%	3.4%	6.8%	
Safety of walking in City of Lawrence	9.3%	7.1%	15.4%	10.0%	10.3%	13.5%	10.1%	
Safety of bicycling in City of Lawrence	10.9%	17.9%	23.1%	20.0%	6.9%	7.2%	11.1%	
Existing bicycle system throughout County	3.7%	6.3%	0.0%	6.7%	0.0%	2.4%	3.6%	

N=1046	Q29. What is your current employment status?							
	Full time employment	Part time employment	Full-time student	Full-time homemaker	Unemployed	Retired		
Q8. 2nd Important (Cont.)								
Existing walking and hiking system throughout County	2.2%	0.9%	0.0%	6.7%	0.0%	3.4%	2.4%	
Existing road system in County	4.7%	0.9%	0.0%	6.7%	0.0%	3.9%	4.0%	
Quality of public transportation (bus service)	3.7%	8.0%	23.1%	3.3%	3.4%	2.9%	4.2%	
Other	0.6%	0.0%	0.0%	0.0%	0.0%	1.0%	0.6%	
No response	17.5%	17.9%	7.7%	16.7%	24.1%	28.5%	19.8%	

N=1046	Q29. What is your current employment status?							
	Full time employment	Part time employment	Full-time student	Full-time homemaker	Unemployed	Retired		
Q8. 3rd Important						_		
Ease of travel by car on highways	3.0%	4.5%	0.0%	0.0%	3.4%	1.9%	2.8%	
Ease of travel by car on major streets	4.7%	8.0%	15.4%	3.3%	10.3%	4.8%	5.3%	
Ease of travel by car on neighborhood streets	6.8%	3.6%	15.4%	6.7%	3.4%	7.7%	6.7%	
Ease of access to major streets from neighborhoods	7.3%	8.9%	0.0%	0.0%	0.0%	9.2%	7.4%	
Ease of walking in City of Lawrence	7.1%	5.4%	7.7%	13.3%	13.8%	6.3%	7.2%	
Ease of bicycling in City of Lawrence	6.2%	8.0%	0.0%	13.3%	3.4%	3.4%	5.8%	
Safety of walking in City of Lawrence	7.8%	8.0%	0.0%	6.7%	6.9%	6.8%	7.4%	
Safety of bicycling in City of Lawrence	9.2%	6.3%	30.8%	10.0%	3.4%	7.7%	8.6%	
Existing bicycle system throughout County	5.7%	4.5%	0.0%	6.7%	3.4%	3.4%	5.0%	

N=1046	Q29. What is your current employment status?						
	Full time employment	Part time employment	Full-time student	Full-time homemaker	Unemployed	Retired	
Q8. 3rd Important (Cont.)							
Existing walking and hiking system throughout County	6.5%	8.0%	15.4%	10.0%	0.0%	4.8%	6.4%
Existing road system in County	5.6%	7.1%	0.0%	3.3%	6.9%	2.9%	5.2%
Quality of public transportation (bus service)	7.0%	8.0%	0.0%	10.0%	13.8%	4.3%	6.8%
Other	0.3%	0.0%	0.0%	0.0%	0.0%	1.4%	0.6%
No response	22.8%	19.6%	15.4%	16.7%	31.0%	35.3%	25.0%

N=1046	Q29. What is your current employment status?							
	Full time employment	Part time employment	Full-time student	Full-time homemaker	Unemployed	Retired		
Q8. Most Important						_		
Ease of travel by car on highways	17.5%	12.5%	7.7%	16.7%	24.1%	14.5%	16.3%	
Ease of travel by car on major streets	46.4%	44.6%	46.2%	46.7%	44.8%	37.2%	44.4%	
Ease of travel by car on neighborhood streets	18.5%	13.4%	30.8%	10.0%	24.1%	20.8%	18.5%	
Ease of access to major streets from neighborhoods	14.6%	13.4%	7.7%	6.7%	13.8%	16.9%	14.8%	
Ease of walking in City of Lawrence	19.4%	21.4%	23.1%	20.0%	20.7%	16.4%	19.2%	
Ease of bicycling in City of Lawrence	20.8%	23.2%	15.4%	23.3%	13.8%	10.1%	18.5%	
Safety of walking in City of Lawrence	22.8%	22.3%	15.4%	23.3%	17.2%	26.1%	23.2%	
Safety of bicycling in City of Lawrence	27.3%	33.0%	53.8%	36.7%	17.2%	20.8%	26.7%	
Existing bicycle system throughout County	12.0%	10.7%	0.0%	13.3%	6.9%	9.2%	10.9%	

N=1046	Q29. What is your current employment status?							
	Full time employment	Part time employment	Full-time student	Full-time homemaker	Unemployed	Retired		
Q8. Most Important (Cont.)								
Existing walking and hiking system throughout County	11.0%	13.4%	15.4%	16.7%	0.0%	10.6%	11.2%	
Existing road system in County	13.4%	11.6%	0.0%	10.0%	10.3%	13.0%	12.9%	
Quality of public transportation (bus service)	20.2%	25.9%	46.2%	23.3%	31.0%	15.0%	20.4%	
Other	3.6%	3.6%	7.7%	3.3%	6.9%	3.4%	3.7%	
No response	12.1%	13.4%	7.7%	16.7%	13.8%	22.2%	14.3%	

Q9. Overall, how satisfied are you with the quality of new residential subdivisions in the City of Lawrence?

N=1046	Q29. What is your current employment status?							
	Full time employment	Part time employment	Full-time student	Full-time homemaker	Unemployed	Retired		
Q9. How satisfied are you with the	quality of new re	sidential subdivi	sions in the City	of Lawrence?				
Very satisfied	4.5%	4.5%	15.4%	3.3%	0.0%	10.6%	5.6%	
Satisfied	25.8%	29.5%	23.1%	20.0%	24.1%	24.6%	25.6%	
Neutral	30.7%	26.8%	7.7%	26.7%	44.8%	27.1%	29.5%	
Dissatisfied	11.6%	16.1%	7.7%	23.3%	6.9%	9.2%	12.0%	
Very dissatisfied	6.1%	1.8%	7.7%	3.3%	6.9%	4.8%	5.3%	
Don't know	21.3%	21.4%	38.5%	23.3%	17.2%	23.7%	21.9%	

Q11. Overall, how satisfied are you with the site layout and architectural design of new commercial development in the City of Lawrence?

N=1046		Q29. W	hat is your curre	our current employment status?				
	Full time employment	Part time employment	Full-time student	Full-time homemaker	Unemployed	Retired		
Q11. How satisfied are you with the	e site layout and	architectural desig	gn of new comn	nercial developn	nent in the City of	Lawrence?		
Very satisfied	3.4%	0.9%	0.0%	0.0%	0.0%	3.4%	2.9%	
Satisfied	29.2%	27.7%	30.8%	20.0%	24.1%	32.9%	29.2%	
Neutral	35.9%	35.7%	30.8%	33.3%	31.0%	32.4%	35.1%	
Dissatisfied	13.7%	18.8%	0.0%	23.3%	10.3%	13.5%	14.2%	
Very dissatisfied	4.0%	1.8%	0.0%	3.3%	10.3%	4.8%	4.2%	
Don't know	13.8%	15.2%	38.5%	20.0%	24.1%	13.0%	14.4%	

Q13. Overall, how satisfied are you with the site layout and architectural design of new industrial development in the City of Lawrence?

N=1046	Q29. What is your current employment status?							
	Full time employment	Part time employment	Full-time student	Full-time homemaker	Unemployed	Retired		
Q13. Overall, how satisfied are you	with the site lay	out and architectu	ıral design of ne	w industrial dev	velopment in the C	tity of Lawrence?		
Very satisfied	2.2%	2.7%	0.0%	0.0%	0.0%	2.9%	2.2%	
Satisfied	18.9%	17.0%	23.1%	16.7%	13.8%	23.7%	19.3%	
Neutral	39.0%	35.7%	30.8%	30.0%	34.5%	38.6%	38.3%	
Dissatisfied	5.6%	3.6%	0.0%	10.0%	10.3%	5.8%	5.5%	
Very dissatisfied	1.4%	0.9%	0.0%	0.0%	3.4%	2.4%	1.5%	
Don't know	32.9%	40.2%	46.2%	43.3%	37.9%	26.6%	33.1%	

Q15. Retail Development: Several statements about the future of Lawrence and the Unincorporated Area of Douglas County are listed below. Using a scale from "1" to "5", where "1" means "Strongly AGREE" and "5" means "Strongly DISAGREE", please indicate your level of agreement with the following: (Without "Don't Know")

N=1046		Q29. What is your current employment status?							
	Full time employment	Part time employment	Full-time student	Full-time homemaker	Unemployed	Retired			
Q15a. The expansion of retail	development should b	e supported in the	e downtown are	<u>a.</u>					
Strongly agree	31.8%	34.5%	46.2%	46.7%	21.4%	32.5%	32.7%		
Agree	38.4%	30.9%	38.5%	30.0%	32.1%	31.5%	35.6%		
Neutral	17.5%	18.2%	15.4%	10.0%	17.9%	21.5%	18.0%		
Disagree	8.4%	10.9%	0.0%	13.3%	21.4%	11.0%	9.8%		
Strongly disagree	3.8%	5.5%	0.0%	0.0%	7.1%	3.5%	3.9%		
Q15b. Future retail developme	ent should primarily be	e located at the in	tersection of ma	in streets.					
Strongly agree	5.8%	7.5%	7.7%	3.3%	3.7%	7.1%	6.0%		
Agree	19.0%	32.7%	23.1%	26.7%	22.2%	21.2%	21.2%		
Neutral	44.6%	35.5%	23.1%	46.7%	40.7%	43.4%	43.1%		
Disagree	26.8%	22.4%	46.2%	23.3%	22.2%	24.7%	26.1%		
Strongly disagree	3.8%	1.9%	0.0%	0.0%	11.1%	3.5%	3.6%		

Q15. Retail Development: Several statements about the future of Lawrence and the Unincorporated Area of Douglas County are listed below. Using a scale from "1" to "5", where "1" means "Strongly AGREE" and "5" means "Strongly DISAGREE", please indicate your level of agreement with the following: (Without "Don't Know")

N=1046	Q29. What is your current employment status?						
	Full time employment	Part time employment	Full-time student	Full-time homemaker	Unemployed	Retired	
Q15c. Future retail development sho	ould be located in	n small centers in	new and existing	ng neighborhood	<u>S.</u>		
Strongly agree	9.1%	13.0%	15.4%	13.3%	14.3%	7.1%	9.5%
Agree	35.3%	32.4%	53.8%	46.7%	32.1%	27.8%	34.0%
Neutral	32.3%	27.8%	15.4%	30.0%	35.7%	40.4%	33.1%
Disagree	18.4%	22.2%	15.4%	10.0%	17.9%	18.2%	18.5%
Strongly disagree	4.9%	4.6%	0.0%	0.0%	0.0%	6.6%	4.9%
Q15d. Available retail space should	l be utilized befor	e building new re	etail buildings.				
Strongly agree	55.9%	64.5%	69.2%	63.3%	62.1%	46.3%	55.6%
Agree	24.6%	24.5%	30.8%	26.7%	10.3%	30.5%	25.6%
Neutral	10.0%	5.5%	0.0%	6.7%	17.2%	13.3%	10.0%
Disagree	7.0%	2.7%	0.0%	0.0%	10.3%	6.9%	6.2%
Strongly disagree	2.5%	2.7%	0.0%	3.3%	0.0%	3.0%	2.5%

Q16. Development Now and In the Future: Several statements about the future of Lawrence and the Unincorporated Area of Douglas County are listed below. Using a scale from "1" to "5", where "1" means "Strongly AGREE" and "5" means "Strongly DISAGREE", please indicate your level of agreement with the following: (Without "Don't Know")

N=1046		Q29. What is your current employment status?							
	Full time employment	Part time employment	Full-time student	Full-time homemaker	Unemployed	Retired			
Q16a. I would like to see agri	cultural uses maintaine	ed in the County.							
Strongly agree	42.4%	46.2%	53.8%	56.7%	44.8%	44.3%	44.2%		
Agree	38.7%	36.8%	23.1%	26.7%	20.7%	32.0%	35.8%		
Neutral	15.6%	13.2%	7.7%	13.3%	31.0%	22.2%	16.8%		
Disagree	2.9%	2.8%	15.4%	3.3%	3.4%	1.0%	2.6%		
Strongly disagree	0.5%	0.9%	0.0%	0.0%	0.0%	0.5%	0.5%		
Q16b. I would like to see maj	or development directe	ed inside the City	limits.						
Strongly agree	20.0%	24.5%	38.5%	23.3%	13.8%	18.5%	20.6%		
Agree	36.5%	34.9%	38.5%	30.0%	37.9%	40.5%	37.0%		
Neutral	33.2%	29.2%	23.1%	33.3%	34.5%	27.5%	31.4%		
Disagree	8.5%	8.5%	0.0%	13.3%	6.9%	12.0%	9.2%		
Strongly disagree	1.8%	2.8%	0.0%	0.0%	6.9%	1.5%	1.9%		

Q16. Development Now and In the Future: Several statements about the future of Lawrence and the Unincorporated Area of Douglas County are listed below. Using a scale from "1" to "5", where "1" means "Strongly AGREE" and "5" means "Strongly DISAGREE", please indicate your level of agreement with the following: (Without "Don't Know")

N=1046	Q29. What is your current employment status?							
	Full time employment	Part time employment	Full-time student	Full-time homemaker	Unemployed	Retired		
Q16c. I would like to see more sho	pping opportuniti	es in or near my	neighborhood.					
Strongly agree	11.9%	14.0%	30.8%	20.0%	25.0%	8.3%	12.1%	
Agree	27.3%	29.9%	38.5%	23.3%	39.3%	21.6%	26.9%	
Neutral	36.1%	35.5%	23.1%	26.7%	10.7%	43.6%	36.7%	
Disagree	18.5%	14.0%	7.7%	23.3%	17.9%	20.6%	18.3%	
Strongly disagree	6.2%	6.5%	0.0%	6.7%	7.1%	5.9%	6.1%	
Q16d. I would like to see more emp	ployment centers	located near my l	home.					
Strongly agree	12.8%	7.5%	0.0%	20.0%	32.1%	6.4%	11.4%	
Agree	24.4%	29.9%	61.5%	13.3%	17.9%	13.8%	23.0%	
Neutral	41.0%	38.3%	30.8%	50.0%	42.9%	50.2%	42.7%	
Disagree	15.8%	22.4%	0.0%	13.3%	7.1%	19.7%	16.8%	
Strongly disagree	5.9%	1.9%	7.7%	3.3%	0.0%	9.9%	6.1%	

Q16. Development Now and In the Future: Several statements about the future of Lawrence and the Unincorporated Area of Douglas County are listed below. Using a scale from "1" to "5", where "1" means "Strongly AGREE" and "5" means "Strongly DISAGREE", please indicate your level of agreement with the following: (Without "Don't Know")

N=1046 Q29. What is your current employment status?							Total
	Full time employment	Part time employment	Full-time student	Full-time homemaker	Unemployed	Retired	
Q16e. I would like to see a modest	increase in height	t of development	if it means less	expansion of the	e city out into the	County.	
Strongly agree	16.8%	15.5%	15.4%	13.3%	14.8%	12.9%	15.8%
Agree	37.2%	38.8%	53.8%	23.3%	40.7%	35.3%	36.9%
Neutral	31.5%	25.2%	15.4%	30.0%	22.2%	33.3%	30.6%
Disagree	11.4%	16.5%	15.4%	16.7%	11.1%	13.4%	12.5%
Strongly disagree	3.0%	3.9%	0.0%	16.7%	11.1%	5.0%	4.1%
Q16f. I would like to see Downtown	n accommodate r	nore developmen	<u>t.</u>				
Strongly agree	13.7%	20.6%	30.8%	10.0%	22.2%	10.8%	14.0%
Agree	36.1%	29.0%	46.2%	30.0%	18.5%	28.6%	33.4%
Neutral	30.7%	28.0%	7.7%	23.3%	29.6%	41.9%	32.2%
Disagree	14.1%	18.7%	7.7%	26.7%	18.5%	14.8%	15.2%
Strongly disagree	5.4%	3.7%	7.7%	10.0%	11.1%	3.9%	5.2%

Q16. Development Now and In the Future: Several statements about the future of Lawrence and the Unincorporated Area of Douglas County are listed below. Using a scale from "1" to "5", where "1" means "Strongly AGREE" and "5" means "Strongly DISAGREE", please indicate your level of agreement with the following: (Without "Don't Know")

N=1046	Q29. What is your current employment status?							
	Full time employment	Part time employment	Full-time student	Full-time homemaker	Unemployed	Retired		
Q16g. I would like to see developm	nent that includes	a better mix of us	ses in order to li	ve, work, and p	lay in close proxin	nity.		
Strongly agree	28.4%	42.6%	53.8%	34.5%	29.6%	22.8%	29.3%	
Agree	43.4%	39.8%	30.8%	37.9%	44.4%	43.1%	42.8%	
Neutral	23.5%	11.1%	15.4%	24.1%	25.9%	26.2%	22.8%	
Disagree	2.7%	4.6%	0.0%	3.4%	0.0%	5.0%	3.2%	
Strongly disagree	1.9%	1.9%	0.0%	0.0%	0.0%	3.0%	2.0%	

Q17. From the following list, please check ALL the reasons that make it difficult for you to participate in public discussions about the future of Lawrence and the Unincorporated Area of Douglas County. (Check all that apply)

N=1046		Q29. W	hat is your curre	ent employment	status?		Total
	Full time employment	Part time employment	Full-time student	Full-time homemaker	Unemployed	Retired	
Q17a. The reasons that make it diffine Douglas County.	icult for you to pa	articipate in publi	ic discussions at	oout the future of	f Lawrence and the	e Unincorporated	Area of
Not enough time	53.6%	50.0%	92.3%	36.7%	17.2%	16.9%	44.6%
Difficult to travel to meetings	5.6%	8.9%	23.1%	6.7%	10.3%	15.0%	8.5%
Not sure how to get involved	34.0%	47.3%	46.2%	60.0%	55.2%	27.1%	35.6%
Don't believe I can make a difference	33.7%	33.0%	7.7%	56.7%	48.3%	41.1%	35.8%
Don't have enough information	39.1%	41.1%	69.2%	36.7%	48.3%	41.5%	40.7%
Other	11.3%	8.0%	0.0%	10.0%	6.9%	17.9%	12.1%
None Chosen	4.3%	3.6%	0.0%	3.3%	0.0%	6.8%	4.5%

Q18. How knowledgeable do you feel you are with the Comprehensive Plan, Horizon 2020?

N=1046		Q29. What is your current employment status?							
	Full time employment	Part time employment	Full-time student	Full-time homemaker	Unemployed	Retired			
Q18. How knowledgeable do yo	ou feel you are with t	he Comprehensiv	ve Plan, Horizor	2020?					
Very knowledgeable	2.8%	0.9%	0.0%	3.3%	0.0%	1.9%	2.3%		
Somewhat knowledgeable	20.0%	17.9%	7.7%	30.0%	13.8%	26.1%	20.8%		
Not sure	11.5%	13.4%	7.7%	3.3%	24.1%	15.9%	12.8%		
Not knowledgeable	63.7%	65.2%	84.6%	63.3%	58.6%	54.1%	62.0%		
Don't Know	2.0%	2.7%	0.0%	0.0%	3.4%	1.9%	2.1%		

Q19. How long have you lived in Lawrence/Douglas County?

N=1046	Q29. What is your current employment status?						
	Full time employment	Part time employment	Full-time student	Full-time homemaker	Unemployed	Retired	
Q19. How long have you lived in L	awrence/Douglas	s County?					
0 - 2 years	6.8%	5.5%	30.8%	16.7%	17.2%	3.4%	6.9%
3 - 5 years	6.5%	12.7%	46.2%	6.7%	0.0%	2.9%	6.7%
6 - 10 years	12.4%	7.3%	0.0%	6.7%	13.8%	7.8%	10.7%
11 - 20 years	29.0%	25.5%	15.4%	23.3%	24.1%	11.7%	24.6%
21 years or more	45.4%	49.1%	7.7%	46.7%	44.8%	74.1%	51.1%

Q21. What is your age?

N=1046	Q29. What is your current employment status?						
	Full time employment	Part time employment	Full-time student	Full-time homemaker	Unemployed	Retired	
Q21. What is your age?							
Under 35 years	18.4%	25.7%	92.3%	6.7%	28.6%	0.5%	16.3%
35 - 44 years	24.2%	17.4%	7.7%	23.3%	3.6%	1.0%	18.1%
45 - 54 years	31.2%	22.0%	0.0%	40.0%	32.1%	3.4%	24.6%
55 - 64 years	19.1%	15.6%	0.0%	20.0%	35.7%	23.6%	19.8%
65 - 74 years	6.6%	16.5%	0.0%	6.7%	0.0%	36.9%	13.7%
75+ years	0.5%	2.8%	0.0%	3.3%	0.0%	34.5%	7.5%

Q22. Do you own or rent your home?

N=1046	Q29. What is your current employment status?						Total
	Full time employment	Part time employment	Full-time student	Full-time homemaker	Unemployed	Retired	
Q22. Do you own or rent your home	<u>e?</u>						
Own	83.0%	72.2%	23.1%	96.7%	69.0%	92.6%	83.0%
Rent	17.0%	27.8%	76.9%	3.3%	31.0%	7.4%	17.0%

Q23. Which of the following best describes your home?

N=1046	Q29. What is your current employment status?					Total	
	Full time employment	Part time employment	Full-time student	Full-time homemaker	Unemployed	Retired	
Q23. Which of the following best de	escribes your hor	ne?					
Single family	84.6%	75.0%	30.8%	90.0%	65.5%	86.8%	83.0%
Duplex/triplex	8.5%	11.1%	15.4%	3.3%	6.9%	6.4%	8.3%
Apartment/condo	6.6%	13.0%	53.8%	0.0%	20.7%	4.9%	7.7%
Mobile home	0.3%	0.9%	0.0%	6.7%	6.9%	2.0%	1.1%

Q25. Would you say your total annual household income is:

N=1046	Q29. What is your current employment status?						Total
	Full time employment	Part time employment	Full-time student	Full-time homemaker	Unemployed	Retired	
Q25. Would you say your total ann	ual household inc	come is:					
Under 25,000	2.8%	24.2%	50.0%	7.4%	50.0%	11.8%	8.7%
\$25,000 - \$49,999	15.5%	19.2%	41.7%	7.4%	11.5%	25.3%	17.8%
\$50,000 - \$74,999	19.8%	19.2%	8.3%	14.8%	7.7%	16.7%	18.6%
\$75,000 - \$99,999	20.1%	13.1%	0.0%	18.5%	11.5%	25.3%	20.0%
\$100,000 - \$149,999	25.5%	15.2%	0.0%	25.9%	15.4%	13.4%	21.4%
\$150,000 or more	16.3%	9.1%	0.0%	25.9%	3.8%	7.5%	13.5%
Q26. Your gender N=1046		Q29. WI	hat is your curre	ent employment	status?		Total
	Full time employment	Part time employment	Full-time student	Full-time homemaker	Unemployed	Retired	
Q26. Your gender:							
Male	51.6%	28.3%	46.2%	6.7%	50.0%	55.3%	48.4%
Female	48.4%	71.7%	53.8%	93.3%	50.0%	44.7%	51.6%

Q27. Are you or other members of your household of Hispanic, Latino, or Spanish ancestry?

N=1046	Q29. What is your current employment status?						Total
	Full time employment	Part time employment	Full-time student	Full-time homemaker	Unemployed	Retired	
Q27. Are you or other members of	your household o	f Hispanic, Latin	o, or Spanish an	cestry?			
Yes	4.8%	4.6%	7.7%	3.3%	7.4%	2.5%	4.4%
No	95.2%	95.4%	92.3%	96.7%	92.6%	97.5%	95.6%
Q28. Which of the following best describes your race? (Without "Not Provided) N=1046 Q29. What is your current employment status?							
	Full time employment	Part time employment	Full-time student	Full-time homemaker	Unemployed	Retired	Total
Q28. Which of the following best d	employment	Part time employment	Full-time	Full-time		Retired	10141
	employment	Part time employment	Full-time	Full-time		Retired	1.2%
Q28. Which of the following best of African American (Non-	employment escribes your rac	Part time employment	Full-time student	Full-time homemaker	Unemployed		
Q28. Which of the following best of African American (Non-Hispanic)	employment escribes your rac	Part time employment e? 1.8%	Full-time student 0.0%	Full-time homemaker	Unemployed 3.4%	1.9%	1.2%
Q28. Which of the following best of African American (Non-Hispanic) White (Non-Hispanic)	employment escribes your rac 0.9% 91.6%	Part time employment e? 1.8% 90.2%	Full-time student 0.0% 76.9%	Full-time homemaker 0.0% 90.0%	Unemployed 3.4% 86.2%	1.9% 91.3%	1.2% 90.4%

Q29. What is your current employment status?

N=1046	Q29. What is your current employment status?						Total
	Full time employment	Part time employment	Full-time student	Full-time homemaker	Unemployed	Retired	
Q29. What is your current employm	nent status?						
Full time employment	100.0%	0.0%	0.0%	0.0%	0.0%	0.0%	62.2%
Part time employment	0.0%	100.0%	0.0%	0.0%	0.0%	0.0%	10.8%
Full-time student	0.0%	0.0%	100.0%	0.0%	0.0%	0.0%	1.3%
Full-time homemaker	0.0%	0.0%	0.0%	100.0%	0.0%	0.0%	2.9%
Unemployed	0.0%	0.0%	0.0%	0.0%	100.0%	0.0%	2.8%
Retired	0.0%	0.0%	0.0%	0.0%	0.0%	100.0%	20.0%

Q30. Where do you work?

N=756	Q29. What is employme	Total	
	Full time employment	Part time employment	
Q30. Where do you work?			
City of Lawrence	60.4%	68.8%	61.6%
Douglas County outside of the City of Lawrence	7.3%	8.9%	7.5%
KC Metro area	14.0%	5.4%	12.7%
Topeka Metro area	12.3%	7.1%	11.5%
Other	12.9%	9.8%	12.4%

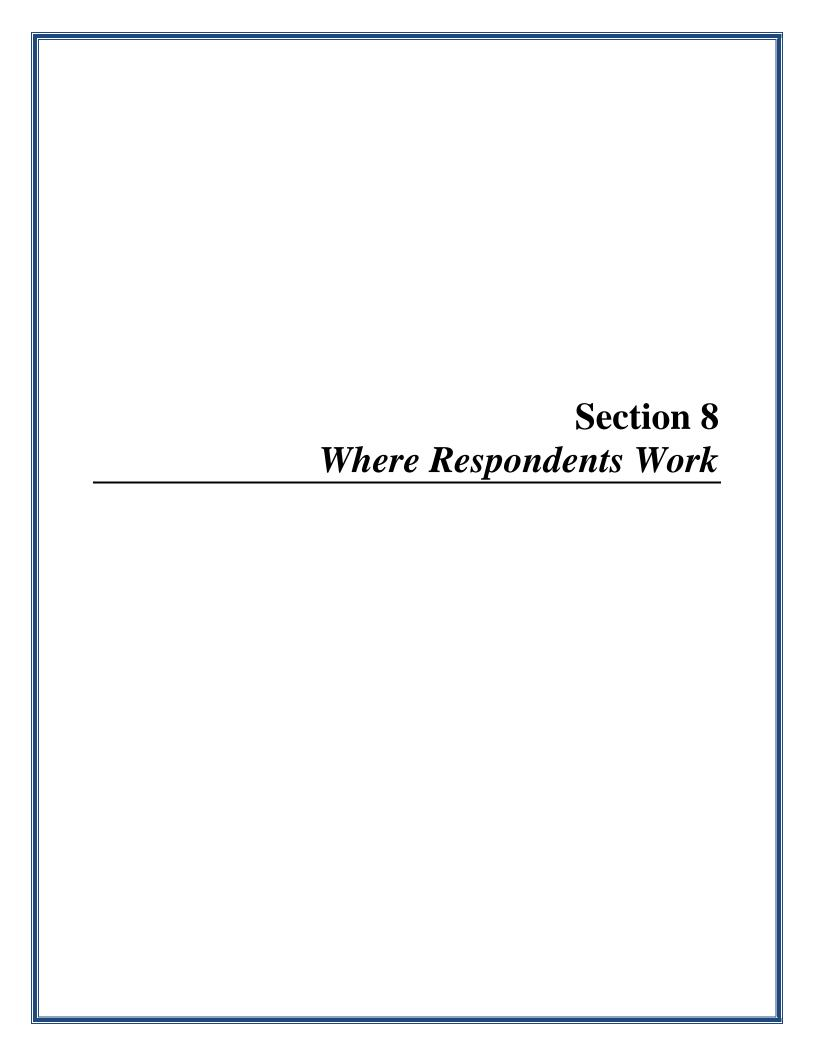
Q31. Which of the following best fits the type of work you do?

N=756		Q29. What is your current employment status?									
	employment	Part time employment									
Q31. Which of the following best	Q31. Which of the following best fits the type of work you do?										
Agriculture	2.3%	1.8%	2.2%								
Administrative or Support	5.7%	7.1%	6.0%								
Construction	3.0%	0.9%	2.6%								
Manufacturing	5.0%	0.9%	4.4%								
Wholesale Trade	0.3%	0.0%	0.3%								
Food, Hospitality, Entertainment	2.5%	8.9%	3.4%								
Retail	4.7%	8.9%	5.3%								
Health Services	13.7%	15.2%	13.9%								
Transportation and Warehousing	1.2%	2.7%	1.5%								
Finance, Insurance, or Real Estate	6.2%	4.5%	6.0%								
Professional Services	11.0%	6.3%	10.3%								
Scientific or Technical Services	8.1%	1.8%	7.1%								

[©]Leisure Vision/ETC Institute for the City of Lawrence and Douglas County

Q31. Which of the following best fits the type of work you do?

N=756	Q29. What is employme	Total	
	Full time employment	Part time employment	
Q31. Which of the following best	fits the type of wo	rk you do? (Coi	<u>nt.)</u>
Educational Services (Pre-	0.50	10.40/	0.40/
school-12th grade)	8.7%	13.4%	9.4%
Educational Services			
(University/College)	13.7%	18.8%	14.4%
Government	6.4%	1.8%	5.7%
Armed Services	0.5%	0.0%	0.4%
Other	12.0%	14.3%	12.3%



<u>Do you live in the City of Lawrence or the Unincorporated Area of Douglas County?</u>

N=1046	Q30. Where do you work?					
		Douglas County				_
	(outside of the City				
	City of Lawrence	of Lawrence	KC Metro area	Topeka Metro area	Other	
Do you live in the City of Lawrence	e or the Unincorporated	Area of Douglas Co	unty?			
City of Lawrence	82.7%	34.8%	75.9%	78.4%	65.1%	75.7%
Unincorporated Area of Douglas County (Rural- Outside City Limits)	17.3%	65.2%	24.1%	21.6%	34.9%	24.3%

Q1. For each of the following issues in the City of Lawrence and the Unincorporated Area of Douglas County, please rate whether you feel the issue is very important, somewhat important, not sure or not important by circling the number to the right of each issue:(Without "Don't Know")

N=1046		Q30. Where do you work?				
	City of Lawrence	Douglas County outside of the City of Lawrence	KC Metro area	Topeka Metro area	Other	
Q1a. Maintaining rural character						
Very important	26.7%	48.9%	22.1%	28.8%	37.3%	30.6%
Somewhat important	39.9%	42.2%	48.8%	41.1%	34.9%	40.2%
Not sure	18.9%	6.7%	15.1%	17.8%	15.7%	17.2%
Not important	14.5%	2.2%	14.0%	12.3%	12.0%	12.0%
Q1b. Preserving historic buildings						
Very important	54.6%	50.0%	49.4%	46.6%	67.1%	52.5%
Somewhat important	35.4%	45.7%	42.4%	46.6%	28.2%	38.5%
Not sure	5.8%	4.3%	5.9%	5.5%	2.4%	5.0%
Not important	4.3%	0.0%	2.4%	1.4%	2.4%	4.0%

Q1. For each of the following issues in the City of Lawrence and the Unincorporated Area of Douglas County, please rate whether you feel the issue is very important, somewhat important, not sure or not important by circling the number to the right of each issue:(Without "Don't Know")

N=1046		Q30. Where do you work?				
	City of Lawrence	Douglas County outside of the City of Lawrence	KC Metro area	Topeka Metro area	Other	
	City of Lawrence	Of Lawrence	KC Wicho area	Topeka Metro area	Other	
Q1c. Revitalization of older city-ce	enter neighborhoods					
Very important	46.5%	31.1%	34.5%	41.7%	47.6%	41.0%
Somewhat important	38.9%	51.1%	47.1%	38.9%	33.3%	42.0%
Not sure	10.8%	13.3%	10.3%	12.5%	14.3%	12.0%
Not important	3.8%	4.4%	8.0%	6.9%	4.8%	5.0%
Q1d. Development of the Clinton I	Lake Area					
Very important	17.1%	19.6%	22.1%	22.2%	20.0%	17.0%
Somewhat important	34.3%	28.3%	36.0%	22.2%	34.1%	34.2%
Not sure	22.6%	21.7%	18.6%	25.0%	20.0%	21.5%
Not important	26.0%	30.4%	23.3%	30.6%	25.9%	27.3%

Q1. For each of the following issues in the City of Lawrence and the Unincorporated Area of Douglas County, please rate whether you feel the issue is very important, somewhat important, not sure or not important by circling the number to the right of each issue:(Without "Don't Know")

N=1046	Q30. Where do you work?					Total
	City of Lawrence	Douglas County outside of the City of Lawrence	KC Metro area	Topeka Metro area	Other	
Q1e. Quality housing for all income	e groups					
Very important	57.9%	45.7%	44.8%	51.4%	54.1%	54.0%
Somewhat important	28.3%	37.0%	33.3%	32.4%	25.9%	30.2%
Not sure	8.3%	6.5%	12.6%	4.1%	9.4%	8.9%
Not important	5.5%	10.9%	9.2%	12.2%	10.6%	6.9%
Q1f. Walking and biking trails						
Very important	51.4%	45.7%	47.1%	50.7%	44.7%	45.8%
Somewhat important	37.5%	26.1%	39.1%	30.1%	42.4%	38.4%
Not sure	6.0%	6.5%	5.7%	6.8%	9.4%	7.4%
Not important	5.1%	21.7%	8.0%	12.3%	3.5%	8.4%

Q1. For each of the following issues in the City of Lawrence and the Unincorporated Area of Douglas County, please rate whether you feel the issue is very important, somewhat important, not sure or not important by circling the number to the right of each issue:(Without "Don't Know")

N=1046		Total				
	City of Lawrence	Douglas County outside of the City of Lawrence	KC Metro area	Topeka Metro area	Other	
Q1g. Maintaining community iden	tity.				_	
Very important	50.2%	41.3%	44.8%	47.3%	47.1%	47.2%
Somewhat important	30.9%	32.6%	44.8%	37.8%	36.5%	33.7%
Not sure	15.5%	13.0%	9.2%	9.5%	12.9%	15.0%
Not important	3.4%	13.0%	1.1%	5.4%	3.5%	4.1%
Q1h. Downtown stability						
Very important	63.6%	52.2%	65.5%	70.3%	57.1%	60.8%
Somewhat important	26.0%	28.3%	24.1%	23.0%	28.6%	27.6%
Not sure	6.0%	8.7%	5.7%	4.1%	8.3%	6.3%
Not important	4.5%	10.9%	4.6%	2.7%	6.0%	5.3%

Q1. For each of the following issues in the City of Lawrence and the Unincorporated Area of Douglas County, please rate whether you feel the issue is very important, somewhat important, not sure or not important by circling the number to the right of each issue:(Without "Don't Know")

N=1046		Q30). Where do you wor	·k?		Total
	City of Lawrence	Douglas County outside of the City of Lawrence	KC Metro area	Topeka Metro area	Other	
Q1i. Transportation alternatives to	the car					
Very important	41.6%	34.8%	29.9%	28.4%	46.4%	39.4%
Somewhat important	33.3%	28.3%	40.2%	41.9%	20.2%	33.9%
Not sure	11.7%	19.6%	11.5%	8.1%	11.9%	12.2%
Not important	13.4%	17.4%	18.4%	21.6%	21.4%	14.5%
Q1j. Availability of arts and cultura	al opportunities					
Very important	43.7%	26.1%	36.8%	35.1%	37.6%	38.6%
Somewhat important	38.8%	37.0%	43.7%	39.2%	45.9%	41.3%
Not sure	10.2%	15.2%	9.2%	12.2%	10.6%	11.0%
Not important	7.2%	21.7%	10.3%	13.5%	5.9%	9.2%

Q1. For each of the following issues in the City of Lawrence and the Unincorporated Area of Douglas County, please rate whether you feel the issue is very important, somewhat important, not sure or not important by circling the number to the right of each issue:(Without "Don't Know")

N=1046		Q30). Where do you wor	rk?		Total		
		Douglas County outside of the City	VC Matrices	Tarada Matarana	Other			
	City of Lawrence	of Lawrence	KC Metro area	Topeka Metro area	Other			
Q1k. Appearance of multi-family residential developments								
Very important	26.2%	17.4%	18.4%	21.9%	29.8%	25.3%		
Somewhat important	38.7%	41.3%	43.7%	35.6%	35.7%	40.8%		
Not sure	23.2%	26.1%	26.4%	24.7%	13.1%	21.2%		
Not important	11.8%	15.2%	11.5%	17.8%	21.4%	12.7%		
Q11. Incorporating natural areas int	to development projects							
Very important	45.5%	30.4%	42.5%	33.8%	47.1%	42.5%		
Somewhat important	31.3%	41.3%	29.9%	44.6%	32.9%	32.6%		
Not sure	13.6%	15.2%	17.2%	13.5%	8.2%	14.1%		
Not important	9.6%	13.0%	10.3%	8.1%	11.8%	10.8%		

Q1. For each of the following issues in the City of Lawrence and the Unincorporated Area of Douglas County, please rate whether you feel the issue is very important, somewhat important, not sure or not important by circling the number to the right of each issue:(Without "Don't Know")

N=1046		Q30). Where do you wor	·k?		Total
	City of Lawrence	Douglas County outside of the City of Lawrence	KC Metro area	Topeka Metro area	Other	
	City of Euriteinee	or Lawrence	Tie Weile area	Topona Mouro area	<u> </u>	
Q1m. Creating employment opport	<u>unities</u>					
Very important	75.4%	73.3%	71.3%	67.6%	77.6%	73.6%
Somewhat important	19.9%	26.7%	26.4%	27.0%	15.3%	21.1%
Not sure	2.6%	0.0%	0.0%	2.7%	3.5%	3.2%
Not important	2.1%	0.0%	2.3%	2.7%	3.5%	2.1%
Q1n. Parks, recreation, open space						
QTII. 1 arks, recreation, open space						
Very important	60.3%	50.0%	66.7%	50.0%	56.5%	58.0%
Somewhat important	33.3%	45.7%	29.9%	44.6%	37.6%	35.5%
Not sure	4.3%	4.3%	1.1%	5.4%	3.5%	4.6%
Not important	2.1%	0.0%	2.3%	0.0%	2.4%	1.9%

Q1. For each of the following issues in the City of Lawrence and the Unincorporated Area of Douglas County, please rate whether you feel the issue is very important, somewhat important, not sure or not important by circling the number to the right of each issue:(Without "Don't Know")

N=1046		Q30). Where do you wor	·k?		Total
	City of Lawrence	Douglas County outside of the City of Lawrence	KC Metro area	Topeka Metro area	Other	
Q1o. Protecting high value farmlan	•			•		
Very important	42.3%	58.7%	35.6%	39.2%	55.3%	45.0%
Somewhat important	31.6%	23.9%	32.2%	37.8%	22.4%	30.3%
Not sure	17.3%	13.0%	23.0%	16.2%	15.3%	17.1%
Not important	8.8%	4.3%	9.2%	6.8%	7.1%	7.6%
Q1p. Appearance of commercial are	<u>eas</u>					
Very important	30.0%	30.4%	26.4%	20.3%	31.0%	31.1%
Somewhat important	51.7%	54.3%	52.9%	51.4%	51.2%	51.1%
Not sure	13.8%	4.3%	16.1%	20.3%	8.3%	12.7%
Not important	4.5%	10.9%	4.6%	8.1%	9.5%	5.1%

Q1. For each of the following issues in the City of Lawrence and the Unincorporated Area of Douglas County, please rate whether you feel the issue is very important, somewhat important, not sure or not important by circling the number to the right of each issue:(Without "Don't Know")

N=1046		Q30		Total		
	City of Lawrence	Douglas County outside of the City of Lawrence	KC Metro area	Topeka Metro area	Other	-
Q1q. Managing future growth					_	
Very important	58.9%	54.3%	56.3%	58.1%	52.9%	58.5%
Somewhat important	33.8%	37.0%	34.5%	25.7%	36.5%	31.9%
Not sure	4.7%	4.3%	8.0%	13.5%	7.1%	6.6%
Not important	2.6%	4.3%	1.1%	2.7%	3.5%	3.0%
Q1r. Activities and housing for the	Retirement Community	<u>′</u>				
Very important	28.9%	28.3%	17.2%	22.2%	29.4%	29.2%
Somewhat important	48.0%	50.0%	50.6%	47.2%	38.8%	47.5%
Not sure	17.1%	13.0%	20.7%	16.7%	22.4%	16.1%
Not important	6.0%	8.7%	11.5%	13.9%	9.4%	7.3%

Q1. For each of the following issues in the City of Lawrence and the Unincorporated Area of Douglas County, please rate whether you feel the issue is very important, somewhat important, not sure or not important by circling the number to the right of each issue:(Without "Don't Know")

N=1046		Q30). Where do you wor	rk?		Total
		Douglas County outside of the City			_	
	City of Lawrence	of Lawrence	KC Metro area	Topeka Metro area	Other	
Q1s. Other						
Very important	92.8%	71.4%	77.8%	75.0%	93.3%	85.4%
Somewhat important	2.9%	14.3%	22.2%	16.7%	6.7%	7.0%
Not sure	2.9%	14.3%	0.0%	0.0%	0.0%	3.8%
Not important	1.4%	0.0%	0.0%	8.3%	0.0%	3.8%

N=1046		Q30). Where do you wor	k?		Total
	City of Lawrence	Douglas County outside of the City of Lawrence	KC Metro area	Topeka Metro area	Other	
Q2. Most Important						
Maintaining rural character	2.7%	10.9%	5.7%	4.1%	7.0%	5.3%
Preserving historic buildings	3.6%	0.0%	3.4%	2.7%	7.0%	3.9%
Revitalization of older city- center neighborhoods	3.8%	0.0%	2.3%	2.7%	5.8%	3.3%
Development of the Clinton Lake Area	1.9%	0.0%	2.3%	0.0%	1.2%	1.3%
Quality housing for all income groups	14.1%	10.9%	12.6%	16.2%	14.0%	13.0%
Walking and biking trails	3.8%	0.0%	3.4%	5.4%	3.5%	3.1%
Maintaining community identity	6.3%	6.5%	6.9%	12.2%	2.3%	5.4%
Downtown stability	12.4%	4.3%	11.5%	10.8%	3.5%	9.9%
Transportation alternatives to the car	2.1%	0.0%	0.0%	4.1%	1.2%	2.6%

N=1046		Q30). Where do you wor	·k?		Total
	City of Lawrence	Douglas County outside of the City of Lawrence	KC Metro area	Topeka Metro area	Other	
Q2. Most Important (Cont.)						
Availability of arts and cultural opportunities	1.9%	0.0%	0.0%	0.0%	0.0%	1.2%
Appearance of multi-family residential developments	0.6%	2.2%	0.0%	0.0%	0.0%	0.5%
Incorporating natural areas into development projects	0.8%	4.3%	3.4%	1.4%	3.5%	1.5%
Creating employment opportunities	24.4%	28.3%	32.2%	25.7%	20.9%	24.3%
Parks, recreation, open space	2.3%	2.2%	2.3%	0.0%	1.2%	1.7%
Protecting high value farmland	2.3%	10.9%	1.1%	1.4%	5.8%	3.5%
Appearance of commercial areas	0.8%	0.0%	0.0%	0.0%	0.0%	0.6%
Managing future growth	7.4%	6.5%	5.7%	2.7%	4.7%	6.9%
Activities and housing for the Retirement Community	0.8%	0.0%	0.0%	0.0%	3.5%	1.5%
Other	4.4%	6.5%	4.6%	6.8%	5.8%	4.9%
None chosen	3.4%	6.5%	2.3%	4.1%	9.3%	5.4%

N=1046		Q30). Where do you wor	·k?		Total
	City of Lawrence	Douglas County outside of the City of Lawrence	KC Metro area	Topeka Metro area	Other	
Q2. 3rd Important						
Maintaining rural character	1.9%	4.3%	1.1%	1.4%	3.5%	2.0%
Preserving historic buildings	2.9%	2.2%	8.0%	4.1%	1.2%	3.6%
Revitalization of older city- center neighborhoods	4.6%	6.5%	4.6%	6.8%	4.7%	4.6%
Development of the Clinton Lake Area	2.1%	2.2%	4.6%	2.7%	1.2%	2.1%
Quality housing for all income groups	6.9%	6.5%	5.7%	4.1%	2.3%	5.8%
Walking and biking trails	6.5%	8.7%	6.9%	5.4%	8.1%	6.2%
Maintaining community identity	4.4%	4.3%	2.3%	5.4%	1.2%	3.7%
Downtown stability	9.7%	10.9%	6.9%	13.5%	10.5%	9.6%
Transportation alternatives to the car	6.1%	4.3%	3.4%	5.4%	9.3%	6.2%

N=1046). Where do you wor	·k?		Total
	City of Lawrence	Douglas County outside of the City of Lawrence	KC Metro area	Topeka Metro area	Other	
Q2. 3rd Important (Cont.)						
Availability of arts and cultural opportunities	4.8%	2.2%	8.0%	1.4%	7.0%	4.6%
Appearance of multi-family residential developments	0.8%	0.0%	3.4%	0.0%	1.2%	1.2%
Incorporating natural areas into development projects	4.8%	0.0%	2.3%	5.4%	5.8%	4.6%
Creating employment opportunities	10.1%	15.2%	6.9%	6.8%	10.5%	9.8%
Parks, recreation, open space	8.2%	6.5%	10.3%	8.1%	7.0%	7.6%
Protecting high value farmland	4.0%	10.9%	4.6%	10.8%	8.1%	5.7%
Appearance of commercial areas	4.4%	2.2%	3.4%	1.4%	1.2%	3.2%
Managing future growth	9.7%	4.3%	10.3%	10.8%	5.8%	9.0%
Activities and housing for the Retirement Community	1.9%	2.2%	2.3%	0.0%	0.0%	2.0%
Other	0.8%	0.0%	1.1%	0.0%	0.0%	0.8%
None chosen	5.1%	6.5%	3.4%	6.8%	11.6%	7.6%

N=1046		Q30). Where do you wor	·k?		Total
	City of Lawrence	Douglas County outside of the City of Lawrence	KC Metro area	Topeka Metro area	Other	
Q2. 4th Important						
Maintaining rural character	2.9%	6.5%	4.6%	2.7%	4.7%	2.9%
Preserving historic buildings	5.9%	4.3%	3.4%	4.1%	5.8%	4.7%
Revitalization of older city- center neighborhoods	4.4%	8.7%	4.6%	5.4%	5.8%	4.8%
Development of the Clinton Lake Area	3.2%	4.3%	2.3%	5.4%	1.2%	2.7%
Quality housing for all income groups	6.1%	4.3%	2.3%	6.8%	3.5%	5.2%
Walking and biking trails	4.0%	6.5%	6.9%	4.1%	2.3%	4.7%
Maintaining community identity	4.8%	0.0%	8.0%	2.7%	5.8%	4.9%
Downtown stability	4.6%	0.0%	9.2%	5.4%	7.0%	5.5%
Transportation alternatives to the car	6.5%	6.5%	2.3%	4.1%	1.2%	4.4%

Q2. Which FOUR of the issues from the list in Question #1 do you feel are most important to be addressed in the City of Lawrence and Unincorporated Area of Douglas County

N=1046		,). Where do you wor	·k?		Total
	City of Lawrence	Douglas County outside of the City of Lawrence	KC Metro area	Topeka Metro area	Other	
Q2. 4th Important (Cont.)						
Availability of arts and cultural opportunities	7.6%	0.0%	4.6%	5.4%	4.7%	6.1%
Appearance of multi-family residential developments	2.5%	2.2%	1.1%	2.7%	2.3%	2.7%
Incorporating natural areas into development projects	5.3%	0.0%	6.9%	6.8%	2.3%	4.7%
Creating employment opportunities	7.4%	8.7%	5.7%	6.8%	7.0%	7.4%
Parks, recreation, open space	7.6%	4.3%	8.0%	8.1%	9.3%	7.3%
Protecting high value farmland	4.2%	13.0%	4.6%	5.4%	7.0%	4.7%
Appearance of commercial areas	2.3%	2.2%	2.3%	2.7%	0.0%	2.6%
Managing future growth	8.8%	21.7%	10.3%	12.2%	14.0%	10.3%
Activities and housing for the Retirement Community	3.4%	0.0%	4.6%	1.4%	3.5%	3.8%
Other	2.3%	0.0%	0.0%	1.4%	1.2%	1.6%
None chosen	6.1%	6.5%	8.0%	6.8%	11.6%	9.2%

Q2. Which FOUR of the issues from the list in Question #1 do you feel are most important to be addressed in the City of Lawrence and Unincorporated Area of Douglas County (Top Four)

N=1046		Q30). Where do you wor	·k?		Total
		Douglas County outside of the City				
	City of Lawrence	of Lawrence	KC Metro area	Topeka Metro area	Other	
Q2. Most Important						
Maintaining rural character	9.7%	30.4%	13.8%	14.9%	17.4%	13.7%
Preserving historic buildings	15.8%	10.9%	19.5%	13.5%	17.4%	15.8%
Revitalization of older city- center neighborhoods	18.9%	17.4%	13.8%	18.9%	19.8%	16.9%
Development of the Clinton Lake Area	9.5%	8.7%	16.1%	10.8%	7.0%	8.9%
Quality housing for all income groups	36.6%	30.4%	28.7%	32.4%	32.6%	33.8%
Walking and biking trails	20.2%	19.6%	26.4%	18.9%	17.4%	18.8%
Maintaining community identity	20.0%	13.0%	20.7%	23.0%	12.8%	18.2%
Downtown stability	41.3%	30.4%	49.4%	47.3%	27.9%	38.5%
Transportation alternatives to the car	20.8%	19.6%	6.9%	16.2%	22.1%	18.6%

Q2. Which FOUR of the issues from the list in Question #1 do you feel are most important to be addressed in the City of Lawrence and Unincorporated Area of Douglas County (Top Four)

N=1046	Q30. Where do you work?					
	City of Lawrence	Douglas County outside of the City of Lawrence	KC Metro area	Topeka Metro area	Other	
Q2. Most Important (Cont.)						
Availability of arts and cultural opportunities	17.7%	2.2%	14.9%	12.2%	16.3%	15.2%
Appearance of multi-family residential developments	6.1%	4.3%	4.6%	8.1%	3.5%	6.1%
Incorporating natural areas into development projects	12.8%	6.5%	12.6%	14.9%	15.1%	12.8%
Creating employment opportunities	55.4%	63.0%	60.9%	59.5%	47.7%	55.4%
Parks, recreation, open space	23.2%	21.7%	29.9%	18.9%	22.1%	22.3%
Protecting high value farmland	14.9%	45.7%	12.6%	20.3%	27.9%	18.4%
Appearance of commercial areas	8.6%	4.3%	5.7%	6.8%	1.2%	7.5%
Managing future growth	33.1%	34.8%	33.3%	31.1%	30.2%	32.5%
Activities and housing for the Retirement Community	8.0%	4.3%	8.0%	1.4%	9.3%	9.9%
Other	8.6%	6.5%	5.7%	9.5%	9.3%	8.4%
None chosen	3.4%	6.5%	2.3%	4.1%	9.3%	5.4%

Q3. Community Vision. Several statements about the future of Lawrence and the Unincorporated Area of Douglas County are listed below. Using a scale from "1" to "5", where "1" means "Strongly AGREE" and "5" means "Strongly DISAGREE", please indicate your level of agreement with the following: (Without "Don't Know")

N=1046	Q30. Where do you work?					
		Douglas County			_	
	City of Lawrence	outside of the City of Lawrence	KC Metro area	Topeka Metro area	Other	
Q3a. A stronger community identity	ty			-		
Strongly agree	18.6%	15.9%	17.4%	13.5%	20.2%	17.5%
Agree	43.4%	36.4%	45.3%	48.6%	31.0%	42.1%
Neutral	32.4%	43.2%	34.9%	32.4%	41.7%	35.1%
Disagree	5.0%	4.5%	1.2%	4.1%	6.0%	4.1%
Strongly disagree	0.6%	0.0%	1.2%	1.4%	1.2%	1.2%
Q3b. More attractive City entrance	<u>es</u>					
Strongly agree	12.3%	13.0%	16.1%	8.1%	4.7%	11.8%
Agree	32.3%	39.1%	34.5%	29.7%	36.5%	35.6%
Neutral	41.3%	37.0%	42.5%	44.6%	40.0%	39.8%
Disagree	11.5%	6.5%	6.9%	16.2%	12.9%	10.1%
Strongly disagree	2.6%	4.3%	0.0%	1.4%	5.9%	2.7%

Q3. Community Vision. Several statements about the future of Lawrence and the Unincorporated Area of Douglas County are listed below. Using a scale from "1" to "5", where "1" means "Strongly AGREE" and "5" means "Strongly DISAGREE", please indicate your level of agreement with the following:(Without "Don't Know")

N=1046	Q30. Where do you work?					
		Douglas County				
	City of Lawrence	outside of the City of Lawrence	KC Metro area	Topeka Metro area	Other	
	elly of Euritemee	or <u>Sunrence</u>	110 1/10/10 11/10/1	Topona Mono aroa		
Q3c. More parks and open space						
Strongly agree	26.6%	17.8%	19.5%	18.9%	25.9%	23.3%
Agree	46.6%	40.0%	56.3%	50.0%	37.6%	45.7%
Neutral	22.5%	35.6%	20.7%	28.4%	28.2%	25.6%
Disagree	3.2%	6.7%	3.4%	2.7%	5.9%	3.8%
Strongly disagree	1.1%	0.0%	0.0%	0.0%	2.4%	1.6%
Q3d. More sidewalks, walking path	ıs, and trails					
-						
Strongly agree	40.6%	26.7%	27.6%	35.1%	34.1%	34.7%
Agree	36.5%	40.0%	41.4%	31.1%	38.8%	36.8%
Neutral	17.4%	22.2%	24.1%	27.0%	20.0%	21.0%
Disagree	4.5%	6.7%	3.4%	6.8%	4.7%	5.4%
Strongly disagree	1.1%	4.4%	3.4%	0.0%	2.4%	2.1%

Q3. Community Vision. Several statements about the future of Lawrence and the Unincorporated Area of Douglas County are listed below. Using a scale from "1" to "5", where "1" means "Strongly AGREE" and "5" means "Strongly DISAGREE", please indicate your level of agreement with the following: (Without "Don't Know")

N=1046	Q30. Where do you work?					
	City of Lawrence	Douglas County outside of the City of Lawrence	KC Metro area	Topeka Metro area	Other	
Q3e. More bicycle paths and routes						
Strongly agree	37.3%	15.2%	27.6%	35.1%	27.4%	31.1%
Agree	29.2%	37.0%	33.3%	25.7%	27.4%	30.2%
Neutral	24.9%	28.3%	26.4%	27.0%	29.8%	27.0%
Disagree	6.4%	10.9%	8.0%	8.1%	13.1%	8.2%
Strongly disagree	2.1%	8.7%	4.6%	4.1%	2.4%	3.5%
Q3f. More restaurants, entertainmen	nt and cultural activitie	es downtown				
Strongly agree	15.8%	2.2%	23.0%	16.2%	10.6%	13.9%
Agree	33.0%	39.1%	27.6%	39.2%	34.1%	31.3%
Neutral	36.7%	30.4%	33.3%	31.1%	38.8%	36.9%
Disagree	10.9%	26.1%	13.8%	10.8%	12.9%	13.9%
Strongly disagree	3.6%	2.2%	2.3%	2.7%	3.5%	4.1%

Q3. Community Vision. Several statements about the future of Lawrence and the Unincorporated Area of Douglas County are listed below. Using a scale from "1" to "5", where "1" means "Strongly AGREE" and "5" means "Strongly DISAGREE", please indicate your level of agreement with the following:(Without "Don't Know")

N=1046		Total				
		Douglas County				
	City of Lawrence	outside of the City of Lawrence	KC Metro area	Topeka Metro area	Other	
	City of Lawrence	of Lawlence	KC Meno area	торека мено агеа	Other	
Q3g. More housing in and around	d downtown					
Strongly agree	11.7%	2.2%	5.7%	6.8%	1.2%	8.7%
Agree	24.2%	17.4%	25.3%	17.6%	27.1%	23.1%
Neutral	42.2%	63.0%	46.0%	50.0%	49.4%	45.4%
Disagree	17.8%	17.4%	19.5%	18.9%	18.8%	17.5%
Strongly disagree	4.2%	0.0%	3.4%	6.8%	3.5%	5.2%
Q3h. More affordable housing w	ithin the City					
Q311. Wore arrordable flousing w	tum the City					
Strongly agree	41.7%	28.3%	21.4%	25.7%	35.3%	35.2%
Agree	32.8%	32.6%	36.9%	33.8%	31.8%	34.8%
Neutral	19.8%	34.8%	32.1%	27.0%	24.7%	23.2%
Disagree	4.3%	4.3%	7.1%	8.1%	7.1%	5.0%
Strongly disagree	1.5%	0.0%	2.4%	5.4%	1.2%	1.8%

Q3. Community Vision. Several statements about the future of Lawrence and the Unincorporated Area of Douglas County are listed below. Using a scale from "1" to "5", where "1" means "Strongly AGREE" and "5" means "Strongly DISAGREE", please indicate your level of agreement with the following: (Without "Don't Know")

N=1046	Q30. Where do you work?					
		Douglas County				_
	City of Lawrence	outside of the City of Lawrence	KC Metro area	Topeka Metro area	Other	
Q3i. More employment opportu						
Strongly agree	64.0%	64.4%	57.5%	64.4%	54.1%	61.5%
Agree	27.3%	26.7%	29.9%	28.8%	34.1%	29.4%
Neutral	7.2%	8.9%	8.0%	6.8%	9.4%	7.4%
Disagree	0.8%	0.0%	3.4%	0.0%	1.2%	1.0%
Strongly disagree	0.6%	0.0%	1.1%	0.0%	1.2%	0.7%
Q3j. Better protection of natural	resources					
Strongly agree	43.5%	28.3%	25.6%	35.1%	41.2%	39.3%
Agree	36.1%	41.3%	50.0%	35.1%	35.3%	38.2%
Neutral	17.2%	21.7%	16.3%	21.6%	22.4%	18.2%
Disagree	1.7%	6.5%	3.5%	8.1%	0.0%	2.9%
Strongly disagree	1.5%	2.2%	4.7%	0.0%	1.2%	1.5%

Q3. Community Vision. Several statements about the future of Lawrence and the Unincorporated Area of Douglas County are listed below. Using a scale from "1" to "5", where "1" means "Strongly AGREE" and "5" means "Strongly DISAGREE", please indicate your level of agreement with the following: (Without "Don't Know")

N=1046	Q30. Where do you work?					
		Douglas County outside of the City				
	City of Lawrence	of Lawrence	KC Metro area	Topeka Metro area	Other	
Q3k. Expanded public transportat	ion_					
Strongly agree	28.7%	10.9%	16.3%	19.2%	26.5%	25.2%
Agree	29.5%	32.6%	32.6%	32.9%	22.9%	28.7%
Neutral	27.0%	32.6%	31.4%	26.0%	34.9%	30.5%
Disagree	9.1%	17.4%	12.8%	6.8%	8.4%	8.9%
Strongly disagree	5.7%	6.5%	7.0%	15.1%	7.2%	6.7%
Q31. More recreational opportunit	ies around Clinton Lake					
Strongly agree	14.9%	8.7%	22.1%	18.9%	11.8%	14.1%
Agree	25.7%	30.4%	30.2%	25.7%	31.8%	26.5%
Neutral	39.9%	41.3%	25.6%	36.5%	30.6%	39.2%
Disagree	14.2%	13.0%	17.4%	12.2%	20.0%	14.2%
Strongly disagree	5.3%	6.5%	4.7%	6.8%	5.9%	6.0%

Q3. Community Vision. Several statements about the future of Lawrence and the Unincorporated Area of Douglas County are listed below. Using a scale from "1" to "5", where "1" means "Strongly AGREE" and "5" means "Strongly DISAGREE", please indicate your level of agreement with the following: (Without "Don't Know")

N=1046	Q30. Where do you work?					
		Douglas County				
	City of Lawrence	outside of the City of Lawrence	KC Metro area	Topeka Metro area	Other	
Q3m. More activities for teenagers					_	
Strongly agree	20.1%	17.4%	19.5%	17.6%	21.2%	19.9%
Agree	39.4%	30.4%	27.6%	44.6%	35.3%	38.3%
Neutral	34.1%	50.0%	47.1%	33.8%	34.1%	36.3%
Disagree	4.4%	2.2%	3.4%	2.7%	5.9%	3.8%
Strongly disagree	1.9%	0.0%	2.3%	1.4%	3.5%	1.7%
Q3n. More activities for seniors						
Strongly agree	11.7%	15.2%	11.5%	8.1%	16.5%	14.2%
Agree	39.5%	23.9%	36.8%	35.1%	32.9%	37.7%
Neutral	43.5%	56.5%	44.8%	45.9%	42.4%	42.4%
Disagree	4.2%	4.3%	4.6%	9.5%	4.7%	4.4%
Strongly disagree	1.1%	0.0%	2.3%	1.4%	3.5%	1.4%

Q3. Community Vision. Several statements about the future of Lawrence and the Unincorporated Area of Douglas County are listed below. Using a scale from "1" to "5", where "1" means "Strongly AGREE" and "5" means "Strongly DISAGREE", please indicate your level of agreement with the following:(Without "Don't Know")

N=1046	Q30. Where do you work?					
		Douglas County				
	City of Lawrence	outside of the City of Lawrence	KC Metro area	Topeka Metro area	Other	
Q3o. Improved access to local food				· · · · · · · · · · · · · · · · · · ·		
Strongly agree	25.6%	23.9%	21.8%	20.3%	24.7%	23.6%
Agree	37.5%	37.0%	29.9%	40.5%	34.1%	37.4%
Neutral	31.1%	30.4%	41.4%	25.7%	35.3%	32.0%
Disagree	4.3%	6.5%	3.4%	6.8%	3.5%	4.8%
Strongly disagree	1.5%	2.2%	3.4%	6.8%	2.4%	2.2%
Q3p. Better management of growth	ı					
Strongly agree	39.2%	32.6%	27.6%	36.1%	32.1%	36.7%
Agree	33.9%	28.3%	37.9%	34.7%	36.9%	34.9%
Neutral	21.2%	30.4%	27.6%	23.6%	27.4%	22.5%
Disagree	4.2%	4.3%	5.7%	5.6%	2.4%	4.4%
Strongly disagree	1.5%	4.3%	1.1%	0.0%	1.2%	1.6%

Q3. Community Vision. Several statements about the future of Lawrence and the Unincorporated Area of Douglas County are listed below. Using a scale from "1" to "5", where "1" means "Strongly AGREE" and "5" means "Strongly DISAGREE", please indicate your level of agreement with the following: (Without "Don't Know")

N=1046	Q30. Where do you work?					
		Douglas County			_	
	City of Lawrence	outside of the City of Lawrence	KC Metro area	Topeka Metro area	Other	
Q3q. Maintaining the rural chara	acter of the County			-		
Strongly agree	19.9%	34.8%	12.6%	17.6%	27.1%	22.5%
Agree	33.1%	41.3%	37.9%	44.6%	31.8%	35.2%
Neutral	35.2%	19.6%	40.2%	28.4%	28.2%	32.1%
Disagree	9.3%	4.3%	6.9%	8.1%	11.8%	8.2%
Strongly disagree	2.5%	0.0%	2.3%	1.4%	1.2%	2.0%
Q3r. New or expanded conference	ce space					
Strongly agree	6.4%	2.2%	4.6%	2.7%	2.4%	5.2%
Agree	22.0%	13.0%	16.1%	18.9%	14.1%	19.4%
Neutral	46.6%	54.3%	51.7%	39.2%	50.6%	49.0%
Disagree	20.1%	19.6%	19.5%	29.7%	20.0%	19.4%
Strongly disagree	4.9%	10.9%	8.0%	9.5%	12.9%	7.0%

Q3. Community Vision. Several statements about the future of Lawrence and the Unincorporated Area of Douglas County are listed below. Using a scale from "1" to "5", where "1" means "Strongly AGREE" and "5" means "Strongly DISAGREE", please indicate your level of agreement with the following: (Without "Don't Know")

N=1046		Total				
	City of Lawrence	Douglas County outside of the City of Lawrence	KC Metro area	Topeka Metro area	Other	
Q3s. Multi-use neighborhoods						
Strongly agree	10.2%	6.5%	5.7%	4.1%	4.8%	7.6%
Agree	32.2%	13.0%	28.7%	23.3%	31.3%	30.3%
Neutral	45.1%	67.4%	46.0%	57.5%	42.2%	47.4%
Disagree	9.5%	10.9%	17.2%	11.0%	15.7%	11.3%
Strongly disagree	3.0%	2.2%	2.3%	4.1%	6.0%	3.4%
Q3t. Riverfront development with	a mix of uses, public-a	ccess and activities				
Strongly agree	22.2%	20.0%	21.2%	23.3%	19.0%	20.7%
Agree	40.0%	37.8%	43.5%	45.2%	36.9%	39.7%
Neutral	30.5%	31.1%	28.2%	23.3%	35.7%	31.2%
Disagree	4.4%	8.9%	2.4%	5.5%	6.0%	5.4%
Strongly disagree	2.8%	2.2%	4.7%	2.7%	2.4%	2.9%

Q3. Community Vision. Several statements about the future of Lawrence and the Unincorporated Area of Douglas County are listed below. Using a scale from "1" to "5", where "1" means "Strongly AGREE" and "5" means "Strongly DISAGREE", please indicate your level of agreement with the following: (Without "Don't Know")

N=1046		Q30. Where do you work?						
	City of Lawrence	Douglas County outside of the City of Lawrence	KC Metro area	Topeka Metro area	Other			
Q3u. More arts and cultural opportunities								
Strongly agree	21.4%	6.5%	14.0%	13.7%	14.1%	16.2%		
Agree	38.0%	28.3%	41.9%	41.1%	36.5%	37.7%		
Neutral	30.1%	47.8%	34.9%	30.1%	35.3%	33.9%		
Disagree	7.2%	15.2%	3.5%	9.6%	10.6%	8.4%		
Strongly disagree	3.2%	2.2%	5.8%	5.5%	3.5%	3.8%		
Q3v. Development of the comm	unications network (fiber)						
Strongly agree	36.0%	26.1%	44.2%	39.2%	31.0%	32.9%		
Agree	30.9%	30.4%	31.4%	33.8%	36.9%	32.2%		
Neutral	28.9%	39.1%	20.9%	23.0%	23.8%	29.2%		
Disagree	3.6%	2.2%	1.2%	4.1%	6.0%	4.1%		
Strongly disagree	0.6%	2.2%	2.3%	0.0%	2.4%	1.6%		

Q3. Community Vision. Several statements about the future of Lawrence and the Unincorporated Area of Douglas County are listed below. Using a scale from "1" to "5", where "1" means "Strongly AGREE" and "5" means "Strongly DISAGREE", please indicate your level of agreement with the following: (Without "Don't Know")

N=1046		Q30. Where do you work?						
		Douglas County						
	City of Lawrence	outside of the City of Lawrence	KC Metro area	Topeka Metro area	Other			
Q3w. Stronger retirement co				-				
Strongly agree	12.6%	10.9%	6.9%	8.1%	16.5%	14.5%		
Agree	32.8%	28.3%	36.8%	31.1%	25.9%	33.2%		
Neutral	47.8%	54.3%	42.5%	51.4%	50.6%	45.4%		
Disagree	5.3%	6.5%	9.2%	8.1%	4.7%	5.3%		
Strong disagree	1.5%	0.0%	4.6%	1.4%	2.4%	1.7%		
Q3x. Other								
Strongly agree	80.4%	60.0%	50.0%	88.9%	100.0%	72.9%		
Agree	7.8%	0.0%	25.0%	0.0%	0.0%	7.5%		
Neutral	9.8%	20.0%	25.0%	11.1%	0.0%	13.1%		
Disagree	2.0%	0.0%	0.0%	0.0%	0.0%	0.9%		
Strongly disagree	0.0%	20.0%	0.0%	0.0%	0.0%	5.6%		

N=1046		Q30). Where do you wo	rk?	_	Total
	City of Laurence	Douglas County outside of the City	VC Matura aura	Tanalas Matus anas	Other	
	City of Lawrence	of Lawrence	KC Metro area	Topeka Metro area	Other	
Q4. Best Represent						
A stronger community identity	3.2%	2.2%	4.6%	5.4%	3.5%	3.5%
More attractive City entrances	0.8%	0.0%	5.7%	1.4%	0.0%	1.2%
More parks and open space	2.7%	0.0%	3.4%	2.7%	4.7%	2.7%
More sidewalks, walking paths, and trails	5.1%	4.3%	4.6%	2.7%	4.7%	4.3%
More bicycle paths and routes	1.9%	0.0%	1.1%	0.0%	2.3%	1.3%
More restaurants, entertainment and cultural activities downtown	2.9%	0.0%	5.7%	2.7%	2.3%	2.8%
More housing in and around downtown	1.7%	2.2%	0.0%	2.7%	0.0%	1.5%
More affordable housing within the City	9.9%	10.9%	6.9%	12.2%	9.3%	9.6%

N=1046		Q30). Where do you wor	·k?		Total	
		Douglas County outside of the City					
	City of Lawrence	of Lawrence	KC Metro area	Topeka Metro area	Other		
Q4. Best Represent (Cont.)							
More employment opportunities	26.7%	39.1%	32.2%	32.4%	22.1%	28.2%	
Better protection of natural resources	4.4%	4.3%	4.6%	2.7%	8.1%	4.6%	
Expanded public transportation	1.9%	4.3%	0.0%	1.4%	2.3%	1.8%	
More recreational							
opportunities around Clinton Lake	2.3%	0.0%	1.1%	0.0%	1.2%	1.3%	
More activities for teenagers	1.9%	0.0%	2.3%	2.7%	4.7%	2.1%	
More activities for seniors	0.4%	0.0%	0.0%	0.0%	0.0%	0.4%	
Improved access to local							
foods	1.3%	0.0%	1.1%	0.0%	0.0%	1.2%	
Better management of growth	8.0%	6.5%	5.7%	9.5%	2.3%	7.8%	
Maintaining the rural character of the County	3.2%	6.5%	2.3%	4.1%	3.5%	3.8%	

N=1046		Q30). Where do you wor	rk?		Total
	City of Lawrence	Douglas County outside of the City of Lawrence	KC Metro area	Topeka Metro area	Other	
Q4. Best Represent (Cont.)						
New or expanded conference space	0.0%	0.0%	0.0%	0.0%	1.2%	0.1%
Multi-use neighborhoods	0.6%	0.0%	1.1%	1.4%	0.0%	0.8%
Riverfront development with a mix of uses, public-access and activities	2.3%	2.2%	2.3%	0.0%	0.0%	1.3%
More arts and cultural opportunities	1.5%	0.0%	0.0%	0.0%	2.3%	1.2%
Development of the communications network (fiber)	5.1%	6.5%	10.3%	5.4%	2.3%	4.9%
Stronger retirement community	1.5%	2.2%	0.0%	0.0%	3.5%	1.6%
Other	4.8%	4.3%	1.1%	8.1%	8.1%	4.6%
No response	5.9%	4.3%	3.4%	2.7%	11.6%	7.2%

N=1046		Q30). Where do you wor	·k?		Total
	City of Lawrence	Douglas County outside of the City of Lawrence	KC Metro area	Topeka Metro area	Other	
Q4, 2nd Best Represent					_	
A stronger community identity	1.7%	6.5%	2.3%	2.7%	1.2%	1.9%
More attractive City entrances	1.1%	0.0%	3.4%	0.0%	2.3%	1.4%
More parks and open space	2.7%	2.2%	4.6%	1.4%	0.0%	3.1%
More sidewalks, walking paths, and trails	6.3%	2.2%	5.7%	4.1%	4.7%	5.4%
More bicycle paths and routes	6.1%	4.3%	8.0%	4.1%	5.8%	5.0%
More restaurants, entertainment and cultural activities downtown	2.5%	0.0%	4.6%	2.7%	5.8%	2.5%
More housing in and around downtown	2.1%	2.2%	0.0%	2.7%	1.2%	1.9%
More affordable housing within the City	10.7%	10.9%	10.3%	6.8%	9.3%	10.0%

N=1046		•). Where do you wor	k?		Total	
		Douglas County outside of the City					
	City of Lawrence	of Lawrence	KC Metro area	Topeka Metro area	Other		
Q4, 2nd Best Represent (Cont.)							
More employment opportunities	13.5%	13.0%	11.5%	16.2%	14.0%	13.2%	
Better protection of natural resources	6.1%	8.7%	3.4%	6.8%	7.0%	6.3%	
Expanded public transportation	5.1%	0.0%	2.3%	2.7%	1.2%	4.3%	
More recreational							
opportunities around Clinton Lake	2.7%	8.7%	6.9%	5.4%	4.7%	3.2%	
More activities for teenagers	4.2%	0.0%	4.6%	8.1%	3.5%	4.1%	
More activities for seniors	1.1%	2.2%	1.1%	1.4%	2.3%	1.8%	
Improved access to local					0.00		
foods	3.4%	4.3%	2.3%	4.1%	0.0%	2.7%	
Better management of growth	7.8%	8.7%	10.3%	8.1%	4.7%	8.0%	
Maintaining the rural character of the County	3.4%	8.7%	2.3%	5.4%	3.5%	4.1%	

N=1046		Q30). Where do you wor	·k?		Total
	City of Lawrence	Douglas County outside of the City of Lawrence	KC Metro area	Topeka Metro area	Other	
Q4, 2nd Best Represent (Cont.)						
New or expanded conference space	1.7%	0.0%	0.0%	0.0%	1.2%	1.0%
Multi-use neighborhoods	0.6%	0.0%	1.1%	0.0%	1.2%	0.7%
Riverfront development with a mix of uses, public-access and activities	3.6%	4.3%	3.4%	6.8%	2.3%	3.7%
More arts and cultural opportunities	1.7%	0.0%	0.0%	2.7%	2.3%	1.1%
Development of the communications network (fiber)	3.8%	6.5%	3.4%	4.1%	7.0%	4.1%
Stronger retirement community	0.8%	0.0%	3.4%	0.0%	1.2%	1.8%
Other	0.8%	0.0%	1.1%	0.0%	0.0%	0.6%
No response	6.5%	6.5%	3.4%	4.1%	14.0%	8.1%

N=1046		Q30). Where do you wor	·k?		Total
	City of Lawrence	Douglas County outside of the City of Lawrence	KC Metro area	Topeka Metro area	Other	
Q4. 3rd Best Represent						
A stronger community identity	2.1%	0.0%	1.1%	2.7%	1.2%	1.7%
More attractive City entrances	2.7%	4.3%	2.3%	1.4%	1.2%	2.6%
More parks and open space	2.7%	2.2%	2.3%	2.7%	5.8%	2.9%
More sidewalks, walking paths, and trails	6.5%	10.9%	5.7%	5.4%	7.0%	6.4%
More bicycle paths and routes	4.2%	2.2%	4.6%	4.1%	4.7%	3.6%
More restaurants, entertainment and cultural activities downtown	2.9%	2.2%	4.6%	1.4%	2.3%	2.7%
More housing in and around downtown	2.1%	0.0%	4.6%	1.4%	0.0%	1.7%
More affordable housing within the City	4.4%	2.2%	1.1%	4.1%	5.8%	4.3%

N=1046		Q30). Where do you wor	·k?		Total		
		Douglas County outside of the City						
	City of Lawrence	of Lawrence	KC Metro area	Topeka Metro area	Other			
Q4. 3rd Best Represent (Cont.)								
More employment opportunities	9.3%	8.7%	9.2%	6.8%	8.1%	8.6%		
Better protection of natural resources	5.3%	10.9%	3.4%	12.2%	7.0%	5.7%		
Expanded public transportation	4.0%	0.0%	3.4%	4.1%	4.7%	4.4%		
More recreational								
opportunities around Clinton Lake	1.7%	2.2%	6.9%	4.1%	3.5%	2.7%		
More activities for teenagers	4.0%	4.3%	4.6%	2.7%	2.3%	4.5%		
More activities for seniors	2.7%	0.0%	2.3%	0.0%	3.5%	2.9%		
Improved access to local foods	2.9%	2.2%	4.6%	2.7%	2.3%	3.3%		
Better management of growth	7.8%	13.0%	3.4%		8.1%	7.9%		
Maintaining the rural character of the County	3.4%	6.5%	1.1%	5.4%	1.2%	3.3%		

N=1046		Q30). Where do you wor	·k?		Total
	City of Lawrence	Douglas County outside of the City of Lawrence	KC Metro area	Topeka Metro area	Other	
Q4. 3rd Best Represent (Cont.)						
New or expanded conference space	0.6%	2.2%	2.3%	2.7%	0.0%	1.1%
Multi-use neighborhoods	2.3%	2.2%	2.3%	1.4%	2.3%	2.2%
Riverfront development with a mix of uses, public-access and activities	5.3%	6.5%	4.6%	6.8%	2.3%	4.6%
More arts and cultural opportunities	4.0%	0.0%	6.9%	2.7%	0.0%	2.9%
Development of the communications network (fiber)	8.4%	6.5%	8.0%	9.5%	5.8%	6.6%
Stronger retirement community	1.5%	2.2%	2.3%	0.0%	3.5%	2.2%
Other	0.6%	0.0%	1.1%	0.0%	1.2%	0.7%
No response	8.4%	8.7%	6.9%	5.4%	16.3%	10.4%

N=1046		Q30). Where do you wor	rk?		Total
	City of Lawrence	Douglas County outside of the City of Lawrence	KC Metro area	Topeka Metro area	Other	
Q4. 4th Best Represent						
A stronger community identity	1.1%	4.3%	1.1%	2.7%	1.2%	1.5%
More attractive City entrances	1.9%	6.5%	3.4%	1.4%	2.3%	2.8%
More parks and open space	2.9%	0.0%	6.9%	4.1%	0.0%	2.9%
More sidewalks, walking paths, and trails	4.6%	6.5%	4.6%	4.1%	8.1%	4.7%
More bicycle paths and routes	5.9%	4.3%	4.6%	1.4%	2.3%	4.5%
More restaurants, entertainment and cultural activities downtown	1.9%	2.2%	1.1%	10.8%	3.5%	2.4%
More housing in and around downtown	1.7%	2.2%	0.0%	1.4%	1.2%	1.2%
More affordable housing within the City	6.1%	6.5%	3.4%	8.1%	5.8%	5.7%

N=1046		Q30). Where do you wor	rk?		Total	
		Douglas County outside of the City					
	City of Lawrence	of Lawrence	KC Metro area	Topeka Metro area	Other		
Q4. 4th Best Represent (Cont.)							
More employment opportunities	3.8%	4.3%	3.4%	5.4%	5.8%	4.5%	
Better protection of natural resources	6.5%	6.5%	3.4%	4.1%	3.5%	5.7%	
Expanded public transportation	4.4%	4.3%	2.3%	4.1%	3.5%	3.6%	
More recreational							
opportunities around Clinton Lake	3.2%	2.2%	2.3%	1.4%	3.5%	2.6%	
More activities for teenagers	3.8%	4.3%	8.0%	4.1%	2.3%	4.2%	
More activities for seniors	1.1%	2.2%	4.6%	1.4%	2.3%	1.9%	
Improved access to local							
foods	4.2%	8.7%	5.7%	2.7%	8.1%	4.0%	
Better management of growth	6.3%	4.3%	8.0%	5.4%	10.5%	6.4%	
Maintaining the rural character of the County	2.9%	6.5%	2.3%	2.7%	7.0%	3.7%	

N=1046		Q30). Where do you wor	·k?		Total
	City of Lawrence	Douglas County outside of the City of Lawrence	KC Metro area	Topeka Metro area	Other	
Q4. 4th Best Represent (Cont.)						
New or expanded conference space	3.2%	4.3%	1.1%	1.4%	0.0%	1.9%
Multi-use neighborhoods	1.5%	2.2%	0.0%	1.4%	1.2%	1.3%
Riverfront development with a mix of uses, public-access and activities	7.2%	4.3%	9.2%	9.5%	1.2%	6.8%
More arts and cultural opportunities	4.0%	0.0%	2.3%	4.1%	2.3%	3.5%
Development of the communications network (fiber)	5.5%	4.3%	10.3%	5.4%	2.3%	5.4%
Stronger retirement community	2.9%	0.0%	1.1%	1.4%	3.5%	3.2%
Other	1.3%	0.0%	1.1%	1.4%	0.0%	1.1%
No response	12.2%	8.7%	9.2%	10.8%	18.6%	14.4%

N=1046		Q30). Where do you wor	·k?		Total
	City of Lawrence	Douglas County outside of the City of Lawrence	KC Metro area	Topeka Metro area	Other	
Q4. Best Represent						
A stronger community identity	8.0%	13.0%	9.2%	13.5%	7.0%	8.7%
More attractive City entrances	6.5%	10.9%	14.9%	4.1%	5.8%	8.0%
More parks and open space	11.2%	4.3%	17.2%	10.8%	10.5%	11.5%
More sidewalks, walking paths, and trails	22.5%	23.9%	20.7%	16.2%	24.4%	20.7%
More bicycle paths and routes	18.1%	10.9%	18.4%	9.5%	15.1%	14.4%
More restaurants, entertainment and cultural activities downtown	10.3%	4.3%	16.1%	17.6%	14.0%	10.3%
More housing in and around downtown	7.6%	6.5%	4.6%	8.1%	2.3%	6.4%
More affordable housing within the City	31.2%	30.4%	21.8%	31.1%	30.2%	29.6%

N=1046		Q30). Where do you wor	rk?		Total	
		Douglas County outside of the City					
	City of Lawrence	of Lawrence	KC Metro area	Topeka Metro area	Other		
Q4. Best Represent (Cont.)							
More employment opportunities	53.3%	65.2%	56.3%	60.8%	50.0%	54.5%	
Better protection of natural resources	22.3%	30.4%	14.9%	25.7%	25.6%	22.4%	
Expanded public transportation	15.4%	8.7%	8.0%	12.2%	11.6%	14.1%	
More recreational opportunities around Clinton							
Lake	9.9%	13.0%	17.2%	10.8%	12.8%	9.8%	
More activities for teenagers	13.9%	8.7%	19.5%	17.6%	12.8%	14.9%	
More activities for seniors	5.3%	4.3%	8.0%	2.7%	8.1%	7.0%	
Improved access to local foods	11.8%	15.2%	13.8%	9.5%	10.5%	11.3%	
Better management of growth	29.9%	32.6%	27.6%	33.8%	25.6%	30.2%	
Maintaining the rural character of the County	12.8%	28.3%	8.0%	17.6%	15.1%	15.0%	

N=1046		Q30). Where do you wor	k?		Total
	City of Lawrence	Douglas County outside of the City of Lawrence	KC Metro area	Topeka Metro area	Other	
Q4. Best Represent (Cont.)						
New or expanded conference space	5.5%	6.5%	3.4%	4.1%	2.3%	4.1%
Multi-use neighborhoods	5.1%	4.3%	4.6%	4.1%	4.7%	5.0%
Riverfront development with a mix of uses, public-access and activities	18.3%	17.4%	19.5%	23.0%	5.8%	16.4%
More arts and cultural opportunities	11.2%	0.0%	9.2%	9.5%	7.0%	8.8%
Development of the communications network (fiber)	22.7%	23.9%	32.2%	24.3%	17.4%	20.9%
Stronger retirement community	6.7%	4.3%	6.9%	1.4%	11.6%	8.8%
Other	7.6%	4.3%	4.6%	9.5%	9.3%	6.9%
No response	5.9%	4.3%	3.4%	2.7%	11.6%	7.2%

Q5. Using a scale of "5 to "1" where "5" is a Major Strength and "1" is a Major Weakness, please rate each of the following aspects of life in the City of Lawrence and Unincorporated Areas of Douglas County. (Without "Don't Know")

N=1046	Q30. Where do you work?					
		Douglas County				
	City of Lawrence	outside of the City of Lawrence	KC Metro area	Topeka Metro area	Other	
Q5a. Availability of arts, music an	· · · · ·			•		
Major strength	36.1%	31.1%	37.2%	35.1%	33.7%	35.0%
Strength	47.9%	46.7%	41.9%	45.9%	41.9%	45.9%
Neutral	13.7%	15.6%	16.3%	17.6%	23.3%	16.8%
Weakness	1.9%	6.7%	4.7%	1.4%	1.2%	2.1%
Major weakness	0.4%	0.0%	0.0%	0.0%	0.0%	0.2%
Q5b. Availability of retail choices						
Major strength	6.0%	4.4%	4.7%	9.5%	5.8%	6.5%
Strength	39.7%	53.3%	40.7%	35.1%	36.0%	38.8%
Neutral	30.9%	15.6%	30.2%	33.8%	30.2%	29.5%
Weakness	19.3%	22.2%	19.8%	20.3%	25.6%	20.7%
Major weakness	4.1%	4.4%	4.7%	1.4%	2.3%	4.5%

Q5. Using a scale of "5 to "1" where "5" is a Major Strength and "1" is a Major Weakness, please rate each of the following aspects of life in the City of Lawrence and Unincorporated Areas of Douglas County. (Without "Don't Know")

N=1046		Q30). Where do you wor	·k?		Total
	City of Lawrence	Douglas County outside of the City of Lawrence	KC Metro area	Topeka Metro area	Other	
Q5c. Existing sidewalk network						
Major strength	3.4%	4.5%	3.5%	9.6%	3.5%	3.9%
Strength	27.3%	25.0%	40.7%	49.3%	34.1%	31.4%
Neutral	43.7%	47.7%	39.5%	31.5%	42.4%	42.4%
Weakness	22.6%	15.9%	14.0%	9.6%	16.5%	19.5%
Major weakness	3.0%	6.8%	2.3%	0.0%	3.5%	2.9%
Q5d. Protection of natural resources	<u>s</u>					
Major strength	2.4%	0.0%	2.3%	5.5%	4.8%	3.5%
Strength	23.2%	13.6%	30.2%	32.9%	34.5%	26.0%
Neutral	56.0%	75.0%	59.3%	43.8%	46.4%	54.1%
Weakness	16.5%	11.4%	7.0%	13.7%	13.1%	14.4%
Major weakness	1.9%	0.0%	1.2%	4.1%	1.2%	2.1%

Q5. Using a scale of "5 to "1" where "5" is a Major Strength and "1" is a Major Weakness, please rate each of the following aspects of life in the City of Lawrence and Unincorporated Areas of Douglas County. (Without "Don't Know")

N=1046		Q30). Where do you wor	k?		Total
		Douglas County outside of the City				
	City of Lawrence	of Lawrence	KC Metro area	Topeka Metro area	Other	
Q5e. Public transportation						
Major strength	4.1%	2.2%	4.7%	2.7%	5.8%	4.9%
Strength	30.5%	46.7%	42.4%	33.8%	34.9%	33.0%
Neutral	44.3%	42.2%	38.8%	50.0%	44.2%	44.0%
Weakness	18.6%	4.4%	11.8%	9.5%	12.8%	15.5%
Major weakness	2.6%	4.4%	2.4%	4.1%	2.3%	2.7%
Q5f. Character of neighborhoods						
Major strength	9.0%	2.2%	11.6%	10.8%	15.1%	9.2%
Strength	47.2%	35.6%	41.9%	54.1%	38.4%	45.1%
Neutral	32.8%	51.1%	36.0%	23.0%	34.9%	34.4%
Weakness	10.3%	11.1%	8.1%	10.8%	11.6%	10.5%
Major weakness	0.6%	0.0%	2.3%	1.4%	0.0%	0.8%

Q5. Using a scale of "5 to "1" where "5" is a Major Strength and "1" is a Major Weakness, please rate each of the following aspects of life in the City of Lawrence and Unincorporated Areas of Douglas County. (Without "Don't Know")

N=1046		Q30). Where do you wor	k?		Total
		Douglas County				
	City of Lawrence	outside of the City of Lawrence	KC Metro area	Topeka Metro area	Other	
Q5g. Availability of housing choi	ces					
Major strength	3.2%	4.5%	5.8%	9.5%	3.5%	4.7%
Strength	23.1%	25.0%	25.6%	31.1%	30.6%	26.2%
Neutral	40.6%	50.0%	48.8%	35.1%	41.2%	40.4%
Weakness	27.6%	18.2%	14.0%	20.3%	23.5%	24.1%
Major weakness	5.6%	2.3%	5.8%	4.1%	1.2%	4.6%
Q5h. Availability of parks and op	en space					
Major strength	12.3%	13.3%	10.7%	21.9%	10.7%	13.5%
Strength	59.4%	44.4%	57.1%	54.8%	56.0%	55.8%
Neutral	23.0%	37.8%	27.4%	16.4%	27.4%	23.8%
Weakness	4.9%	2.2%	4.8%	5.5%	3.6%	6.2%
Major weakness	0.4%	2.2%	0.0%	1.4%	2.4%	0.7%

Q5. Using a scale of "5 to "1" where "5" is a Major Strength and "1" is a Major Weakness, please rate each of the following aspects of life in the City of Lawrence and Unincorporated Areas of Douglas County. (Without "Don't Know")

N=1046		Q30). Where do you wor	k?		Total		
		Douglas County						
	City of Lawrence	outside of the City of Lawrence	KC Metro area	Topeka Metro area	Other			
Q5i. Employment opportunities								
Major strength	3.6%	6.7%	2.3%	1.4%	3.5%	4.0%		
Strength	9.4%	11.1%	9.3%	12.3%	9.4%	9.5%		
Neutral	35.6%	40.0%	24.4%	31.5%	45.9%	35.9%		
Weakness	35.0%	31.1%	36.0%	35.6%	24.7%	33.0%		
Major weakness	16.4%	11.1%	27.9%	19.2%	16.5%	17.6%		
Q5j. Historic buildings and areas								
Major strength	14.5%	13.3%	16.3%	21.6%	15.1%	14.5%		
Strength	51.9%	51.1%	40.7%	58.1%	47.7%	50.3%		
Neutral	29.3%	31.1%	39.5%	16.2%	33.7%	30.9%		
Weakness	4.3%	2.2%	3.5%	4.1%	3.5%	4.0%		
Major weakness	0.0%	2.2%	0.0%	0.0%	0.0%	0.3%		

Q5. Using a scale of "5 to "1" where "5" is a Major Strength and "1" is a Major Weakness, please rate each of the following aspects of life in the City of Lawrence and Unincorporated Areas of Douglas County. (Without "Don't Know")

N=1046		Q30). Where do you wor	k?		Total
		Douglas County outside of the City				
	City of Lawrence	of Lawrence	KC Metro area	Topeka Metro area	Other	
Q5k. Rate of growth						
Major strength	2.1%	4.5%	0.0%	2.7%	3.5%	3.3%
Strength	20.8%	18.2%	24.4%	24.3%	27.1%	22.4%
Neutral	52.9%	45.5%	46.5%	50.0%	47.1%	50.4%
Weakness	17.8%	27.3%	20.9%	20.3%	16.5%	18.4%
Major weakness	6.4%	4.5%	8.1%	2.7%	5.9%	5.5%
Q51. Unique local identity						
Major strength	37.0%	26.7%	39.5%	37.8%	33.7%	33.5%
Strength	40.2%	42.2%	40.7%	44.6%	43.0%	41.4%
Neutral	19.4%	26.7%	16.3%	16.2%	23.3%	22.0%
Weakness	3.0%	4.4%	3.5%	1.4%	0.0%	2.9%
Major weakness	0.4%	0.0%	0.0%	0.0%	0.0%	0.2%

Q5. Using a scale of "5 to "1" where "5" is a Major Strength and "1" is a Major Weakness, please rate each of the following aspects of life in the City of Lawrence and Unincorporated Areas of Douglas County. (Without "Don't Know")

N=1046		Total				
		Douglas County				
	City of Lawrence	outside of the City of Lawrence	KC Metro area	Topeka Metro area	Other	
Q5m. Opportunities for commu	unity involvement					
Major strength	20.1%	11.1%	19.8%	20.3%	23.3%	19.0%
Strength	49.8%	51.1%	39.5%	50.0%	39.5%	46.5%
Neutral	23.7%	31.1%	33.7%	25.7%	34.9%	28.0%
Weakness	5.8%	6.7%	7.0%	4.1%	2.3%	5.7%
Major weakness	0.6%	0.0%	0.0%	0.0%	0.0%	0.8%
Q5n. Attention to environmenta	al issues					
Major strength	8.2%	15.6%	11.6%	13.7%	18.8%	10.5%
Strength	37.1%	40.0%	34.9%	37.0%	30.6%	36.4%
Neutral	39.9%	35.6%	44.2%	37.0%	41.2%	38.7%
Weakness	12.1%	8.9%	8.1%	8.2%	7.1%	11.8%
Major weakness	2.8%	0.0%	1.2%	4.1%	2.4%	2.6%

Q5. Using a scale of "5 to "1" where "5" is a Major Strength and "1" is a Major Weakness, please rate each of the following aspects of life in the City of Lawrence and Unincorporated Areas of Douglas County. (Without "Don't Know")

N=1046		Q30. Where do you work?					
		Douglas County					
	City of Lawrence	outside of the City of Lawrence	KC Metro area	Topeka Metro area	Other		
Q5o. Downtown							
Major strength	53.7%	42.2%	54.7%	59.5%	40.7%	47.7%	
Strength	33.5%	37.8%	31.4%	29.7%	40.7%	35.1%	
Neutral	8.5%	15.6%	10.5%	10.8%	14.0%	11.5%	
Weakness	3.2%	4.4%	1.2%	0.0%	4.7%	4.5%	
Major weakness	1.1%	0.0%	2.3%	0.0%	0.0%	1.3%	
Q5p. Population growth							
Major strength	3.0%	8.9%	2.3%	2.8%	3.5%	4.1%	
Strength	21.2%	20.0%	20.9%	33.3%	24.4%	22.7%	
Neutral	58.3%	57.8%	61.6%	52.8%	53.5%	57.1%	
Weakness	12.5%	11.1%	10.5%	8.3%	14.0%	12.0%	
Major weakness	5.0%	2.2%	4.7%	2.8%	4.7%	4.0%	

Q5. Using a scale of "5 to "1" where "5" is a Major Strength and "1" is a Major Weakness, please rate each of the following aspects of life in the City of Lawrence and Unincorporated Areas of Douglas County. (Without "Don't Know")

N=1046		Total						
		Douglas County						
	City of Lawrence	outside of the City of Lawrence	KC Metro area	Topeka Metro area	Other			
	City of Lawrence	of Lawrence	Re Medo area	торски мено шен	Other			
Q5q. Presence of family farms								
Major strength	9.0%	17.8%	7.0%	15.1%	11.6%	10.5%		
Strength	36.4%	40.0%	34.9%	34.2%	25.6%	33.6%		
Neutral	39.2%	26.7%	48.8%	39.7%	41.9%	39.5%		
Weakness	11.6%	13.3%	7.0%	8.2%	18.6%	12.6%		
Major weakness	3.9%	2.2%	2.3%	2.7%	2.3%	3.8%		
0.5 0 11 6116								
Q5r. Quality of life								
Major strength	26.9%	37.8%	27.9%	37.8%	23.3%	28.7%		
Strength	56.8%	46.7%	59.3%	45.9%	53.5%	53.3%		
Neutral	13.5%	11.1%	11.6%	13.5%	22.1%	14.5%		
Weakness	2.1%	4.4%	1.2%	1.4%	1.2%	2.7%		
Major weakness	0.6%	0.0%	0.0%	1.4%	0.0%	0.9%		

Q5. Using a scale of "5 to "1" where "5" is a Major Strength and "1" is a Major Weakness, please rate each of the following aspects of life in the City of Lawrence and Unincorporated Areas of Douglas County. (Without "Don't Know")

N=1046		Total				
		Douglas County				
	City of Lawrence	outside of the City of Lawrence	KC Metro area	Topeka Metro area	Other	
Q5s. Existing roadway network						
Major strength	4.5%	11.1%	1.2%	5.4%	4.8%	5.8%
Strength	28.3%	28.9%	37.2%	27.0%	28.9%	29.6%
Neutral	33.6%	17.8%	23.3%	32.4%	38.6%	31.6%
Weakness	24.2%	20.0%	26.7%	28.4%	21.7%	24.0%
Major weakness	9.4%	22.2%	11.6%	6.8%	6.0%	9.0%
Q5t. Other						
Major strength	19.6%	0.0%	0.0%	14.3%	20.0%	14.0%
Strength	2.2%	0.0%	12.5%	14.3%	0.0%	5.0%
Neutral	6.5%	33.3%	0.0%	14.3%	20.0%	11.0%
Weakness	15.2%	0.0%	12.5%	0.0%	20.0%	15.0%
Major weakness	56.5%	66.7%	75.0%	57.1%	40.0%	55.0%

N=1046		Q30). Where do you wor	k?		Total
	City of Lawrence	Douglas County outside of the City of Lawrence	KC Metro area	Topeka Metro area	Other	
Q6. Most Important						
Availability of arts, music and cultural amenities	8.0%	6.5%	10.3%	9.5%	9.3%	7.9%
Availability of retail choices	1.3%	2.2%	2.3%	0.0%	0.0%	1.7%
Existing sidewalk network	0.8%	2.2%	1.1%	1.4%	0.0%	0.8%
Protection of natural resources	3.6%	0.0%	1.1%	4.1%	8.1%	3.3%
Public transportation	1.9%	2.2%	2.3%	1.4%	0.0%	2.2%
Character of neighborhoods	1.5%	0.0%	2.3%	1.4%	4.7%	1.7%
Availability of housing choices	3.8%	0.0%	1.1%	6.8%	2.3%	3.3%
Availability of parks and open space	1.9%	0.0%	4.6%	1.4%	4.7%	2.2%
Employment opportunities	9.1%	15.2%	18.4%	8.1%	9.3%	10.4%

N=1046		Total				
	City of Lawrence	Douglas County outside of the City of Lawrence	KC Metro area	Topeka Metro area	Other	
Q6. Most Important (Cont.)						
Historic buildings and areas	1.1%	2.2%	2.3%	4.1%	1.2%	1.4%
Rate of growth	0.4%	2.2%	2.3%	1.4%	2.3%	1.1%
Unique local identity	13.9%	8.7%	12.6%	12.2%	12.8%	12.1%
Opportunities for community involvement	1.9%	2.2%	0.0%	1.4%	3.5%	1.5%
Attention to environmental issues	2.1%	0.0%	2.3%	1.4%	1.2%	1.5%
Downtown	19.4%	4.3%	9.2%	14.9%	7.0%	14.2%
Population growth	0.0%	2.2%	0.0%	0.0%	0.0%	0.2%
Presence of family farms	1.7%	4.3%	0.0%	5.4%	1.2%	2.0%
Quality of life	10.5%	15.2%	10.3%	8.1%	9.3%	11.2%
Existing roadway network	3.2%	13.0%	8.0%	6.8%	3.5%	4.4%
Other	1.9%	0.0%	0.0%	4.1%	2.3%	2.0%
No response	12.2%	17.4%	9.2%	6.8%	17.4%	14.5%

N=1046		Q30). Where do you wor	·k?		Total
	City of Lawrence	Douglas County outside of the City of Lawrence	KC Metro area	Topeka Metro area	Other	
Q6. 2nd Important						
Availability of arts, music and cultural amenities	5.7%	2.2%	3.4%	5.4%	4.7%	5.8%
Availability of retail choices	2.1%	6.5%	3.4%	1.4%	3.5%	2.7%
Existing sidewalk network	1.3%	2.2%	0.0%	5.4%	3.5%	1.6%
Protection of natural resources	2.7%	4.3%	0.0%	1.4%	2.3%	2.4%
Public transportation	2.3%	0.0%	4.6%	4.1%	0.0%	2.5%
Character of neighborhoods	4.2%	0.0%	3.4%	2.7%	4.7%	3.4%
Availability of housing choices	4.0%	6.5%	4.6%	1.4%	4.7%	4.3%
Availability of parks and open space	3.2%	2.2%	6.9%	6.8%	7.0%	3.7%
Employment opportunities	8.8%	6.5%	5.7%	6.8%	8.1%	8.1%

N=1046		Total				
	City of Lawrence	Douglas County outside of the City of Lawrence	KC Metro area	Topeka Metro area	Other	
Q6. 2nd Important (Cont.)						
Historic buildings and areas	4.2%	0.0%	1.1%	5.4%	2.3%	3.5%
Rate of growth	0.8%	2.2%	3.4%	1.4%	0.0%	1.4%
Unique local identity	9.7%	6.5%	9.2%	10.8%	8.1%	8.0%
Opportunities for community involvement	4.8%	2.2%	1.1%	4.1%	3.5%	3.6%
Attention to environmental issues	2.1%	4.3%	1.1%	0.0%	3.5%	1.7%
Downtown	15.2%	13.0%	20.7%	17.6%	10.5%	14.4%
Population growth	0.8%	0.0%	1.1%	0.0%	1.2%	0.9%
Presence of family farms	2.5%	6.5%	1.1%	1.4%	2.3%	2.6%
Quality of life	9.3%	10.9%	13.8%	10.8%	7.0%	10.1%
Existing roadway network	1.5%	2.2%	2.3%	4.1%	1.2%	2.0%
Other	0.6%	0.0%	1.1%	0.0%	1.2%	0.5%
No response	14.1%	21.7%	11.5%	9.5%	20.9%	16.5%

N=1046		Q30. Where do you work?						
	City of Lawrence	Douglas County outside of the City of Lawrence	KC Metro area	Topeka Metro area	Other			
Q6. 3rd Important								
Availability of arts, music and cultural amenities	12.4%	2.2%	11.5%	9.5%	5.8%	9.4%		
Availability of retail choices	3.4%	6.5%	5.7%	5.4%	2.3%	3.9%		
Existing sidewalk network	2.5%	6.5%	0.0%	0.0%	0.0%	1.8%		
Protection of natural resources	2.1%	6.5%	2.3%	1.4%	2.3%	2.1%		
Public transportation	1.5%	0.0%	2.3%	1.4%	4.7%	2.7%		
Character of neighborhoods	2.9%	0.0%	3.4%	1.4%	2.3%	2.5%		
Availability of housing choices	4.2%	2.2%	2.3%	4.1%	1.2%	3.4%		
Availability of parks and open space	4.0%	2.2%	4.6%	6.8%	5.8%	5.2%		
Employment opportunities	3.2%	13.0%	1.1%	5.4%	3.5%	3.7%		

N=1046		Total				
	City of Lawrence	Douglas County outside of the City of Lawrence	KC Metro area	Topeka Metro area	Other	
Q6. 3rd Important (Cont.)						
Historic buildings and areas	4.4%	0.0%	4.6%	4.1%	2.3%	3.5%
Rate of growth	3.4%	2.2%	1.1%	2.7%	0.0%	2.3%
Unique local identity	7.6%	8.7%	2.3%	12.2%	11.6%	7.0%
Opportunities for community involvement	4.0%	2.2%	3.4%	2.7%	8.1%	3.7%
Attention to environmental issues	2.3%	4.3%	1.1%	4.1%	4.7%	3.0%
Downtown	10.1%	2.2%	17.2%	12.2%	9.3%	9.6%
Population growth	0.8%	0.0%	3.4%	1.4%	1.2%	1.3%
Presence of family farms	2.1%	6.5%	2.3%	1.4%	8.1%	3.2%
Quality of life	10.9%	6.5%	12.6%	12.2%	2.3%	9.6%
Existing roadway network	1.5%	4.3%	3.4%	0.0%	1.2%	2.8%
Other	0.6%	0.0%	1.1%	0.0%	1.2%	0.5%
No response	16.0%	23.9%	13.8%	12.2%	22.1%	18.9%

N=1046		Q30). Where do you wor	·k?		Total
	City of Lawrence	Douglas County outside of the City of Lawrence	KC Metro area	Topeka Metro area	Other	
Q6. 4th Important						
Availability of arts, music and cultural amenities	7.2%	4.3%	9.2%	9.5%	11.6%	8.2%
Availability of retail choices	3.4%	2.2%	6.9%	2.7%	1.2%	3.8%
Existing sidewalk network	1.5%	4.3%	5.7%	2.7%	0.0%	1.6%
Protection of natural resources	1.9%	0.0%	1.1%	1.4%	3.5%	1.9%
Public transportation	2.9%	4.3%	1.1%	2.7%	1.2%	2.3%
Character of neighborhoods	3.8%	4.3%	2.3%	0.0%	2.3%	3.3%
Availability of housing choices	3.6%	4.3%	2.3%	2.7%	3.5%	3.4%
Availability of parks and open space	6.7%	2.2%	5.7%	8.1%	2.3%	5.7%
Employment opportunities	1.9%	2.2%	1.1%	1.4%	2.3%	2.1%

N=1046	Q30. Where do you work?						
	City of Lawrence	Douglas County outside of the City of Lawrence	KC Metro area	Topeka Metro area	Other		
Q6. 4th Important (Cont.)							
Historic buildings and areas	4.2%	2.2%	4.6%	2.7%	3.5%	3.6%	
Rate of growth	1.7%	8.7%	2.3%	2.7%	1.2%	2.5%	
Unique local identity	6.7%	4.3%	6.9%	5.4%	1.2%	5.5%	
Opportunities for community involvement	4.4%	4.3%	5.7%	1.4%	3.5%	4.1%	
Attention to environmental issues	3.2%	0.0%	1.1%	1.4%	8.1%	2.8%	
Downtown	6.7%	2.2%	8.0%	12.2%	7.0%	7.0%	
Population growth	1.5%	0.0%	2.3%	2.7%	2.3%	1.4%	
Presence of family farms	3.8%	8.7%	0.0%	2.7%	2.3%	3.3%	
Quality of life	10.9%	10.9%	16.1%	18.9%	12.8%	11.0%	
Existing roadway network	2.3%	4.3%	1.1%	2.7%	5.8%	2.6%	
Other	0.8%	0.0%	1.1%	1.4%	1.2%	0.9%	
No response	20.8%	26.1%	14.9%	14.9%	23.3%	22.8%	

N=1046		Q30). Where do you wor	·k?		Total
	City of Lawrence	Douglas County outside of the City of Lawrence	KC Metro area	Topeka Metro area	Other	
Q6. Most Important						
Availability of arts, music and cultural amenities	33.3%	15.2%	34.5%	33.8%	31.4%	31.4%
Availability of retail choices	10.1%	17.4%	18.4%	9.5%	7.0%	12.1%
Existing sidewalk network	6.1%	15.2%	6.9%	9.5%	3.5%	5.8%
Protection of natural resources	10.3%	10.9%	4.6%	8.1%	16.3%	9.8%
Public transportation	8.6%	6.5%	10.3%	9.5%	5.8%	9.7%
Character of neighborhoods	12.4%	4.3%	11.5%	5.4%	14.0%	10.9%
Availability of housing choices	15.6%	13.0%	10.3%	14.9%	11.6%	14.5%
Availability of parks and open space	15.8%	6.5%	21.8%	23.0%	19.8%	16.8%
Employment opportunities	22.9%	37.0%	26.4%	21.6%	23.3%	24.4%

N=1046		Total				
	City of Lawrence	Douglas County outside of the City of Lawrence	KC Metro area	Topeka Metro area	Other	
Q6. Most Important (Cont.)						
Historic buildings and areas	13.9%	4.3%	12.6%	16.2%	9.3%	12.1%
Rate of growth	6.3%	15.2%	9.2%	8.1%	3.5%	7.4%
Unique local identity	37.9%	28.3%	31.0%	40.5%	33.7%	32.7%
Opportunities for community involvement	15.2%	10.9%	10.3%	9.5%	18.6%	13.0%
Attention to environmental issues	9.7%	8.7%	5.7%	6.8%	17.4%	9.0%
Downtown	51.4%	21.7%	55.2%	56.8%	33.7%	45.2%
Population growth	3.2%	2.2%	6.9%	4.1%	4.7%	3.8%
Presence of family farms	10.1%	26.1%	3.4%	10.8%	14.0%	11.1%
Quality of life	41.7%	43.5%	52.9%	50.0%	31.4%	41.9%
Existing roadway network	8.4%	23.9%	14.9%	13.5%	11.6%	11.8%
Other	4.0%	0.0%	3.4%	5.4%	5.8%	3.8%
No response	12.2%	17.4%	9.2%	6.8%	17.4%	14.5%

Q7. Several components of the City's and County's transportation system are listed below. Please rate your overall satisfaction with each component on a scale of 5 to 1, where 5 means "Very Satisfied" and 1 means "Very Dissatisfied." (Without "Don't Know")

N=1046		Q30. Where do you work?					
	City of Lawrence	Douglas County outside of the City of Lawrence	KC Metro area	Topeka Metro area	Other		
Q7a. Ease of travel by car on high	ways_						
Very satisfied	22.3%	13.3%	20.9%	27.0%	27.9%	22.5%	
Satisfied	57.1%	53.3%	45.3%	48.6%	45.3%	53.9%	
Neutral	10.5%	2.2%	8.1%	9.5%	14.0%	10.6%	
Dissatisfied	7.5%	17.8%	16.3%	10.8%	7.0%	9.0%	
Very dissatisfied	2.6%	13.3%	9.3%	4.1%	5.8%	4.0%	
Q7b. Ease of travel by car on major	or streets						
Very satisfied	10.9%	0.0%	4.7%	13.5%	14.1%	10.9%	
Satisfied	35.7%	28.9%	27.9%	32.4%	34.1%	35.8%	
Neutral	17.7%	15.6%	12.8%	16.2%	23.5%	17.7%	
Dissatisfied	27.7%	31.1%	34.9%	29.7%	17.6%	25.4%	
Very dissatisfied	8.1%	24.4%	19.8%	8.1%	10.6%	10.2%	

Q7. Several components of the City's and County's transportation system are listed below. Please rate your overall satisfaction with each component on a scale of 5 to 1, where 5 means "Very Satisfied" and 1 means "Very Dissatisfied." (Without "Don't Know")

N=1046		Q30). Where do you wor	Q30. Where do you work?					
	City of Lawrence	Douglas County outside of the City of Lawrence	KC Metro area	Topeka Metro area	Other				
Q7c. Ease of travel by car on neighborhood streets									
Very satisfied	11.3%	2.2%	4.7%	16.2%	14.1%	10.1%			
Satisfied	49.0%	40.0%	53.5%	39.2%	52.9%	49.3%			
Neutral	22.4%	31.1%	20.9%	31.1%	22.4%	23.6%			
Dissatisfied	13.9%	20.0%	10.5%	12.2%	9.4%	12.9%			
Very dissatisfied	3.4%	6.7%	10.5%	1.4%	1.2%	4.2%			
Q7d. Ease of access to major streets	s from neighborhoods								
Very satisfied	10.7%	2.2%	4.7%	17.8%	14.3%	11.4%			
Satisfied	51.0%	35.6%	44.2%	42.5%	44.0%	47.4%			
Neutral	21.8%	28.9%	31.4%	24.7%	27.4%	24.0%			
Dissatisfied	12.4%	22.2%	9.3%	12.3%	13.1%	12.2%			
Very dissatisfied	4.1%	11.1%	10.5%	2.7%	1.2%	5.1%			

Q7. Several components of the City's and County's transportation system are listed below. Please rate your overall satisfaction with each component on a scale of 5 to 1, where 5 means "Very Satisfied" and 1 means "Very Dissatisfied." (Without "Don't Know")

N=1046	Q30. Where do you work?					
		Douglas County				
	City of Lawrence	outside of the City of Lawrence	KC Metro area	Topeka Metro area	Other	
Q7e. Ease of walking in City or	f Lawrence					
Very satisfied	15.1%	12.2%	10.7%	27.8%	13.4%	15.1%
Satisfied	46.5%	36.6%	58.3%	41.7%	53.7%	47.4%
Neutral	20.6%	36.6%	21.4%	20.8%	22.0%	22.5%
Dissatisfied	16.0%	9.8%	7.1%	9.7%	11.0%	12.7%
Very dissatisfied	1.8%	4.9%	2.4%	0.0%	0.0%	2.2%
Q7f. Ease of bicycling in City of	of Lawrence					
Very satisfied	6.0%	8.8%	5.3%	16.1%	4.1%	6.8%
Satisfied	27.0%	35.3%	34.2%	35.5%	24.7%	28.4%
Neutral	31.3%	32.4%	47.4%	27.4%	45.2%	36.2%
Dissatisfied	26.5%	17.6%	6.6%	21.0%	23.3%	22.0%
Very dissatisfied	9.2%	5.9%	6.6%	0.0%	2.7%	6.6%

Q7. Several components of the City's and County's transportation system are listed below. Please rate your overall satisfaction with each component on a scale of 5 to 1, where 5 means "Very Satisfied" and 1 means "Very Dissatisfied." (Without "Don't Know")

N=1046		Q30). Where do you wor	·k?		Total
	City of Lawrence	Douglas County outside of the City of Lawrence	KC Metro area	Topeka Metro area	Other	
Q7g. Safety of walking in City of L	<u>awrence</u>					
Very satisfied	11.5%	7.5%	9.5%	19.7%	12.2%	11.2%
Satisfied	41.3%	35.0%	54.8%	40.8%	34.1%	42.9%
Neutral	22.3%	40.0%	21.4%	22.5%	35.4%	25.1%
Dissatisfied	21.0%	15.0%	10.7%	16.9%	12.2%	16.6%
Very dissatisfied	4.0%	2.5%	3.6%	0.0%	6.1%	4.2%
Q7h. Safety of bicycling in City of	<u>Lawrence</u>					
Very satisfied	4.8%	5.7%	5.2%	14.5%	4.1%	5.5%
Satisfied	18.3%	11.4%	26.0%	25.8%	14.9%	19.6%
Neutral	28.4%	48.6%	42.9%	32.3%	40.5%	34.8%
Dissatisfied	36.1%	25.7%	15.6%	22.6%	35.1%	29.9%
Very dissatisfied	12.3%	8.6%	10.4%	4.8%	5.4%	10.2%

Q7. Several components of the City's and County's transportation system are listed below. Please rate your overall satisfaction with each component on a scale of 5 to 1, where 5 means "Very Satisfied" and 1 means "Very Dissatisfied." (Without "Don't Know")

N=1046	Q30. Where do you work?						
	City of Lawrence	Douglas County outside of the City of Lawrence	KC Metro area	Topeka Metro area	Other		
Q7i. Existing bicycle system throughout County							
Very satisfied	4.3%	5.4%	4.1%	15.8%	4.3%	5.5%	
Satisfied	16.8%	18.9%	21.6%	24.6%	18.8%	18.5%	
Neutral	38.2%	37.8%	51.4%	35.1%	34.8%	41.5%	
Dissatisfied	31.3%	24.3%	10.8%	12.3%	34.8%	24.6%	
Very dissatisfied	9.4%	13.5%	12.2%	12.3%	7.2%	9.9%	
Q7j. Existing walking and hiking s	ystem throughout Cou	nty					
Very satisfied	5.6%	5.6%	2.6%	18.3%	1.3%	6.0%	
Satisfied	29.5%	36.1%	42.9%	33.3%	34.7%	32.0%	
Neutral	38.5%	30.6%	39.0%	36.7%	37.3%	39.2%	
Dissatisfied	21.3%	19.4%	11.7%	10.0%	24.0%	17.5%	
Very dissatisfied	5.1%	8.3%	3.9%	1.7%	2.7%	5.2%	

Q7. Several components of the City's and County's transportation system are listed below. Please rate your overall satisfaction with each component on a scale of 5 to 1, where 5 means "Very Satisfied" and 1 means "Very Dissatisfied." (Without "Don't Know")

N=1046		Q30). Where do you wor	k?		Total
		Douglas County outside of the City				
	City of Lawrence	of Lawrence	KC Metro area	Topeka Metro area	Other	
Q7k. Existing road system in Co	<u>ounty</u>					
Very satisfied	6.8%	11.4%	4.7%	10.0%	9.0%	7.3%
Satisfied	43.1%	38.6%	41.9%	40.0%	43.6%	43.5%
Neutral	39.0%	22.7%	37.2%	34.3%	38.5%	36.6%
Dissatisfied	9.3%	18.2%	11.6%	12.9%	7.7%	9.9%
Very dissatisfied	1.8%	9.1%	4.7%	2.9%	1.3%	2.7%
Q71. Quality of public transports	ation (bus service)					
Very satisfied	7.2%	2.9%	4.5%	13.0%	8.2%	7.0%
Satisfied	25.0%	35.3%	38.8%	27.8%	28.8%	29.8%
Neutral	46.6%	44.1%	43.3%	46.3%	39.7%	45.0%
Dissatisfied	14.7%	11.8%	9.0%	9.3%	16.4%	12.8%
Very dissatisfied	6.4%	5.9%	4.5%	3.7%	6.8%	5.5%

Q7. Several components of the City's and County's transportation system are listed below. Please rate your overall satisfaction with each component on a scale of 5 to 1, where 5 means "Very Satisfied" and 1 means "Very Dissatisfied." (Without "Don't Know")

N=1046		Q30	Q30. Where do you work?					
		Douglas County outside of the City						
	City of Lawrence	of Lawrence	KC Metro area	Topeka Metro area	Other			
Q7m. Other								
Very satisfied	12.5%	0.0%	0.0%	0.0%	0.0%	8.5%		
Satisfied	3.1%	0.0%	0.0%	33.3%	0.0%	4.2%		
Neutral	6.3%	25.0%	0.0%	0.0%	0.0%	9.9%		
Dissatisfied	12.5%	0.0%	0.0%	0.0%	71.4%	16.9%		
Very dissatisfied	65.6%	75.0%	100.0%	66.7%	28.6%	60.6%		

N=1046	Q30. Where do you work?							
		Douglas County outside of the City						
	City of Lawrence	of Lawrence	KC Metro area	Topeka Metro area	Other			
Q8. Most Important								
Ease of travel by car on highways	5.7%	17.4%	14.9%	8.1%	8.1%	8.0%		
Ease of travel by car on major streets	24.6%	30.4%	37.9%	33.8%	20.9%	26.6%		
Ease of travel by car on neighborhood streets	3.8%	2.2%	1.1%	2.7%	3.5%	3.6%		
Ease of access to major streets from neighborhoods	1.7%	4.3%	4.6%	1.4%	1.2%	2.4%		
Ease of walking in City of Lawrence	7.4%	4.3%	2.3%	6.8%	3.5%	6.0%		
Ease of bicycling in City of Lawrence	8.2%	0.0%	2.3%	6.8%	5.8%	5.9%		
Safety of walking in City of Lawrence	6.7%	2.2%	5.7%	2.7%	10.5%	5.7%		
Safety of bicycling in City of Lawrence	9.3%	0.0%	5.7%	6.8%	4.7%	7.0%		

N=1046	Q30. Where do you work?					
	City of Lawrence	of Lawrence	KC Metro area	Topeka Metro area	Other	
Q8. Most Important (Cont.)						
Existing bicycle system throughout County	1.5%	4.3%	3.4%	2.7%	3.5%	2.3%
Existing walking and hiking system throughout County	2.9%	4.3%	1.1%	1.4%	2.3%	2.4%
Existing road system in County	2.3%	13.0%	0.0%	2.7%	8.1%	3.7%
Quality of public transportation (bus service)	10.5%	2.2%	6.9%	6.8%	10.5%	9.4%
Other	3.4%	4.3%	1.1%	1.4%	2.3%	2.6%
No response	12.0%	10.9%	12.6%	16.2%	15.1%	14.3%

N=1046	Q30. Where do you work?						
		Douglas County outside of the City					
	City of Lawrence	of Lawrence	KC Metro area	Topeka Metro area	Other		
Q8. 2nd Important							
Ease of travel by car on highways	4.8%	8.7%	8.0%	4.1%	5.8%	5.5%	
Ease of travel by car on major streets	12.4%	23.9%	17.2%	13.5%	8.1%	12.5%	
Ease of travel by car on neighborhood streets	8.0%	13.0%	12.6%	6.8%	2.3%	8.2%	
Ease of access to major streets from neighborhoods	5.1%	8.7%	2.3%	2.7%	7.0%	5.1%	
Ease of walking in City of Lawrence	6.9%	6.5%	4.6%	8.1%	8.1%	6.0%	
Ease of bicycling in City of Lawrence	8.8%	8.7%	10.3%	4.1%	3.5%	6.8%	
Safety of walking in City of Lawrence	9.1%	4.3%	5.7%	12.2%	10.5%	10.1%	
Safety of bicycling in City of Lawrence	12.4%	2.2%	9.2%	9.5%	18.6%	11.1%	

N=1046		Q30. Where do you work?						
		Douglas County outside of the City						
	City of Lawrence	of Lawrence	KC Metro area	Topeka Metro area	Other			
Q8. 2nd Important (Cont.)								
Existing bicycle system throughout County	5.1%	2.2%	1.1%	2.7%	1.2%	3.6%		
Existing walking and hiking system throughout County	1.7%	4.3%	0.0%	2.7%	4.7%	2.4%		
Existing road system in County	3.2%	4.3%	4.6%	9.5%	2.3%	4.0%		
Quality of public transportation (bus service)	4.8%	0.0%	3.4%	4.1%	4.7%	4.2%		
Other	0.4%	0.0%	0.0%	1.4%	1.2%	0.6%		
No response	17.3%	13.0%	20.7%	18.9%	22.1%	19.8%		

N=1046		Q30). Where do you wor	·k?		Total
	City of Lawrence	of Lawrence	KC Metro area	Topeka Metro area	Other	
Q8. 3rd Important						
Ease of travel by car on highways	2.7%	2.2%	5.7%	5.4%	1.2%	2.8%
Ease of travel by car on major streets	4.6%	0.0%	2.3%	8.1%	11.6%	5.3%
Ease of travel by car on neighborhood streets	6.5%	4.3%	6.9%	5.4%	7.0%	6.7%
Ease of access to major streets from neighborhoods	8.8%	10.9%	6.9%	2.7%	4.7%	7.4%
Ease of walking in City of Lawrence	7.8%	2.2%	5.7%	4.1%	8.1%	7.2%
Ease of bicycling in City of Lawrence	6.7%	8.7%	6.9%	1.4%	7.0%	5.8%
Safety of walking in City of Lawrence	8.6%	6.5%	2.3%	8.1%	10.5%	7.4%
Safety of bicycling in City of Lawrence	9.5%	10.9%	3.4%	8.1%	7.0%	8.6%

N=1046		Total						
		Douglas County outside of the City						
	City of Lawrence	of Lawrence	KC Metro area	Topeka Metro area	Other			
Q8. 3rd Important (Cont.)								
Existing bicycle system throughout County	5.1%	4.3%	5.7%	8.1%	7.0%	5.0%		
Existing walking and hiking system throughout County	4.8%	8.7%	10.3%	10.8%	7.0%	6.4%		
Existing road system in County	4.4%	13.0%	10.3%	8.1%	3.5%	5.2%		
Quality of public transportation (bus service)	7.6%	8.7%	6.9%	5.4%	3.5%	6.8%		
Other	0.4%	0.0%	0.0%	0.0%	0.0%	0.6%		
No response	22.3%	19.6%	26.4%	24.3%	22.1%	25.0%		

N=1046). Where do you wor	·k?		Total
	City of Lawrence	Douglas County outside of the City of Lawrence	KC Metro area	Topeka Metro area	Other	
Q8. Most Important						
Ease of travel by car on highways	13.3%	28.3%	28.7%	17.6%	15.1%	16.3%
Ease of travel by car on major streets	41.7%	54.3%	57.5%	55.4%	40.7%	44.4%
Ease of travel by car on neighborhood streets	18.3%	19.6%	20.7%	14.9%	12.8%	18.5%
Ease of access to major streets from neighborhoods	15.6%	23.9%	13.8%	6.8%	12.8%	14.8%
Ease of walking in City of Lawrence	22.1%	13.0%	12.6%	18.9%	19.8%	19.2%
Ease of bicycling in City of Lawrence	23.8%	17.4%	19.5%	12.2%	16.3%	18.5%
Safety of walking in City of Lawrence	24.4%	13.0%	13.8%	23.0%	31.4%	23.2%
Safety of bicycling in City of Lawrence	31.2%	13.0%	18.4%	24.3%	30.2%	26.7%

N=1046		Total				
	City of Lawrence	of Lawrence	KC Metro area	Topeka Metro area	Other	
Q8. Most Important (Cont.)						
Existing bicycle system throughout County	11.6%	10.9%	10.3%	13.5%	11.6%	10.9%
Existing walking and hiking system throughout County	9.5%	17.4%	11.5%	14.9%	14.0%	11.2%
Existing road system in County	9.9%	30.4%	14.9%	20.3%	14.0%	12.9%
Quality of public transportation (bus service)	22.9%	10.9%	17.2%	16.2%	18.6%	20.4%
Other	4.2%	4.3%	1.1%	2.7%	3.5%	3.7%
No response	12.0%	10.9%	12.6%	16.2%	15.1%	14.3%

Q9. Overall, how satisfied are you with the quality of new residential subdivisions in the City of Lawrence?

N=1046		Q30. Where do you work?						
	City of Lawrence	Douglas County outside of the City of Lawrence	KC Metro area	Topeka Metro area	Other			
Q9. How satisfied are you with the quality of new residential subdivisions in the City of Lawrence?								
Very satisfied	4.0%	2.2%	6.9%	8.1%	2.3%	5.6%		
Satisfied	27.6%	23.9%	33.3%	18.9%	20.9%	25.6%		
Neutral	29.7%	30.4%	29.9%	31.1%	30.2%	29.5%		
Dissatisfied	13.3%	6.5%	6.9%	17.6%	11.6%	12.0%		
Very dissatisfied	5.3%	6.5%	5.7%	5.4%	4.7%	5.3%		
Don't know	20.2%	30.4%	17.2%	18.9%	30.2%	21.9%		

Q11. Overall, how satisfied are you with the site layout and architectural design of new commercial development in the City of Lawrence?

N=1046		Q30. Where do you work?						
	City of Lawrence	Douglas County outside of the City of Lawrence	KC Metro area	Topeka Metro area	Other			
Q11. How satisfied are you with the site layout and architectural design of new commercial development in the City of Lawrence?								
Very satisfied	3.2%	0.0%	2.3%	4.1%	2.3%	2.9%		
Satisfied	26.5%	26.1%	39.1%	36.5%	26.7%	29.2%		
Neutral	38.7%	26.1%	29.9%	24.3%	39.5%	35.1%		
Dissatisfied	14.1%	10.9%	12.6%	21.6%	14.0%	14.2%		
Very dissatisfied	4.6%	8.7%	1.1%	0.0%	2.3%	4.2%		
Don't know	12.8%	28.3%	14.9%	13.5%	15.1%	14.4%		

Q13. Overall, how satisfied are you with the site layout and architectural design of new industrial development in the City of Lawrence?

N=1046		Q30. Where do you work?						
	City of Lawrence	Douglas County outside of the City of Lawrence	KC Metro area	Topeka Metro area	Other			
Q13. Overall, how satisfied are you with the site layout and architectural design of new industrial development in the City of Lawrence?								
Very satisfied	1.9%	0.0%	3.4%	5.4%	1.2%	2.2%		
Satisfied	17.1%	19.6%	21.8%	23.0%	17.4%	19.3%		
Neutral	39.2%	37.0%	31.0%	36.5%	41.9%	38.3%		
Dissatisfied	4.6%	6.5%	9.2%	5.4%	3.5%	5.5%		
Very dissatisfied	1.5%	2.2%	3.4%	1.4%	0.0%	1.5%		
Don't know	35.8%	34.8%	31.0%	28.4%	36.0%	33.1%		

Q15. Retail Development: Several statements about the future of Lawrence and the Unincorporated Area of Douglas County are listed below. Using a scale from "1" to "5", where "1" means "Strongly AGREE" and "5" means "Strongly DISAGREE", please indicate your level of agreement with the following: (Without "Don't Know")

N=1046	Q30. Where do you work?							
	City of Lawrence	Douglas County outside of the City of Lawrence	KC Metro area	Topeka Metro area	Other			
Q15a. The expansion of retail development should be supported in the downtown area.								
Strongly agree	34.8%	31.1%	31.7%	32.4%	19.0%	32.7%		
Agree	37.0%	22.2%	39.0%	42.3%	34.5%	35.6%		
Neutral	16.9%	28.9%	9.8%	11.3%	28.6%	18.0%		
Disagree	7.5%	13.3%	13.4%	7.0%	15.5%	9.8%		
Strongly disagree	3.8%	4.4%	6.1%	7.0%	2.4%	3.9%		
Q15b. Future retail development sh	nould primarily be locate	ted at the intersection	of main streets.					
Strongly agree	6.3%	11.6%	6.0%	7.1%	2.4%	6.0%		
Agree	19.6%	11.6%	25.3%	17.1%	27.4%	21.2%		
Neutral	44.4%	44.2%	42.2%	44.3%	35.7%	43.1%		
Disagree	26.5%	27.9%	24.1%	27.1%	31.0%	26.1%		
Strongly disagree	3.2%	4.7%	2.4%	4.3%	3.6%	3.6%		

Q15. Retail Development: Several statements about the future of Lawrence and the Unincorporated Area of Douglas County are listed below. Using a scale from "1" to "5", where "1" means "Strongly AGREE" and "5" means "Strongly DISAGREE", please indicate your level of agreement with the following: (Without "Don't Know")

N=1046		Total					
		Douglas County			_	_	
	City of Lawrence	outside of the City of Lawrence	KC Metro area	Topeka Metro area	Other		
Q15c. Future retail development should be located in small centers in new and existing neighborhoods.							
Strongly agree	12.0%	6.7%	3.6%	4.3%	9.5%	9.5%	
Agree	35.5%	31.1%	26.5%	41.4%	29.8%	34.0%	
Neutral	28.7%	33.3%	41.0%	34.3%	38.1%	33.1%	
Disagree	18.4%	24.4%	22.9%	18.6%	17.9%	18.5%	
Strongly disagree	5.4%	4.4%	6.0%	1.4%	4.8%	4.9%	
Q15d. Available retail space sho	ould be utilized before buil	ding new retail build	ings.				
Strongly agree	57.9%	38.6%	51.2%	59.7%	66.7%	55.6%	
Agree	23.2%	25.0%	32.9%	25.0%	22.6%	25.6%	
Neutral	9.8%	15.9%	7.3%	8.3%	6.0%	10.0%	
Disagree	6.2%	15.9%	7.3%	5.6%	2.4%	6.2%	
Strongly disagree	3.0%	4.5%	1.2%	1.4%	2.4%	2.5%	

Q16. Development Now and In the Future: Several statements about the future of Lawrence and the Unincorporated Area of Douglas County are listed below. Using a scale from "1" to "5", where "1" means "Strongly AGREE" and "5" means "Strongly DISAGREE", please indicate your level of agreement with the following: (Without "Don't Know")

N=1046		Q30. Where do you work?						
	City of Lawrence	Douglas County outside of the City of Lawrence	KC Metro area	Topeka Metro area	Other			
Q16a. I would like to see agricultural uses maintained in the County.								
Strongly agree	43.9%	60.0%	30.5%	43.1%	42.9%	44.2%		
Agree	37.6%	28.9%	47.6%	37.5%	38.1%	35.8%		
Neutral	15.3%	6.7%	19.5%	13.9%	16.7%	16.8%		
Disagree	3.0%	4.4%	2.4%	4.2%	0.0%	2.6%		
Strongly disagree	0.2%	0.0%	0.0%	1.4%	2.4%	0.5%		
Q16b. I would like to see major of	development directed ins	ide the City limits.						
Strongly agree	20.7%	13.6%	14.5%	23.6%	29.8%	20.6%		
Agree	38.1%	38.6%	42.2%	27.8%	26.2%	37.0%		
Neutral	31.4%	34.1%	33.7%	36.1%	32.1%	31.4%		
Disagree	8.7%	11.4%	4.8%	11.1%	8.3%	9.2%		
Strongly disagree	1.1%	2.3%	4.8%	1.4%	3.6%	1.9%		

Q16. Development Now and In the Future: Several statements about the future of Lawrence and the Unincorporated Area of Douglas County are listed below. Using a scale from "1" to "5", where "1" means "Strongly AGREE" and "5" means "Strongly DISAGREE", please indicate your level of agreement with the following: (Without "Don't Know")

N=1046	Q30. Where do you work?							
		Douglas County						
	City of Lawrence	outside of the City of Lawrence	KC Metro area	Topeka Metro area	Other			
Q16c. I would like to see more shopping opportunities in or near my neighborhood.								
Strongly agree	12.9%	13.3%	14.5%	9.6%	8.3%	12.1%		
Agree	27.7%	20.0%	24.1%	26.0%	31.0%	26.9%		
Neutral	37.0%	46.7%	36.1%	27.4%	36.9%	36.7%		
Disagree	16.1%	11.1%	21.7%	27.4%	19.0%	18.3%		
Strongly disagree	6.2%	8.9%	3.6%	9.6%	4.8%	6.1%		
Q16d. I would like to see more em	ployment centers locate	d near my home.						
Strongly agree	11.6%	13.3%	16.9%	9.6%	10.8%	11.4%		
Agree	23.4%	28.9%	28.9%	32.9%	24.1%	23.0%		
Neutral	43.3%	35.6%	37.3%	30.1%	43.4%	42.7%		
Disagree	16.5%	8.9%	13.3%	23.3%	18.1%	16.8%		
Strongly disagree	5.2%	13.3%	3.6%	4.1%	3.6%	6.1%		

Q16. Development Now and In the Future: Several statements about the future of Lawrence and the Unincorporated Area of Douglas County are listed below. Using a scale from "1" to "5", where "1" means "Strongly AGREE" and "5" means "Strongly DISAGREE", please indicate your level of agreement with the following: (Without "Don't Know")

N=1046		Q30. Where do you work?						
	City of Lawrence	Douglas County outside of the City of Lawrence	KC Metro area	Topeka Metro area	Other			
Q16e. I would like to see a modest increase in height of development if it means less expansion of the city out into the County.								
Strongly agree	16.8%	13.3%	13.4%	16.4%	19.8%	15.8%		
Agree	39.6%	31.1%	37.8%	34.2%	33.3%	36.9%		
Neutral	29.5%	33.3%	30.5%	32.9%	34.6%	30.6%		
Disagree	11.0%	15.6%	18.3%	13.7%	7.4%	12.5%		
Strongly disagree	3.2%	6.7%	0.0%	2.7%	4.9%	4.1%		
Q16f. I would like to see Downtow	n accommodate more	development.						
Strongly agree	16.6%	11.1%	12.0%	8.2%	12.0%	14.0%		
Agree	32.8%	31.1%	43.4%	38.4%	33.7%	33.4%		
Neutral	30.6%	26.7%	25.3%	30.1%	38.6%	32.2%		
Disagree	15.1%	24.4%	14.5%	17.8%	9.6%	15.2%		
Strongly disagree	5.0%	6.7%	4.8%	5.5%	6.0%	5.2%		

Q16. Development Now and In the Future: Several statements about the future of Lawrence and the Unincorporated Area of Douglas County are listed below. Using a scale from "1" to "5", where "1" means "Strongly AGREE" and "5" means "Strongly DISAGREE", please indicate your level of agreement with the following: (Without "Don't Know")

N=1046	Q30. Where do you work?						
		Douglas County outside of the City				_	
	City of Lawrence	of Lawrence	KC Metro area	Topeka Metro area	Other		
Q16g. I would like to see development that includes a better mix of uses in order to live, work, and play in close proximity.							
Strongly agree	32.9%	26.7%	28.9%	23.3%	26.2%	29.3%	
Agree	41.5%	35.6%	45.8%	49.3%	45.2%	42.8%	
Neutral	20.9%	33.3%	20.5%	21.9%	25.0%	22.8%	
Disagree	3.0%	2.2%	3.6%	2.7%	2.4%	3.2%	
Strongly disagree	1.7%	2.2%	1.2%	2.7%	1.2%	2.0%	

Q17. From the following list, please check ALL the reasons that make it difficult for you to participate in public discussions about the future of Lawrence and the Unincorporated Area of Douglas County. (Check all that apply)

N=1046		Q30	. Where do you wor	·k?		Total
		Douglas County outside of the City				
	City of Lawrence	of Lawrence	KC Metro area	Topeka Metro area	Other	
Q17a. The reasons that make it dif	ficult for you to particing	pate in public discussi	ons about the future	of Lawrence and the U	Unincorporated Area	of Douglas County.
Not enough time	54.1%	60.9%	46.0%	52.7%	43.0%	44.6%
Difficult to travel to meetings	4.8%	13.0%	8.0%	9.5%	8.1%	8.5%
Not sure how to get involved	34.5%	28.3%	40.2%	37.8%	37.2%	35.6%
Don't believe I can make a difference	34.7%	45.7%	25.3%	31.1%	31.4%	35.8%
Don't have enough information	38.3%	34.8%	43.7%	39.2%	44.2%	40.7%
Other	10.5%	10.9%	11.5%	10.8%	12.8%	12.1%
None Chosen	4.6%	6.5%	6.9%	1.4%	3.5%	4.5%

Q18. How knowledgeable do you feel you are with the Comprehensive Plan, Horizon 2020?

N=1046		Total						
		Douglas County utside of the City of Lawrence	KC Metro area	Topeka Metro area	Other			
Q18. How knowledgeable do you feel you are with the Comprehensive Plan, Horizon 2020?								
Very knowledgeable	2.9%	4.3%	3.4%	0.0%	1.2%	2.3%		
Somewhat knowledgeable	23.4%	13.0%	16.1%	14.9%	12.8%	20.8%		
Not sure	11.6%	13.0%	11.5%	10.8%	12.8%	12.8%		
Not knowledgeable	60.2%	67.4%	64.4%	73.0%	70.9%	62.0%		
Don't Know	1.9%	2.2%	4.6%	1.4%	2.3%	2.1%		

Q19. How long have you lived in Lawrence/Douglas County?

N=1046		Q30. Where do you work?						
	City of Lawrence	Douglas County outside of the City of Lawrence	KC Metro area	Topeka Metro area	Other			
Q19. How long have you lived in Lawrence/Douglas County?								
0 - 2 years	6.3%	0.0%	6.1%	8.2%	9.5%	6.9%		
3 - 5 years	6.1%	8.9%	2.4%	12.3%	11.9%	6.7%		
6 - 10 years	9.9%	11.1%	14.6%	16.4%	14.3%	10.7%		
11 - 20 years	28.5%	20.0%	34.1%	31.5%	22.6%	24.6%		
21 years or more	49.0%	60.0%	42.7%	31.5%	41.7%	51.1%		

Q21. What is your age?

N=1046	Q30. Where do you work?						
	City of Lawrence	Douglas County outside of the City of Lawrence	KC Metro area	Topeka Metro area	Other		
Q21. What is your age?							
Under 35 years	19.6%	11.1%	14.6%	27.8%	15.3%	16.3%	
35 - 44 years	22.2%	20.0%	28.0%	25.0%	24.7%	18.1%	
45 - 54 years	29.4%	31.1%	34.1%	26.4%	27.1%	24.6%	
55 - 64 years	19.4%	24.4%	17.1%	13.9%	17.6%	19.8%	
65 - 74 years	8.1%	13.3%	6.1%	2.8%	14.1%	13.7%	
75+ years	1.3%	0.0%	0.0%	4.2%	1.2%	7.5%	

Q22. Do you own or rent your home?

N=1046		Q30. Where do you work?					
		Douglas County outside of the City					
	City of Lawrence	of Lawrence	KC Metro area	Topeka Metro area	Other		
Q22. Do you own or rent your hom	ne?						
Own	79.7%	95.6%	89.2%	82.2%	80.0%	83.0%	
Rent	20.3%	4.4%	10.8%	17.8%	20.0%	17.0%	

Q23. Which of the following best describes your home?

N=1046		Q30. Where do you work?					
		Douglas County outside of the City					
	City of Lawrence	of Lawrence	KC Metro area	Topeka Metro area	Other		
Q23. Which of the following best d	escribes your home?						
Single family	81.4%	97.8%	89.2%	82.2%	85.9%	83.0%	
Duplex/triplex	9.4%	0.0%	7.2%	12.3%	5.9%	8.3%	
Apartment/condo	8.8%	2.2%	3.6%	5.5%	8.2%	7.7%	
Mobile home	0.4%	0.0%	0.0%	0.0%	0.0%	1.1%	

Q25. Would you say your total annual household income is:

N=1046		Q30. Where do you work?						
	City of Lawrence	Douglas County outside of the City of Lawrence	KC Metro area	Topeka Metro area	Other			
Q25. Would you say your total annual household income is:								
Under 25,000	8.1%	2.3%	2.6%	1.4%	3.6%	8.7%		
\$25,000 - \$49,999	18.0%	4.5%	7.7%	8.6%	26.5%	17.8%		
\$50,000 - \$74,999	20.0%	38.6%	11.5%	12.9%	16.9%	18.6%		
\$75,000 - \$99,999	19.4%	20.5%	25.6%	14.3%	19.3%	20.0%		
\$100,000 - \$149,999	20.3%	25.0%	33.3%	44.3%	15.7%	21.4%		
\$150,000 or more	14.2%	9.1%	19.2%	18.6%	18.1%	13.5%		

Q26. Your gender:

N=1046		Total				
		Douglas County				
		outside of the City	WCM.	T 1 M .	0.1	
	City of Lawrence	of Lawrence	KC Metro area	Topeka Metro area	Other	
Q26. Your gender:						
Male	44.8%	51.1%	63.0%	43.8%	53.6%	48.4%
Female	55.2%	48.9%	37.0%	56.2%	46.4%	51.6%

Q27. Are you or other members of your household of Hispanic, Latino, or Spanish ancestry?

N=1046		Q30. Where do you work?						
		Douglas County outside of the City			_			
	City of Lawrence	of Lawrence	KC Metro area	Topeka Metro area	Other			
Q27. Are you or other members	of your household of His	panic, Latino, or Spar	nish ancestry?					
Yes	4.5%	2.2%	2.5%	2.8%	10.6%	4.4%		
No	95.5%	97.8%	97.5%	97.2%	89.4%	95.6%		

Q28. Which of the following best describes your race? (Without "Not Provided)

N=1046		Q30. Where do you work?						
	City of Lawrence	Douglas County outside of the City of Lawrence	KC Metro area	Topeka Metro area	Other			
Q28. Which of the following best of				•				
African American (Non- Hispanic)	1.3%	0.0%	0.0%	1.4%	1.2%	1.2%		
White (Non-Hispanic)	90.7%	95.7%	92.0%	93.2%	87.2%	90.4%		
Native American	3.2%	2.2%	1.1%	0.0%	0.0%	2.4%		
Asian/Pacific Islander	2.1%	0.0%	3.4%	1.4%	1.2%	1.9%		
Other	2.3%	2.2%	2.3%	1.4%	7.0%	3.0%		

Q29. What is your current employment status?

N=1046		Q30. Where do you work?									
	Douglas County outside of the City City of Lawrence of Lawrence KC Metro area Topeka Metro area Other										
Q29. What is your current employm	nent status?										
Full time employment	81.9%	80.4%	91.9%	89.2%	83.5%	62.2%					
Part time employment	16.2%	15.2%	7.0%	9.5%	12.9%	10.8%					
Full-time student	0.0%	0.0%	0.0%	0.0%	0.0%	1.3%					
Full-time homemaker	0.0%	2.2%	0.0%	0.0%	0.0%	2.9%					
Unemployed	0.0%	0.0%	1.2%	0.0%	0.0%	2.8%					
Retired	1.9%	2.2%	0.0%	1.4%	3.5%	20.0%					

Q30. Where do you work?

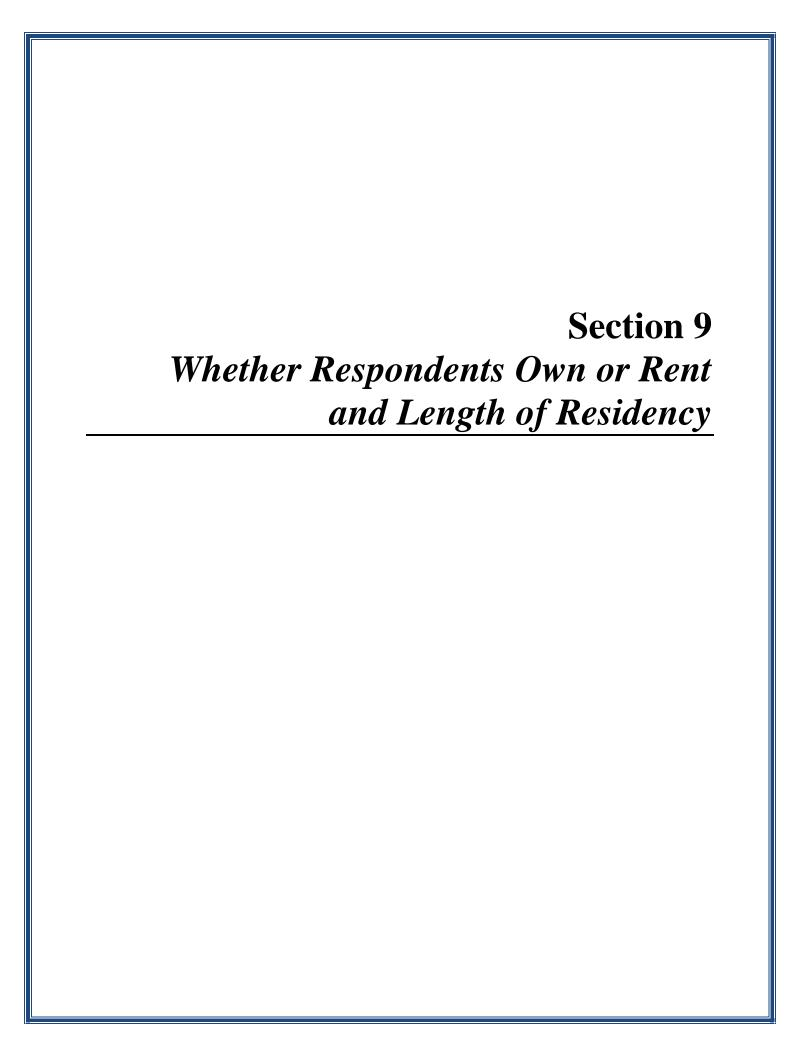
N=756	Q30. Where do you work?									
	City of Lawrence	Douglas County outside of the City of Lawrence	KC Metro area	Topeka Metro area	Other					
Q30. Where do you work?										
City of Lawrence	100.0%	0.0%	0.0%	0.0%	0.0%	61.6%				
Douglas County outside of the City of Lawrence	2.8%	100.0%	0.0%	0.0%	0.0%	7.5%				
KC Metro area	2.2%	2.3%	100.0%	0.0%	0.0%	12.7%				
Topeka Metro area	1.7%	2.3%	5.9%	100.0%	0.0%	11.5%				
Other	1.7%	4.5%	2.4%	0.0%	100.0%	12.4%				

Q31. Which of the following best fits the type of work you do?

N=756		Total				
	City of Lawrence	Douglas County outside of the City of Lawrence	KC Metro area	Topeka Metro area	Other	
Q31. Which of the following best f	fits the type of work yo	ou do?				
Agriculture	1.3%	15.9%	0.0%	1.4%	2.4%	2.2%
Administrative or Support	6.5%	11.4%	2.4%	1.4%	8.5%	6.0%
Construction	3.0%	2.3%	2.4%	0.0%	3.7%	2.6%
Manufacturing	3.4%	9.1%	8.2%	5.5%	2.4%	4.4%
Wholesale Trade	0.0%	0.0%	1.2%	0.0%	1.2%	0.3%
Food, Hospitality, Entertainment	4.9%	2.3%	0.0%	0.0%	1.2%	3.4%
Retail	6.2%	9.1%	2.4%	2.7%	3.7%	5.3%
Health Services	14.0%	0.0%	20.0%	21.9%	8.5%	13.9%
Transportation and Warehousing	1.1%	2.3%	2.4%	0.0%	2.4%	1.5%
Finance, Insurance, or Real Estate	6.5%	2.3%	9.4%	4.1%	3.7%	6.0%
Professional Services	9.7%	2.3%	12.9%	15.1%	11.0%	10.3%
Scientific or Technical Services	5.6%	6.8%	14.1%	6.8%	9.8%	7.1%

Q31. Which of the following best fits the type of work you do?

N=756		Q30. Where do you work?									
	City of Lawrence	Douglas County outside of the City of Lawrence	KC Metro area	Topeka Metro area	Other						
Q31. Which of the following best fits the type of work you do? (Cont.)											
Educational Services (Preschool-12th grade)	9.0%	29.5%	8.2%	2.7%	8.5%	9.4%					
Educational Services (University/College)	19.8%	2.3%	1.2%	4.1%	13.4%	14.4%					
Government	3.7%	4.5%	5.9%	21.9%	2.4%	5.7%					
Armed Services	0.0%	0.0%	0.0%	2.7%	1.2%	0.4%					
Other	10.5%	4.5%	14.1%	13.7%	23.2%	12.3%					



Do you live in the City of Lawrence or the Unincorporated Area of Douglas County?

N=1046	Q19. H	ow long have y	ou lived in Lawr	Q22. Do you own or rent your home?		Total		
	0 - 2 years	3 - 5 years	6 - 10 years	11 - 20 years	21 years or more	Own	Rent	
Do you live in the City of Lawrence	e or the Unincorpo	orated Area of I	Douglas County	?				
City of Lawrence	91.5%	82.6%	76.6%	83.9%	68.9%	71.8%	96.6%	75.7%
Unincorporated Area of Douglas County (Rural- Outside City Limits)	8.5%	17.4%	23.4%	16.1%	31.1%	28.2%	3.4%	24.3%

Q1. For each of the following issues in the City of Lawrence and the Unincorporated Area of Douglas County, please rate whether you feel the issue is very important, somewhat important, not sure or not important by circling the number to the right of each issue:(Without ''Don't Know'')

N=1046	Q19. H	ow long have yo	ou lived in Lawro	inty?	Q22. Do you own home	Total		
	0 - 2 years	3 - 5 years	6 - 10 years	11 - 20 years	21 years or more	Own	Rent	
Q1a. Maintaining rural character								
Very important	22.9%	25.0%	30.6%	22.5%	36.2%	31.1%	27.2%	30.6%
Somewhat important	37.1%	51.5%	35.2%	45.5%	37.2%	40.1%	39.1%	40.2%
Not sure	24.3%	13.2%	13.0%	21.7%	16.0%	17.2%	18.9%	17.2%
Not important	15.7%	10.3%	21.3%	10.2%	10.6%	11.5%	14.8%	12.0%
Q1b. Preserving historic buildings								
Very important	54.9%	49.3%	52.3%	53.2%	52.3%	50.8%	61.6%	52.5%
Somewhat important	36.6%	42.0%	40.4%	39.1%	37.8%	40.0%	30.8%	38.5%
Not sure	7.0%	4.3%	3.7%	4.8%	5.1%	4.8%	5.8%	5.0%
Not important	1.4%	4.3%	3.7%	2.8%	4.8%	4.4%	1.7%	4.0%

Q1. For each of the following issues in the City of Lawrence and the Unincorporated Area of Douglas County, please rate whether you feel the issue is very important, somewhat important, not sure or not important by circling the number to the right of each issue:(Without ''Don't Know'')

N=1046	Q19. H	ow long have yo	ou lived in Lawro	Q22. Do you own home	Total			
	0 - 2 years	3 - 5 years	6 - 10 years	11 - 20 years	21 years or more	Own	Rent	
Q1c. Revitalization of older city-cer	nter neighborhood	<u>ls</u>			_			_
Very important	42.3%	37.7%	38.5%	42.8%	41.0%	40.1%	46.5%	41.0%
Somewhat important	42.3%	42.0%	47.7%	38.8%	42.4%	42.9%	37.8%	42.0%
Not sure	9.9%	17.4%	5.5%	12.0%	13.0%	12.1%	11.0%	12.0%
Not important	5.6%	2.9%	8.3%	6.4%	3.6%	5.0%	4.7%	5.0%
Q1d. Development of the Clinton La	ake Area							
Very important	31.0%	27.5%	14.8%	18.9%	12.8%	15.2%	26.5%	17.0%
Somewhat important	31.0%	27.5%	38.0%	34.5%	34.7%	33.9%	35.9%	34.2%
Not sure	21.1%	26.1%	18.5%	18.9%	23.0%	22.0%	18.8%	21.5%
Not important	16.9%	18.8%	28.7%	27.7%	29.5%	28.9%	18.8%	27.3%

Q1. For each of the following issues in the City of Lawrence and the Unincorporated Area of Douglas County, please rate whether you feel the issue is very important, somewhat important, not sure or not important by circling the number to the right of each issue:(Without ''Don't Know'')

N=1046	Q19. H	ow long have yo	ou lived in Lawro	Q22. Do you own home	Total			
	0 - 2 years	3 - 5 years	6 - 10 years	11 - 20 years	21 years or more	Own	Rent	
Q1e. Quality housing for all incom	e groups							
Very important	60.6%	56.5%	52.3%	51.6%	54.3%	50.2%	73.3%	54.0%
Somewhat important	25.4%	27.5%	32.1%	32.8%	30.1%	33.1%	18.0%	30.2%
Not sure	8.5%	10.1%	5.5%	8.8%	9.1%	9.0%	6.4%	8.9%
Not important	5.6%	5.8%	10.1%	6.8%	6.5%	7.8%	2.3%	6.9%
Q1f. Walking and biking trails								
Very important	66.2%	63.8%	46.8%	54.0%	36.7%	43.1%	60.5%	45.8%
Somewhat important	22.5%	26.1%	39.4%	36.4%	42.8%	40.1%	29.7%	38.4%
Not sure	5.6%	5.8%	4.6%	5.6%	9.4%	8.0%	4.1%	7.4%
Not important	5.6%	4.3%	9.2%	4.0%	11.1%	8.8%	5.8%	8.4%

Q1. For each of the following issues in the City of Lawrence and the Unincorporated Area of Douglas County, please rate whether you feel the issue is very important, somewhat important, not sure or not important by circling the number to the right of each issue:(Without ''Don't Know'')

N=1046	Q19. H	ow long have yo	ou lived in Lawre	Q22. Do you own home	Total			
	0 - 2 years	3 - 5 years	6 - 10 years	11 - 20 years	21 years or more	Own	Rent	
Q1g. Maintaining community identi	ty.							
Very important	59.2%	60.9%	38.5%	51.4%	43.8%	46.1%	54.1%	47.2%
Somewhat important	29.6%	24.6%	39.4%	33.1%	34.6%	35.1%	27.9%	33.7%
Not sure	7.0%	10.1%	17.4%	11.2%	18.0%	14.4%	15.7%	15.0%
Not important	4.2%	4.3%	4.6%	4.4%	3.6%	4.4%	2.3%	4.1%
Q1h. Downtown stability								
Very important	63.4%	71.0%	56.0%	65.7%	58.2%	61.5%	58.1%	60.8%
Somewhat important	28.2%	21.7%	34.9%	23.5%	28.4%	26.6%	32.0%	27.6%
Not sure	7.0%	2.9%	2.8%	5.6%	7.8%	5.9%	8.7%	6.3%
Not important	1.4%	4.3%	6.4%	5.2%	5.5%	6.0%	1.2%	5.3%

Q1. For each of the following issues in the City of Lawrence and the Unincorporated Area of Douglas County, please rate whether you feel the issue is very important, somewhat important, not sure or not important by circling the number to the right of each issue:(Without ''Don't Know'')

N=1046	Q19. H	ow long have yo	ou lived in Lawro	Q22. Do you own home	Total			
	0 - 2 years	3 - 5 years	6 - 10 years	11 - 20 years	21 years or more	Own	Rent	
Q1i. Transportation alternatives to	the car							
Very important	42.3%	49.3%	37.6%	38.2%	38.7%	36.6%	52.9%	39.4%
Somewhat important	32.4%	36.2%	39.4%	34.3%	32.8%	35.1%	29.7%	33.9%
Not sure	15.5%	8.7%	7.3%	11.6%	13.7%	12.9%	9.3%	12.2%
Not important	9.9%	5.8%	15.6%	15.9%	14.9%	15.4%	8.1%	14.5%
Q1j. Availability of arts and cultura	l opportunities							
Very important	39.4%	40.6%	35.8%	41.0%	37.3%	37.4%	44.4%	38.6%
Somewhat important	42.3%	39.1%	40.4%	41.8%	41.7%	41.7%	40.4%	41.3%
Not sure	14.1%	10.1%	11.0%	8.8%	11.9%	11.0%	10.5%	11.0%
Not important	4.2%	10.1%	12.8%	8.4%	9.2%	9.9%	4.7%	9.2%

Q1. For each of the following issues in the City of Lawrence and the Unincorporated Area of Douglas County, please rate whether you feel the issue is very important, somewhat important, not sure or not important by circling the number to the right of each issue:(Without ''Don't Know'')

N=1046	Q19. H	ow long have yo	ou lived in Lawro	Q22. Do you own home	Total			
	0 - 2 years	3 - 5 years	6 - 10 years	11 - 20 years	21 years or more	Own	Rent	
Q1k. Appearance of multi-family re	esidential develop	ments						
Very important	26.8%	24.6%	25.9%	23.6%	25.7%	25.6%	22.7%	25.3%
Somewhat important	31.0%	42.0%	38.9%	37.2%	44.2%	42.1%	36.6%	40.8%
Not sure	35.2%	15.9%	21.3%	24.0%	18.5%	19.4%	28.5%	21.2%
Not important	7.0%	17.4%	13.9%	15.2%	11.6%	12.9%	12.2%	12.7%
Q11. Incorporating natural areas into	o development pro	ojects						
Very important	42.3%	50.7%	40.4%	42.8%	42.0%	43.3%	39.0%	42.5%
Somewhat important	28.2%	30.4%	38.5%	36.8%	30.2%	33.5%	29.1%	32.6%
Not sure	15.5%	13.0%	11.9%	9.2%	16.8%	13.7%	15.7%	14.1%
Not important	14.1%	5.8%	9.2%	11.2%	11.1%	9.6%	16.3%	10.8%

Q1. For each of the following issues in the City of Lawrence and the Unincorporated Area of Douglas County, please rate whether you feel the issue is very important, somewhat important, not sure or not important by circling the number to the right of each issue:(Without ''Don't Know'')

N=1046	Q19. How long have you lived in Lawrence/Douglas County?					Q22. Do you own home	Total	
	0 - 2 years	3 - 5 years	6 - 10 years	11 - 20 years	21 years or more	Own	Rent	
Q1m. Creating employment opportu	<u>ınities</u>							
Very important	70.4%	71.0%	68.8%	73.9%	75.3%	74.4%	70.9%	73.6%
Somewhat important	23.9%	26.1%	22.9%	20.5%	20.2%	20.7%	22.7%	21.1%
Not sure	4.2%	1.4%	4.6%	3.2%	3.0%	3.0%	4.7%	3.2%
Not important	1.4%	1.4%	3.7%	2.4%	1.5%	2.0%	1.7%	2.1%
Q1n. Parks, recreation, open space								
Very important	69.0%	56.5%	52.3%	66.1%	54.0%	57.3%	62.8%	58.0%
Somewhat important	26.8%	37.7%	44.0%	30.3%	37.3%	36.4%	30.8%	35.5%
Not sure	2.8%	2.9%	1.8%	2.8%	6.5%	4.4%	5.2%	4.6%
Not important	1.4%	2.9%	1.8%	0.8%	2.1%	1.9%	1.2%	1.9%

Q1. For each of the following issues in the City of Lawrence and the Unincorporated Area of Douglas County, please rate whether you feel the issue is very important, somewhat important, not sure or not important by circling the number to the right of each issue:(Without ''Don't Know'')

N=1046	Q19. H	ow long have yo	ou lived in Lawro	ence/Douglas Cou	ınty?	Q22. Do you own home	-	Total
	0 - 2 years	3 - 5 years	6 - 10 years	11 - 20 years	21 years or more	Own	Rent	
Q1o. Protecting high value farmland	<u>1</u>							
Very important	33.8%	42.0%	40.4%	40.2%	50.5%	45.8%	40.9%	45.0%
Somewhat important	35.2%	29.0%	25.7%	32.5%	29.6%	29.8%	32.7%	30.3%
Not sure	21.1%	24.6%	21.1%	21.3%	12.7%	16.7%	19.3%	17.1%
Not important	9.9%	4.3%	12.8%	6.0%	7.2%	7.7%	7.0%	7.6%
Q1p. Appearance of commercial are	eas_							
Very important	28.2%	24.6%	28.7%	27.3%	34.2%	32.8%	22.1%	31.1%
Somewhat important	53.5%	59.4%	51.9%	54.2%	48.6%	51.2%	51.7%	51.1%
Not sure	14.1%	8.7%	13.9%	14.1%	12.3%	11.2%	20.3%	12.7%
Not important	4.2%	7.2%	5.6%	4.4%	4.9%	4.7%	5.8%	5.1%

Q1. For each of the following issues in the City of Lawrence and the Unincorporated Area of Douglas County, please rate whether you feel the issue is very important, somewhat important, not sure or not important by circling the number to the right of each issue:(Without ''Don't Know'')

N=1046	Q19. H	ow long have yo	ou lived in Lawro	ence/Douglas Cou	inty?	Q22. Do you own home	Total	
	0 - 2 years	3 - 5 years	6 - 10 years	11 - 20 years	21 years or more	Own	Rent	
Q1q. Managing future growth								
Very important	64.8%	58.0%	54.1%	61.0%	57.4%	58.8%	57.6%	58.5%
Somewhat important	26.8%	40.6%	34.9%	30.3%	31.7%	31.7%	33.1%	31.9%
Not sure	7.0%	0.0%	9.2%	5.2%	7.8%	6.4%	8.1%	6.6%
Not important	1.4%	1.4%	1.8%	3.6%	3.0%	3.2%	1.2%	3.0%
Q1r. Activities and housing for the	Retirement Comn	<u>nunity</u>						
Very important	24.3%	24.6%	19.3%	26.6%	33.6%	28.1%	33.3%	29.2%
Somewhat important	41.4%	47.8%	50.5%	50.0%	46.9%	49.1%	41.5%	47.5%
Not sure	27.1%	18.8%	22.9%	14.5%	13.7%	15.6%	19.3%	16.1%
Not important	7.1%	8.7%	7.3%	8.9%	5.7%	7.2%	5.8%	7.3%

Q1. For each of the following issues in the City of Lawrence and the Unincorporated Area of Douglas County, please rate whether you feel the issue is very important, somewhat important, not sure or not important by circling the number to the right of each issue:(Without ''Don't Know'')

N=1046	Q19. Ho	ow long have yo	u lived in Lawre	ence/Douglas Co	ounty?	Q22. Do you own home		Total
	0 - 2 years	3 - 5 years	6 - 10 years	11 - 20 years	21 years or more	Own	Rent	
Q1s. Other								
Very important	66.7%	81.8%	78.6%	88.9%	88.0%	86.7%	80.6%	85.4%
Somewhat important	0.0%	9.1%	7.1%	8.3%	6.0%	7.5%	3.2%	7.0%
Not sure	22.2%	9.1%	7.1%	0.0%	2.4%	2.5%	9.7%	3.8%
Not important	11.1%	0.0%	7.1%	2.8%	3.6%	3.3%	6.5%	3.8%

N=1046	Q19. How long have you lived in Lawrence/Douglas County?					Q22. Do you own or rent your home?		Total
	0 - 2 years	3 - 5 years	6 - 10 years	11 - 20 years	21 years or more	Own	Rent	
Q2. Most Important								
Maintaining rural character	5.6%	1.4%	9.0%	4.3%	5.5%	6.0%	1.7%	5.3%
Preserving historic buildings	7.0%	2.9%	3.6%	3.1%	4.2%	4.0%	4.0%	3.9%
Revitalization of older city- center neighborhoods	7.0%	2.9%	2.7%	3.5%	3.0%	3.2%	4.0%	3.3%
Development of the Clinton Lake Area	4.2%	0.0%	1.8%	1.2%	0.9%	1.2%	1.7%	1.3%
Quality housing for all income groups	15.5%	14.5%	9.0%	12.6%	13.3%	10.3%	25.1%	13.0%
Walking and biking trails	2.8%	7.2%	5.4%	3.9%	1.7%	2.7%	4.6%	3.1%
Maintaining community identity	2.8%	11.6%	8.1%	5.9%	4.4%	5.2%	7.4%	5.4%
Downtown stability	12.7%	13.0%	8.1%	12.6%	8.5%	10.9%	6.3%	9.9%
Transportation alternatives to the car	8.5%	5.8%	5.4%	0.8%	1.7%	1.9%	6.3%	2.6%

N=1046	Q19. H	ow long have yo	ou lived in Lawre		Q22. Do you own		Total	
	0 - 2 years	3 - 5 years	6 - 10 years	11 - 20 years	21 years or more	Own	Rent	
Q2. Most Important (Cont.)								
Availability of arts and cultural opportunities	2.8%	1.4%	1.8%	0.8%	1.1%	1.5%	0.0%	1.2%
Appearance of multi-family residential developments	1.4%	0.0%	0.9%	0.0%	0.6%	0.5%	0.6%	0.5%
Incorporating natural areas into development projects	1.4%	2.9%	1.8%	1.6%	1.1%	1.2%	2.3%	1.5%
Creating employment opportunities	15.5%	21.7%	25.2%	24.0%	25.9%	26.3%	16.0%	24.3%
Parks, recreation, open space	5.6%	0.0%	1.8%	1.6%	1.5%	1.9%	1.1%	1.7%
Protecting high value farmland	0.0%	1.4%	1.8%	2.0%	5.5%	4.2%	0.6%	3.5%
Appearance of commercial areas	1.4%	1.4%	0.0%	0.8%	0.4%	0.5%	1.1%	0.6%
Managing future growth	2.8%	7.2%	6.3%	7.5%	7.2%	7.3%	5.7%	6.9%
Activities and housing for the Retirement Community	1.4%	0.0%	0.0%	0.4%	2.5%	1.5%	1.7%	1.5%
Other	1.4%	4.3%	5.4%	5.1%	4.9%	4.7%	4.6%	4.9%
None chosen	0.0%	0.0%	1.8%	8.3%	6.1%	5.2%	5.1%	5.4%

N=1046	Q19. How long have you lived in Lawrence/Douglas County?					Q22. Do you own or rent your home?		Total
	0 - 2 years	3 - 5 years	6 - 10 years	11 - 20 years	21 years or more	Own	Rent	
Q2. 3rd Important								
Maintaining rural character	0.0%	2.9%	3.6%	0.8%	2.5%	2.1%	1.7%	2.0%
Preserving historic buildings	4.2%	5.8%	7.2%	2.4%	3.2%	3.4%	5.1%	3.6%
Revitalization of older city- center neighborhoods	2.8%	2.9%	5.4%	5.9%	4.4%	4.3%	6.3%	4.6%
Development of the Clinton Lake Area	2.8%	5.8%	0.0%	1.6%	2.3%	2.5%	0.6%	2.1%
Quality housing for all income groups	7.0%	11.6%	7.2%	5.1%	4.9%	5.5%	8.0%	5.8%
Walking and biking trails	8.5%	13.0%	4.5%	7.1%	4.7%	5.3%	10.3%	6.2%
Maintaining community identity	8.5%	0.0%	0.9%	4.7%	3.6%	3.6%	4.6%	3.7%
Downtown stability	9.9%	5.8%	9.9%	10.6%	9.7%	10.1%	7.4%	9.6%
Transportation alternatives to the car	1.4%	5.8%	6.3%	5.5%	7.2%	6.0%	6.3%	6.2%

N=1046	Q19. H	low long have yo	ou lived in Lawre	ınty?	Q22. Do you own home		Total	
	0 - 2 years	3 - 5 years	6 - 10 years	11 - 20 years	21 years or more	Own	Rent	
Q2. 3rd Important (Cont.)								
Availability of arts and cultural opportunities	7.0%	4.3%	3.6%	3.5%	4.9%	4.7%	4.0%	4.6%
Appearance of multi-family residential developments	0.0%	1.4%	2.7%	0.8%	1.3%	1.4%	0.6%	1.2%
Incorporating natural areas into development projects	7.0%	4.3%	8.1%	5.1%	3.4%	4.5%	5.7%	4.6%
Creating employment opportunities	11.3%	8.7%	10.8%	10.2%	9.7%	10.1%	9.1%	9.8%
Parks, recreation, open space	16.9%	4.3%	6.3%	7.5%	6.8%	7.2%	8.6%	7.6%
Protecting high value farmland	1.4%	11.6%	7.2%	2.8%	6.8%	5.6%	6.9%	5.7%
Appearance of commercial areas	2.8%	2.9%	5.4%	3.1%	2.8%	3.6%	1.1%	3.2%
Managing future growth	5.6%	8.7%	5.4%	11.4%	9.1%	10.1%	4.0%	9.0%
Activities and housing for the Retirement Community	1.4%	0.0%	2.7%	1.6%	2.3%	2.2%	0.6%	2.0%
Other	0.0%	0.0%	0.9%	1.2%	0.8%	0.7%	1.1%	0.8%
None chosen	1.4%	0.0%	1.8%	9.1%	9.7%	7.0%	8.0%	7.6%

N=1046	Q19. H	ow long have yo	ou lived in Lawr	ence/Douglas Cou	ınty?	Q22. Do you own home		Total
	0 - 2 years	3 - 5 years	6 - 10 years	11 - 20 years	21 years or more	Own	Rent	
Q2. 4th Important								
Maintaining rural character	1.4%	1.4%	0.9%	2.0%	3.8%	2.9%	1.7%	2.9%
Preserving historic buildings	5.6%	1.4%	5.4%	3.1%	5.7%	4.6%	5.1%	4.7%
Revitalization of older city- center neighborhoods	4.2%	2.9%	6.3%	4.7%	4.9%	4.6%	6.3%	4.8%
Development of the Clinton Lake Area	5.6%	2.9%	2.7%	2.8%	1.9%	2.6%	2.9%	2.7%
Quality housing for all income groups	2.8%	4.3%	7.2%	6.3%	4.5%	5.3%	4.6%	5.2%
Walking and biking trails	12.7%	7.2%	3.6%	2.8%	4.5%	4.2%	7.4%	4.7%
Maintaining community identity	8.5%	1.4%	6.3%	4.3%	4.9%	5.2%	4.0%	4.9%
Downtown stability	2.8%	5.8%	2.7%	4.7%	7.0%	5.8%	5.1%	5.5%
Transportation alternatives to the car	4.2%	11.6%	2.7%	4.3%	4.0%	4.0%	6.3%	4.4%

N=1046	Q19. H	ow long have yo	ou lived in Lawre	inty?	Q22. Do you own		Total	
	0 - 2 years	3 - 5 years	6 - 10 years	11 - 20 years	21 years or more	Own	Rent	
Q2. 4th Important (Cont.)								
Availability of arts and cultural opportunities	11.3%	8.7%	9.0%	6.3%	4.5%	5.6%	9.1%	6.1%
Appearance of multi-family residential developments	2.8%	1.4%	4.5%	2.4%	2.7%	2.9%	1.7%	2.7%
Incorporating natural areas into development projects	5.6%	5.8%	6.3%	6.3%	3.4%	4.9%	3.4%	4.7%
Creating employment opportunities	5.6%	5.8%	7.2%	5.5%	8.7%	7.7%	5.1%	7.4%
Parks, recreation, open space	7.0%	8.7%	6.3%	9.8%	5.9%	7.4%	6.9%	7.3%
Protecting high value farmland	2.8%	7.2%	2.7%	5.1%	4.9%	4.8%	4.0%	4.7%
Appearance of commercial areas	2.8%	5.8%	1.8%	2.8%	2.3%	2.6%	2.9%	2.6%
Managing future growth	9.9%	11.6%	18.9%	11.0%	8.1%	10.8%	8.6%	10.3%
Activities and housing for the Retirement Community	0.0%	1.4%	0.9%	4.3%	5.1%	4.1%	2.9%	3.8%
Other	2.8%	4.3%	0.9%	0.8%	1.7%	1.5%	2.3%	1.6%
None chosen	1.4%	0.0%	3.6%	10.6%	11.4%	8.5%	9.7%	9.2%

N=1046	Q19. How long have you lived in Lawrence/Douglas County?					Q22. Do you own home		Total
	0 - 2 years	3 - 5 years	6 - 10 years	11 - 20 years	21 years or more	Own	Rent	
Q2. Most Important								
Maintaining rural character	9.9%	8.7%	16.2%	8.7%	16.7%	14.9%	7.4%	13.7%
Preserving historic buildings	23.9%	13.0%	18.9%	11.4%	16.7%	15.3%	18.9%	15.8%
Revitalization of older city- center neighborhoods	18.3%	11.6%	17.1%	18.1%	17.0%	16.5%	19.4%	16.9%
Development of the Clinton Lake Area	19.7%	11.6%	5.4%	9.1%	7.2%	8.9%	8.0%	8.9%
Quality housing for all income groups	33.8%	39.1%	33.3%	32.7%	33.7%	30.3%	51.4%	33.8%
Walking and biking trails	33.8%	36.2%	18.0%	20.5%	14.0%	16.7%	29.1%	18.8%
Maintaining community identity	23.9%	15.9%	20.7%	19.3%	16.9%	18.5%	18.3%	18.2%
Downtown stability	33.8%	43.5%	40.5%	38.6%	38.4%	40.0%	32.6%	38.5%
Transportation alternatives to the car	19.7%	30.4%	19.8%	17.3%	17.6%	17.5%	24.0%	18.6%

N=1046	Q19. H	Q19. How long have you lived in Lawrence/Douglas County?					or rent your	Total
	0 - 2 years	3 - 5 years	6 - 10 years	11 - 20 years	21 years or more	Own	Rent	
Q2. Most Important (Cont.)								
Availability of arts and cultural opportunities	22.5%	17.4%	17.1%	14.6%	14.0%	15.1%	16.6%	15.2%
Appearance of multi-family residential developments	4.2%	2.9%	11.7%	5.1%	6.3%	6.2%	5.7%	6.1%
Incorporating natural areas into development projects	14.1%	14.5%	21.6%	15.0%	9.7%	13.0%	11.4%	12.8%
Creating employment opportunities	47.9%	53.6%	56.8%	53.5%	57.4%	58.1%	44.0%	55.4%
Parks, recreation, open space	38.0%	24.6%	20.7%	26.0%	18.2%	21.7%	25.1%	22.3%
Protecting high value farmland	8.5%	26.1%	15.3%	11.8%	22.9%	19.5%	14.3%	18.4%
Appearance of commercial areas	8.5%	10.1%	9.0%	7.5%	6.8%	8.0%	5.7%	7.5%
Managing future growth	26.8%	27.5%	35.1%	37.0%	31.3%	34.5%	24.6%	32.5%
Activities and housing for the Retirement Community	5.6%	2.9%	5.4%	9.1%	12.7%	10.8%	6.3%	9.9%
Other	4.2%	10.1%	8.1%	8.7%	8.5%	8.2%	8.6%	8.4%
None chosen	0.0%	0.0%	1.8%	8.3%	6.1%	5.2%	5.1%	5.4%

Q3. Community Vision. Several statements about the future of Lawrence and the Unincorporated Area of Douglas County are listed below. Using a scale from "1" to "5", where "1" means "Strongly AGREE" and "5" means "Strongly DISAGREE", please indicate your level of agreement with the following:(Without "Don't Know")

N=1046	Q19. H	ow long have yo	ou lived in Lawro	ence/Douglas Cou	inty?	Q22. Do you own home		Total
_	0 - 2 years	3 - 5 years	6 - 10 years	11 - 20 years	21 years or more	Own	Rent	
Q3a. A stronger community identity								
Strongly agree	21.7%	17.6%	12.0%	17.5%	18.1%	17.2%	20.0%	17.5%
Agree	47.8%	47.1%	42.6%	42.3%	39.9%	41.4%	44.1%	42.1%
Neutral	26.1%	33.8%	38.9%	36.6%	35.8%	36.3%	31.2%	35.1%
Disagree	2.9%	1.5%	4.6%	3.3%	5.1%	4.1%	4.1%	4.1%
Strongly disagree	1.4%	0.0%	1.9%	0.4%	1.2%	1.0%	0.6%	1.2%
Q3b. More attractive City entrances								
Strongly agree	10.0%	14.5%	15.6%	11.6%	11.1%	12.6%	9.3%	11.8%
Agree	38.6%	27.5%	29.4%	30.0%	40.1%	35.7%	34.3%	35.6%
Neutral	38.6%	43.5%	38.5%	43.6%	38.0%	39.2%	43.0%	39.8%
Disagree	10.0%	14.5%	13.8%	12.8%	7.7%	9.6%	12.2%	10.1%
Strongly disagree	2.9%	0.0%	2.8%	2.0%	3.1%	2.9%	1.2%	2.7%

Q3. Community Vision. Several statements about the future of Lawrence and the Unincorporated Area of Douglas County are listed below. Using a scale from "1" to "5", where "1" means "Strongly AGREE" and "5" means "Strongly DISAGREE", please indicate your level of agreement with the following:(Without "Don't Know")

N=1046	Q19. How long have you lived in Lawrence/Douglas County?					Q22. Do you own or rent your home?		Total	
	0 - 2 years	3 - 5 years	6 - 10 years	11 - 20 years	21 years or more	Own	Rent		
Q3c. More parks and open space									
Strongly agree	28.2%	20.3%	20.4%	25.6%	22.7%	23.1%	25.6%	23.3%	
Agree	46.5%	44.9%	44.4%	50.8%	43.3%	44.8%	48.8%	45.7%	
Neutral	23.9%	30.4%	27.8%	19.9%	27.9%	26.4%	23.3%	25.6%	
Disagree	0.0%	4.3%	5.6%	3.7%	4.0%	4.2%	2.3%	3.8%	
Strongly disagree	1.4%	0.0%	1.9%	0.0%	2.1%	1.6%	0.0%	1.6%	
Q3d. More sidewalks, walking paths, and trails									
Strongly agree	46.5%	42.0%	37.3%	37.3%	30.3%	33.3%	41.5%	34.7%	
Agree	35.2%	37.7%	40.0%	40.2%	34.3%	36.7%	36.8%	36.8%	
Neutral	16.9%	15.9%	14.5%	17.7%	25.7%	22.2%	16.4%	21.0%	
Disagree	1.4%	4.3%	6.4%	3.6%	6.9%	5.7%	4.7%	5.4%	
Strongly disagree	0.0%	0.0%	1.8%	1.2%	2.9%	2.1%	0.6%	2.1%	

Q3. Community Vision. Several statements about the future of Lawrence and the Unincorporated Area of Douglas County are listed below. Using a scale from "1" to "5", where "1" means "Strongly AGREE" and "5" means "Strongly DISAGREE", please indicate your level of agreement with the following:(Without "Don't Know")

N=1046	Q19. How long have you lived in Lawrence/Douglas County?					Q22. Do you own or rent your home?		Total		
-	0 - 2 years	3 - 5 years	6 - 10 years	11 - 20 years	21 years or more	Own	Rent			
Q3e. More bicycle paths and routes										
Strongly agree	43.7%	39.1%	33.0%	34.5%	26.6%	29.1%	40.1%	31.1%		
Agree	33.8%	34.8%	30.3%	34.5%	27.0%	30.3%	30.2%	30.2%		
Neutral	18.3%	21.7%	26.6%	22.9%	31.0%	28.4%	21.5%	27.0%		
Disagree	2.8%	4.3%	6.4%	6.0%	10.8%	8.7%	5.8%	8.2%		
Strongly disagree	1.4%	0.0%	3.7%	2.0%	4.6%	3.4%	2.3%	3.5%		
Q3f. More restaurants, entertainment and cultural activities downtown										
Strongly agree	25.4%	21.7%	15.5%	18.5%	8.8%	13.2%	16.9%	13.9%		
Agree	38.0%	34.8%	30.9%	35.3%	27.8%	29.8%	37.8%	31.3%		
Neutral	31.0%	29.0%	37.3%	30.9%	41.7%	38.2%	32.0%	36.9%		
Disagree	4.2%	14.5%	13.6%	11.6%	16.5%	14.6%	11.6%	13.9%		
Strongly disagree	1.4%	0.0%	2.7%	3.6%	5.2%	4.3%	1.7%	4.1%		

Q3. Community Vision. Several statements about the future of Lawrence and the Unincorporated Area of Douglas County are listed below. Using a scale from "1" to "5", where "1" means "Strongly AGREE" and "5" means "Strongly DISAGREE", please indicate your level of agreement with the following: (Without "Don't Know")

N=1046	Q19. H	ow long have yo	ou lived in Lawro	ence/Douglas Cou	inty?	Q22. Do you own home		Total
	0 - 2 years	3 - 5 years	6 - 10 years	11 - 20 years	21 years or more	Own	Rent	
Q3g. More housing in and arc	ound downtown							
Strongly agree	5.6%	13.0%	8.2%	7.2%	9.2%	8.6%	8.7%	8.7%
Agree	26.8%	24.6%	19.1%	22.1%	23.9%	23.1%	25.0%	23.1%
Neutral	56.3%	47.8%	48.2%	47.4%	42.3%	45.0%	46.5%	45.4%
Disagree	9.9%	13.0%	22.7%	16.9%	18.4%	18.1%	15.1%	17.5%
Strongly disagree	1.4%	1.4%	1.8%	6.4%	6.1%	5.1%	4.7%	5.2%
Q3h. More affordable housing	g within the City							
Strongly agree	28.2%	42.0%	30.0%	33.5%	37.1%	30.0%	59.1%	35.2%
Agree	40.8%	24.6%	33.6%	35.9%	35.4%	36.9%	26.9%	34.8%
Neutral	23.9%	29.0%	24.5%	23.4%	21.9%	25.2%	12.9%	23.2%
Disagree	4.2%	4.3%	9.1%	5.2%	4.2%	5.8%	1.2%	5.0%
Strongly disagree	2.8%	0.0%	2.7%	2.0%	1.3%	2.0%	0.0%	1.8%

Q3. Community Vision. Several statements about the future of Lawrence and the Unincorporated Area of Douglas County are listed below. Using a scale from "1" to "5", where "1" means "Strongly AGREE" and "5" means "Strongly DISAGREE", please indicate your level of agreement with the following:(Without "Don't Know")

N=1046	Q19. How long have you lived in Lawrence/Douglas County?					Q22. Do you own home		Total
_	0 - 2 years	3 - 5 years	6 - 10 years	11 - 20 years	21 years or more	Own	Rent	
Q3i. More employment opportunitie	<u>s</u>							
Strongly agree	52.9%	52.2%	61.8%	62.8%	63.4%	61.5%	62.8%	61.5%
Agree	40.0%	39.1%	23.6%	28.8%	28.4%	29.9%	26.7%	29.4%
Neutral	5.7%	7.2%	11.8%	7.2%	6.9%	7.1%	9.3%	7.4%
Disagree	0.0%	1.4%	2.7%	0.8%	0.8%	1.1%	0.6%	1.0%
Strongly disagree	1.4%	0.0%	0.0%	0.4%	0.6%	0.5%	0.6%	0.7%
Q3j. Better protection of natural reso	<u>ources</u>							
Strongly agree	39.4%	43.5%	38.5%	37.9%	39.4%	38.6%	42.7%	39.3%
Agree	39.4%	34.8%	40.4%	39.9%	37.1%	38.0%	38.0%	38.2%
Neutral	15.5%	18.8%	17.4%	17.7%	19.2%	19.1%	14.6%	18.2%
Disagree	2.8%	2.9%	3.7%	2.4%	3.1%	2.7%	4.1%	2.9%
Strongly disagree	2.8%	0.0%	0.0%	2.0%	1.2%	1.4%	0.6%	1.5%

Q3. Community Vision. Several statements about the future of Lawrence and the Unincorporated Area of Douglas County are listed below. Using a scale from "1" to "5", where "1" means "Strongly AGREE" and "5" means "Strongly DISAGREE", please indicate your level of agreement with the following:(Without "Don't Know")

N=1046	Q19. H	ow long have yo	ou lived in Lawro	ence/Douglas Cou	inty?	Q22. Do you own home		Total
-	0 - 2 years	3 - 5 years	6 - 10 years	11 - 20 years	21 years or more	Own	Rent	
Q3k. Expanded public transportation	<u>1</u>							
Strongly agree	31.0%	36.2%	25.7%	21.9%	24.4%	22.8%	36.3%	25.2%
Agree	22.5%	31.9%	25.7%	32.0%	28.0%	27.3%	34.5%	28.7%
Neutral	32.4%	29.0%	27.5%	28.7%	32.4%	32.8%	21.1%	30.5%
Disagree	7.0%	2.9%	11.0%	9.7%	9.0%	9.4%	6.4%	8.9%
Strongly disagree	7.0%	0.0%	10.1%	7.7%	6.1%	7.6%	1.8%	6.7%
Q31. More recreational opportunities	s around Clinton	<u>Lake</u>						
Strongly agree	23.9%	29.0%	12.7%	15.2%	10.4%	12.6%	22.1%	14.1%
Agree	42.3%	23.2%	26.4%	29.2%	22.8%	24.9%	32.0%	26.5%
Neutral	25.4%	34.8%	38.2%	37.6%	43.2%	40.9%	32.0%	39.2%
Disagree	5.6%	5.8%	19.1%	14.0%	15.9%	15.6%	8.7%	14.2%
Strongly disagree	2.8%	7.2%	3.6%	4.0%	7.7%	6.0%	5.2%	6.0%

Q3. Community Vision. Several statements about the future of Lawrence and the Unincorporated Area of Douglas County are listed below. Using a scale from "1" to "5", where "1" means "Strongly AGREE" and "5" means "Strongly DISAGREE", please indicate your level of agreement with the following: (Without "Don't Know")

N=1046	Q19. H	ow long have yo	ou lived in Lawro	ence/Douglas Cou	inty?	Q22. Do you own home		Total
-	0 - 2 years	3 - 5 years	6 - 10 years	11 - 20 years	21 years or more	Own	Rent	
Q3m. More activities for teenagers								
Strongly agree	15.5%	10.1%	17.3%	17.2%	23.7%	20.3%	18.6%	19.9%
Agree	33.8%	36.2%	31.8%	40.4%	39.6%	38.3%	38.4%	38.3%
Neutral	39.4%	49.3%	43.6%	37.2%	32.1%	35.8%	37.8%	36.3%
Disagree	5.6%	4.3%	6.4%	4.4%	2.7%	3.8%	4.1%	3.8%
Strongly disagree	5.6%	0.0%	0.9%	0.8%	1.9%	1.8%	1.2%	1.7%
Q3n. More activities for seniors								
Strongly agree	19.7%	7.4%	8.2%	10.0%	17.5%	14.5%	12.8%	14.2%
Agree	22.5%	41.2%	33.6%	35.6%	41.5%	36.9%	40.7%	37.7%
Neutral	50.7%	47.1%	54.5%	46.8%	35.9%	42.7%	41.9%	42.4%
Disagree	4.2%	2.9%	2.7%	6.4%	4.0%	4.5%	4.1%	4.4%
Strongly disagree	2.8%	1.5%	0.9%	1.2%	1.2%	1.4%	0.6%	1.4%

Q3. Community Vision. Several statements about the future of Lawrence and the Unincorporated Area of Douglas County are listed below. Using a scale from "1" to "5", where "1" means "Strongly AGREE" and "5" means "Strongly DISAGREE", please indicate your level of agreement with the following: (Without "Don't Know")

N=1046	Q19. How long have you lived in Lawrence/Douglas County?					Q22. Do you own home		Total
	0 - 2 years	3 - 5 years	6 - 10 years	11 - 20 years	21 years or more	Own	Rent	
Q3o. Improved access to local foods								
Strongly agree	36.6%	34.8%	23.6%	22.1%	20.9%	20.9%	36.6%	23.6%
Agree	32.4%	40.6%	34.5%	37.3%	38.8%	38.0%	34.9%	37.4%
Neutral	26.8%	21.7%	30.0%	34.1%	33.4%	33.5%	25.6%	32.0%
Disagree	0.0%	2.9%	8.2%	4.4%	5.0%	5.3%	1.7%	4.8%
Strongly disagree	4.2%	0.0%	3.6%	2.0%	1.9%	2.4%	1.2%	2.2%
Q3p. Better management of growth								
Strongly agree	25.4%	23.2%	31.8%	42.0%	38.7%	39.1%	25.6%	36.7%
Agree	38.0%	44.9%	39.1%	33.2%	32.9%	33.0%	43.6%	34.9%
Neutral	33.8%	29.0%	20.9%	20.0%	21.7%	21.4%	27.9%	22.5%
Disagree	1.4%	1.4%	7.3%	4.0%	4.8%	5.0%	1.7%	4.4%
Strongly disagree	1.4%	1.4%	0.9%	0.8%	1.9%	1.5%	1.2%	1.6%

Q3. Community Vision. Several statements about the future of Lawrence and the Unincorporated Area of Douglas County are listed below. Using a scale from "1" to "5", where "1" means "Strongly AGREE" and "5" means "Strongly DISAGREE", please indicate your level of agreement with the following: (Without "Don't Know")

N=1046	Q19. H	ow long have yo	ou lived in Lawro	ence/Douglas Cou	inty?	Q22. Do you own home		Total
	0 - 2 years	3 - 5 years	6 - 10 years	11 - 20 years	21 years or more	Own	Rent	
Q3q. Maintaining the rural charac	eter of the County							
Strongly agree	16.9%	17.4%	19.1%	15.2%	28.2%	22.8%	20.9%	22.5%
Agree	43.7%	44.9%	31.8%	37.2%	32.3%	35.4%	33.7%	35.2%
Neutral	25.4%	29.0%	34.5%	38.4%	30.0%	31.2%	36.6%	32.1%
Disagree	12.7%	8.7%	12.7%	7.6%	7.1%	8.5%	7.6%	8.2%
Strongly disagree	1.4%	0.0%	1.8%	1.6%	2.5%	2.1%	1.2%	2.0%
Q3r. New or expanded conference	e space							
Strongly agree	5.6%	4.3%	7.3%	3.6%	5.4%	4.8%	7.0%	5.2%
Agree	21.1%	20.3%	11.9%	18.1%	21.1%	20.7%	12.8%	19.4%
Neutral	45.1%	49.3%	47.7%	51.2%	48.6%	49.1%	48.3%	49.0%
Disagree	22.5%	20.3%	28.4%	20.6%	16.9%	18.5%	25.0%	19.4%
Strongly disagree	5.6%	5.8%	4.6%	6.5%	8.1%	6.9%	7.0%	7.0%

Q3. Community Vision. Several statements about the future of Lawrence and the Unincorporated Area of Douglas County are listed below. Using a scale from "1" to "5", where "1" means "Strongly AGREE" and "5" means "Strongly DISAGREE", please indicate your level of agreement with the following:(Without "Don't Know")

N=1046	Q19. How long have you lived in Lawrence/Douglas County?				ounty?	Q22. Do you own home		Total
	0 - 2 years	3 - 5 years	6 - 10 years	11 - 20 years	21 years or more	Own	Rent	
Q3s. Multi-use neighborhoods								
Strongly agree	10.0%	7.5%	5.5%	7.3%	7.9%	7.0%	10.7%	7.6%
Agree	24.3%	31.3%	32.7%	31.3%	29.3%	30.5%	28.6%	30.3%
Neutral	57.1%	52.2%	41.8%	44.3%	48.8%	47.5%	48.2%	47.4%
Disagree	4.3%	9.0%	18.2%	13.8%	9.8%	11.3%	11.3%	11.3%
Strongly disagree	4.3%	0.0%	1.8%	3.3%	4.1%	3.6%	1.2%	3.4%
Q3t. Riverfront development with a	mix of uses, pub	lic-access and a	<u>ctivities</u>					
Strongly agree	40.8%	30.4%	22.0%	16.5%	18.0%	19.4%	27.5%	20.7%
Agree	29.6%	42.0%	43.1%	45.2%	37.4%	40.9%	33.9%	39.7%
Neutral	25.4%	20.3%	26.6%	31.5%	34.7%	31.1%	32.2%	31.2%
Disagree	1.4%	5.8%	6.4%	4.8%	6.1%	5.7%	4.7%	5.4%
Strongly disagree	2.8%	1.4%	1.8%	2.0%	3.6%	3.0%	1.8%	2.9%

Q3. Community Vision. Several statements about the future of Lawrence and the Unincorporated Area of Douglas County are listed below. Using a scale from "1" to "5", where "1" means "Strongly AGREE" and "5" means "Strongly DISAGREE", please indicate your level of agreement with the following: (Without "Don't Know")

N=1046	Q19. H	ow long have yo	ou lived in Lawro	ence/Douglas Cou	inty?	Q22. Do you own home		Total
	0 - 2 years	3 - 5 years	6 - 10 years	11 - 20 years	21 years or more	Own	Rent	
Q3u. More arts and cultural opp	<u>ortunities</u>							
Strongly agree	20.0%	18.8%	18.2%	16.1%	14.8%	14.7%	23.8%	16.2%
Agree	48.6%	36.2%	28.2%	43.0%	35.7%	37.2%	39.0%	37.7%
Neutral	27.1%	30.4%	40.0%	32.5%	35.1%	34.9%	30.2%	33.9%
Disagree	2.9%	13.0%	7.3%	6.0%	10.0%	9.1%	5.2%	8.4%
Strongly disagree	1.4%	1.4%	6.4%	2.4%	4.4%	4.0%	1.7%	3.8%
Q3v. Development of the comm	unications network (<u>fiber)</u>						
Strongly agree	44.3%	49.3%	37.6%	38.3%	25.7%	32.0%	37.6%	32.9%
Agree	34.3%	24.6%	33.0%	32.3%	33.0%	33.1%	28.8%	32.2%
Neutral	18.6%	26.1%	23.9%	25.8%	33.6%	28.9%	30.0%	29.2%
Disagree	1.4%	0.0%	4.6%	3.2%	5.4%	4.5%	2.4%	4.1%
Strongly disagree	1.4%	0.0%	0.9%	0.4%	2.3%	1.5%	1.2%	1.6%

Q3. Community Vision. Several statements about the future of Lawrence and the Unincorporated Area of Douglas County are listed below. Using a scale from "1" to "5", where "1" means "Strongly AGREE" and "5" means "Strongly DISAGREE", please indicate your level of agreement with the following: (Without "Don't Know")

N=1046	Q19. H	ow long have yo	ou lived in Lawre	ence/Douglas Cou	inty?	Q22. Do you own or rent your home?		Total
	0 - 2 years	3 - 5 years	6 - 10 years	11 - 20 years	21 years or more	Own	Rent	
Q3w. Stronger retirement community	<u>/</u>							
Strongly agree	16.9%	10.1%	7.3%	9.7%	18.5%	14.7%	12.3%	14.5%
Agree	21.1%	31.9%	32.1%	33.1%	35.2%	33.5%	31.6%	33.2%
Neutral	49.3%	56.5%	54.1%	48.8%	40.6%	45.4%	47.4%	45.4%
Disagree	8.5%	1.4%	5.5%	6.0%	4.6%	4.6%	7.6%	5.3%
Strong disagree	4.2%	0.0%	0.9%	2.4%	1.2%	1.7%	1.2%	1.7%
Q3x. Other								
Strongly agree	75.0%	75.0%	80.0%	87.0%	64.8%	74.7%	69.6%	72.9%
Agree	0.0%	0.0%	0.0%	4.3%	13.0%	8.9%	4.3%	7.5%
Neutral	25.0%	25.0%	20.0%	8.7%	11.1%	11.4%	21.7%	13.1%
Disagree	0.0%	0.0%	0.0%	0.0%	1.9%	1.3%	0.0%	0.9%
Strongly disagree	0.0%	0.0%	0.0%	0.0%	9.3%	3.8%	4.3%	5.6%

N=1046	Q19. H	Q19. How long have you lived in Lawrence/Douglas County?					or rent your?	Total
	0 - 2 years	3 - 5 years	6 - 10 years	11 - 20 years	21 years or more	Own	Rent	
Q4. Best Represent								
A stronger community identity	2.8%	5.8%	3.6%	3.1%	3.4%	3.5%	3.4%	3.5%
More attractive City entrances	0.0%	0.0%	2.7%	1.2%	1.3%	1.4%	0.6%	1.2%
More parks and open space	4.2%	2.9%	2.7%	3.1%	2.3%	2.7%	2.9%	2.7%
More sidewalks, walking paths, and trails	4.2%	5.8%	6.3%	5.1%	3.2%	4.1%	4.6%	4.3%
More bicycle paths and routes	0.0%	4.3%	1.8%	1.2%	1.1%	1.1%	2.3%	1.3%
More restaurants, entertainment and cultural activities downtown	7.0%	4.3%	1.8%	3.9%	1.7%	2.7%	3.4%	2.8%
More housing in and around downtown	0.0%	0.0%	2.7%	1.6%	1.7%	1.8%	0.6%	1.5%
More affordable housing within the City	8.5%	11.6%	7.2%	9.4%	9.8%	8.0%	17.1%	9.6%
More employment opportunities	23.9%	23.2%	27.0%	31.5%	28.8%	30.4%	20.0%	28.2%

N=1046	Q19. H	Q19. How long have you lived in Lawrence/Douglas County?					or rent your?	Total
	0 - 2 years	3 - 5 years	6 - 10 years	11 - 20 years	21 years or more	Own	Rent	
Q4. Best Represent (Cont.)								
Better protection of natural resources	2.8%	5.8%	4.5%	3.1%	5.3%	4.6%	4.0%	4.6%
Expanded public transportation	2.8%	0.0%	1.8%	2.8%	1.5%	1.5%	3.4%	1.8%
More recreational opportunities around Clinton Lake	4.2%	1.4%	0.9%	1.2%	1.1%	1.6%	0.0%	1.3%
More activities for teenagers	1.4%	2.9%	0.9%	1.6%	2.7%	2.1%	2.3%	2.1%
More activities for seniors	1.4%	0.0%	0.0%	0.8%	0.2%	0.5%	0.0%	0.4%
Improved access to local foods	2.8%	1.4%	1.8%	0.4%	1.3%	0.9%	2.9%	1.2%
Better management of growth	2.8%	1.4%	3.6%	8.7%	9.8%	9.0%	2.9%	7.8%
Maintaining the rural character of the County	7.0%	1.4%	5.4%	1.6%	4.4%	4.0%	2.3%	3.8%
New or expanded conference space	0.0%	0.0%	0.0%	0.0%	0.2%	0.1%	0.0%	0.1%

N=1046	Q19. H	ow long have yo	ou lived in Lawre	ınty?	Q22. Do you own home	Total		
	0 - 2 years	3 - 5 years	6 - 10 years	11 - 20 years	21 years or more	Own	Rent	
Q4. Best Represent (Cont.)								
Multi-use neighborhoods	2.8%	1.4%	0.9%	0.0%	0.6%	0.7%	0.6%	0.8%
Riverfront development with a mix of uses, public-access and activities	4.2%	4.3%	0.9%	0.4%	1.1%	0.9%	3.4%	1.3%
More arts and cultural opportunities	2.8%	0.0%	1.8%	1.6%	0.9%	1.3%	1.1%	1.2%
Development of the communications network (fiber)	5.6%	13.0%	8.1%	5.5%	2.8%	4.7%	6.3%	4.9%
Stronger retirement community	2.8%	1.4%	0.0%	0.0%	2.3%	1.4%	1.7%	1.6%
Other	4.2%	2.9%	7.2%	4.7%	4.2%	4.1%	6.9%	4.6%
No response	1.4%	4.3%	6.3%	7.5%	8.1%	6.8%	7.4%	7.2%

N=1046	Q19. H	Q19. How long have you lived in Lawrence/Douglas County?					or rent your?	Total
	0 - 2 years	3 - 5 years	6 - 10 years	11 - 20 years	21 years or more	Own	Rent	
Q4, 2nd Best Represent								
A stronger community identity	0.0%	1.4%	1.8%	1.2%	2.7%	2.1%	1.1%	1.9%
More attractive City entrances	0.0%	1.4%	1.8%	1.2%	1.7%	1.6%	0.6%	1.4%
More parks and open space	7.0%	0.0%	1.8%	3.5%	3.0%	3.1%	2.9%	3.1%
More sidewalks, walking paths, and trails	9.9%	5.8%	5.4%	4.3%	5.3%	5.2%	6.9%	5.4%
More bicycle paths and routes	4.2%	11.6%	3.6%	6.3%	4.0%	4.8%	6.3%	5.0%
More restaurants, entertainment and cultural activities downtown	2.8%	1.4%	3.6%	4.3%	1.3%	2.5%	2.3%	2.5%
More housing in and around downtown	2.8%	2.9%	0.0%	2.4%	1.9%	2.0%	1.7%	1.9%
More affordable housing within the City	5.6%	8.7%	8.1%	9.1%	11.9%	9.5%	13.7%	10.0%
More employment opportunities	8.5%	8.7%	18.0%	12.2%	13.4%	13.0%	13.7%	13.2%

N=1046	Q19. H	Q19. How long have you lived in Lawrence/Douglas County?					or rent your?	Total
	0 - 2 years	3 - 5 years	6 - 10 years	11 - 20 years	21 years or more	Own	Rent	
Q4, 2nd Best Represent (Cont.)								
Better protection of natural resources	2.8%	10.1%	5.4%	6.3%	6.1%	6.6%	4.6%	6.3%
Expanded public transportation	9.9%	5.8%	2.7%	3.1%	4.4%	3.6%	6.9%	4.3%
More recreational opportunities around Clinton Lake	5.6%	5.8%	1.8%	5.1%	1.9%	2.8%	5.1%	3.2%
More activities for teenagers	2.8%	5.8%	6.3%	3.5%	4.0%	4.2%	3.4%	4.1%
More activities for seniors	1.4%	1.4%	0.0%	0.4%	3.0%	2.1%	0.0%	1.8%
Improved access to local foods	4.2%	5.8%	3.6%	2.4%	2.1%	2.3%	4.0%	2.7%
Better management of growth	2.8%	1.4%	11.7%	9.8%	8.1%	9.0%	4.0%	8.0%
Maintaining the rural character of the County	0.0%	4.3%	5.4%	2.8%	5.1%	4.7%	1.7%	4.1%
New or expanded conference space	1.4%	0.0%	1.8%	0.0%	1.3%	1.2%	0.0%	1.0%

N=1046	Q19. H	ow long have yo	ou lived in Lawro	ence/Douglas Co	ounty?	Q22. Do you own home	Total	
	0 - 2 years	3 - 5 years	6 - 10 years	11 - 20 years	21 years or more	Own	Rent	
Q4, 2nd Best Represent (Cont.)								
Multi-use neighborhoods	1.4%	1.4%	0.0%	0.4%	0.8%	0.7%	0.6%	0.7%
Riverfront development with a mix of uses, public-access and activities	11.3%	2.9%	5.4%	3.1%	2.7%	3.5%	4.6%	3.7%
More arts and cultural opportunities	0.0%	0.0%	0.0%	2.0%	1.3%	1.3%	0.6%	1.1%
Development of the communications network (fiber)	11.3%	7.2%	3.6%	4.7%	2.7%	4.0%	5.1%	4.1%
Stronger retirement community	1.4%	1.4%	0.9%	3.1%	1.3%	2.0%	0.6%	1.8%
Other	0.0%	0.0%	0.9%	0.4%	0.8%	0.5%	1.1%	0.6%
No response	2.8%	4.3%	6.3%	8.3%	9.3%	7.6%	8.6%	8.1%

N=1046	Q19. H	Q19. How long have you lived in Lawrence/Douglas County?					or rent your?	Total
	0 - 2 years	3 - 5 years	6 - 10 years	11 - 20 years	21 years or more	Own	Rent	
Q4. 3rd Best Represent								
A stronger community identity	2.8%	1.4%	0.9%	1.6%	1.7%	1.6%	1.7%	1.7%
More attractive City entrances	4.2%	2.9%	0.9%	2.8%	2.7%	2.8%	1.7%	2.6%
More parks and open space	2.8%	2.9%	6.3%	4.7%	1.3%	2.9%	2.9%	2.9%
More sidewalks, walking paths, and trails	11.3%	7.2%	7.2%	6.3%	5.5%	6.5%	6.3%	6.4%
More bicycle paths and routes	4.2%	5.8%	2.7%	3.9%	3.4%	3.5%	4.0%	3.6%
More restaurants, entertainment and cultural activities downtown	4.2%	5.8%	2.7%	3.1%	1.9%	2.1%	5.7%	2.7%
More housing in and around downtown	2.8%	4.3%	0.9%	0.8%	1.7%	1.4%	2.9%	1.7%
More affordable housing within the City	0.0%	1.4%	4.5%	5.1%	4.7%	4.5%	3.4%	4.3%
More employment opportunities	9.9%	10.1%	5.4%	5.5%	10.4%	9.0%	6.9%	8.6%

N=1046	Q19. How long have you lived in Lawrence/Douglas County?					Q22. Do you own home	•	Total
	0 - 2 years	3 - 5 years	6 - 10 years	11 - 20 years	21 years or more	Own	Rent	
Q4. 3rd Best Represent (Cont.)								
Better protection of natural resources	2.8%	5.8%	8.1%	5.5%	5.9%	6.1%	4.6%	5.7%
Expanded public transportation	1.4%	15.9%	4.5%	4.7%	3.2%	3.6%	8.0%	4.4%
More recreational opportunities around Clinton Lake	2.8%	1.4%	3.6%	2.0%	2.3%	2.2%	3.4%	2.7%
More activities for teenagers	7.0%	1.4%	4.5%	4.7%	4.5%	4.6%	4.6%	4.5%
More activities for seniors	0.0%	4.3%	2.7%	2.8%	3.0%	2.6%	4.0%	2.9%
Improved access to local foods	7.0%	2.9%	3.6%	1.6%	3.8%	2.9%	5.7%	3.3%
Better management of growth	5.6%	4.3%	9.9%	9.4%	7.8%	8.6%	4.6%	7.9%
Maintaining the rural character of the County	0.0%	1.4%	0.0%	1.2%	5.9%	3.9%	1.1%	3.3%
New or expanded conference space	1.4%	0.0%	0.9%	1.2%	1.3%	1.2%	1.1%	1.1%

N=1046	Q19. H	ow long have yo	ou lived in Lawro	ence/Douglas Co	ounty?	Q22. Do you own home	Total	
	0 - 2 years	3 - 5 years	6 - 10 years	11 - 20 years	21 years or more	Own	Rent	
Q4. 3rd Best Represent (Cont.)								
Multi-use neighborhoods	1.4%	1.4%	1.8%	3.5%	1.9%	2.2%	2.3%	2.2%
Riverfront development with a mix of uses, public-access and activities	9.9%	7.2%	4.5%	4.7%	3.6%	4.6%	5.1%	4.6%
More arts and cultural opportunities	4.2%	1.4%	3.6%	3.5%	2.5%	2.8%	3.4%	2.9%
Development of the communications network (fiber)	8.5%	4.3%	9.0%	7.9%	5.7%	6.8%	6.3%	6.6%
Stronger retirement community	0.0%	1.4%	1.8%	1.6%	3.0%	2.7%	0.0%	2.2%
Other	1.4%	0.0%	0.9%	0.8%	0.6%	0.7%	0.6%	0.7%
No response	4.2%	4.3%	9.0%	11.0%	11.7%	10.1%	9.7%	10.4%

N=1046	Q19. H	Q19. How long have you lived in Lawrence/Douglas County?					or rent your?	Total
	0 - 2 years	3 - 5 years	6 - 10 years	11 - 20 years	21 years or more	Own	Rent	
Q4. 4th Best Represent								
A stronger community identity	0.0%	0.0%	0.0%	2.0%	2.1%	1.8%	0.6%	1.5%
More attractive City entrances	2.8%	2.9%	6.3%	2.4%	2.3%	2.9%	2.3%	2.8%
More parks and open space	1.4%	1.4%	0.0%	5.1%	2.8%	2.8%	2.9%	2.9%
More sidewalks, walking paths, and trails	7.0%	8.7%	4.5%	6.3%	3.0%	4.3%	6.3%	4.7%
More bicycle paths and routes	9.9%	5.8%	4.5%	5.5%	3.2%	4.2%	5.7%	4.5%
More restaurants, entertainment and cultural activities downtown	4.2%	4.3%	4.5%	2.0%	1.7%	2.3%	2.9%	2.4%
More housing in and around downtown	5.6%	2.9%	0.0%	0.8%	0.9%	0.8%	3.4%	1.2%
More affordable housing within the City	5.6%	7.2%	4.5%	3.9%	6.8%	5.3%	8.6%	5.7%
More employment opportunities	5.6%	7.2%	4.5%	4.3%	4.2%	4.6%	4.6%	4.5%

N=1046	Q19. How long have you lived in Lawrence/Douglas County?					Q22. Do you own home	•	Total
	0 - 2 years	3 - 5 years	6 - 10 years	11 - 20 years	21 years or more	Own	Rent	
Q4. 4th Best Represent (Cont.)								
Better protection of natural resources	9.9%	4.3%	2.7%	5.1%	6.3%	5.8%	5.7%	5.7%
Expanded public transportation	2.8%	4.3%	3.6%	3.1%	3.8%	3.3%	5.1%	3.6%
More recreational opportunities around Clinton Lake	1.4%	5.8%	3.6%	2.8%	2.1%	2.2%	4.6%	2.6%
More activities for teenagers	2.8%	1.4%	2.7%	2.8%	5.7%	4.3%	3.4%	4.2%
More activities for seniors	1.4%	0.0%	2.7%	1.2%	2.5%	2.3%	0.0%	1.9%
Improved access to local foods	2.8%	8.7%	6.3%	3.5%	3.2%	4.2%	2.9%	4.0%
Better management of growth	2.8%	2.9%	4.5%	9.8%	6.1%	6.9%	4.0%	6.4%
Maintaining the rural character of the County	4.2%	0.0%	1.8%	3.5%	4.7%	3.9%	2.9%	3.7%
New or expanded conference space	1.4%	0.0%	2.7%	2.8%	1.7%	2.1%	1.1%	1.9%

N=1046	Q19. H	ow long have yo	ou lived in Lawro	unty?	Q22. Do you own or rent your home?		Total	
	0 - 2 years	3 - 5 years	6 - 10 years	11 - 20 years	21 years or more	Own	Rent	
Q4. 4th Best Represent (Cont.)								
Multi-use neighborhoods	0.0%	2.9%	0.9%	0.0%	2.1%	1.4%	1.1%	1.3%
Riverfront development with a mix of uses, public-access and activities	5.6%	8.7%	10.8%	4.3%	7.0%	7.0%	5.7%	6.8%
More arts and cultural opportunities	5.6%	0.0%	6.3%	2.8%	3.6%	3.5%	4.0%	3.5%
Development of the communications network (fiber)	5.6%	10.1%	8.1%	7.5%	3.0%	5.4%	5.1%	5.4%
Stronger retirement community	4.2%	1.4%	1.8%	1.6%	4.4%	3.3%	2.9%	3.2%
Other	1.4%	1.4%	0.0%	1.2%	0.9%	0.8%	1.7%	1.1%
No response	5.6%	7.2%	12.6%	15.7%	15.9%	14.3%	12.6%	14.4%

N=1046	Q19. H	ow long have yo	ou lived in Lawr	ence/Douglas Cou	unty?	Q22. Do you own home		Total
	0 - 2 years	3 - 5 years	6 - 10 years	11 - 20 years	21 years or more	Own	Rent	
Q4. Best Represent								
A stronger community identity	5.6%	8.7%	6.3%	7.9%	9.8%	9.0%	6.9%	8.7%
More attractive City entrances	7.0%	7.2%	11.7%	7.5%	8.0%	8.8%	5.1%	8.0%
More parks and open space	15.5%	7.2%	10.8%	16.5%	9.5%	11.5%	11.4%	11.5%
More sidewalks, walking paths, and trails	32.4%	27.5%	23.4%	22.0%	17.0%	20.1%	24.0%	20.7%
More bicycle paths and routes	18.3%	27.5%	12.6%	16.9%	11.7%	13.6%	18.3%	14.4%
More restaurants, entertainment and cultural activities downtown	18.3%	15.9%	12.6%	13.4%	6.6%	9.6%	14.3%	10.3%
More housing in and around downtown	11.3%	10.1%	3.6%	5.5%	6.3%	6.0%	8.6%	6.4%
More affordable housing within the City	19.7%	29.0%	24.3%	27.6%	33.3%	27.2%	42.9%	29.6%
More employment opportunities	47.9%	49.3%	55.0%	53.5%	56.8%	57.0%	45.1%	54.5%

N=1046	Q19. H	Q19. How long have you lived in Lawrence/Douglas County?					or rent your?	Total
	0 - 2 years	3 - 5 years	6 - 10 years	11 - 20 years	21 years or more	Own	Rent	
Q4. Best Represent (Cont.)								
Better protection of natural resources	18.3%	26.1%	20.7%	20.1%	23.5%	23.0%	18.9%	22.4%
Expanded public transportation	16.9%	26.1%	12.6%	13.8%	12.9%	12.1%	23.4%	14.1%
More recreational opportunities around Clinton Lake	14.1%	14.5%	9.9%	11.0%	7.4%	8.9%	13.1%	9.8%
More activities for teenagers	14.1%	11.6%	14.4%	12.6%	16.9%	15.3%	13.7%	14.9%
More activities for seniors	4.2%	5.8%	5.4%	5.1%	8.7%	7.5%	4.0%	7.0%
Improved access to local foods	16.9%	18.8%	15.3%	7.9%	10.4%	10.4%	15.4%	11.3%
Better management of growth	14.1%	10.1%	29.7%	37.8%	31.8%	33.6%	15.4%	30.2%
Maintaining the rural character of the County	11.3%	7.2%	12.6%	9.1%	20.1%	16.4%	8.0%	15.0%
New or expanded conference space	4.2%	0.0%	5.4%	3.9%	4.5%	4.6%	2.3%	4.1%

N=1046	Q19. H	ow long have yo	ou lived in Lawro	ence/Douglas Co	ounty?	Q22. Do you own home	•	Total
	0 - 2 years	3 - 5 years	6 - 10 years	11 - 20 years	21 years or more	Own	Rent	
Q4. Best Represent (Cont.)								
Multi-use neighborhoods	5.6%	7.2%	3.6%	3.9%	5.3%	5.0%	4.6%	5.0%
Riverfront development with a mix of uses, public-access and activities	31.0%	23.2%	21.6%	12.6%	14.4%	16.1%	18.9%	16.4%
More arts and cultural opportunities	12.7%	1.4%	11.7%	9.8%	8.3%	8.9%	9.1%	8.8%
Development of the communications network (fiber)	31.0%	34.8%	28.8%	25.6%	14.2%	20.9%	22.9%	20.9%
Stronger retirement community	8.5%	5.8%	4.5%	6.3%	11.0%	9.4%	5.1%	8.8%
Other	7.0%	4.3%	9.0%	7.1%	6.4%	6.1%	10.3%	6.9%
No response	1.4%	4.3%	6.3%	7.5%	8.1%	6.8%	7.4%	7.2%

N=1046	Q19. H	ow long have yo	ou lived in Lawro	unty?	Q22. Do you own home		Total	
	0 - 2 years	3 - 5 years	6 - 10 years	11 - 20 years	21 years or more	Own	Rent	
Q5a. Availability of arts, music and	cultural amenitie	<u>es</u>						
Major strength	27.1%	36.2%	38.7%	32.9%	35.3%	35.5%	31.6%	35.0%
Strength	40.0%	44.9%	45.9%	54.6%	43.1%	45.3%	50.3%	45.9%
Neutral	28.6%	17.4%	10.8%	12.4%	18.8%	16.8%	16.4%	16.8%
Weakness	2.9%	1.4%	4.5%	0.0%	2.5%	2.3%	1.2%	2.1%
Major weakness	1.4%	0.0%	0.0%	0.0%	0.2%	0.1%	0.6%	0.2%
Q5b. Availability of retail choices								
Major strength	4.3%	13.2%	6.3%	5.2%	6.4%	5.2%	11.8%	6.5%
Strength	33.3%	41.2%	36.0%	40.6%	38.7%	38.7%	39.1%	38.8%
Neutral	33.3%	32.4%	24.3%	30.1%	29.8%	29.6%	30.2%	29.5%
Weakness	23.2%	13.2%	26.1%	19.3%	20.9%	21.9%	14.2%	20.7%
Major weakness	5.8%	0.0%	7.2%	4.8%	4.3%	4.5%	4.7%	4.5%

N=1046	Q19. H	Q19. How long have you lived in Lawrence/Douglas County?					or rent your?	Total
-	0 - 2 years	3 - 5 years	6 - 10 years	11 - 20 years	21 years or more	Own	Rent	
Q5c. Existing sidewalk network								
Major strength	5.7%	5.8%	3.6%	2.4%	4.2%	3.5%	5.8%	3.9%
Strength	42.9%	36.2%	30.0%	34.4%	27.4%	29.6%	39.2%	31.4%
Neutral	32.9%	46.4%	48.2%	40.9%	43.0%	43.6%	38.0%	42.4%
Weakness	17.1%	8.7%	14.5%	19.8%	22.2%	20.4%	15.2%	19.5%
Major weakness	1.4%	2.9%	3.6%	2.4%	3.3%	3.0%	1.8%	2.9%
Q5d. Protection of natural resources								
Major strength	4.3%	1.4%	0.9%	1.6%	5.0%	3.2%	4.7%	3.5%
Strength	28.6%	24.6%	21.8%	29.5%	24.8%	25.7%	26.9%	26.0%
Neutral	57.1%	63.8%	59.1%	52.0%	52.6%	54.7%	52.6%	54.1%
Weakness	10.0%	7.2%	16.4%	15.2%	15.3%	14.8%	12.3%	14.4%
Major weakness	0.0%	2.9%	1.8%	1.6%	2.3%	1.6%	3.5%	2.1%

N=1046	Q19. H	Q19. How long have you lived in Lawrence/Douglas County?					or rent your?	Total
	0 - 2 years	3 - 5 years	6 - 10 years	11 - 20 years	21 years or more	Own	Rent	
Q5e. Public transportation								
Major strength	2.9%	7.2%	6.3%	2.4%	5.6%	4.1%	8.8%	4.9%
Strength	34.3%	33.3%	36.9%	35.7%	30.4%	31.1%	40.4%	33.0%
Neutral	48.6%	40.6%	36.9%	46.2%	44.5%	46.6%	32.2%	44.0%
Weakness	11.4%	17.4%	17.1%	12.9%	16.6%	15.5%	15.8%	15.5%
Major weakness	2.9%	1.4%	2.7%	2.8%	2.9%	2.7%	2.9%	2.7%
Q5f. Character of neighborhoods								
Major strength	7.1%	13.0%	7.3%	9.3%	9.1%	8.5%	12.3%	9.2%
Strength	40.0%	52.2%	50.0%	46.7%	43.2%	45.6%	43.9%	45.1%
Neutral	37.1%	21.7%	35.5%	31.7%	37.1%	34.8%	32.7%	34.4%
Weakness	14.3%	11.6%	6.4%	11.4%	10.2%	10.5%	9.9%	10.5%
Major weakness	1.4%	1.4%	0.9%	0.8%	0.4%	0.6%	1.2%	0.8%

N=1046	Q19. H	ow long have yo	ou lived in Lawr	ence/Douglas Cou	inty?	Q22. Do you own or rent your home?		Total
_	0 - 2 years	3 - 5 years	6 - 10 years	11 - 20 years	21 years or more	Own	Rent	
Q5g. Availability of housing choices								
Major strength	8.6%	5.8%	1.8%	4.0%	4.7%	4.4%	5.3%	4.7%
Strength	15.7%	36.2%	32.4%	31.5%	22.1%	27.0%	22.2%	26.2%
Neutral	54.3%	37.7%	36.9%	39.5%	40.6%	42.1%	33.3%	40.4%
Weakness	21.4%	20.3%	24.3%	19.4%	27.4%	22.9%	30.4%	24.1%
Major weakness	0.0%	0.0%	4.5%	5.6%	5.2%	3.6%	8.8%	4.6%
Q5h. Availability of parks and open s	space_							
Major strength	14.3%	15.9%	13.6%	14.2%	12.5%	13.0%	15.2%	13.5%
Strength	52.9%	63.8%	55.5%	60.3%	53.1%	55.7%	57.3%	55.8%
Neutral	22.9%	18.8%	22.7%	18.6%	27.2%	24.5%	20.5%	23.8%
Weakness	10.0%	1.4%	8.2%	5.3%	6.6%	6.2%	5.8%	6.2%
Major weakness	0.0%	0.0%	0.0%	1.6%	0.6%	0.6%	1.2%	0.7%

N=1046	Q19. H	Q19. How long have you lived in Lawrence/Douglas County?					or rent your?	Total
	0 - 2 years	3 - 5 years	6 - 10 years	11 - 20 years	21 years or more	Own	Rent	
Q5i. Employment opportunities								
Major strength	0.0%	5.8%	0.9%	2.8%	5.6%	3.9%	4.1%	4.0%
Strength	8.6%	21.7%	9.9%	10.1%	7.1%	8.8%	11.7%	9.5%
Neutral	55.7%	37.7%	32.4%	35.2%	34.2%	35.7%	37.4%	35.9%
Weakness	27.1%	24.6%	39.6%	30.4%	35.0%	33.6%	31.6%	33.0%
Major weakness	8.6%	10.1%	17.1%	21.5%	18.1%	18.0%	15.2%	17.6%
Q5j. Historic buildings and areas								
Major strength	7.1%	15.9%	12.6%	14.5%	15.4%	14.4%	14.0%	14.5%
Strength	57.1%	43.5%	51.4%	52.2%	49.0%	50.4%	50.3%	50.3%
Neutral	34.3%	36.2%	31.5%	27.7%	31.5%	30.7%	32.7%	30.9%
Weakness	1.4%	2.9%	4.5%	5.6%	3.7%	4.3%	2.3%	4.0%
Major weakness	0.0%	1.4%	0.0%	0.0%	0.4%	0.2%	0.6%	0.3%

N=1046	Q19. How long have you lived in Lawrence/Douglas County?					Q22. Do you own home		Total
	0 - 2 years	3 - 5 years	6 - 10 years	11 - 20 years	21 years or more	Own	Rent	
Q5k. Rate of growth								
Major strength	1.4%	2.9%	0.9%	4.0%	3.7%	2.9%	4.7%	3.3%
Strength	18.6%	24.6%	18.9%	22.2%	23.2%	22.4%	22.2%	22.4%
Neutral	68.6%	56.5%	50.5%	43.1%	50.6%	48.5%	58.5%	50.4%
Weakness	10.0%	14.5%	23.4%	22.2%	17.4%	20.0%	11.7%	18.4%
Major weakness	1.4%	1.4%	6.3%	8.5%	5.1%	6.1%	2.9%	5.5%
Q51. Unique local identity								
Major strength	32.9%	44.9%	37.8%	37.8%	29.0%	32.9%	36.8%	33.5%
Strength	40.0%	42.0%	37.8%	41.0%	42.0%	41.4%	40.4%	41.4%
Neutral	24.3%	13.0%	20.7%	18.1%	25.5%	22.2%	21.6%	22.0%
Weakness	2.9%	0.0%	3.6%	2.8%	3.3%	3.3%	1.2%	2.9%
Major weakness	0.0%	0.0%	0.0%	0.4%	0.2%	0.2%	0.0%	0.2%

N=1046	Q19. H	ow long have yo	ou lived in Lawro	unty?	Q22. Do you own home		Total	
	0 - 2 years	3 - 5 years	6 - 10 years	11 - 20 years	21 years or more	Own	Rent	
Q5m. Opportunities for community	involvement							
Major strength	10.0%	13.0%	23.4%	21.3%	18.2%	19.0%	17.5%	19.0%
Strength	51.4%	58.0%	36.0%	49.4%	45.3%	46.0%	48.5%	46.5%
Neutral	34.3%	29.0%	32.4%	23.7%	28.6%	28.0%	30.4%	28.0%
Weakness	4.3%	0.0%	8.1%	4.4%	7.0%	6.1%	3.5%	5.7%
Major weakness	0.0%	0.0%	0.0%	1.2%	1.0%	1.0%	0.0%	0.8%
Q5n. Attention to environmental iss	<u>sues</u>							
Major strength	7.1%	10.3%	8.1%	14.8%	9.3%	10.1%	11.8%	10.5%
Strength	31.4%	41.2%	36.0%	35.2%	37.0%	37.0%	34.7%	36.4%
Neutral	51.4%	38.2%	38.7%	36.9%	38.0%	38.7%	40.0%	38.7%
Weakness	8.6%	7.4%	17.1%	11.5%	12.0%	11.9%	10.6%	11.8%
Major weakness	1.4%	2.9%	0.0%	1.6%	3.7%	2.4%	2.9%	2.6%

N=1046	Q19. How long have you lived in Lawrence/Douglas County?					Q22. Do you own home		Total
	0 - 2 years	3 - 5 years	6 - 10 years	11 - 20 years	21 years or more	Own	Rent	
Q5o. Downtown								
Major strength	44.3%	49.3%	50.5%	53.8%	43.9%	47.9%	45.6%	47.7%
Strength	44.3%	43.5%	31.5%	37.8%	33.1%	34.0%	42.1%	35.1%
Neutral	8.6%	5.8%	12.6%	7.2%	14.1%	11.9%	8.8%	11.5%
Weakness	2.9%	1.4%	5.4%	0.8%	6.6%	4.8%	2.9%	4.5%
Major weakness	0.0%	0.0%	0.0%	0.4%	2.3%	1.4%	0.6%	1.3%
Q5p. Population growth								
Major strength	1.4%	5.9%	2.7%	4.4%	4.5%	3.6%	5.9%	4.1%
Strength	18.8%	26.5%	16.4%	23.4%	23.2%	22.6%	22.9%	22.7%
Neutral	71.0%	57.4%	61.8%	54.8%	55.6%	56.6%	60.0%	57.1%
Weakness	7.2%	7.4%	12.7%	13.3%	12.6%	13.2%	6.5%	12.0%
Major weakness	1.4%	2.9%	6.4%	4.0%	4.1%	4.0%	4.7%	4.0%

N=1046	Q19. H	ow long have yo	ou lived in Lawro	ence/Douglas Cou	inty?	Q22. Do you own home		Total
	0 - 2 years	3 - 5 years	6 - 10 years	11 - 20 years	21 years or more	Own	Rent	
Q5q. Presence of family farms								
Major strength	7.1%	15.9%	12.6%	8.9%	10.6%	10.4%	11.1%	10.5%
Strength	24.3%	34.8%	36.9%	36.7%	32.3%	33.8%	32.7%	33.6%
Neutral	62.9%	39.1%	35.1%	41.1%	36.6%	39.1%	41.5%	39.5%
Weakness	5.7%	7.2%	11.7%	8.9%	16.2%	12.9%	11.1%	12.6%
Major weakness	0.0%	2.9%	3.6%	4.4%	4.3%	3.8%	3.5%	3.8%
Q5r. Quality of life								
Major strength	21.4%	34.8%	21.6%	30.1%	29.5%	30.0%	22.2%	28.7%
Strength	48.6%	53.6%	64.9%	55.8%	50.0%	52.6%	57.3%	53.3%
Neutral	24.3%	10.1%	8.1%	12.0%	16.4%	13.9%	17.0%	14.5%
Weakness	5.7%	1.4%	3.6%	1.6%	2.9%	2.9%	2.3%	2.7%
Major weakness	0.0%	0.0%	1.8%	0.4%	1.2%	0.7%	1.2%	0.9%

N=1046	Q19. H	ow long have yo	ou lived in Lawr	ence/Douglas Cou	inty?	Q22. Do you own home		Total
	0 - 2 years	3 - 5 years	6 - 10 years	11 - 20 years	21 years or more	Own	Rent	
Q5s. Existing roadway network								
Major strength	2.9%	4.3%	5.5%	3.2%	7.9%	6.2%	4.7%	5.8%
Strength	20.0%	27.5%	30.9%	29.1%	30.3%	30.3%	25.1%	29.6%
Neutral	48.6%	33.3%	29.1%	31.2%	30.1%	29.7%	40.9%	31.6%
Weakness	20.0%	29.0%	25.5%	27.5%	22.0%	24.5%	21.1%	24.0%
Major weakness	8.6%	5.8%	9.1%	8.9%	9.7%	9.2%	8.2%	9.0%
Q5t. Other								
Major strength	11.1%	33.3%	16.7%	13.6%	11.8%	9.0%	28.6%	14.0%
Strength	11.1%	0.0%	0.0%	9.1%	3.9%	6.4%	0.0%	5.0%
Neutral	44.4%	16.7%	25.0%	0.0%	5.9%	10.3%	14.3%	11.0%
Weakness	0.0%	16.7%	25.0%	9.1%	17.6%	16.7%	9.5%	15.0%
Major weakness	33.3%	33.3%	33.3%	68.2%	60.8%	57.7%	47.6%	55.0%

Q6. Which FOUR of the items listed above in Question #5 do you feel are MOST IMPORTANT to be MAJOR STRENGTHS in the City of Lawrence and Unincorporated Areas of Douglas County?

N=1046	Q19. H	Q19. How long have you lived in Lawrence/Douglas County?					or rent your?	Total
	0 - 2 years	3 - 5 years	6 - 10 years	11 - 20 years	21 years or more	Own	Rent	
Q6. Most Important								
Availability of arts, music and cultural amenities	8.5%	4.3%	11.7%	8.3%	7.2%	8.0%	7.4%	7.9%
Availability of retail choices	5.6%	1.4%	0.0%	1.2%	1.7%	1.5%	2.3%	1.7%
Existing sidewalk network	0.0%	1.4%	0.9%	1.2%	0.6%	0.7%	1.1%	0.8%
Protection of natural resources	4.2%	1.4%	5.4%	3.9%	2.7%	3.4%	2.9%	3.3%
Public transportation	4.2%	1.4%	1.8%	2.8%	1.9%	1.6%	5.1%	2.2%
Character of neighborhoods	1.4%	1.4%	2.7%	0.8%	2.1%	1.8%	1.7%	1.7%
Availability of housing choices	2.8%	0.0%	2.7%	3.5%	4.0%	2.9%	5.7%	3.3%
Availability of parks and open space	7.0%	4.3%	2.7%	1.6%	1.5%	1.6%	5.1%	2.2%
Employment opportunities	7.0%	10.1%	8.1%	12.2%	10.6%	10.3%	11.4%	10.4%
Historic buildings and areas	1.4%	4.3%	0.9%	1.2%	1.3%	1.4%	1.7%	1.4%

Q6. Which FOUR of the items listed above in Question #5 do you feel are MOST IMPORTANT to be MAJOR STRENGTHS in the City of Lawrence and Unincorporated Areas of Douglas County?

N=1046	Q19. H	Q19. How long have you lived in Lawrence/Douglas County?					Q22. Do you own or rent your home?	
	0 - 2 years	3 - 5 years	6 - 10 years	11 - 20 years	21 years or more	Own	Rent	
Q6. Most Important (Cont.)								
Rate of growth	0.0%	4.3%	0.0%	2.0%	0.6%	1.3%	0.0%	1.1%
Unique local identity	11.3%	18.8%	13.5%	13.4%	10.4%	12.1%	11.4%	12.1%
Opportunities for community involvement	2.8%	2.9%	2.7%	0.8%	1.3%	1.4%	2.3%	1.5%
Attention to environmental issues	2.8%	1.4%	3.6%	0.4%	1.5%	1.2%	2.9%	1.5%
Downtown	11.3%	10.1%	18.0%	17.3%	13.3%	15.4%	9.7%	14.2%
Population growth	0.0%	0.0%	0.0%	0.0%	0.4%	0.2%	0.0%	0.2%
Presence of family farms	1.4%	1.4%	1.8%	2.0%	2.3%	2.2%	0.6%	2.0%
Quality of life	8.5%	8.7%	8.1%	6.7%	14.6%	12.3%	5.1%	11.2%
Existing roadway network	5.6%	10.1%	4.5%	3.1%	4.0%	4.1%	5.7%	4.4%
Other	1.4%	1.4%	0.9%	2.0%	2.5%	1.6%	4.0%	2.0%
No response	12.7%	10.1%	9.9%	15.7%	15.7%	14.8%	13.7%	14.5%

N=1046	Q19. H	Q19. How long have you lived in Lawrence/Douglas County?					Q22. Do you own or rent your home?	
	0 - 2 years	3 - 5 years	6 - 10 years	11 - 20 years	21 years or more	Own	Rent	
Q6. 2nd Important								
Availability of arts, music and cultural amenities	7.0%	5.8%	5.4%	4.7%	6.1%	6.1%	4.0%	5.8%
Availability of retail choices	1.4%	2.9%	4.5%	1.6%	3.0%	2.8%	1.7%	2.7%
Existing sidewalk network	1.4%	4.3%	3.6%	1.6%	0.9%	1.6%	1.7%	1.6%
Protection of natural resources	2.8%	4.3%	1.8%	2.0%	2.5%	1.9%	4.0%	2.4%
Public transportation	1.4%	4.3%	1.8%	2.8%	2.5%	2.6%	2.3%	2.5%
Character of neighborhoods	7.0%	2.9%	4.5%	4.3%	2.5%	3.4%	4.0%	3.4%
Availability of housing choices	8.5%	0.0%	4.5%	5.1%	3.8%	3.2%	9.7%	4.3%
Availability of parks and open space	2.8%	4.3%	3.6%	4.7%	3.2%	3.6%	4.0%	3.7%
Employment opportunities	4.2%	13.0%	7.2%	5.9%	9.3%	7.9%	9.7%	8.1%
Historic buildings and areas	2.8%	2.9%	5.4%	2.4%	3.8%	3.3%	4.6%	3.5%

N=1046	Q19. H	Q19. How long have you lived in Lawrence/Douglas County?					Q22. Do you own or rent your home?	
	0 - 2 years	3 - 5 years	6 - 10 years	11 - 20 years	21 years or more	Own	Rent	
Q6. 2nd Important (Cont.)								
Rate of growth	4.2%	0.0%	0.9%	1.2%	1.5%	1.5%	1.1%	1.4%
Unique local identity	5.6%	7.2%	10.8%	9.8%	7.2%	8.7%	5.7%	8.0%
Opportunities for community involvement	4.2%	7.2%	5.4%	2.4%	3.2%	3.5%	4.6%	3.6%
Attention to environmental issues	0.0%	0.0%	0.0%	2.4%	2.3%	1.6%	2.3%	1.7%
Downtown	14.1%	15.9%	17.1%	15.0%	13.3%	14.4%	14.3%	14.4%
Population growth	1.4%	1.4%	0.0%	0.8%	0.9%	0.9%	0.6%	0.9%
Presence of family farms	1.4%	1.4%	3.6%	2.0%	3.0%	2.7%	2.3%	2.6%
Quality of life	11.3%	8.7%	6.3%	10.6%	10.8%	10.7%	7.4%	10.1%
Existing roadway network	4.2%	1.4%	2.7%	2.0%	1.7%	2.1%	1.1%	2.0%
Other	0.0%	1.4%	0.0%	0.4%	0.6%	0.6%	0.0%	0.5%
No response	14.1%	10.1%	10.8%	18.5%	18.0%	16.8%	14.9%	16.5%

N=1046	Q19. H	Q19. How long have you lived in Lawrence/Douglas County?					Q22. Do you own or rent your home?	
	0 - 2 years	3 - 5 years	6 - 10 years	11 - 20 years	21 years or more	Own	Rent	
Q6. 3rd Important								
Availability of arts, music and cultural amenities	2.8%	10.1%	7.2%	13.0%	8.7%	9.6%	7.4%	9.4%
Availability of retail choices	2.8%	4.3%	4.5%	4.7%	3.6%	3.9%	4.6%	3.9%
Existing sidewalk network	2.8%	0.0%	1.8%	1.2%	2.3%	1.9%	1.1%	1.8%
Protection of natural resources	2.8%	4.3%	0.9%	1.2%	2.3%	1.8%	3.4%	2.1%
Public transportation	5.6%	4.3%	1.8%	1.2%	3.0%	2.2%	5.1%	2.7%
Character of neighborhoods	4.2%	5.8%	1.8%	1.2%	2.5%	2.6%	1.7%	2.5%
Availability of housing choices	4.2%	2.9%	5.4%	2.8%	3.4%	2.7%	7.4%	3.4%
Availability of parks and open space	14.1%	1.4%	8.1%	2.0%	5.3%	4.9%	6.3%	5.2%
Employment opportunities	5.6%	7.2%	2.7%	3.5%	3.4%	3.2%	6.3%	3.7%
Historic buildings and areas	4.2%	0.0%	6.3%	3.1%	3.4%	3.8%	2.3%	3.5%

N=1046	Q19. H	Q19. How long have you lived in Lawrence/Douglas County?					Q22. Do you own or rent your home?	
	0 - 2 years	3 - 5 years	6 - 10 years	11 - 20 years	21 years or more	Own	Rent	
Q6. 3rd Important (Cont.)								
Rate of growth	0.0%	1.4%	7.2%	3.1%	1.3%	2.2%	2.9%	2.3%
Unique local identity	4.2%	7.2%	10.8%	5.9%	7.2%	7.4%	5.7%	7.0%
Opportunities for community involvement	2.8%	2.9%	3.6%	3.9%	3.8%	3.9%	2.9%	3.7%
Attention to environmental issues	0.0%	7.2%	4.5%	3.5%	2.1%	3.1%	1.7%	3.0%
Downtown	15.5%	11.6%	7.2%	9.4%	9.1%	8.9%	13.7%	9.6%
Population growth	0.0%	1.4%	1.8%	2.0%	1.1%	1.6%	0.0%	1.3%
Presence of family farms	2.8%	5.8%	2.7%	1.6%	3.8%	3.5%	1.7%	3.2%
Quality of life	5.6%	8.7%	8.1%	13.4%	8.5%	10.0%	7.4%	9.6%
Existing roadway network	0.0%	1.4%	1.8%	3.1%	3.4%	3.3%	0.6%	2.8%
Other	1.4%	0.0%	0.0%	0.0%	0.8%	0.4%	1.1%	0.5%
No response	18.3%	11.6%	11.7%	20.1%	21.0%	19.2%	16.6%	18.9%

N=1046	Q19. H	ow long have yo	ou lived in Lawre	ınty?	Q22. Do you own home		Total	
	0 - 2 years	3 - 5 years	6 - 10 years	11 - 20 years	21 years or more	Own	Rent	
Q6. 4th Important								
Availability of arts, music and cultural amenities	7.0%	4.3%	7.2%	8.3%	9.1%	8.1%	9.7%	8.2%
Availability of retail choices	5.6%	1.4%	4.5%	3.9%	3.8%	3.9%	4.0%	3.8%
Existing sidewalk network	2.8%	1.4%	1.8%	2.0%	1.1%	1.8%	0.6%	1.6%
Protection of natural resources	5.6%	0.0%	1.8%	0.8%	2.3%	2.0%	1.7%	1.9%
Public transportation	1.4%	1.4%	1.8%	3.5%	2.1%	2.1%	3.4%	2.3%
Character of neighborhoods	2.8%	1.4%	5.4%	2.8%	3.4%	3.5%	2.3%	3.3%
Availability of housing choices	4.2%	5.8%	0.9%	2.8%	4.0%	3.5%	3.4%	3.4%
Availability of parks and open space	2.8%	2.9%	3.6%	6.7%	6.1%	5.6%	5.1%	5.7%
Employment opportunities	7.0%	1.4%	1.8%	2.4%	1.5%	1.9%	2.9%	2.1%
Historic buildings and areas	0.0%	5.8%	4.5%	2.4%	4.4%	3.8%	3.4%	3.6%

N=1046	Q19. H	Q19. How long have you lived in Lawrence/Douglas County?					Q22. Do you own or rent your home?	
	0 - 2 years	3 - 5 years	6 - 10 years	11 - 20 years	21 years or more	Own	Rent	
Q6. 4th Important (Cont.)								
Rate of growth	0.0%	2.9%	2.7%	3.1%	2.5%	2.1%	4.6%	2.5%
Unique local identity	7.0%	4.3%	6.3%	5.5%	4.9%	5.4%	5.1%	5.5%
Opportunities for community involvement	1.4%	4.3%	6.3%	4.3%	4.0%	4.2%	4.0%	4.1%
Attention to environmental issues	2.8%	4.3%	3.6%	1.6%	2.8%	2.7%	2.9%	2.8%
Downtown	9.9%	10.1%	9.0%	6.3%	6.1%	7.3%	5.7%	7.0%
Population growth	0.0%	1.4%	1.8%	2.4%	1.1%	1.4%	1.7%	1.4%
Presence of family farms	2.8%	4.3%	2.7%	3.5%	3.4%	3.1%	3.4%	3.3%
Quality of life	14.1%	18.8%	14.4%	9.4%	9.8%	10.4%	14.9%	11.0%
Existing roadway network	1.4%	4.3%	0.0%	3.1%	2.7%	2.9%	0.6%	2.6%
Other	0.0%	1.4%	1.8%	2.0%	0.2%	0.9%	0.6%	0.9%
No response	21.1%	17.4%	18.0%	23.2%	24.8%	23.4%	20.0%	22.8%

N=1046	Q19. H	ow long have yo	ou lived in Lawre	inty?	Q22. Do you own home	•	Total	
	0 - 2 years	3 - 5 years	6 - 10 years	11 - 20 years	21 years or more	Own	Rent	
Q6. Most Important								
Availability of arts, music and cultural amenities	25.4%	24.6%	31.5%	34.3%	31.1%	31.8%	28.6%	31.4%
Availability of retail choices	15.5%	10.1%	13.5%	11.4%	12.1%	12.1%	12.6%	12.1%
Existing sidewalk network	7.0%	7.2%	8.1%	5.9%	4.9%	6.0%	4.6%	5.8%
Protection of natural resources	15.5%	10.1%	9.9%	7.9%	9.7%	9.0%	12.0%	9.8%
Public transportation	12.7%	11.6%	7.2%	10.2%	9.5%	8.6%	16.0%	9.7%
Character of neighborhoods	15.5%	11.6%	14.4%	9.1%	10.4%	11.3%	9.7%	10.9%
Availability of housing choices	19.7%	8.7%	13.5%	14.2%	15.2%	12.3%	26.3%	14.5%
Availability of parks and open space	26.8%	13.0%	18.0%	15.0%	16.1%	15.8%	20.6%	16.8%
Employment opportunities	23.9%	31.9%	19.8%	24.0%	24.8%	23.2%	30.3%	24.4%
Historic buildings and areas	8.5%	13.0%	17.1%	9.1%	12.9%	12.2%	12.0%	12.1%

N=1046	Q19. H	ow long have yo	ou lived in Lawro	ınty?	Q22. Do you owr home		Total	
	0 - 2 years	3 - 5 years	6 - 10 years	11 - 20 years	21 years or more	Own	Rent	
Q6. Most Important (Cont.)								
Rate of growth	4.2%	8.7%	10.8%	9.4%	5.9%	7.2%	8.6%	7.4%
Unique local identity	28.2%	37.7%	41.4%	34.6%	29.7%	33.6%	28.0%	32.7%
Opportunities for community involvement	11.3%	17.4%	18.0%	11.4%	12.3%	13.0%	13.7%	13.0%
Attention to environmental issues	5.6%	13.0%	11.7%	7.9%	8.7%	8.6%	9.7%	9.0%
Downtown	50.7%	47.8%	51.4%	48.0%	41.7%	46.0%	43.4%	45.2%
Population growth	1.4%	4.3%	3.6%	5.1%	3.6%	4.2%	2.3%	3.8%
Presence of family farms	8.5%	13.0%	10.8%	9.1%	12.5%	11.5%	8.0%	11.1%
Quality of life	39.4%	44.9%	36.9%	40.2%	43.8%	43.4%	34.9%	41.9%
Existing roadway network	11.3%	17.4%	9.0%	11.4%	11.7%	12.4%	8.0%	11.8%
Other	2.8%	4.3%	2.7%	4.3%	4.0%	3.5%	5.7%	3.8%
No response	12.7%	10.1%	9.9%	15.7%	15.7%	14.8%	13.7%	14.5%

N=1046 Q19. How long have you lived in Lawrence/Dou					unty?	Q22. Do you own home		Total
-	0 - 2 years	3 - 5 years	6 - 10 years	11 - 20 years	21 years or more	Own	Rent	
Q7a. Ease of travel by car on highwa	<u>ays</u>							
Very satisfied	25.4%	17.6%	20.9%	25.6%	21.5%	21.8%	26.0%	22.5%
Satisfied	60.6%	55.9%	54.5%	50.0%	54.5%	55.2%	47.3%	53.9%
Neutral	5.6%	13.2%	10.9%	12.4%	10.1%	10.0%	13.6%	10.6%
Dissatisfied	4.2%	10.3%	11.8%	7.2%	9.9%	8.9%	10.1%	9.0%
Very dissatisfied	4.2%	2.9%	1.8%	4.8%	4.1%	4.2%	3.0%	4.0%
Q7b. Ease of travel by car on major	<u>streets</u>							
Very satisfied	18.3%	7.2%	9.9%	12.0%	10.3%	11.1%	11.1%	10.9%
Satisfied	35.2%	34.8%	46.8%	28.9%	36.2%	35.9%	33.3%	35.8%
Neutral	22.5%	23.2%	13.5%	18.9%	16.7%	16.8%	22.2%	17.7%
Dissatisfied	11.3%	29.0%	21.6%	27.7%	27.0%	26.4%	21.1%	25.4%
Very dissatisfied	12.7%	5.8%	8.1%	12.4%	9.8%	9.8%	12.3%	10.2%

N=1046	Q19. H	ow long have yo	ou lived in Lawro	ence/Douglas Cou	nty?	Q22. Do you own home		Total
	0 - 2 years	3 - 5 years	6 - 10 years	11 - 20 years	21 years or more	Own	Rent	
Q7c. Ease of travel by car on neigh	nborhood streets							
Very satisfied	9.9%	4.3%	12.6%	11.6%	9.6%	10.4%	8.8%	10.1%
Satisfied	49.3%	47.8%	49.5%	51.0%	48.2%	50.0%	45.0%	49.3%
Neutral	29.6%	26.1%	19.8%	20.5%	25.0%	22.7%	27.5%	23.6%
Dissatisfied	7.0%	18.8%	15.3%	12.4%	12.9%	12.8%	14.0%	12.9%
Very dissatisfied	4.2%	2.9%	2.7%	4.4%	4.4%	4.0%	4.7%	4.2%
Q7d. Ease of access to major street	ts from neighborho	oods_						
Very satisfied	12.9%	10.1%	12.8%	12.5%	10.6%	11.8%	9.9%	11.4%
Satisfied	47.1%	40.6%	48.6%	52.4%	45.9%	48.4%	43.3%	47.4%
Neutral	30.0%	27.5%	22.9%	20.6%	24.5%	23.5%	25.1%	24.0%
Dissatisfied	7.1%	17.4%	13.8%	9.3%	13.1%	11.3%	15.8%	12.2%
Very dissatisfied	2.9%	4.3%	1.8%	5.2%	6.0%	4.9%	5.8%	5.1%

N=1046	Q19. H	ow long have yo	ou lived in Lawro	ence/Douglas Cou	inty?	Q22. Do you own home		Total
	0 - 2 years	3 - 5 years	6 - 10 years	11 - 20 years	21 years or more	Own	Rent	
Q7e. Ease of walking in City of Lav	<u>vrence</u>							
Very satisfied	20.0%	11.8%	18.9%	14.5%	14.3%	14.8%	17.5%	15.1%
Satisfied	44.3%	52.9%	49.1%	53.7%	43.4%	46.9%	49.7%	47.4%
Neutral	20.0%	22.1%	20.8%	16.9%	26.3%	23.5%	18.7%	22.5%
Dissatisfied	14.3%	11.8%	9.4%	13.2%	13.4%	12.8%	12.3%	12.7%
Very dissatisfied	1.4%	1.5%	1.9%	1.7%	2.6%	2.1%	1.8%	2.2%
Q7f. Ease of bicycling in City of La	wrence							
Very satisfied	5.5%	3.4%	5.6%	7.2%	7.7%	6.9%	6.7%	6.8%
Satisfied	32.7%	29.3%	30.3%	33.9%	24.5%	28.4%	29.3%	28.4%
Neutral	34.5%	32.8%	37.1%	31.2%	39.0%	36.4%	35.3%	36.2%
Dissatisfied	20.0%	27.6%	18.0%	21.7%	22.5%	21.8%	22.0%	22.0%
Very dissatisfied	7.3%	6.9%	9.0%	5.9%	6.3%	6.6%	6.7%	6.6%

N=1046	Q19. H	ow long have yo	ou lived in Lawro	ence/Douglas Cou	ınty?	Q22. Do you own home		Total
	0 - 2 years	3 - 5 years	6 - 10 years	11 - 20 years	21 years or more	Own	Rent	
Q7g. Safety of walking in City	of Lawrence							
Very satisfied	16.9%	9.0%	13.2%	13.3%	9.5%	11.3%	11.8%	11.2%
Satisfied	36.6%	44.8%	44.3%	44.8%	41.7%	42.6%	44.1%	42.9%
Neutral	25.4%	34.3%	20.8%	21.6%	26.7%	25.6%	24.1%	25.1%
Dissatisfied	18.3%	9.0%	17.9%	16.2%	17.6%	16.5%	15.9%	16.6%
Very dissatisfied	2.8%	3.0%	3.8%	4.1%	4.5%	3.9%	4.1%	4.2%
Q7h. Safety of bicycling in City	y of Lawrence							
Very satisfied	5.2%	3.4%	5.6%	5.9%	5.8%	5.6%	5.3%	5.5%
Satisfied	27.6%	18.6%	14.6%	22.8%	18.2%	19.9%	19.7%	19.6%
Neutral	29.3%	28.8%	42.7%	32.9%	35.6%	35.8%	30.3%	34.8%
Dissatisfied	27.6%	33.9%	28.1%	29.7%	30.2%	28.7%	35.5%	29.9%
Very dissatisfied	10.3%	15.3%	9.0%	8.7%	10.2%	10.0%	9.2%	10.2%

N=1046	Q19. H	ow long have yo	ou lived in Lawr	ence/Douglas Cou	inty?	Q22. Do you own home		Total	
	0 - 2 years	3 - 5 years	6 - 10 years	11 - 20 years	21 years or more	Own	Rent		
Q7i. Existing bicycle system through	ghout County								
Very satisfied	3.8%	5.2%	7.6%	5.2%	5.6%	5.9%	4.2%	5.5%	
Satisfied	17.0%	12.1%	13.9%	23.3%	17.5%	18.0%	18.3%	18.5%	
Neutral	50.9%	44.8%	46.8%	40.0%	40.3%	41.4%	45.8%	41.5%	
Dissatisfied	18.9%	34.5%	21.5%	24.3%	24.9%	24.5%	25.4%	24.6%	
Very dissatisfied	9.4%	3.4%	10.1%	7.1%	11.7%	10.2%	6.3%	9.9%	
Q7j. Existing walking and hiking s	ystem throughout	<u>County</u>							
Very satisfied	1.6%	6.7%	9.6%	7.0%	5.5%	6.0%	6.8%	6.0%	
Satisfied	31.1%	30.0%	28.7%	40.2%	28.9%	32.4%	31.1%	32.0%	
Neutral	49.2%	48.3%	40.4%	28.5%	41.9%	38.4%	44.6%	39.2%	
Dissatisfied	11.5%	10.0%	18.1%	20.6%	17.3%	17.6%	14.9%	17.5%	
Very dissatisfied	6.6%	5.0%	3.2%	3.7%	6.4%	5.7%	2.7%	5.2%	

N=1046	Q19. H	ow long have yo	ou lived in Lawro	ence/Douglas Cou	ınty?	Q22. Do you own or rent your home?		Total	
	0 - 2 years	3 - 5 years	6 - 10 years	11 - 20 years	21 years or more	Own	Rent		
Q7k. Existing road system in County	<u> </u>								
Very satisfied	9.2%	1.5%	7.6%	6.9%	7.9%	7.3%	7.5%	7.3%	
Satisfied	35.4%	40.9%	36.2%	45.7%	44.7%	44.9%	34.6%	43.5%	
Neutral	40.0%	43.9%	37.1%	36.6%	35.8%	35.5%	43.4%	36.6%	
Dissatisfied	15.4%	9.1%	14.3%	8.6%	8.9%	9.4%	12.6%	9.9%	
Very dissatisfied	0.0%	4.5%	4.8%	2.2%	2.6%	2.9%	1.9%	2.7%	
Q7l. Quality of public transportation	(bus service)								
Very satisfied	6.0%	3.4%	6.0%	7.4%	7.6%	6.5%	9.5%	7.0%	
Satisfied	36.0%	25.9%	31.0%	29.6%	29.3%	27.7%	37.8%	29.8%	
Neutral	46.0%	51.7%	44.0%	42.9%	45.1%	47.3%	33.8%	45.0%	
Dissatisfied	10.0%	15.5%	16.7%	12.8%	12.1%	12.8%	13.5%	12.8%	
Very dissatisfied	2.0%	3.4%	2.4%	7.4%	5.9%	5.6%	5.4%	5.5%	

N=1046	Q19. H	ow long have yo	ou lived in Lawro	ence/Douglas Co	unty?	Q22. Do you own home		Total
	0 - 2 years	3 - 5 years	6 - 10 years	11 - 20 years	21 years or more	Own	Rent	
Q7m. Other								
Very satisfied	0.0%	0.0%	20.0%	8.3%	9.5%	5.6%	20.0%	8.5%
Satisfied	0.0%	20.0%	0.0%	0.0%	2.4%	3.7%	0.0%	4.2%
Neutral	33.3%	20.0%	20.0%	8.3%	4.8%	7.4%	20.0%	9.9%
Dissatisfied	0.0%	40.0%	40.0%	8.3%	16.7%	16.7%	13.3%	16.9%
Very dissatisfied	66.7%	20.0%	20.0%	75.0%	66.7%	66.7%	46.7%	60.6%

N=1046	Q19. H	low long have yo	ou lived in Lawr	unty?	Q22. Do you owr home		Total	
	0 - 2 years	3 - 5 years	6 - 10 years	11 - 20 years	21 years or more	Own	Rent	
Q8. Most Important								
Ease of travel by car on highways	11.3%	7.2%	9.9%	5.1%	8.9%	8.5%	6.9%	8.0%
Ease of travel by car on major streets	25.4%	30.4%	23.4%	29.9%	25.6%	27.0%	25.1%	26.6%
Ease of travel by car on neighborhood streets	1.4%	2.9%	7.2%	3.5%	3.4%	3.5%	4.6%	3.6%
Ease of access to major streets from neighborhoods	2.8%	4.3%	1.8%	2.0%	2.3%	2.5%	1.7%	2.4%
Ease of walking in City of Lawrence	7.0%	4.3%	7.2%	6.3%	5.9%	5.8%	7.4%	6.0%
Ease of bicycling in City of Lawrence	5.6%	10.1%	9.0%	6.3%	4.4%	5.8%	5.7%	5.9%
Safety of walking in City of Lawrence	4.2%	4.3%	5.4%	4.7%	6.6%	5.8%	6.3%	5.7%
Safety of bicycling in City of Lawrence	7.0%	11.6%	4.5%	7.1%	7.0%	6.9%	6.9%	7.0%
Existing bicycle system throughout County	4.2%	2.9%	3.6%	2.8%	1.1%	2.6%	0.0%	2.3%

N=1046	Q19. H	ow long have yo	ou lived in Lawr	ence/Douglas Co	ounty?	Q22. Do you own home		Total
	0 - 2 years	3 - 5 years	6 - 10 years	11 - 20 years	21 years or more	Own	Rent	
Q8. Most Important (Cont.)								
Existing walking and hiking system throughout County	5.6%	0.0%	2.7%	1.6%	2.5%	2.1%	3.4%	2.4%
Existing road system in County	4.2%	2.9%	6.3%	2.4%	4.0%	4.2%	1.7%	3.7%
Quality of public transportation (bus service)	7.0%	10.1%	3.6%	10.6%	10.2%	8.7%	13.1%	9.4%
Other	1.4%	1.4%	0.9%	2.8%	3.2%	2.7%	2.3%	2.6%
No response	12.7%	7.2%	14.4%	15.0%	15.0%	14.1%	14.9%	14.3%

N=1046	Q19. H	ow long have yo	ou lived in Lawre		Q22. Do you own home		Total	
	0 - 2 years	3 - 5 years	6 - 10 years	11 - 20 years	21 years or more	Own	Rent	
Q8. 2nd Important								
Ease of travel by car on highways	4.2%	5.8%	6.3%	6.7%	4.9%	6.0%	3.4%	5.5%
Ease of travel by car on major streets	11.3%	11.6%	15.3%	11.8%	12.5%	13.4%	8.6%	12.5%
Ease of travel by car on neighborhood streets	12.7%	10.1%	6.3%	7.5%	8.0%	7.6%	11.4%	8.2%
Ease of access to major streets from neighborhoods	1.4%	8.7%	1.8%	5.9%	5.3%	5.4%	3.4%	5.1%
Ease of walking in City of Lawrence	5.6%	7.2%	8.1%	6.3%	5.5%	5.8%	7.4%	6.0%
Ease of bicycling in City of Lawrence	5.6%	2.9%	4.5%	9.1%	7.0%	7.3%	4.6%	6.8%
Safety of walking in City of Lawrence	11.3%	10.1%	9.9%	7.5%	11.4%	10.0%	10.3%	10.1%
Safety of bicycling in City of Lawrence	12.7%	15.9%	11.7%	11.0%	10.2%	10.2%	16.6%	11.1%
Existing bicycle system throughout County	2.8%	1.4%	3.6%	3.1%	4.4%	3.9%	2.9%	3.6%

N=1046	Q19. H	ow long have yo	ou lived in Lawro	ence/Douglas Co	ounty?	Q22. Do you own home		Total
	0 - 2 years	3 - 5 years	6 - 10 years	11 - 20 years	21 years or more	Own	Rent	
Q8. 2nd Important (Cont.)								
Existing walking and hiking system throughout County	5.6%	1.4%	4.5%	3.5%	0.9%	2.2%	2.3%	2.4%
Existing road system in County	2.8%	5.8%	3.6%	3.1%	4.4%	4.2%	2.9%	4.0%
Quality of public transportation (bus service)	7.0%	7.2%	7.2%	2.8%	3.6%	3.6%	7.4%	4.2%
Other	1.4%	1.4%	0.0%	0.8%	0.4%	0.6%	0.6%	0.6%
No response	15.5%	10.1%	17.1%	20.9%	21.6%	19.8%	18.3%	19.8%

N=1046	Q19. H	low long have yo	ou lived in Lawr		Q22. Do you own home		Total	
	0 - 2 years	3 - 5 years	6 - 10 years	11 - 20 years	21 years or more	Own	Rent	
Q8. 3rd Important								
Ease of travel by car on highways	2.8%	0.0%	1.8%	3.9%	2.8%	2.8%	2.3%	2.8%
Ease of travel by car on major streets	2.8%	11.6%	5.4%	5.5%	4.7%	5.8%	3.4%	5.3%
Ease of travel by car on neighborhood streets	9.9%	4.3%	10.8%	5.5%	6.4%	6.9%	6.3%	6.7%
Ease of access to major streets from neighborhoods	7.0%	8.7%	3.6%	5.9%	8.3%	7.0%	8.0%	7.4%
Ease of walking in City of Lawrence	11.3%	5.8%	7.2%	7.5%	6.8%	7.7%	4.6%	7.2%
Ease of bicycling in City of Lawrence	7.0%	7.2%	2.7%	7.9%	5.1%	5.2%	9.7%	5.8%
Safety of walking in City of Lawrence	4.2%	8.7%	9.9%	8.3%	6.8%	7.5%	7.4%	7.4%
Safety of bicycling in City of Lawrence	7.0%	8.7%	9.0%	7.9%	9.3%	8.6%	9.7%	8.6%
Existing bicycle system throughout County	8.5%	5.8%	6.3%	2.8%	4.9%	4.7%	5.7%	5.0%

N=1046	Q19. H	ow long have yo	ou lived in Lawro	ence/Douglas Co	ounty?	Q22. Do you own home	-	Total
	0 - 2 years	3 - 5 years	6 - 10 years	11 - 20 years	21 years or more	Own	Rent	
Q8. 3rd Important (Cont.)								
Existing walking and hiking system throughout County	5.6%	7.2%	7.2%	5.5%	6.6%	6.3%	6.3%	6.4%
Existing road system in County	4.2%	8.7%	5.4%	3.5%	5.3%	5.2%	4.6%	5.2%
Quality of public transportation (bus service)	11.3%	7.2%	9.9%	9.1%	4.4%	6.3%	8.6%	6.8%
Other	0.0%	0.0%	0.0%	0.0%	1.1%	0.6%	0.6%	0.6%
No response	18.3%	15.9%	20.7%	26.8%	27.3%	25.4%	22.9%	25.0%

N=1046	Q19. H	ow long have yo	ou lived in Lawro	unty?	Q22. Do you own home		Total	
	0 - 2 years	3 - 5 years	6 - 10 years	11 - 20 years	21 years or more	Own	Rent	
Q8. Most Important								
Ease of travel by car on highways	18.3%	13.0%	18.0%	15.7%	16.7%	17.3%	12.6%	16.3%
Ease of travel by car on major streets	39.4%	53.6%	44.1%	47.2%	42.8%	46.1%	37.1%	44.4%
Ease of travel by car on neighborhood streets	23.9%	17.4%	24.3%	16.5%	17.8%	18.1%	22.3%	18.5%
Ease of access to major streets from neighborhoods	11.3%	21.7%	7.2%	13.8%	15.9%	14.9%	13.1%	14.8%
Ease of walking in City of Lawrence	23.9%	17.4%	22.5%	20.1%	18.2%	19.2%	19.4%	19.2%
Ease of bicycling in City of Lawrence	18.3%	20.3%	16.2%	23.2%	16.5%	18.2%	20.0%	18.5%
Safety of walking in City of Lawrence	19.7%	23.2%	25.2%	20.5%	24.8%	23.2%	24.0%	23.2%
Safety of bicycling in City of Lawrence	26.8%	36.2%	25.2%	26.0%	26.5%	25.7%	33.1%	26.7%
Existing bicycle system throughout County	15.5%	10.1%	13.5%	8.7%	10.4%	11.2%	8.6%	10.9%

N=1046	Q19. H	ow long have yo	ou lived in Lawr	ence/Douglas Co	unty?	Q22. Do you own home		Total
	0 - 2 years	3 - 5 years	6 - 10 years	11 - 20 years	21 years or more	Own	Rent	
Q8. Most Important (Cont.)								
Existing walking and hiking system throughout County	16.9%	8.7%	14.4%	10.6%	10.0%	10.7%	12.0%	11.2%
Existing road system in County	11.3%	17.4%	15.3%	9.1%	13.6%	13.6%	9.1%	12.9%
Quality of public transportation (bus service)	25.4%	24.6%	20.7%	22.4%	18.2%	18.7%	29.1%	20.4%
Other	2.8%	2.9%	0.9%	3.5%	4.7%	3.9%	3.4%	3.7%
No response	12.7%	7.2%	14.4%	15.0%	15.0%	14.1%	14.9%	14.3%

Q9. Overall, how satisfied are you with the quality of new residential subdivisions in the City of Lawrence?

N=1046	Q19. H	ow long have yo	ou lived in Lawro	ence/Douglas Co	unty?	Q22. Do you owr home	•	Total
	0 - 2 years	3 - 5 years	6 - 10 years	11 - 20 years	21 years or more	Own	Rent	
Q9. How satisfied are you with the	quality of new res	sidential subdivi	sions in the City	of Lawrence?				
Very satisfied	5.6%	7.2%	7.2%	4.7%	5.5%	5.5%	6.3%	5.6%
Satisfied	35.2%	21.7%	30.6%	24.8%	23.7%	25.4%	26.9%	25.6%
Neutral	26.8%	31.9%	19.8%	31.1%	30.9%	30.8%	22.3%	29.5%
Dissatisfied	8.5%	8.7%	11.7%	10.6%	14.0%	12.6%	10.3%	12.0%
Very dissatisfied	2.8%	5.8%	4.5%	7.1%	4.5%	4.8%	5.7%	5.3%
Don't know	21.1%	24.6%	26.1%	21.7%	21.4%	21.0%	28.6%	21.9%

Q11. Overall, how satisfied are you with the site layout and architectural design of new commercial development in the City of Lawrence?

N=1046	Q19. H	ow long have yo	ou lived in Lawro	unty?	Q22. Do you own home	-	Total	
	0 - 2 years	3 - 5 years	6 - 10 years	11 - 20 years	21 years or more	Own	Rent	
Q11. How satisfied are you with the	e site layout and a	rchitectural desi	gn of new comm	nercial developme	ent in the City of	Lawrence?		
Very satisfied	0.0%	4.3%	4.5%	2.8%	2.7%	2.3%	5.7%	2.9%
Satisfied	38.0%	31.9%	28.8%	28.7%	27.8%	28.8%	31.4%	29.2%
Neutral	29.6%	36.2%	37.8%	39.4%	33.1%	35.3%	34.9%	35.1%
Dissatisfied	5.6%	13.0%	14.4%	9.4%	17.8%	15.6%	6.9%	14.2%
Very dissatisfied	5.6%	2.9%	2.7%	3.1%	5.1%	4.2%	3.4%	4.2%
Don't know	21.1%	11.6%	11.7%	16.5%	13.4%	13.7%	17.7%	14.4%

Q13. Overall, how satisfied are you with the site layout and architectural design of new industrial development in the City of Lawrence?

N=1046	Q19. H	ow long have yo	ou lived in Lawro	ence/Douglas Co	unty?	Q22. Do you owr home	Total	
	0 - 2 years	3 - 5 years	6 - 10 years	11 - 20 years	21 years or more	Own	Rent	
Q13. Overall, how satisfied are you	with the site layo	out and architect	ural design of ne	ew industrial deve	elopment in the C	City of Lawrence?		
Very satisfied	0.0%	1.4%	4.5%	2.0%	2.3%	2.2%	2.3%	2.2%
Satisfied	21.1%	13.0%	19.8%	16.5%	21.4%	19.6%	20.0%	19.3%
Neutral	26.8%	36.2%	35.1%	39.4%	41.1%	40.0%	33.1%	38.3%
Dissatisfied	0.0%	1.4%	10.8%	5.1%	6.1%	6.1%	3.4%	5.5%
Very dissatisfied	0.0%	1.4%	1.8%	1.6%	1.5%	1.4%	1.1%	1.5%
Don't know	52.1%	46.4%	27.9%	35.4%	27.7%	30.6%	40.0%	33.1%

Q15. Retail Development: Several statements about the future of Lawrence and the Unincorporated Area of Douglas County are listed below. Using a scale from "1" to "5", where "1" means "Strongly AGREE" and "5" means "Strongly DISAGREE", please indicate your level of agreement with the following: (Without "Don't Know")

N=1046	Q19. H	ow long have yo	ou lived in Lawr	ence/Douglas Co	ounty?	Q22. Do you own home		Total 32.7%
	0 - 2 years	3 - 5 years	6 - 10 years	11 - 20 years	21 years or more	Own	Rent	
Q15a. The expansion of retail de	velopment should be	e supported in th	ne downtown are	<u>a.</u>				
Strongly agree	28.6%	30.9%	27.9%	33.5%	34.2%	34.1%	24.3%	32.7%
Agree	40.0%	41.2%	36.9%	34.7%	34.4%	35.6%	35.8%	35.6%
Neutral	18.6%	17.6%	18.9%	20.3%	16.4%	17.1%	23.1%	18.0%
Disagree	8.6%	8.8%	9.0%	8.4%	11.0%	9.3%	12.7%	9.8%
Strongly disagree	4.3%	1.5%	7.2%	3.2%	3.9%	3.9%	4.0%	3.9%
Q15b. Future retail development	should primarily be	located at the in	ntersection of ma	nin streets.				
Strongly agree	7.1%	4.4%	6.4%	6.0%	6.1%	6.4%	4.7%	6.0%
Agree	32.9%	17.6%	22.9%	21.0%	19.8%	21.6%	18.6%	21.2%
Neutral	30.0%	42.6%	33.9%	47.2%	44.6%	43.3%	42.4%	43.1%
Disagree	22.9%	32.4%	33.9%	23.4%	25.5%	25.5%	29.1%	26.1%
Strongly disagree	7.1%	2.9%	2.8%	2.4%	3.9%	3.3%	5.2%	3.6%

Q15. Retail Development: Several statements about the future of Lawrence and the Unincorporated Area of Douglas County are listed below. Using a scale from "1" to "5", where "1" means "Strongly AGREE" and "5" means "Strongly DISAGREE", please indicate your level of agreement with the following: (Without "Don't Know")

N=1046	Q19. H	ow long have yo	ou lived in Lawr	ence/Douglas Cou	nty?	Q22. Do you own home	-	Total
	0 - 2 years	3 - 5 years	6 - 10 years	11 - 20 years	21 years or more	Own	Rent	
Q15c. Future retail development	should be located in	small centers in	n new and existing	ng neighborhoods.	-			
Strongly agree	18.6%	4.4%	8.3%	10.3%	8.8%	9.1%	10.4%	9.5%
Agree	41.4%	38.2%	37.6%	37.3%	30.0%	32.1%	43.4%	34.0%
Neutral	20.0%	35.3%	31.2%	29.4%	36.8%	33.9%	29.5%	33.1%
Disagree	14.3%	20.6%	19.3%	19.4%	18.3%	19.8%	12.1%	18.5%
Strongly disagree	5.7%	1.5%	3.7%	3.6%	6.2%	5.0%	4.6%	4.9%
Q15d. Available retail space show	ald be utilized before	e building new 1	retail buildings.					
Strongly agree	54.3%	61.8%	53.2%	55.5%	55.6%	55.0%	58.1%	55.6%
Agree	32.9%	26.5%	22.0%	25.6%	25.1%	25.9%	24.4%	25.6%
Neutral	8.6%	8.8%	11.9%	9.4%	10.3%	9.5%	12.2%	10.0%
Disagree	2.9%	1.5%	10.1%	6.3%	6.5%	6.7%	4.1%	6.2%
Strongly disagree	1.4%	1.5%	2.8%	3.1%	2.5%	2.8%	1.2%	2.5%

Q16. Development Now and In the Future: Several statements about the future of Lawrence and the Unincorporated Area of Douglas County are listed below. Using a scale from "1" to "5", where "1" means "Strongly AGREE" and "5" means "Strongly DISAGREE", please indicate your level of agreement with the following: (Without "Don't Know")

N=1046	Q19. H	low long have yo	ou lived in Lawr	ence/Douglas Co	unty?	Q22. Do you own home		Total
	0 - 2 years	3 - 5 years	6 - 10 years	11 - 20 years	21 years or more	Own	Rent	
Q16a. I would like to see agricultu	ural uses maintaine	d in the County.						
Strongly agree	41.4%	47.8%	40.9%	38.2%	47.6%	42.6%	49.4%	44.2%
Agree	25.7%	36.2%	38.2%	44.6%	32.4%	37.6%	28.8%	35.8%
Neutral	27.1%	11.6%	18.2%	13.5%	17.5%	16.8%	17.6%	16.8%
Disagree	4.3%	4.3%	2.7%	3.2%	1.9%	2.5%	3.5%	2.6%
Strongly disagree	1.4%	0.0%	0.0%	0.4%	0.6%	0.5%	0.6%	0.5%
Q16b. I would like to see major de	evelopment directe	d inside the City	<u>limits.</u>					
Strongly agree	20.0%	26.1%	20.9%	14.9%	22.5%	21.1%	16.6%	20.6%
Agree	37.1%	30.4%	35.5%	42.6%	35.5%	37.0%	36.7%	37.0%
Neutral	35.7%	30.4%	33.6%	32.9%	29.7%	30.9%	34.9%	31.4%
Disagree	4.3%	11.6%	7.3%	8.8%	10.2%	9.0%	10.7%	9.2%
Strongly disagree	2.9%	1.4%	2.7%	0.8%	2.1%	2.0%	1.2%	1.9%

Q16. Development Now and In the Future: Several statements about the future of Lawrence and the Unincorporated Area of Douglas County are listed below. Using a scale from "1" to "5", where "1" means "Strongly AGREE" and "5" means "Strongly DISAGREE", please indicate your level of agreement with the following: (Without "Don't Know")

N=1046	Q19. H	ow long have yo	ou lived in Lawro	ence/Douglas Cou	ınty?	Q22. Do you own home		Total
	0 - 2 years	3 - 5 years	6 - 10 years	11 - 20 years	21 years or more	Own	Rent	
Q16c. I would like to see more shop	oping opportunitie	es in or near my	neighborhood.					
Strongly agree	20.0%	11.6%	10.8%	14.7%	10.2%	11.5%	15.2%	12.1%
Agree	31.4%	26.1%	35.1%	24.2%	26.0%	26.3%	29.8%	26.9%
Neutral	34.3%	37.7%	25.2%	36.9%	39.1%	36.6%	36.3%	36.7%
Disagree	12.9%	21.7%	20.7%	18.7%	17.7%	19.0%	15.2%	18.3%
Strongly disagree	1.4%	2.9%	8.1%	5.6%	6.9%	6.6%	3.5%	6.1%
Q16d. I would like to see more emp	ployment centers l	located near my	home.					
Strongly agree	12.9%	11.6%	12.6%	12.4%	10.6%	10.4%	16.4%	11.4%
Agree	27.1%	30.4%	20.7%	22.3%	22.2%	21.6%	29.8%	23.0%
Neutral	44.3%	36.2%	41.4%	42.6%	43.5%	43.1%	40.4%	42.7%
Disagree	12.9%	18.8%	18.9%	17.5%	16.4%	18.1%	10.5%	16.8%
Strongly disagree	2.9%	2.9%	6.3%	5.2%	7.3%	6.8%	2.9%	6.1%

Q16. Development Now and In the Future: Several statements about the future of Lawrence and the Unincorporated Area of Douglas County are listed below. Using a scale from "1" to "5", where "1" means "Strongly AGREE" and "5" means "Strongly DISAGREE", please indicate your level of agreement with the following: (Without "Don't Know")

N=1046	Q19. H	ow long have yo	ou lived in Lawr	ence/Douglas Cou	ınty?	Q22. Do you own home	-	Total
	0 - 2 years	3 - 5 years	6 - 10 years	11 - 20 years	21 years or more	Own	Rent	
Q16e. I would like to see a mod	lest increase in height	of development	t if it means less	expansion of the	city out into the	County.		
Strongly agree	18.6%	14.5%	18.2%	15.3%	15.1%	15.3%	18.2%	15.8%
Agree	28.6%	40.6%	40.0%	35.5%	37.8%	37.1%	35.9%	36.9%
Neutral	41.4%	26.1%	25.5%	30.2%	31.0%	30.3%	32.9%	30.6%
Disagree	8.6%	13.0%	15.5%	14.9%	11.2%	13.1%	10.0%	12.5%
Strongly disagree	2.9%	5.8%	0.9%	4.0%	4.8%	4.2%	2.9%	4.1%
Q16f. I would like to see Down	town accommodate n	nore developme	nt.					
Strongly agree	17.1%	17.4%	14.5%	15.1%	12.6%	14.4%	12.3%	14.0%
Agree	32.9%	34.8%	35.5%	35.9%	31.7%	33.6%	32.7%	33.4%
Neutral	38.6%	36.2%	25.5%	26.3%	34.8%	31.4%	35.1%	32.2%
Disagree	7.1%	7.2%	20.9%	18.7%	14.5%	15.2%	15.2%	15.2%
Strongly disagree	4.3%	4.3%	3.6%	4.0%	6.4%	5.4%	4.7%	5.2%

Q16. Development Now and In the Future: Several statements about the future of Lawrence and the Unincorporated Area of Douglas County are listed below. Using a scale from "1" to "5", where "1" means "Strongly AGREE" and "5" means "Strongly DISAGREE", please indicate your level of agreement with the following: (Without "Don't Know")

N=1046	Q19. H	ow long have yo	ou lived in Lawro	ence/Douglas Cor	unty?	Q22. Do you own home	Total	
	0 - 2 years	3 - 5 years	6 - 10 years	11 - 20 years	21 years or more	Own	Rent	
Q16g. I would like to see developm	nent that includes a	a better mix of u	ses in order to li	ive, work, and pla	ny in close proxin	nity.		
Strongly agree	27.1%	40.6%	28.8%	29.8%	28.0%	27.4%	38.4%	29.3%
Agree	44.3%	37.7%	39.6%	42.1%	44.2%	43.9%	37.2%	42.8%
Neutral	24.3%	17.4%	26.1%	22.2%	22.8%	23.0%	21.5%	22.8%
Disagree	1.4%	4.3%	3.6%	4.4%	2.7%	3.3%	2.3%	3.2%
Strongly disagree	2.9%	0.0%	1.8%	1.6%	2.3%	2.3%	0.6%	2.0%

Q17. From the following list, please check ALL the reasons that make it difficult for you to participate in public discussions about the future of Lawrence and the Unincorporated Area of Douglas County. (Check all that apply)

N=1046	Q19. H	ow long have yo	ou lived in Lawr	ence/Douglas Cou	anty?	Q22. Do you owr home	Total	
	0 - 2 years	3 - 5 years	6 - 10 years	11 - 20 years	21 years or more	Own	Rent	
Q17a. The reasons that make it di	fficult for you to pa	articipate in publ	ic discussions al	bout the future of	Lawrence and the	e Unincorporated A	rea of Douglas Co	ounty.
Not enough time	50.7%	58.0%	45.9%	53.5%	38.3%	44.1%	50.9%	44.6%
Difficult to travel to meetings	9.9%	10.1%	9.0%	9.1%	8.0%	7.9%	12.0%	8.5%
Not sure how to get involved	53.5%	49.3%	44.1%	35.0%	30.5%	33.2%	49.1%	35.6%
Don't believe I can make a difference	11.3%	31.9%	33.3%	32.3%	42.6%	37.4%	30.3%	35.8%
Don't have enough information	50.7%	49.3%	45.9%	39.8%	38.3%	38.6%	52.0%	40.7%
Other	4.2%	5.8%	9.9%	11.8%	14.6%	12.6%	9.7%	12.1%
None Chosen	2.8%	0.0%	2.7%	2.8%	4.7%	4.2%	0.6%	4.5%

Q18. How knowledgeable do you feel you are with the Comprehensive Plan, Horizon 2020?

N=1046	Q19. Ho	ow long have yo	ou lived in Lawr	ence/Douglas Co	unty?	Q22. Do you owr home	Total	
	0 - 2 years	3 - 5 years	6 - 10 years	11 - 20 years	21 years or more	Own	Rent	
Q18. How knowledgeable do you f	eel you are with th	ne Comprehensi	ve Plan, Horizoi	n 2020?				
Very knowledgeable	0.0%	0.0%	0.9%	2.4%	3.2%	2.8%	0.0%	2.3%
Somewhat knowledgeable	8.5%	4.3%	9.0%	23.6%	26.1%	22.3%	14.3%	20.8%
Not sure	7.0%	8.7%	12.6%	11.8%	15.0%	13.1%	12.0%	12.8%
Not knowledgeable	84.5%	87.0%	77.5%	61.4%	53.8%	60.4%	73.1%	62.0%
Don't Know	0.0%	0.0%	0.0%	0.8%	1.9%	1.3%	0.6%	2.1%

Q19. How long have you lived in Lawrence/Douglas County?

N=1046	Q19. H	ow long have yo	ou lived in Lawre	ence/Douglas Co	ounty?		Q22. Do you own or rent your home?			
	0 - 2 years	3 - 5 years	6 - 10 years	11 - 20 years	21 years or more	Own	Rent			
Q19. How long have you live	d in Lawrence/Douglas	County?								
0 - 2 years	100.0%	0.0%	0.0%	0.0%	0.0%	3.4%	23.7%	6.9%		
3 - 5 years	0.0%	100.0%	0.0%	0.0%	0.0%	4.1%	19.7%	6.7%		
6 - 10 years	0.0%	0.0%	100.0%	0.0%	0.0%	10.4%	12.7%	10.7%		
11 - 20 years	0.0%	0.0%	0.0%	100.0%	0.0%	26.3%	16.8%	24.6%		
21 years or more	0.0%	0.0%	0.0%	0.0%	100.0%	55.8%	27.2%	51.1%		

Q21. What is your age?

N=1046	Q19. H	ow long have yo	ou lived in Lawr	ence/Douglas Co	unty?	Q22. Do you owr home	Total	
	0 - 2 years	3 - 5 years	6 - 10 years	11 - 20 years	21 years or more	Own	Rent	
Q21. What is your age?								
Under 35 years	45.7%	49.3%	29.4%	14.6%	6.0%	9.5%	49.7%	16.3%
35 - 44 years	18.6%	17.4%	25.7%	33.9%	8.8%	18.5%	16.0%	18.1%
45 - 54 years	14.3%	14.5%	23.9%	28.0%	26.0%	26.4%	16.0%	24.6%
55 - 64 years	15.7%	11.6%	10.1%	14.6%	26.0%	21.4%	11.4%	19.8%
65 - 74 years	4.3%	5.8%	5.5%	6.3%	21.3%	16.1%	2.3%	13.7%
75+ years	1.4%	1.4%	5.5%	2.8%	11.9%	8.2%	4.6%	7.5%

Q22. Do you own or rent your home?

N=1046	O10 H	ow long hove we	u lived in Lour	ence/Douglas Co	unty?	Q22. Do you ow hom		Total
-	Q19.11	ow long have yo	du iived iii Lawi	ence/Douglas Co	21 years or	HOIII	<u> </u>	Total
-	0 - 2 years	3 - 5 years	6 - 10 years	11 - 20 years	more	Own	Rent	
Q22. Do you own or rent your home	?							
Own	41.4%	50.7%	80.2%	88.5%	91.0%	100.0%	0.0%	83.0%
Rent	58.6%	49.3%	19.8%	11.5%	9.0%	0.0%	100.0%	17.0%

Q23. Which of the following best describes your home?

N=1046	Q19. H	ow long have yo	ou lived in Lawre	ence/Douglas Co	unty?	Q22. Do you owr home	-	Total
	0 - 2 years	3 - 5 years	6 - 10 years	11 - 20 years	21 years or more	Own	Rent	
Q23. Which of the following best d	escribes your hon	ne?						
Single family	55.7%	59.4%	80.2%	85.4%	89.1%	94.2%	28.6%	83.0%
Duplex/triplex	15.7%	15.9%	12.6%	7.5%	5.7%	3.7%	30.9%	8.3%
Apartment/condo	27.1%	24.6%	6.3%	6.3%	3.8%	1.4%	38.3%	7.7%
Mobile home	1.4%	0.0%	0.9%	0.8%	1.3%	0.7%	2.3%	1.1%

Q25. Would you say your total annual household income is:

N=1046	Q19. H	ow long have yo	ou lived in Lawro	ence/Douglas Co	ounty?	Q22. Do you owr home	•	Total
	0 - 2 years	3 - 5 years	6 - 10 years	11 - 20 years	21 years or more	Own	Rent	
Q25. Would you say your total annu	ual household inco	ome is:						
Under 25,000	19.1%	12.3%	10.7%	5.4%	8.0%	3.9%	29.5%	8.7%
\$25,000 - \$49,999	22.1%	33.8%	11.7%	13.8%	18.2%	13.8%	35.8%	17.8%
\$50,000 - \$74,999	20.6%	13.8%	17.5%	17.9%	19.6%	18.5%	19.7%	18.6%
\$75,000 - \$99,999	11.8%	15.4%	19.4%	19.2%	22.3%	22.3%	9.2%	20.0%
\$100,000 - \$149,999	16.2%	12.3%	23.3%	26.3%	20.4%	25.1%	4.6%	21.4%
\$150,000 or more	10.3%	12.3%	17.5%	17.5%	11.5%	16.3%	1.2%	13.5%

Q26. Your gender:

N=1046	Q22. Do you own or rent your Q19. How long have you lived in Lawrence/Douglas County? home?						Total	
	0 - 2 years	3 - 5 years	6 - 10 years	11 - 20 years	21 years or more	Own	Rent	
Q26. Your gender:								
Male	50.0%	40.0%	59.6%	43.6%	49.1%	49.7%	42.4%	48.4%
Female	50.0%	60.0%	40.4%	56.4%	50.9%	50.3%	57.6%	51.6%

Q27. Are you or other members of your household of Hispanic, Latino, or Spanish ancestry?

N=1046	O19. H	ow long have v	ou lived in Lawı	rence/Douglas Co	ounty?	Q22. Do you ow		Total
	0 - 2 years	3 - 5 years	6 - 10 years	11 - 20 years	21 years or more	Own	Rent	
Q27. Are you or other members of	your household o	f Hispanic, Latin	no, or Spanish a	ncestry?				
Yes	7.1%	2.9%	7.3%	6.5%	2.7%	3.6%	8.6%	4.4%
No	92.9%	97.1%	92.7%	93.5%	97.3%	96.4%	91.4%	95.6%

Q28. Which of the following best describes your race? (Without "Not Provided)

N=1046	Q19. H	ow long have yo	ou lived in Lawro	ence/Douglas Cor	unty?	Q22. Do you owr home	•	Total
	0 - 2 years	3 - 5 years	6 - 10 years	11 - 20 years	21 years or more	Own	Rent	
Q28. Which of the following best	describes your race	<u>e?</u>						
African American (Non- Hispanic)	1.4%	0.0%	0.9%	0.4%	1.7%	0.9%	2.3%	1.2%
White (Non-Hispanic)	84.5%	85.5%	89.2%	91.3%	91.9%	91.9%	85.1%	90.4%
Native American	5.6%	1.4%	0.9%	2.8%	2.3%	1.9%	4.6%	2.4%
Asian/Pacific Islander	8.5%	5.8%	3.6%	1.6%	0.4%	1.4%	4.6%	1.9%
Other	4.2%	4.3%	2.7%	3.1%	2.7%	2.3%	5.7%	3.0%

Q29. What is your current employment status?

N=1046	Q19. H	ow long have yo	ou lived in Lawre	ence/Douglas Co	ounty?	Q22. Do you owr home	•	Total
	0 - 2 years	3 - 5 years	6 - 10 years	11 - 20 years	21 years or more	Own	Rent	
Q29. What is your current employed	ment status?							
Full time employment	61.4%	59.4%	72.5%	73.0%	55.2%	62.2%	62.4%	62.2%
Part time employment	8.6%	20.3%	7.3%	11.1%	10.3%	9.2%	17.3%	10.8%
Full-time student	5.7%	8.7%	0.0%	0.8%	0.2%	0.4%	5.8%	1.3%
Full-time homemaker	7.1%	2.9%	1.8%	2.8%	2.7%	3.4%	0.6%	2.9%
Unemployed	7.1%	0.0%	3.7%	2.8%	2.5%	2.4%	5.2%	2.8%
Retired	10.0%	8.7%	14.7%	9.5%	29.1%	22.4%	8.7%	20.0%

Q30. Where do you work?

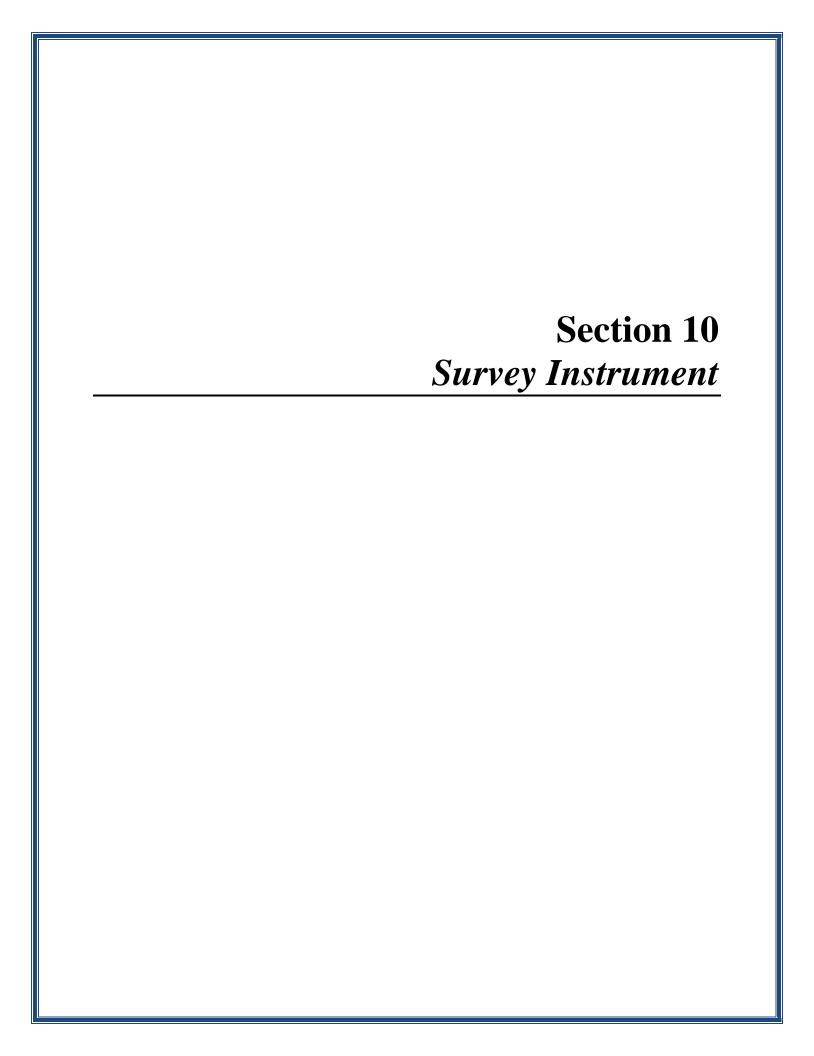
N=756	Q19. H	ow long have yo	ou lived in Lawr	ence/Douglas Cou	unty?	Q22. Do you owr home	•	Total
	0 - 2 years	3 - 5 years	6 - 10 years	11 - 20 years	21 years or more	Own	Rent	
Q30. Where do you work?								
City of Lawrence	61.2%	52.7%	52.9%	62.7%	66.1%	60.3%	68.8%	61.6%
Douglas County outside of the City of Lawrence	0.0%	9.1%	5.7%	4.7%	10.5%	8.8%	2.2%	7.5%
KC Metro area	10.2%	5.5%	13.8%	15.1%	11.4%	13.4%	8.0%	12.7%
Topeka Metro area	16.3%	18.2%	14.9%	13.2%	7.6%	11.9%	9.4%	11.5%
Other	20.4%	18.2%	16.1%	9.9%	10.5%	12.3%	13.0%	12.4%

Q31. Which of the following best fits the type of work you do?

N=756	Q19. H	ow long have yo	ou lived in Lawre	ence/Douglas Cou	unty?	Q22. Do you owr home		Total
	0 - 2 years	3 - 5 years	6 - 10 years	11 - 20 years	21 years or more	Own	Rent	
Q31. Which of the following best	fits the type of wor	rk you do?						
Agriculture	0.0%	3.6%	2.3%	0.5%	3.5%	2.6%	0.7%	2.2%
Administrative or Support	2.0%	3.6%	6.9%	6.1%	6.7%	6.3%	5.1%	6.0%
Construction	0.0%	0.0%	1.1%	2.4%	4.1%	3.3%	0.0%	2.6%
Manufacturing	6.1%	1.8%	3.4%	3.8%	5.0%	4.3%	4.3%	4.4%
Wholesale Trade	0.0%	0.0%	0.0%	0.5%	0.3%	0.3%	0.0%	0.3%
Food, Hospitality, Entertainment	4.1%	5.5%	3.4%	2.4%	3.8%	1.8%	10.1%	3.4%
Retail	6.1%	9.1%	2.3%	2.8%	6.7%	4.6%	8.0%	5.3%
Health Services	10.2%	16.4%	16.1%	17.9%	10.5%	13.1%	16.7%	13.9%
Transportation and Warehousing	6.1%	0.0%	0.0%	0.9%	1.8%	1.5%	1.4%	1.5%
Finance, Insurance, or Real Estate	4.1%	1.8%	4.6%	8.5%	5.8%	6.8%	2.2%	6.0%
Professional Services	8.2%	3.6%	9.2%	9.4%	12.9%	11.3%	7.2%	10.3%
Scientific or Technical Services	8.2%	7.3%	13.8%	8.0%	5.0%	7.0%	8.7%	7.1%

Q31. Which of the following best fits the type of work you do?

N=756	Q19. H	ow long have yo	ou lived in Lawr	ence/Douglas Co	unty?	Q22. Do you owr home	9	Total
	0 - 2 years	3 - 5 years	6 - 10 years	11 - 20 years	21 years or more	Own	Rent	
Q31. Which of the following best f	its the type of wor	k you do? (Co	<u>nt.)</u>					
Educational Services (Preschool-12th grade)	4.1%	7.3%	10.3%	8.5%	10.8%	9.8%	8.0%	9.4%
Educational Services (University/College)	30.6%	25.5%	13.8%	15.1%	9.9%	13.4%	18.1%	14.4%
Government	12.2%	3.6%	3.4%	5.7%	5.6%	6.1%	3.6%	5.7%
Armed Services	2.0%	0.0%	1.1%	0.5%	0.0%	0.5%	0.0%	0.4%
Other	10.2%	18.2%	11.5%	11.3%	12.3%	12.4%	11.6%	12.3%



City of Lawrence/Douglas County Comprehensive Plan Survey

The City of Lawrence and Douglas County would like your opinion regarding updating Horizon 2020, the comprehensive plan for the City of Lawrence and Unincorporated Douglas County. This survey will take approximately 10 minutes to complete and your opinions are very important. YOUR RESPONSES ARE CONFIDENTIAL. When you are finished, please return your survey in the enclosed postage-paid, return-reply envelope. We greatly appreciate your time.

Do you live in the City of Lawrence or the Unincorporated Area of Douglas County?	
(1) City of Lawrence [Please continue with the survey.]	
(2) Unincorporated Area of Douglas County (Rural- Outside City Limits) [Please continue with	
the survey.]	
(3) Neither [Please discontinue the survey. This survey is only for residents of the above areas.]	

1. For each of the following issues in the City of Lawrence and the Unincorporated Area of Douglas County, please rate whether you feel the issue is very important, somewhat important, not sure or not important by circling the number to the right of each issue:

	Issues	Very Important	Somewhat Important	Not Sure	Not Important
A.	Maintaining rural character	1	2	3	4
B.	Preserving historic buildings	1	2	3	4
C.	Revitalization of older city-center neighborhoods	1	2	3	4
D.	Development of the Clinton Lake Area	1	2	3	4
E.	Quality housing for all income groups	1	2	3	4
F.	Walking and biking trails	1	2	3	4
G.	Maintaining community identity	1	2	3	4
H.	Downtown stability	1	2	3	4
l.	Transportation alternatives to the car	1	2	3	4
J.	Availability of arts and cultural opportunities	1	2	3	4
K.	Appearance of multi-family residential developments	1	2	3	4
L.	Incorporating natural areas into development projects	1	2	3	4
M.	Creating employment opportunities	1	2	3	4
N.	Parks, recreation, open space	1	2	3	4
0.	Protecting high value farmland	1	2	3	4
P.	Appearance of commercial areas	1	2	3	4
Q.	Managing future growth	1	2	3	4
R.	Activities and housing for the Retirement Community	1	2	3	4
S.	Other:	1	2	3	4

2.	addressed in t	he City of Lawrer	nce and Unincor	porated Area o	feel are most import important from the feel are most important fr	? [Using the
	1 st :	2 nd :	3 rd :	4 th :	NONE	

3. Community Vision. Several statements about the future of Lawrence and the Unincorporated Area of Douglas County are listed below. Using a scale from 1 to 5, where 1 means "Strongly AGREE" and 5 means "Strongly DISAGREE", please indicate your level of agreement with the following:

	The future should include the following:	Strongly Agree	Agree	Neutral	Disagree	Strongly Disagree
A.	A stronger community identity	1	2	3	4	5
В.	More attractive city entrances	1	2	3	4	5
C.	More parks and open space	1	2	3	4	5
D.	More sidewalks, walking paths, and trails	1	2	3	4	5
E.	More bicycle paths and routes	1	2	3	4	5
F.	More restaurants, entertainment and cultural activities downtown	1	2	3	4	5
G.	More housing in and around downtown	1	2	3	4	5
H.	More affordable housing within the City	1	2	3	4	5
I.	More employment opportunities	1	2	3	4	5
J.	Better protection of natural resources	1	2	3	4	5
K.	Expanded public transportation	1	2	3	4	5
L.	More recreational opportunities around Clinton Lake	1	2	3	4	5
M.	More activities for teenagers	1	2	3	4	5
N.	More activities for seniors	1	2	3	4	5
0.	Improved access to local foods	1	2	3	4	5
P.	Better management of growth	1	2	3	4	5
Q.	Maintaining the rural character of the County	1	2	3	4	5
R.	New or expanded conference space	1	2	3	4	5
S.	Multi-use neighborhoods	1	2	3	4	5
T.	Riverfront development with a mix of uses, public-access and activities	1	2	3	4	5
U.	More arts and cultural opportunities	1	2	3	4	5
V.	Development of the communications network (fiber)	1	2	3	4	5
W.	Stronger retirement community	1	2	3	4	5
X.	Other:	1	2	3	4	5

l.	Which FOUR of the stat the FUTURE of the City above in Question #3, pl	of Lawrence a	nd the Unincorp	orated Área of	Douglas County	? [Using the letters
	1 st :	2 nd :	3 rd :	4 th :	_ NONE	

5. Using a scale of 5 to 1, where 5 is a "Major Strength" and 1 is a "Major Weakness", please rate each of the following aspects of life in the City of Lawrence and Unincorporated Areas of Douglas County.

	How would you rate the following	Major Strength	Strength	Neutral	Weakness	Major Weakness
A.	Availability of arts, music and cultural amenities	5	4	3	2	1
В.	Availability of retail choices	5	4	3	2	1
C.	Existing sidewalk network	5	4	3	2	1
D.	Protection of natural resources	5	4	3	2	1
E.	Public transportation	5	4	3	2	1
F.	Character of neighborhoods	5	4	3	2	1
G.	Availability of housing choices	5	4	3	2	1
H.	Availability of parks and open space	5	4	3	2	1
I.	Employment opportunities	5	4	3	2	1
J.	Historic buildings and areas	5	4	3	2	1
K.	Rate of growth	5	4	3	2	1
L.	Unique local identity	5	4	3	2	1
M.	Opportunities for community involvement	5	4	3	2	1
N.	Attention to environmental issues	5	4	3	2	1
0.	Downtown	5	4	3	2	1
P.	Population growth	5	4	3	2	1
Q.	Presence of family farms	5	4	3	2	1
R.	Quality of life	5	4	3	2	1
S.	Existing roadway network	5	4	3	2	1
T.	Other:	5	4	3	2	1

6.	Which FOUR of MAJOR STRENG [Using the letters choices, or circle	STHS in the above in (he City of L	awrence	and Unir	ncorporat	ted Areas of	Douglas C	ounty?
	1 st :		2 nd :	3 rd :		4 th :	NONE		

rate your overall satisfaction with each component on a scale of 5 to 1, where 5 means "Very Satisfied" and 1 means "Very Dissatisfied." Very Very Don't How satisfied are you with: Satisfied Satisfied Neutral Dissatisfied Know from neighborhoods (J) Existing walking and hiking system 8. Which THREE of the components of the City's and County's transportation system do you feel are most important to improve in the City of Lawrence and Unincorporated Areas of Douglas **County?** [Using the letters above in Question #7, please write in the letters below for your 1st, 2nd, and 3rd choices, or circle 'NONE'.] 2nd: 3rd: **NONE** 9. Overall, how satisfied are you with the quality of new residential subdivisions in the City of Lawrence? ____(2) Dissatisfied (5) Very satisfied ____(1) Very dissatisfied (4) Satisfied ____(9) Don't know (3) Neutral 10. What is the ONE most important action you feel should be taken to improve new residential **development in the City of Lawrence?** [Please write your recommended action in the space below.] 11. Overall, how satisfied are you with the site layout and architectural design of new commercial development in the City of Lawrence? (2) Dissatisfied (5) Very satisfied ____(1) Very dissatisfied (4) Satisfied (9) Don't know (3) Neutral 12. What is the ONE most important action you feel should be done to improve new commercial **development in the City of Lawrence?** [Please write your recommended action in the space below.]

Several components of the City's and County's transportation system are listed below. Please

13.	Overall, how satisfied are you development in the City of Lawr	with the site layout and architectural design of new industrial rence?
	(5) Very satisfied	(2) Dissatisfied
	(4) Satisfied	(1) Very dissatisfied
	(3) Neutral	(9) Don't know
14.	What is the ONE most import	ant action you feel should be done to improve new industrial
• ••	-	rence? [Please write your recommended action in the space below.]

15. Retail Development: Several statements about the future of Lawrence and the Unincorporated Area of Douglas County are listed below. Using a scale from 1 to 5, where 1 means "Strongly AGREE" and 5 means "Strongly DISAGREE", please indicate your level of agreement with the following:

	Retail Development	Strongly Agree	Agree	Neutral	Disagree	Strongly Disagree
A.	The expansion of retail development should be supported in the downtown area.	1	2	3	4	5
B.	Future retail development should primarily be located at the intersection of main streets.	1	2	3	4	5
C.	Future retail development should be located in small centers in new and existing neighborhoods.	1	2	3	4	5
D.	Available retail space should be utilized before building new retail buildings.	1	2	3	4	5

16. Development Now and In the Future: Several statements about the future of Lawrence and the Unincorporated Area of Douglas County are listed below. Using a scale from 1 to 5, where 1 means "Strongly AGREE" and 5 means "Strongly DISAGREE", please indicate your level of agreement with the following:

	Development	Strongly Agree	Agree	Neutral	Disagree	Strongly Disagree
A.	I would like to see agricultural uses maintained in the County.	1	2	3	4	5
B.	I would like to see major development directed inside the City limits.	1	2	3	4	5
C.	I would like to see more shopping opportunities in or near my neighborhood.	1	2	3	4	5
D.	I would like to see more employment centers located near my home.	1	2	3	4	5
E.	I would like to see a modest increase in height of development if it means less expansion of the City out into the County.	1	2	3	4	5
F.	I would like to see Downtown accommodate more development.	1	2	3	4	5
G.	I would like to see development that includes a better mix of uses in order to live, work, and play in close proximity.	1	2	3	4	5

17.	From the following list, please check ALL the reasons that make it difficult for you to participate in public discussions about the future of Lawrence and the Unincorporated Area of Douglas County. (Check all that apply.)
	(1) Not enough time(4) Don't believe I can make a difference
	(2) Difficult to travel to meetings(5) Don't have enough information
	(3) Not sure how to get involved(6) Other (Please specify)
18.	How knowledgeable do you feel you are with the Comprehensive Plan, Horizon 2020?(1) Very knowledgeable(3) Not sure
	(2) Somewhat knowledgeable(4) Not knowledgeable
<u>DI</u>	EMOGRAPHICS. The following information will help us better understand the needs of our community.
19.	How long have you lived in Lawrence/Douglas County?
	(1) 0-2 years(4) 11-20 years
	(2) 3-5 years(5) 21 years or more
	(3) 6-10 years
20.	How many persons living in your household (counting yourself), are?
	Under age 10 Ages 25-34 Ages 55-64
	Ages 10-19 Ages 35-44 Ages 65-74
	Ages 20-24 Ages 45-54 Ages 75+
21.	What is your age?
	(1) under 35 years(4) 55-64 years
	(2) 35-44 years(5) 65-74 years
	(3) 45-54 years(6) 75+ years
22.	Do you own or rent your home?
	(1) Own(2) Rent
23.	Which of the following best describes your home?
	(1) Single family(3) Apartment/condo (2) Duplex/triplex(4) Mobile home
	(2) Duplex triplex
24.	What is your zip code?
25.	Would you say your total annual household income is:
	(1) Under \$25,000(4) \$75,000 to \$99,999
	(2) \$25,000 to \$49,999(5) \$100,000 to \$149,999
	(3) \$50,000 to \$74,999(6) \$150,000 or more
26.	Your gender:(1) Male(2) Female
27.	Are you or other members of your household of Hispanic, Latino, or Spanish ancestry?(1) Yes(2) No

28.	Which of the following best describes your race? (Check all that apply.)(1) African American (Non-Hispanic)(4) Asian/Pacific Islander					
	(2) White (Non-Hispanic)	(5) Other:				
	(3) Native American					
29.	What is your current employment statu					
	(1) Full time employment(2) Part time employment(3) Full-time student [skip to Q31](4) Full-time homemaker [skip to Q31]					
30.	Where do you work? (if employed)(1) City of Lawrence(2) Douglas County outside of the City(3) KC Metro Area(4) Topeka Metro Area(5) Other (Please specify)	of Lawrence				
31.	Which of the following best fits the type(01) Agriculture	e of work you do? [Read list, check ONE](10) Finance, Insurance, or Real Estate				
	(02) Administrative or Support	(11) Professional Services				
	(03) Construction	(12) Scientific or Technical Services				
	(04) Manufacturing	(13) Educational Services(Pre-school-12 th grade)				
	(05) Wholesale Trade	(14) Educational Services(University/College)				
	(06) Food, Hospitality, Entertainment	(15) Government				
	(07) Retail	(16) Armed Services				
	(08) Health Services	(17) Other:				
	(09) Transportation and Warehousing					

The City of Lawrence and Unincorporated Area of Douglas County thank you for your time!

If you would like to be involved in public discussions about the future of the Lawrence and the Unincorporated Area of Douglas County, please sign up on the project website, http://www.lawrenceks.org/pds/horizon-2020-update-process to receive email updates.

Please return your completed survey in the enclosed postage-paid envelope addressed to: ETC Institute, 725 W. Frontier Circle, Olathe, KS 66061

Your responses will remain completely confidential. The address information printed to the right will ONLY be used to help identify areas with special interests.



City of Lawrence Douglas County



April 2014

Dear City of Lawrence or Unincorporated Douglas County Resident,

The City of Lawrence and Douglas County are currently updating *Horizon 2020*, the long range comprehensive plan for the area. A cornerstone of the planning effort is citizen input and involvement, including the enclosed survey. <u>Your household was one of a limited number selected at random to receive this survey</u>, therefore it is very important that you participate.

We appreciate your time. We realize that this survey will take approximately 10-15 minutes to complete, but each question is important. The time you invest in completing this survey will aid the City of Lawrence and Douglas County in taking a resident-driven approach to making decisions that will enrich the future of our community and positively affect the lives of its residents.

Please return your completed survey within the next two weeks. We have selected ETC Institute, an independent consulting company, as our partner to administer this survey. They will compile the data received and present the results to the *Horizon 2020 Steering Committee*. Your responses will remain confidential. Please return your completed survey in the enclosed postage-paid envelope addressed to ETC Institute, 725 W. Frontier Circle, Olathe, KS 66061. If you prefer to take the survey over the web, the address is: www.Horizon2020survey.org.

If you have any questions, please feel free to contact Jeff Crick, Planner II with the Lawrence/Douglas County Planning Office at 785-832-3163 or at CompPlanUpdate@lawrenceks.org. The survey is a tool that will benefit all residents. Please take this opportunity to let your voice be heard!

Thank you in advance for your participation.

Sincerely,

Mike Amyx, Mayor

Lawrence City Commission

mile 1

Co-chair, Horizon 2020 Steering Committee

Nancy Theliman, Commissioner

Douglas County Commission

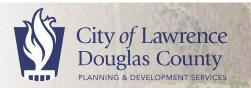
Co-chair, Horizon 2020 Steering Committee

Open House Survey Results



Comprehensive Plan Update









Locations

Lawrence High School

April 16, 2014

Lawrence City Hall

April 29, 2014

Lecompton Community Building

May 7, 2014

Lawrence Aquatics Center

May 29, 2014

Baldwin City: Lumberyard Arts Center

June 4, 2014

Eudora Recreation Center

June 19, 2014

Douglas County Courthouse

June 30, 2014

Douglas County Fairgrounds

July 16, 2014

Responses

Paper

89

Online

284







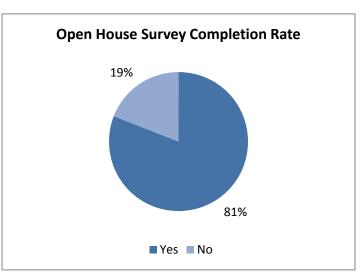




Executive Summary

Overview

From April to July 2014, the Horizon 2020 Steering Committee and the Lawrence – Douglas County Planning staff conducted a series of Open House forums throughout the county. Additionally, the survey that was provided at the Open House forums was made available online from May 28th to August 1st. This Open House Survey was not made available online at the same time as the ETC Survey to eliminate conflicts with obtaining responses for the ETC Survey.



The Open House Survey was designed to

obtain more open-ended responses, and to provide the community a space to write-in their ideas, concepts, and thoughts about the future of Lawrence and Douglas County. An addendum was specifically added for meetings that were outside of the City of Lawrence to specifically gain deeper insights and comments about unincorporated Douglas County.

Major Findings

Overall, the results from the Open House Survey and the ETC Survey are very similar in their findings. Some of the major topics from the Open House Survey include:

- Jobs & creating employment opportunities
- Maintaining agriculture & farming in rural Douglas County
- o Managing future urban growth
- o Protection of natural resources
- o Safety of Pedestrians and Bicyclists throughout the community
- o Sidewalks & Walking Trails
- Stability of Downtown Lawrence

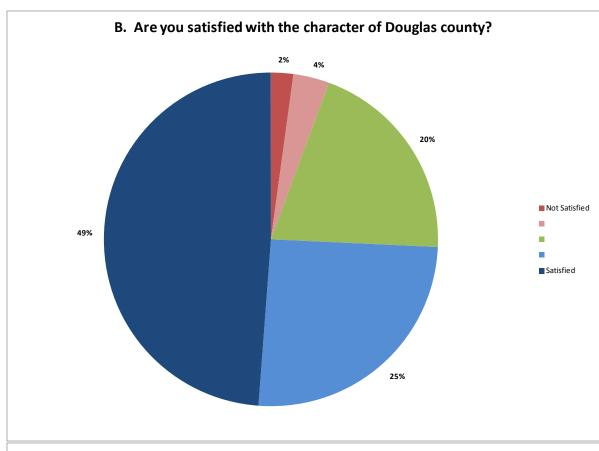


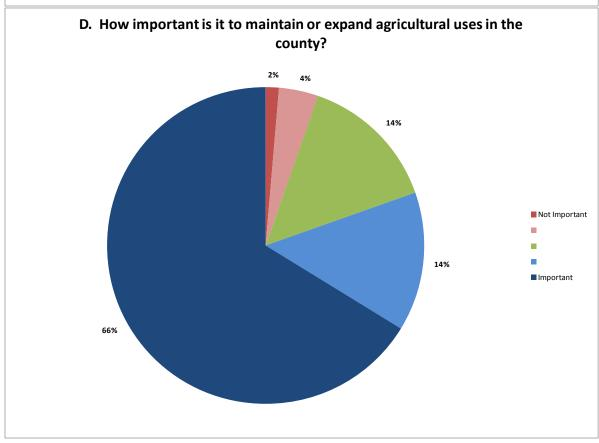
Appendix

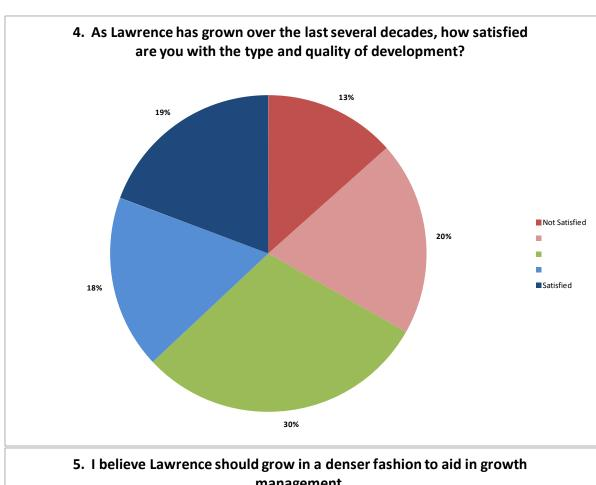
- 1. Open House Results Graphs
- 2. Open House Survey Responses
- 3. Survey Instrument & Survey Boards

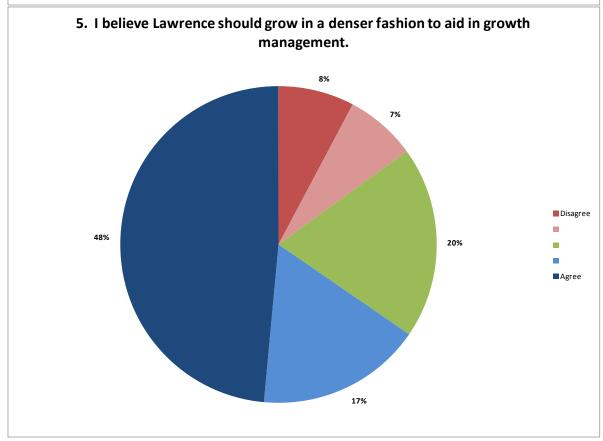
1. Open House Results Graphs

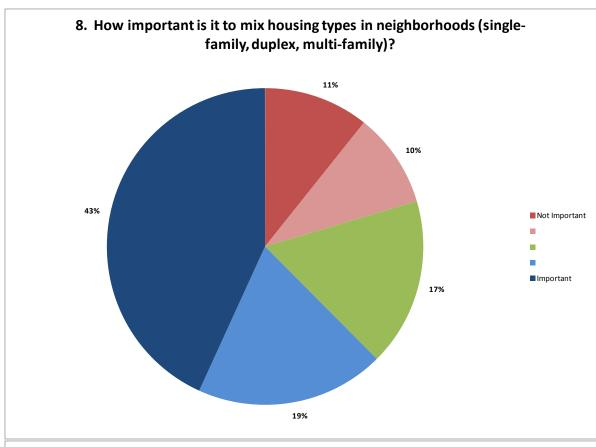
Graphs start on next page.

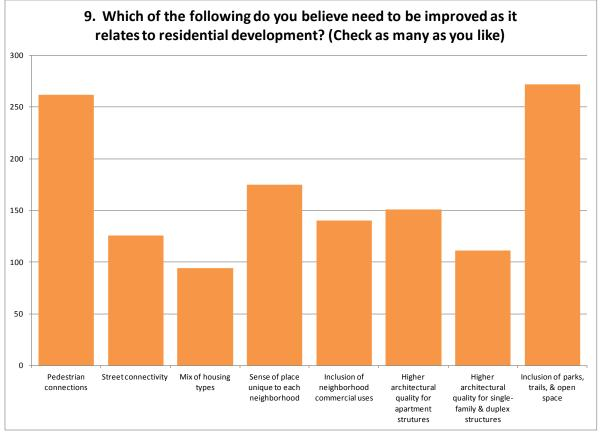


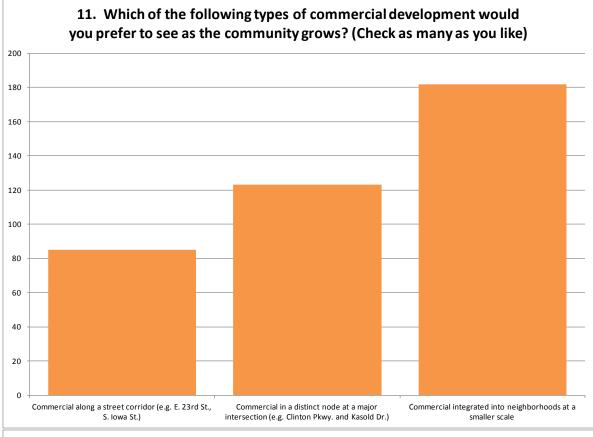


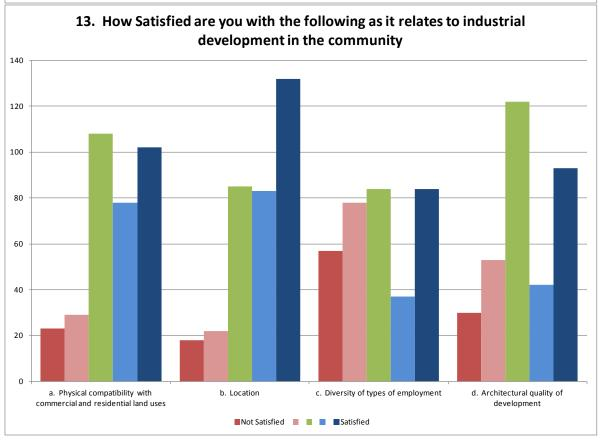




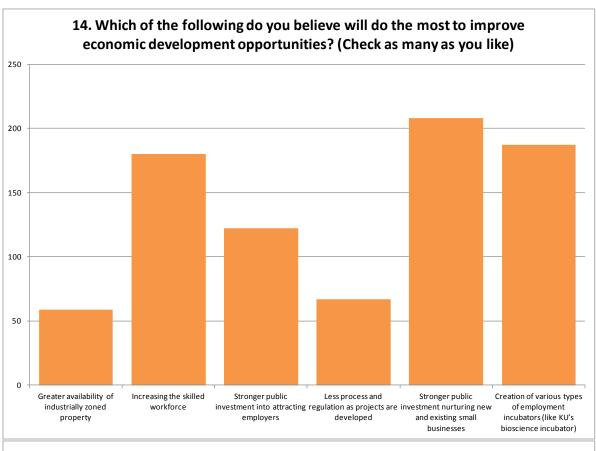


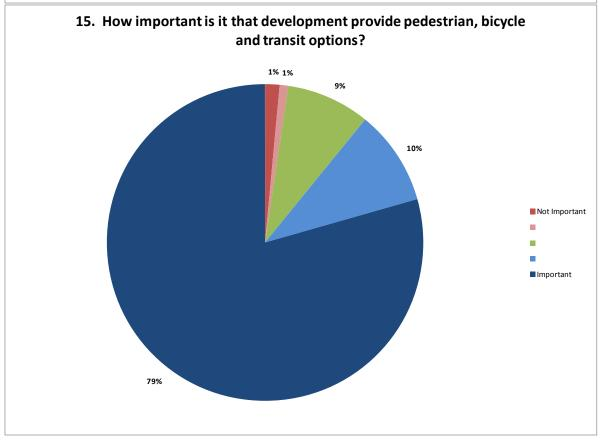




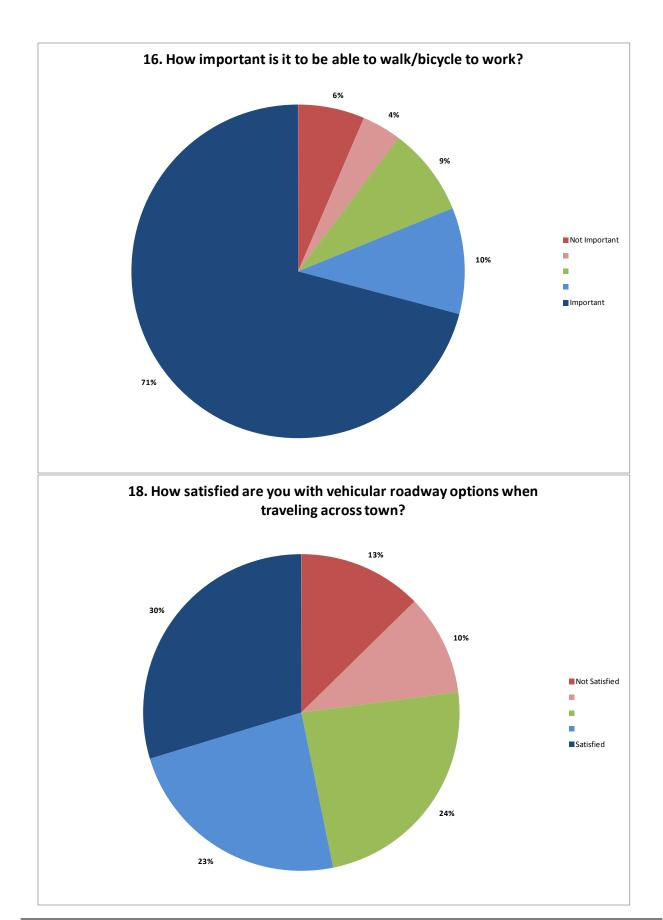


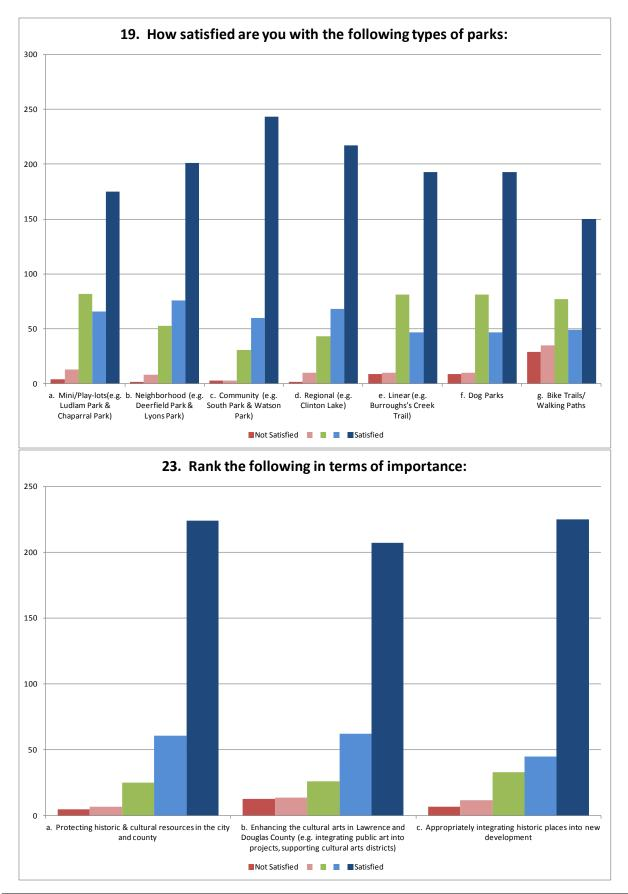


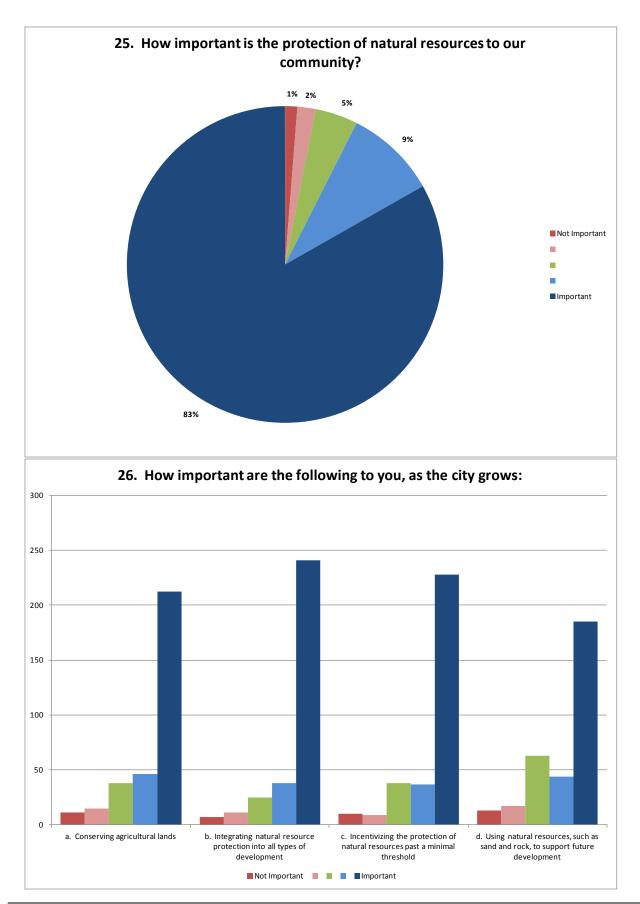


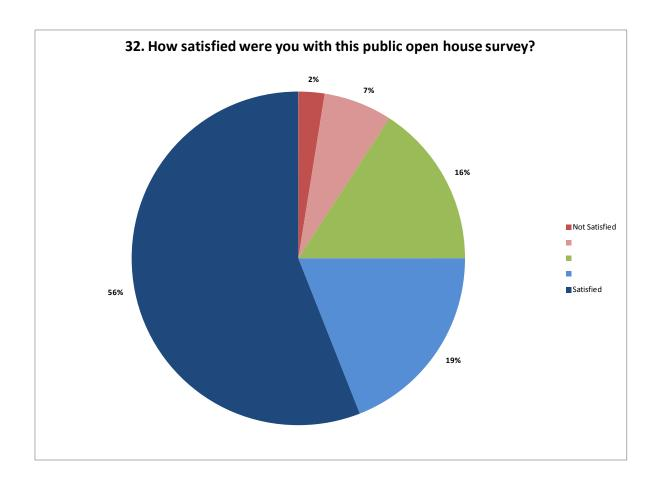












2. Open House Survey Responses

A. How would you describe the character of Douglas County?

- 1 college town
- 2 buckling under the fear caused by the City

3

4

- 5 rural and slowly urbanizing
- 6 Eclectic medium sized county.
- 7 Community Centered
- 8 nice county, although not enough jobs
- 9 Friendly
- 10 Reasonably good with a mix of urban, farms and open space.
- 11 The Ag Machine
- 12 Europeanized tallgrass prairie
- 13 suburban
- 14 Quirky

15

- 16 very political
- 17 farm oriented
- 18 Fair minded, interested in equality without sacrifice.
- 19 open

20

21 Meets government definition of rural area, except for Lawence; has a rural (small town/agricultural feel in most areas with a metropolitan feel and governement designation in Lawrence.

22

- 23 Douglas County doesn't have an identifiable character. It is simply a composit of the cities and rural areas therein.
- 24 Douglas County is a diverse county with a mix of agricultural, rural and urban land uses. However, Lawrence must continue to grow as we are lagging on economic development and job growth.
- 25 Small town surrounded by open space.

26

- 27 eclectic, smart and friendly An open and engaged community
- 28 Fair
- Douglas County is a great place to live, but it is overshadowed by the city and KU.
- 30 Transitional
- 31 Historic, many generations of families still living here from settlement days, farm oriented, 20th century appearance
- 32 Much more rural and conservative than the city of Lawrence, typical small towns and farm families mixed with people that are really city people wanting to live the country experience.
- 33 Green rolling hills interspersed with farm land and riparian areas. Primarily rural.
- 34 Suburban Agriculture
- 35 Clean, natural
- 36 forward thinking, the diamond of Kansas
- 37 Domiated by a government that tries to be all things to all people, and which therefore fails at most.
- 38 Douglas County has a diverse population that celebrates that diversity. We have strong

neighborhoods and strong communities of all kinds. 39 Cars/trucks, guns, farm chemicals rule. 40 41 42 Good mix of rural and recreational opportunities 43 Spots of rural beauty gradually being consumed by urban sprawl. 44 45 A unique mix of rural and urban influences. 46 Too much sprawl. Attractive mix of ag, woodland/brush, ravine, Historic significance. 47 Liveable. 48 Rural / City Clannish 49 50 51 52 Rural county with a moderately large city. 53 Outside Lawrence it is a bit thin. 54 55 Irresponsible growth 56 57 Beautiful and diverse 58 Typical rural America 59 Douglas County has a balance of rural and urban elements. It's largest city and county seat, Lawrence, is a college town with many unique qualities. It is also increasingly a bedroom county, with many citizens commuting for work to nearby KC and Topeka. 60 Incestuous, good-ol-boy, inbred, developer, realtor & chambercrat driven, controlled by the "12 families who really run Lawrence" 61 Generally supportive 62 Clean, safe, friendly 63 64 Rural 65 Rural with strong small cities. 66 It is a place that includes Lawrence. It seems nice that it's not overrun with large agriculture operations. 68 69 70 Typical Kansas 71 rural, pastoral, beautiful 72 Rural traditional but appealing to no traditional residents 73 74 75 Too many people. (Doesn't "character" usually refer to people's personality and values?) 76 mixture of rural and suburban; the suburban part is getting too much like Johnson County--too many strip malls, malls. 77 Expensive 78 Beautiful rolling hills, many trees, and still a good amount of agriculture.



79 A beautiful place to live with wonderful people.

80 Mostly rural with three small towns

- 81 Smart Bohemians who like alternative music, food, and lifestyles
- 82 Friendly
- 83 Northeast and East of Iowa St. need's reviving with the city's help. Those resident's deserve to have nieghborhoods that are up to par with the west side of town. West side is thriving.
- 84 anti growth gives in to special interest
- 85 Socialist
- the kingdom of heaven shrouded in pollution, fluoride, pesticides, and genetecially engineered foods.
- 87 Liberal, tax and spend, taxation and spending out of control
- 88 Eclectic
- 89 Politically Democratic. We have a great manager and the board is well balanced and sensitive to social needs and ecology as well as careful with spending tax payer money. Roads are will maintained and the county and city cooperate well.

90

- 91 Progressive, inclusive and caring
- 92 Good mix between rural and urban
- 93 The county that Lawrence is in. Ex-hippies in the country.
- 94 Driven by developers

95

- 96 Diverse, very Midwestern, stalwart
- 97 Liberal. A little stunted in growth. Lots of dissention toward change.
- 98 Good mix of rural, suburban, town. Progressive, attractive, broad minded, everyone can find their place. Living in rural areas can feel disconnected with Lawrence, which is in many ways the center of Douglas County.
- 99 A good place to live

100101

- 102 Open to new ideas that seem to fit the needs and priorities of the county at large.
- 103 Unique, a bit dirty and unkept, a little too proud of its Liberal reputation, struggling economically
- 104 Douglas county has a lot of community cooperation and independence through agriculture.
- 105 Just as it should be..rural. Hard working farmers making the most of it.
- 106 I don't leave the city of Lawrence often. And when I do it is usually to go to another county or state, not to the rest of Douglas County. This is probably my loss. I did go once or twice on the farm tour and that was great.
- 107 Welcoming, with diversity including arts, music, reading, and country

108109

110 Suburban

- Hugely independent, strongly connected to the land, the earth and the elements; strong sense of ethics and loyalty to family
- 112 good blend of rural & urban development
- 113 Pastoral with limited commercial use and proper mix of residential areas
- 114 semi-urban
- Douglas County is a unique community, serving as both a "bedroom" community to Kansas City and Topeka, acting as a university town, and preserving a substantial amount of "small town" character.
- evolving to address urban sprawl, highway expansion, suburban development and agricultural diversity

117	Diverse
118	
119	Family friendly & conservation minded
120	
121	
122	It is a rural-suburban mix
123	Laid back, attractive, sufficiently commercial, nice communities, accessible services
124	
125	Unique; progressive
126	
127	Fresh
128	agricultural, 4H focused beautiful (Vinland Valley)
129	A suburban and ag mixture
130	Vibrant
131	Eclectic - mix of college, elderly, urban hipster, rural conservative.
132	It has a wide variety of activities and kind people
133	Rural with one "large" town -
134	Changing and not necessarily for the good.
135	enanging and necessarily for the good.
136	constantly in state of cover up, catering to ku
137	Small town feel, nostalgic
138	Unsure
139	Interested in intelligent and creative pursuits and as well as offerings to that end. Preservation of
	the past.
140	It is better maintained than some places in this state.
141	Don't know
142	Nice combination urban and rural with excellent soil for food production
143	Fragmented, not unified in purpose. Driven by the development community.
144	Politically and morally corrupt
145	Largely rural except for the Lawrence metropolitan area and growing smaller towns
146	influenced by bio-region historically and by Lawrence as the primary urban centerstrong
	contrast of Lawrence/Baldwin City with smaller towns in income/political perspective
147	Rustic Kansas
	good cultural quality of life with rural nature
149	Book saltala, danit, or me market a masket
150	
151	Pretty good but could be better.
152	eclectic community
153	Douglas County consists of the vibrant City of Lawrence, and a few smaller towns, surrounded by
133	primarily open spaces dedicated mostly to agricultural practices. I think it's unfortuate that the
	ECO-squared process did not succeed in identifying critica
154	200 Squarea process and not succeed in racharying critical
155	o.k.
156	
157	Douglas County has become very urbanized.
158	Vibrant, cultural, traditional
159	Slowly but surely become the all star cookie cutter bedroom community.
160	Less and less farming and more rural residental
TOO	Less and less faithing and more fural residental



- 161 Beautiful, tree covered hills and valleys; unlike what most of the rest of the country when they think of Kansas.
- 162 Community-oriented
- 163 excellent
- 164 mix of urban and rural.

165

- 166 unsure/no opinion
- 167 Peaceful.
- 168 Warm, open and inviting
- 169 Average Americana
- 170 Dynamic
- 171 Too busy for a country setting.

172

- 173 very good
- 174 A nice place to live but not really offering worthwhile employment opportunities
- 175 Dependent on academic agenda.

176

- 177 It is a community-centered area, even outside the city limits.
- 178 vibrant

179

- 180 a nice mix of ag and commercial
- 181 decent
- 182 behind on park and nature area improvement
- Define your terms in describing Douglas County. Is it just the unincorporated areas of the county or does it include the city of Lawrence? By itself Douglas County does not come across as progressive and seems to lack leadership.
- 184 A county consisting of very diverse populations
- 185 rural with some eyesores
- 186 Mix of small town and rural
- 187 Number of small farms with no long range planning
- 188 I am not as familiar with the county overall, but it includes a mix of developed areas, farming, and parks/recreational areas
- Rural, but not too rural. Accessible. Friendly (for the most part). I like the agrarian feel of Douglas County.
- 190 clean, friendly open spaces
- 191 I am not sure how to describe the character of the county. I do like that the county seems to be cleaner than others.
- 192 I would not describe it as unique, it is like other incorporated parts of the region.

193

- 194 rural small-town mix
- 195 Pleasant
- 196 Caring
- 197 Playful, energetic, preparing for the future
- 198 A semi-rural county anchored by a major institution of higher learning
- 199 Community
- 200 Progressive heart in Lawrence but still retaining a solid rural feel outside Lawrence.
- 201 Bedroom communities with some agriculture
- 202 Beautiful rolling hills and some useful agricultural ground, but not a major producer (compared to

- other Kansas counties) of crops.
- 203 Beautiful village, with much going on.
- 204 Accepting of all.
- 205 small town charm that is getting to big
- A community responsive to critical thinking and new ideas., willing to act on progressive proposals tht will serve the most vulnerable as well as those of means.
- 207 familial
- 208 Small town community feel with progessive views.

- As with many counties there often seems to be divergent goals for the primary population center and the unincoporated areas. I believe outsiders often think of Lawrence/KU when they think of DGCO, but this is not entirely accurate.
- 211 Unique
- 212 A progressive mecca in a state drowning in tea.

213214

- 215 happy open minded community
- I think of as semi-rural -- rural enough for those who want to free of the bothers of living in a densely populated area while retaining easy access to the benefits of a densely populated area. I think of most such residents as comparatively affluent.
- 217 A medium size city in a rural county that is becomins suburbanized
- 218 Laid back

219

- 220 Rural, small towns scattered in
- 221 diverse
- 222 eastern side could use quite a lot of paint

223

224 eclectic

225

- Not much of an identity, defined solely by the presence of the city of Lawrence.
- Our county's character is shifting rapidly, primarily urban now and confused about embracing the safe, cloned character of Johnson County while wanting to hold onto the historic places and landscapes we have here.

228

229 I feel that Lawrence is Douglas County and recieves the most attention and growth (although I'm not necessarily interested in growth in Lecompton)

230231

- 232 Diverse insofar as housing an dproperty values. Growing at a moderate pace except for road/highway development
- 233 Very diverse and possalove
- A unique mixture of rural and urban and interestingly culturally diverse, but slow to deal with issues of poverty.

235

- Douglas County is a geographical location that is important because of its history, physical beauty and commitment to diversity and education.
- 237 a good mix of rural and urban areas

- 239 Liberal and open minded.
- 240 Highly attractive to educated, cultured persons
- 241 families that want more space around them

- Liberal, diverse, small town, college town, open-minded, tolerant (when I think of Douglas County I only think of Lawrence)
- 245 small town, local
- 246 Vibrant, creative, diverse, progressive for Kansas
- 247 Struggling to compete with other communities for industries, which employ a number of people in the long-term/not just temp jobs.
- 248 Rural w/ Lawrence @ its core
- 249 Diverse community of people for all walks of life who care about the future of this area. A bit of everything.
- 250 Mixed, rural, urban-lite, politicall and socially moderate, rich in resources agricultural, historical, waterways
- 251 Lawrence has a small town feel but has many amnities of a larger community
- 252 Mix of suburban & ag land
- 253 Mix of urban and rural. City has a small-town feel. Vigoroous exchange of people and ideas 2 location between KC & Topeka & KU.
- 254 An eclertic mix of rural and urban structures, people, and ideas

255

256 Active, Festive, Awesome

257

- 258 Probably same as Lawrence Blue dot in red state cares about the people and the environment
- 259 Progressive, pragmatic, mixed (politically)

260

- 261 Dominated by Lawrence. the smaller communities need to market tourism to Lawrencians
- 262 Rural surrounding small town America

263

Less Portlandic than I would like - too Midwestern for my taste (I'm from and have always live in Lawrence)

265

266

- 267 Friendly but with everything offered in bigger cities. Open-minded to all people (agricultural with a big city flair)
- 268 Finally progressive with traffic problem and bypass
- 269 Basically rural/urban with one metro area (Lawrence)
- 270 Rural, quaint, lacking good paying jobs
- 271 A nice mixture of urban and rural with the urban increasingly encroaching on the rural with sad results
- 272 A growing community that many would like to live
- 273 Combination of farming/rural communities and businesses
- 274 nice mix of urban and rural areas. Recreational area could be better developed. Sometimes we feel like an after thought in Lecompton. River and Lake Development

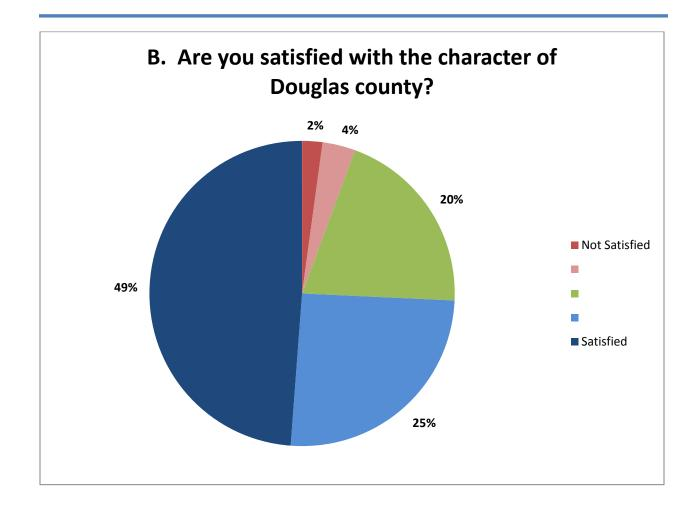
- 276 Mix between farming, college and city
- 277 Bipolar. It is a county where I can live on my quiet private farm at night, work in a research

	university during the day, and then dine in a main-street setting
278	
279	
280	
281	
282	
283	
284	
285	
286	
287	Way better than Johnson County!
288	
289	
290	
291	
292	
293	
294	
295	
296	Progressive, forward looking, livable.
297	
298	Fun, Adventurous, Open Minded
299	Tun, naventarous, open minaea
300	Active, Atheliticy, Fun
301	Great, swell
302	Great, Swell
303	
304	
305	Progressive Kansas college with rural aspects
306	
307	
308	
309	
310	
311	
312	
313	
314	Once you get past the gentrification and sprawl the county is a remarkably nice rural farmland.
315	
316	
317	
318	
319	
320	
321	
322	
323	
324	not sure
J24	HOUSUIC



325	
326	
327	Liberal, open minded, accepting. Intellectual, stimulating, worldly. Diverse, but with a strong sense of community.
328	diverse
329	Unfortunately, sprawling with development.
330	Rural but becoming more urbanized.
331	
332	
333	
334	overbuilt, too little environmental protection, too little concern for quality of life issues and food security
335	
336	Friendly. I love the neighborhoods. I'd like them to continue to grow in walkability and bikeability.
337	
338	
339	
340	Progressive, community oriented, historical
341	
342	rural, agricultural
343	rural, agricultural
344	a blue dot in a red sea
345	
346	
347	
348	A good blend of rural and urban.
349	
350	Lawrence-centric? Highly taxed property relative to surrounding areas?
351	A virbrant environment for physical and intellectual growth.
352	Interesting and Varied
353	
354	
355	Mixture of rural and urban
356	rural / farmland / local / sustainable
357	rural and academic
358	Can't put it into words but it isn't negative.
359	
360	hip and fun with a mix of country
361	
362	
363	
364	
365	
366	
367	
368	Rural diversity with good infrastructure.
369	





C. If you are not satisfied with the character, how would you want to change it?

2 Return more of its independence 3

5 Scale back the future urban growth area

- 6 Ensure that the growth is done in a planned manner that includes the input of all fellow residents.
- 7 Difficult to find good paying jobs and as a homeowner, difficult paying such high taxes
- 8 better wages so people can live comfortably

Satisfied, but concerned about the lose of farm land and open space to creaping sprawal and farmetts.

11 See smaller farms that raise produce for local consumption as opposed to large scale corn

manufacturing. 12 13 create more walking and bicycle connectivity county wide. Concentrate building in city limits. Preserve green areas. Encourage forestation and small scale agriculture. 14 15 16 improve voting persentages 17 less crime 18 More collective actions, less big development leading the way. 19 20 21 Offset change in unincorporated development/emphasis on subsidized gentrified amenity development with emphasiis on better basic infrastructure development, affordable housing for the majority of working households who cannot afford current development. 22 23 I'd like to see it as a connected whole, presenting itself in a way that unifies the towns and unincorporatied areas in a way that people can identify with. 24 Lawrence must continue to work to shed the image that we are hostile to new commercial and residential growth. This misperception is very harmful to our job growth and economic development efforts. 25 26 27 Better street maintanance (for older areas) and create sidewalks on each street that are well maintained (to encourage bike riding and walking within the community). 28 Focus on working together as a community to better ourselves mentally and physically. 29 30 Batter balance 31 Update, get into the 21st century as far as ideas, improvements and presentation 32 There has been a good balance between pro- and no-growth factions for many years, but the pro-development faction seems to have taken over to the point where quality of life and environmental concerns are simply discounted. This trend worries me. 33 34 I would prefer more agriculture built toward serving the needs of our local population and surrounding areas with more produce. 35 36 37 Less security theater, fewer police armored vehicles, fewer police with machine guns, more volunteer opportunites without invasive financial background investigations. 38 39 Increased organic farming practices, more respect and appreciation for bikers and walkers/runners, and diversity of crops. 40 41 42 nothing at this time 43 Limit or eliminate the development of residential property on small acreages, e.g. 5-acre, subdivisions.

45 don't know; just try to maintain.

46 47	Define wild corridors, network of trails, create wild erosion barriers along all streams.
48	Add come batter revine jobs I/II jobs only so to insidens
49 50	Add some better paying jobs. KU jobs only go to insiders.
51	
52	
53	More farm stands, more park/prarie/wetland/wildlife-preserve
54	wore farm stands, more parky prane, wedand, wilding-preserve
55	Stop destroying the natural environment
56	Stop destroying the natural environment
57	
58	
59	
60	It can't be changed, the 'people who run Lawrence & by default Douglas county' wouldn't allow change to upset their \$cheme\$ & dream\$. Been that way since the 1960s
61	Inclusive of more diverse voices
62	Be know for embracing holistic medicinal healing and well-being
63	
64	
65	
66	
67	
68	
69	
70	
71	I would like to see more open space or public space with trails
72	
73	
74	
75	Nomore urban spread.
76	less focus on strip malls and big box stores, more focus on and support for family owned businesses, local businesses, local farms, parks, infrastructure that promotes walking and biking
77	I would stop raising property taxes on the people that actually live here and charge a tax on tenants of all the apartments in this town.
78	Stop the spread of non-agricultural residences outside of the city limits. Stop city sprawl.
79	Less sprawl.
80	I would prefer the county to assist more in reducing the sprawl of housing on the outskirts of Lawrence
81	
82	
83	Revamp the older or rundown parts of the city.
84	expand more growth for industrial
85	Removing fluoride from the water supply. I, and several others, do not like forced medication.
86	Remove fluoride. Label genetically engineered foods - better yet - ban them state wide. If you really wanted to help with dental hygene, you would add iodine to the water supply. Not a
07	neuro-toxic carcinogen. There are no "acceptable levels" for my kids.
87	Stop tax increases and live on a balanced budget.

88	
89	
90	
91	
92	Do not want to see Douglas County or Lawrence as extension of Johnson County.
93	
94	
95	
96	If anything, I would want to broaden our horizons of what is or is not acceptable in our community. At the same time, part of our charm is our small-town feel and I worry that over-expansion threatens that ideology.
97	See a more positive and cooperative attitude within the community.
98	Better fire protection in rural areas, ability to vote in Lawrence City elections if you have a rura Lawrence address.
99	
100	
101	
102	I like the openness, but believe our county is inclined to expect centralized answers to needs at the expense of personal initiatives.
103	I wish people would take better care of their properties in Lawrence. It seems that many
	homeowners and landlords are negligent with the upkeep and appearance of their properties.
	would also like the see our economy begin to thrive one day.
104	I hope to see increased small farms and local producers
105	The property of the control of the c
106	
107	
108	
109	
110	
111	
112	
113	
114	awareness of both the agriculture importance of the county as well as the urban; ag often is
445	considered to be secondary in decisions
115	have a second of facility that Davids County is because taken as County with a large labored
116	have a creeping feeling that Douglas County is becoming Johnson County with a large lake and that is the last thing I want. Better development constraints that work to deliver progress but not "same as" Johnson County
117	
118	
119	
120	
121	
122	Preserve wildlands and farm land
123	Treserve windianas ana farin fana
123 124	
125	
123 126	



127	
128 129	
130	
131	
132	
133	Less focus on Lawrence as "Douglas County" and ensure that resources are channeled towards the rural as well. Less development and sprawl in Lawrence would be smart.
134	Try to think out side the box when it comes to construction and the impact on the traffic, stores and more
135	
136	less catering to ku and more to the residents mire job opportunity with higher pay, less crime, less hiding the crime
137	
138 139	More focus on job creation and less focused on incidental details. Less interest on sprawl, more interest on renewable resources. Better planning and adherence to H2020.
140	Move it out of Kansas
141	
142	
143	Blend rather than compete community mission, goals, and objectives.
144	Remove the city manager
145	Limit the establishment of rural residences that require public safety and utility services
146	increase support of land owners on conservation, increase opportunities for county residents to have access to resources of KU and HINU
147	
148	
149	
150	No genuine planning. The current 20/20 is ignored more than followers . Either follow the plan or do not spend the time to rewrite it.
151	
152	Address the recent increase in crime and homelessness
153	The ECO-squared process did not succeed in identifying critical open spaces that deserve permanent protection.
154	
155	
156	
157	
158	Be more open to growth
159	Restore the downtown to its' once strong economic stature with fewer drinking establishments
160	and more family oriented Fewer homes per acre and ex[panded farmland
161	I would like to see it attract more residents who want to start and grow businesses here.
162	I would like to see it attract more residents who want to start and grow businesses here.
163	
164	
165	
166	unsure



101	we need more commercial, retail, and industrial growth to rebalance the disproportion of taxes
	from homeowners to commercial, at least in the city. We need more options here so that residents don't have to drive out of county to spend their money.
168	
169 170	More growth re industry. More retail - more choices
171 172	Put food store north of river and a hardware store.
173	
174	I want to see the county, city and private sector develop an honest plan with metrics for attracting quality jobs to the area. Everything done to this point is essentially a joke. Lawrence is the most educated community in Kansas. It should be leverage
175	No comment.
176	
177	
178	
179	
180	
181	business zoning within neighborhoods
182	
183	Perhap merge city of Lawrence and Douglas County into one operating form of government.
184	Both city and county elected individuals, including staffs, need to work better together for the good of the entire county.
185 186	Protect greenspace and require industrial projects to incorporate greenspace into their plans
187	Less government in private issues on the farm property
188	
189	
190	
191	
192	I do not want to necessarily change it or leave it the same, I believe that specific uses should be evaluated on a case by case basis.
193	historic sites cleaned up, more outdoor activities
194	more full wage jobs outside of KU
195	I would like for its programs to be more progressive so that they live up to the progressive reputation of the county.
196	
197	More bike paths, less homeless bums
198	Denser commercial development and an end to sprawl - urban growth boundary.
199	
200	
201	More jobs in Douglas Co., so fewer people would commute to Shawnee, Johnson, and Wyandotte
202	
203	See "F"
204	Maintain existing infrastructure
205	less development
206	Not fully satisfied. Need to continue to provide sound reliable informtiwiht a focus on the needs
	of the broader population over the profit oriented developers who, too often determine



	directions, in projecting the future
207208	Too many condos, high rise apartments now that are taking away from the community feel.
209210	We need consistent and clear communication between the various public bodies on goals (i.e.,
211	this update to Horizon 2020). More environmentalism, less commercialism. People come to Lawrence because it is unique and different. If we put a Starbucks, Applebee's, and cookie cutter apartment buildings on every corner then we look just like Johnson County. No thank you.
212	Fewer Mexican restaurants downtown. There are more than enough already.
213	
214215	
216	
217 218	Halt the conversion of prime farm land to other uses and restrict the suburbanization Give back to the common people. Stop building things we don't need (Rec center, Parking Garages, etc)
219	
220	
221	
222223	The numbering of roads outside the city are incomprehensible!
223	
225	
226	More family oriented as opposed to student oriented - cost of living, local businesses, crime prevention, etc.
227	We must do the difficult work of looking far ahead and planning for all the incremental shifts from climate change. This will only happen with political pressure from concerned, engaged citizens since the short election cycles do not reward our elected le
228	
229	I would like to see more activites for young adults/young people in the nature of dirt bike parks, drag strip and other alternative activites - unless you like to drink or hang-out at establishments for small children, what is there to do?
230	
231	
232233	
234	There needs to be less focus on drawing and pleasing people who contribute more economically (the wealthy, students, big businesses) and more on including and supporting those who lose out to economic interests (the inadequately housed, the poor).
235	
236237	I would love to see more public parks and bicycle paths less restrictive development in the rural areas
237	less restrictive development in the rural areas
239	
240	
241	
242	



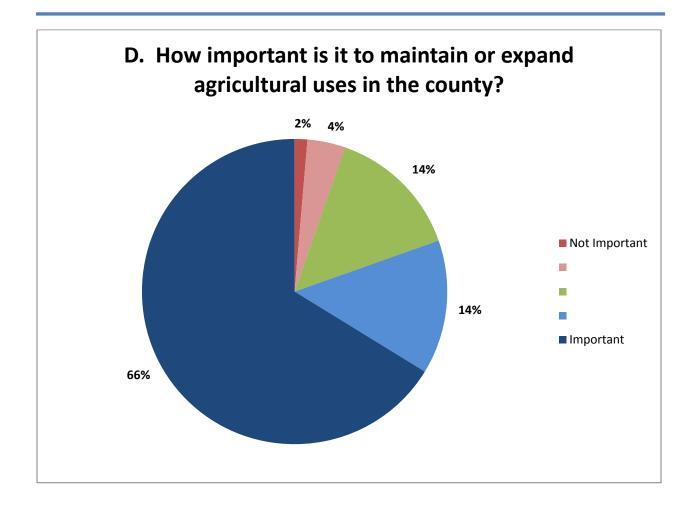
243	Require larger minimum-acreage requirements for the building of houses.
244	Overall, its ok for Kansas. However, have traveled to other places and lived elsewhere it would be nice to have more things to do in the county, while still keeping Lawrence's small town charm
245	
246	More affordable housing, less sprawl/less density unless it is infill, more bicycles and pedestrians improvements- dedicated funding
247	I am concerned for public debt -whys the debt load totally unmanagable?
248	More opportunities for open partnership, not having Lawrence be in a bubble within the county, ex- more county-wide community events
249	Although I'm satisfied w/ most aspects of the character I believe there are several opportunities to work together to enhance and sustain the character of Douglas County
250	Pay more attention to resources - uses and preservation
251	I like the character, I just we can sustain it.
252	, ,
253	
254	
255	
256	Less road construction
257	
258	
259	It would be nice to be more egalitarian, sensitive to the poor and lower class
260	
261	More pedestrian/bike trails, green space, affordable housing
262	Incorporate more connectivity for bicycles and pedestrians
263	
264	More open ideas to change the status quo of a Midwestern city. Install more bike lanes, change traffic laws to encourage bikers. Give incentives to live in and around downtown - develop in East Lawrence. Stop sprawl
265	
266	
267	
268	Be more open to the needs of east side Lawrence
269	More emphasis on Lecompton, Eudora, and Baldwin areas. Recognition as important communities in their own right - not just appendages of Lawrence.
270	Want to see more opportunities for good paying employment for 20-30 year olds
271	less encroachment of the urban into the rural, less agribusiness, more small scale farm food production, more public land in the county
272	
273	More emphasis on small communities and their values.
274	More acknowldgement/attention to rural communities
275	
276	
277	
278	
279	
280	
281	
202	



202	
283	
284	
285	
286	
287	
288	
289	
290	
291	
292	
293	
294	
295	
296	
297	
298	I love it! That's why I live here!
299	Thore is, this of white here.
	Mana bila Anaila bila nankina bila kana
300	More bike trails, bike parking, bike lanes
301	
302	
303	
304	
305	
306	
307	
308	
309	
310	
311	
312	
313	
314	I'm not satisfied with the gentrification and sprawl. There appears to be no planning when
	building in the county, especially south of town.
315	
316	
317	
318	
319	
320	
321	
322	
323	
324	Community dialogue places are needed. So many people are thinking about work, their home life, that we are disconnected from our neighbors. From the time we leave school until we can
	go to the senior center, we get isolated in our homes.
325	
326	
327	I worry that the close mindedness of other parts of Kansas may be seening into the county

328	less crime
329	More vigorous preservation of open space, prime farmland, and rivers and streams.
330	
331	
332	
333	
334	protect areas not yet developed; stop building and attend to questions of water quality and quantity for the future
335	
336	I'd like to slow the traffic within the neighborhoods and increase walking/bike riding infrastructure.
337	
338	
339	
340	
341	
342	Build a stronger, healthier food and agri-biz economy as well as recreational -river rec., bike/hike paths, while preserving native prairie, woodland areas
343	Build a stronger, healthier food and agri-biz economy as well as recreational -river rec., bike/hike paths, while preserving native prairie, woodland areas
344	
345	
346	
347	
348	I would like a comprehensive plan to stay in place or be improved for a good mix of cultural, historical, green, and human uses for county.
349	
350	?
351	
352	
353	
354	
355	
356	N/A
357	
358	
359	Less chamber of commerce more humanitarian
360	2000 Chamber of Commerce more namamanan
361	
362	
363	
364	
365	
366	
367	De manya la vein aca fui an dila
368	Be more business friendly
369	
370	





E. Why is it important to not important to maintain or expand agricultural uses in the county?

Proced uses of land results in bad outcomes. If it remains feasible, it will happen. If burdens or incentives are artificially placed on the land you are not smart enough to know the concommitants from such actions and it will necessitate further failures

5 once land goes out of agricultural use it never goes back into agricultural use

- 6 The city has been growing and its usage needs to reflect that urban environment.
- 7 Economic growth
- 8 If we lose all of our farm ground, what are people going to eat?
- 9 Sustainable organic farming is an asset to the community, but not farming that uses too many chemicals and depletes the water supply.
- 10 If current level of agriculture is not maintained, the rural nature of the county will slowly erode.

1

- 11 Expansion is unsustainable given current and future drought conditions, farms need to rely on smaller and more diverse crops that are less water intensive.
- 12 agriculture is no longer the highest and best use of all rural land.
- 13 Increases chances for survival during disruptions and anticipates decreases in global food availability in the future
- 14 Local food
- 15 This question is poorly written. Free market should dictate land use, not regulation.
- 16 Determine the best use of the land for all residents
- 17 it's an important food supply
- 18 The farther distance we are from food sources, the worse off our community is. We need sustainable agrigculture available to everyone.

21 Land, especially arable land, is a nonrenewable commodity. Agricultrue can be a marketed product and agritourism has grown in Douglas County

22

- To protect our ability to grow our own food to the extent possible, to maintain economic diversification, and to maintain open green areas.
- I think there are already adequate resources and emphasis being placed on agricultural uses in the county. Any further efforts would most likely involve placing artificial constraints on land use.
- Because local growers spend money in the local economy. Also, with future scarcity of fossil fuels, maintaining a healthy, sustainable local food supply will add to the county's food security.
- 26 Douglas County has agricultural land of great quality; it should not be destroyed
- 27 Maintaining agricultural uses IS important, but expansion should only occur if the land was previously used inefficiently.

28

- 29 Agricultural use is important for the farmers in the county.
- 30 Create a comprehensive and enforecable plan and follow it. Agriculture fits within that plann not in isolation
- 31 It's the Heartland...it's what is done here
- This area of the state has growth potential for locally grown produce and other food and fiber production. Paving over highly productive agricultural land is a sure route to eventual starvation.
- 33 We need to create and foster a local food economy and reduce dependence on foods that have to travel a long way to the plate. Sustainability is very important and will be moreso as time goes by.
- 34 It is very important for economic development to increase agricultural uses.

35 36

- 37 You can't grow enough food on parking lots and shopping malls.
- 38 Fresh, locally grown food is important, and so is supporting family farmers vs corporate farming.
- 39 Important to continue to grow healthy, local food.

- 42 With Global Warming upon us, we need to be able to sustain life in a 'local' sense and giving attention to agricultural usage in rural areas is a must
- 43 Eliminate any tax concessions and discourage the use of prime agricultural land for crops such as corn, soybeans; and give tax concessions and encourage a return to truck farming. Supply our food needs locally, not fuel ethanol.

- 44
- 45 So we don't become Johnson County; strip malls and box stores take away from the reason people move here in the first place. Once you lose that rural feel you can't get it back. I wish the sale barn was still in town.
- 46 Ag uses bring in more money and provide more jobs and do a better job of conserving the environment than residential or commercial uses.
- 47 People need to make a living.
- 48 Maintain the quality and character of the County
- 49 Never thought about it

- 51
- 52 Since about 70% of the county is rural and already agricultural as well as a lot of fertile soils, it would seem to be the most beneficial use of the land.
- 53 It is important to have small farms, slow food, more farm to town, market, plate ... etc
- 54
- 55 We need farm land

56

- 57 To provide food for people
- 58 Keeping good agricultural soils productive will be increasingly important with rising fuel costs and population growth. Locally sourced food will be increasingly important.

59

60 Because the county needs higher paying manufacturing jobs that would allow a family to LIVE here.

61

62 It's important cause we have good soil-we should use it to grow not build

63

- 64 It's good to have local food to eat
- Because we need to sustain our local food production, keep a healthy habitat for creatures great and small and for the development of recreational venues that enhance our environment.

66

67 I would like the general plan to encourage small, local agriculture, but discourage factory farming or large agricultural operations that would have more pronounced environmental impacts.

68

69

- 70 People are always going to need to eat, and the more local products we have the better for us, the environment and the farmer.
- 71 We want to encourage local farming as more responsible farming than relying on corporate farming

72 73

74

- 75 Food is more imporant than gentleman farmers and their 5-acre plots.
- 76 It is important to maintain/expand ag uses to provide food and local agricultural goods for residents rather than relying on imported or out of state goods. We have excellent fertile ground in many parts of the county--it should be used for food prod.

77

Local foods reflect a big part of the character of Douglas County. I want to have more access to healthy local foods.

- 79 Access to healthy local foods is becoming more important.
- 80 To avoid sprawl of residential and commercial uses that could be located in Lawrence.
- 81 I don't know much about agricultural uses, but I think the farmers market and restaurants who serve local food is an important part of any community -- whether in Douglas County or in Cook County (Chicago)
- 82 Local food is good for the planet and its inhabitants.
- 83 It is important to expand to be better in the future thru agricultural awareness, increased profit's for farmer/ranchers and the city.

- 85 Farmers do a great job of self management. Plus it seems like our government favors big corporations such as Monsanto, Bayer, etc.
- Looks like a typo. haha... Agriculture has been hijacked by Monsanto. We don't want their poison any more. Food and seed sovereignty must be ubiquitious across the NATION.
- 87 The county is divided between urban and rural, agriculture seems to be thriving.
- 88 Unsure
- 89 We are a rural state with a rural culture which we treasure while we become more urbanized.

90

91 It is important to sustain the availability of fresh, healthy foods at affordable prices.

92

93 Agriculture is the lifeblood of humanity. Globalization may not last forever. Have a strong agricultural industry means we can better feed our citizens.

94 95

96 A large part of our county depends on agricultural resources to exist and/or make a living. It would be negligent of us to ignore that population.

97

- 98 Open spaces and agriculture help define us, important to be able to produce more of our own food, tired of developers gobbling up land to make \$.
- 99 Keep healthy food close

100101

- 102 The agricultural community provides a balance to the city and university's influence.
- 103 It is a resource that should be maximized.
- Because we are unique in that way that many peole here value local and organic. We can be an example to surrounding areas as how to expand local small economies
- 105 Unless there is a decline in the present use of the counties agricultural resources I don't see a need for change.
- 106 Small farms selling locally is part of what makes Douglas County special.

107108

109

110 It provides diversity in population and job creation.

111

- 112 Existing AG areas are adequate.
- 113 Not possible near obvious metropolitan area
- economic considerations makes it very important to acknowledge the agricultural uses and how they integrate into the whole county plan

- 116 Because that's what keeps the green space
- 117 It is important to expand agricultural use to give people the option of buying local foods and also exporting those food and animal feeds.
- 118 We need to ensure that Douglas County has a sustainable and local food system. It is important to avoid giant, monocropped, industrial farms.
- Buying & eating local is by far the healthiest option, and keeping our community healthy benefits everyone

121

- 122 It is important to maintain local farms to assure quality and support wildlife
- this is an agricultural area and should be kept as natural as possible

124

125

126

127

- 128 focus on locally grown food
- 129 Ag uses in county important for economy and tourism

130

131

132 Loss of green space is not healthy.

133

134 If you use agricultural for the good. I just saw them destroy a field for the progress of the city. Saw a small woodland destroyed with no thought of the aftermath.

135

136

137 I believe local agriculture and local food are very important and that we need to expand wisely, i.e. avoid expansion into the wetlands or other culturally significant areas.

138

- 139 It isn't. Our land used for growing food is a valuable resource.
- 140 Food is expensive. Excellent agricultural opportunities here.

141

- 142 Expanding agricultural uses but not monoculture uses promotes food secu; rity in our communities.
- 143 Diversity provides strength and understanding.
- 144 We are surround by plush farm land
- 145 Agriculture is the linchpin of Kansas. Douglas Co. has many areas where soils are excellent for growing crops
- 146 Very important to consider "food hub" and other ways to increase/support local accessibility to local food while supporting growers increase awareness historically of region's diverse agricutlure and build on that
- 147 Local Food, and a prime part of our rural economy.
- 148 locally grown, preferably organic, food is crucial for our local community

149

- 151 If "agricultural uses" means family CSA farms, fine. No corporate farms, however.
- 152 local food should be subsidised so the average Lawrencian can afford to eat local
- 153 For the most part ag uses help keep our air clean and with proper land-conservation practices, they also prevent pollution of lakes, rivers and streams. This is especially important to prevent

siltation of Clinton Lake, which provides drinking water.

154

155 people need to eat

156

- 157 It is no longer economically feasably for FULL-TIME farmers to purchase additional land due to the urbanization of Douglas County. Agriculture production needs smaller acerage to produce higher yields with advances in farming technology.
- As agricultural business grow outside of traditional farming, Douglas County has the opportunity to attract new business ventures that would fall into this category.
- Promoting local "farming" over corporate farms is and will become a major economic factor as "Local" becomes the driving factor.
- 160 Better use of public infrastructure in more densely populated areas
- Agriculture, while important to the state of Kansas, is not necessarily the highest and best use of ground around a research university with our geographic advantages for shipping and travel.
- 162 We need to pay respect to the farmers who grow non-GMO food.

163

Douglas County has incredible soil, so it's a waste of a valuable local resource to reduce agricultural uses. Urban gardens (like Lawrence's Common Ground) and retaining some land for agricultural uses in DougCo will help support local food initiatives.

165

- 166 It is important to at least maintain the agricultural aspects of our county to maintain prosperity for local farmers and encourage a better relationship between citizens and food.
- Ag should be maintained, but not neccesarily expanded. It is a big part of our history though, but it doesn't provide the resources that our communities most need.

168

- 169 Kansas has plenty of farm land and douglas county needs a bigger tax base via retail, manufacturing and residential. Taxes are too high commercial rates are obscene
- 170 One must eat and I would prefer to eat locally produced foods.
- 171 It's our history, and a bases for our income.

172

- 173 it is important to keep a good balance with agriculture and development
- 174 We need to face the reality of Lawrence's proximity to Kansas City/Topeka and the growth headed this way. I love farm to table and local produce, but this may not be the best use for the property.
- 175 No opinion.

176

177

178

- 180 i just want to limit sprawl
- 181 to maintain, as an important part of the economy
- 182 for us it brings in money and services and i would like to see more improvements
- 183 Agricultural provides a reliable, consistent economic basis to support county endeavors.
- 184 First determine whether agricultural uses or commercial uses are in the best interests of the citizens, to include the business community.
- 185 Agriculture currently drives much of the economy. Haphazard zoning changes are not smart in the long run.
- 186 Other areas are more likely to be future agricultural centers, while Douglas County becomes



- more developed as a bedroom community for KC
- 187 expanding agr in the county is not important to the betterment of Kansas
- 188 I'm not sure what you mean by "expand agricultural uses" -- but to me, climate change is a huge unknown and sustaining land for small farms close to cities, growing food to sell at farmer's markets and the like are important for a sustainable future
- The agricultural aspect of the region contributes to the county's "small town", friendly aspect. On a more serious note, access to locally produced food is important for our community.
- 190 It is somewhat important, but not the top priority
- 191 I think using green space for expanding agricultural use is important. I am against the use of GMO and chemicals.
- 192 Agriculture is an important part of our community, but it is not the only part. It should not be needlessly destroyed, but nor should it be blindly used to stop future development. Balance is required.
- 193 more small, multiple use farms.
- 194 expansion of town centres is not the answer when trying to maintain character, but employment is more important in general
- 195 The people in this county appreciate buying locally produced food, and it reduces our city's carbon footprint to grow our food locally.
- 196 Jobs, tourism, land use

198 Lawrence is a better place when the rural landscape is preserved and/or used for high-quality local agriculture, while the city of Lawrence can maintain its current borders as it grows and prospers.

199

- 200 It's some of the best farmland in the world so any other use must be a damned good one.
- 201 Nice to see sustainable farm practices develop in DG Co--this could set us apart & on the vanguard
- Inside the UGA, the priority should be to bring agricultural properties to a higher and more productive use, consistent with objectives to add jobs and diversity the tax base
- 203 Plants and ag. enhance the characters of residents
- 204 support local growers
- 205 keeping good mix is healthy for all
- 206 Increasingly we are seeing the value of maximizing the potential for food grown locally. This saves on the costs of nutritional food, reduces trnsportation costs and delays in delivery affecting the quality of food, makes us more aware of the importnance

207

- 209 I think it's very important to protect prime farmland from development and to support local and sustainable agriculture.
- 210 I'm not sure it's realistic to expand agricultural uses, but we should make every effort to maintain/preserve the prime agricultural land in the county.
- 211 Without agriculture, we cannot eat. However, the agriculture that we need should be diverse and take into consideration the ecosystems that it impacts. We can't grow 1 crop on acre upon acre and pump the soil full of chemicals this is not sustainable.
- 212 I like the idea of community gardens all over the county. Small farms are few and far between and I like to support them over Monsanto.
- 213 Quality farming soil is a strong asset for Douglas County and we should be focusing on our strengths through sustainable farming



214215	
215	I see it as of dwindling importance to the economy.
217	Protect prime farm land and make rural products convenient to the city as people become more environmentally aware. Also protect rural recreation options.
218 219	Expanding agricultural is a great idea
220	I could write a paper on this. In sum, we really need to localize food production all overnot just the county, but the country. We're not investing enough in alternative fuels, and we're going to pay for it with the food supply unless more people growit
221	maintain, especially those who use less chemicals, aids in healthy air quality and options to buy locally grown food
223	
224225226	local food production, green areas, sense of ballance
227228	Feed ourselves, save and enrich the soils, open land filters water, healthy foods, employment, etc. Very important.
229	Home grown foods for a local & natural resource - Ag business is importantn and large ag farms
	can employ decent amounts of poeple. Jobs=People=for the county
230231	
232	The individual farmer should be encouraged and allowed to produce crops without being over regulated by the Federal government, specifically the EPA
233	Let the free market take care of itelf. Don't be restrictive on expansion
234 235	Agriculture is part of the county's economy, and some people depend on it.
236	Local farmers have helped to shape this community, and residents are able to consume products that are grown and developed in the immediate area.
237	I believe that the interest in locally grown food will grow - adds to the economy and the vitality of the community
238	
239	It is important to assist local farmers and the farmer's markets, buying locally and eating locally grow produce helps small farmers with sustainability.
240	The soil is productive and local produce is the wave of the future.
241	We need to be careful not to use agriculture as an "excess" to keep improvements/developments from happening at the airport area.
242	
243	Population will continue to grow for the foreseeable future; unchecked conversion of food- production land to residential/commercial development is a long-term dead end.
244	I spend most of my time in Lawrence so I am not sure what agricultural benefits Douglas County has
245	People enjoy local produce but it should not come at the cost of limiting the city's commercial growth
246 247	Ag is important part of the local. Economy- local foods - open & green space are also important Important- once farmland is "developed"- it become unavailable for agriculture. With local



- agriculture thre is less need to depend on other communities and transportation // we become less dependent on others
- 248 Encourage and expand agriculture uses, local food production and access
- The agricultural uses w/in the county are part of its history and my concern is if we don't make intentional efforts to maintain/expand it could be lost.
- 250 Let the market decide, if the demand is there, especially on local food, then expand.
- 251 I think it is important to have a relationship with land and food sources, but the agricultural way of life and economies is not sustainable on a large scale.
- 252 Plenty of ag land in surrounding area
- 253 More need for locally-sourced food and economic value of prime farmland
- 254 To maintain balance referred to in "A" above
- 255 Its important because large part of population and the community rely on our agriculture as a mean of living such as income and/or eating healthy and organic and/or "local"

- 258 Don't know like to keep some land natural
- We have tremendous resources in our land that stand to serve us well into the future. Development will not necessarily give us the long term benefits

260

- 261 We need to be able to feed ourselves rather than importing our food
- 262 A part of the fabric of the county thats important to maintain

263

264 We need to lead the state in urban agriculture

265266

- 267 we need our natural resources of food and trees to sustain life and a healty ecosystem
- 268 It is a vital part of our health and our input to this community and outside of here
- There is a need for fresh meat & veggies. Children need exposure to rural life to gain a more complete education.
- 270 Local food production is important because purchasing products in our community helps keep money in our community.
- because food produced via corporate agriculture is not healthy on people or the environment. because we have such good soil. because shipping food is hard on the environment
- 272 Agriculture is important but especially if not more so is economic development. There is agriculture land that becasue of its location would be great industrial sites. Agriculture alone cannot support the township
- 273 Farming is important to everyone who uses the products and we all do.
- 274 We need to value our agricultural areas

275

- 276 To protect our character
- 277 The local population appreciates the mix of pastoral and urban opportunities

278

279

280

281

282 283

285	
286	
287	Too much concrete makes for a crappy city - no wildlife, parks, local produce, etc
288	
289	
290	
291	
292	
293	
294	
295	
296	
297	
298	More people moving in - We need more food and better healthier food. Non GMO is great! We need to sustain ourselves!
299	
300	
301	
302	
303	
304	
305	
306	
307	
308	
309	
310	
311	
312	
313	
314	Agriculture, especially small family farms, is what makes this part of the country livable. Note, I said small family farms, not big agribusiness corporate farms whose owners have no ties to the county and community.
315	
316	
317	
318	
319	
320	
321	
322	
323	
324	Economic development, food sources, life and vitality.
325	2001.011110 development, rood sources, me and vitality.
326	
327	The Farmers Market and local farmers are a critical element of what makes Douglas County
220	unique.
328	



329 330	It will become vital to be able to produce food locally. It's part of our identity & economy. That said, I'd like to see family farms being maintained & expanded. Not so much the out-of-town corporations.
331 332 333	
334 335	food security will ultimately be a local or, at best, regional matter.
336	I'd like more agriculture within the city on small scale. Cooperative plots or smaller operations. I'd like to see the nursery on 15th street be revitalized in some way.
337 338 339	
340 341	locally grown food is an important part of what makes the county a nice blend of urban and rural.
342	We've got the best soil in the world here and the best people to care for it and use it to feed the local community. With the hosting of events like the Mother Earth News fair, we are poised to become a center of progressive growing technology/practices
343	We've got the best soil in the world here and the best people to care for it and use it to feed the local community. With the hosting of events like the Mother Earth News fair, we are poised to become a center of progressive growing technology/practices
344	maintain natural habitat and agricultural use, development with less impervious surfaces, local mitigation when necessary (not elsewhere in the state)
345 346	
347	
348	It is part of the cultural heritage of this place. Also, we have a good local food base here, and this must be supported and improved.
349	
350 351	In order to foster food sovereignty, ag use - including small-scale - should be promoted.
352	
353	
354	It IC vary important
355 356	It IS very important! for sustainable living
357	great soil - natural rainfall - do NOT need more ticky-tacky residential or commercial development!
358	To provide more organic fruits and vegetables for resturants and schools, farmers markets.
359	Times change, the status quo may or may not be appropriate
360	need to maintain it for food.
361	
362	
363	
364 365	
366	
367	



368 369 370 371 372 373	A good rural mix is importantFamily farms are a stabilizing factor to the surrounding insanity.
	F. What are two issues facing Douglas County that should be addressed in the updated
	comprehensive plan?
1	sprawl and the growing socio-economic divide between east and west
2	The concept of infill in a County
3	
4	
5	the unchecked growth of Lawrence into agricultural areas, and the threat of island annexation into areas closes to Lawrence
6 7	Growth areas of the county and proper determination of how that growth should be guided. taxes taxes. Not enough of a tax base so homeowners get hit hard. Employment
	opportunities. Too much Welfare
8	1. seniors: better transportation to Dr's appts, etc. and housing aimed at seniors 2. education
	other than KU - technical schools and expanded community college classes. KU isn't oriented for
•	the non-traditional student
9	Full when another from Johnson County and from outsting of formuland and area areas
10	Ex-urban spawal from Johnson County and fragmentation of farmland and open space.
11 12	Drought warning, cost of living Identify major vehicle transportation routes and then upgrade the cross sections to for more
12	forgiving cross sections. Second is maintaining stream flow water quality.
13	Preservation of agricultural land (especially type one and two soils in the flood planes.) Focus on water conservation, reuse, etc.
14	water conservation, rease, etc.
15	Regulatory burden
16	improve relations between City and County. One of the two are wrong about the unequal support
17	loss of agricultural land, water issues
18	Commercial Growth; Water availability.
19	
20	
21	Affordable housing (also transitional housing) & a mechanism for offsetting large commercial &
	housing development that receive zoning/infrastructure/financial benefits with a mandatory
	amount of affordable housing or contributions affordable housing fund
22	
23	Over-reliance on fossil fuels and its cousin, sprawl.
24	Lack of primary jobs in Lawrence and encouragement of increased commercial and retain development in Lawrence.
25	
26	avoidance of development not close to existing developed areas
27	1. Developing infrastructure for growing community while maintaining current resources and structures 2. Creating opportunities for local businesses and farms and marketing the benefits of

supporting the local community (with students). 28 29 30 A comporehensive traffic plan matched to a comprehensive and enforcable growth plan. 31 Allow wanted businesses to build here and listen to the people who have good ideas, although, mostly, contrary to what the leaders want to hear or try 32 1) Balanced growth: rational approaches to economic development that include quality of life issues like clean water, healthy food, arts and culture, educational opportunities, and community relationships as well as jobs. 2) Cost of living. 33 We need to avoid over-suburbanization and focus on creating more density in the already developed areas. Avoid excessive subdivision sprawl which destroys farm land and requires new roads and infrastructure that we can't affort to maintain. 34 35 36 37 water, and jobs (not service sector jobs either). 38 Our 125 bed homeless shelter is full, and there's no transportation from there to the center of town, where jobs are. 39 Crop diversity and organic practices. 40 41 42 traffic and reduction of taxes 43 Zoning - discourage urban sprawl with restrictive zoning. Prohibit the use of prime agricultural land for industrial development. Encourage historic preservation. 44 buying local and independent farms; small agricultural businesses. 45 46 sprawl. ag runoff. 47 NA 48 Appropriate land use The rental inspections and adding better paying jobs, 50 51 52 Wide spread housing developments. 53 54 55 Stop the paving and growth in Northwest Lawrence 56 57 Sediment filling of Clinton lake and low water level (lack of control over water level) 58 Overdevelopment of prime agricultural land and better integration of county and city govt. 59 60 Taking care of existing infrastructure & getting the city of Lawrence to go to an independently elected mayor & a ward system instead of an antiquated 100 year old popularity contest of an atlarge elected city commission 61 Protection of rich agricultural ground 62 The lack of community colleges / vocational schools for certification - thanks for the new bus system but our kids shouldn't have to go JCCC 63 Resources should be used to promote less development, and add more support and depth to



current uses 65 66 67 68 69 70 Potholes in roads and uneven roads 71 72 Preservation of our precious farmland, sustainable energy use 73 74 75 Water policy and development beyond the current city limits of Lawrence and Baldwin City. 76 1-Increasing/maintaining agricultural use, 2-supporting local, family owned businesses 77 78 1. Keep the environmental chapter from being watered down. Douglas County needs to protect its natural environment. 2. Stop allowing exceptions to zoning. 79 Better city planning, and keeping to our environmental values. 80 Sprawl and Sprawl 81 Availability of mental health resources. A food store in North Lawrence. 82 83 What will the city do for the less fortunate area's of town. What will the city do to bring more iob's to Lawrence. 84 industrial zoning more ammenities for industrial growth 85 Fluoridated water and cease all activity related to UN Agenda 21. It's un-American. Fluoride in the water supply. Pesticides causing colony collapse disorder of our honey bees. 87 Taxation. Balanced budget. 88 More affordable housing options for middle income seniors, sidewalks, making the community age friendly so older adults can live in their homes as long as possible. 89 Bridges in need of improvement and maintenance. Limit tax increases with more taxable business development. 90 91 Universal design for new homes and more low to middle income housing 92 1- Unsightly entrances to Lawrence (K-10 East and North 2nd are nasty looking and give bad first impression). 2 - Poor and neglected street surfaces, curbs and sidewalks in older areas of Lawrence (east of Iowa) St. 93 Water use and Engery production 94 95 96 Access to human resources (food, shelter, healthcare of all kinds) for those in need and preservation of the quality of life for everyone in our community, not just those who can afford to pay for it. 97 Reasonable, thoughtful growth, with an idea to look at other areas besides the Western part of town; research other ways to increase revenue without increasing taxes on the community Help local growers protect and develop prime growing land. Be thoughtful about how we're growing so that we don't erode from the inside out as we keep developing outward. 99 Increased bicycle infrastructures.

102 Traffic flow, and planning to enhance economic opportunity throughout the county. 103 104 Un-necessary business expansion (specifically over the wetlands) which is opposed by many including those who should have rights to that land.new development when there are so many empty business buildings throughout town. 105 106 Development on the west side of Lawrence. Over-dependence on cars due to lack of safe bike lanes, poorly maintained sidewalks, and lack of benches or shade/shelter at most bus stops. 107 Not allowing unlimited growth of urban, industrial complexes, and encouraging more leisure use of existing waterways, etc. 108 109 110 111 maintain and expand agricultural ues in the county, balancing these interests with development. 112 Balance preserving the character of thwe county with urban needs. 113 Water, sewage as inevitable city expansion occurs 114 encroaching of urban uses into the county; water rights 115 116 urban/suburban sprawl and expansion of agriculture that supports sustainability and small farm 117 Dealing with the drought and the use and conservation of water resources. 118 Long-term sustainability (as opposed to short-term profits) and maintaining the wild areas. 119 120 121 122 Preservation of wildlands and farms, and transportation the destruction of the south east wetlands is a travesty which has brought shame to our community. Green preservation should supersede development. 124 125 Poverty & job creation; Access to healhy, affordable food 126 127 Land is being taken away from wildlife/farmers to make a highway. That is an issue in my book. 128 not sure 129 Infrastructure. Services 130 Neighborhood schools need to be protected from state decisions to cut education. Road expansion - especially 23rd Street (access to KC) and improve access points to I-70 (access to Topeka) AND encouraging more business to be based in Lawrence. 132 The Senior Center is not user friendly and/or accessible. The infrastructure is changing to a less friendly environment. 133 Containment of "growth" in Lawrence into the rural / undeveloped land. Need to preserve green space! 134 Think about the construction! Rome was not built in a day but they think if they change every street at the same time, the town will appreciate it, NOT! 135 136 137 Wetlands conservation; drinking water security 138 Overgrowth of mulit-residential housing and housing prices. 139 Access to outdoor exercise and indoor activity close to all neighborhoods. Less tax relief for



- private developers.
- 140 Affordability for all.
- 141 Don't know
- 142 Food security and public and pedestrian transportation
- 1. There is no mention of the quality of life, blending of goals and objectives. 2. How will the plan strengthen our sense of community!

- 145 Preserving prime agricultural lands. Limiting the expansion of rural residences not associated with farming.
- support/increase "infill" of Lawrence to suspend outward growth and increase use of alternative energy in businesses and homes, etc.throughout county
- 147 Farmland conservation and water resource management
- 148 1. Stop urban sprawl by corporate developers (e.g., Rock Chalk Park that voters should have decided). 2. Investigate EMF radiation harm caused by "smart" utility meters.

149

- 150 Roads and residential controls.
- 151 Maintaining or increasing undeveloped land and restricting five acre exemptions.

152

153 Maintaining class one soils in North Lawrence for agricultural use. Preventing blight in older areas that must compete with new apartment complexes.

154

155 extreme low income housing is virtually non-existant

156

- 157 The comprehensive plan is too restrictive in it's preservation of privately held property.
- 158 The process for which to start and expand a business (too cumbersome), and making resources and funds available for start ups
- 159 Restoring the sidewalks throughout and incorporating additional shared use paths throughout. People are seeking high paying healthy communities. Shopping is not near as important as outdoor neighborhood exercise opportunities.
- 160 20 acre minimum resident requrement and allowing the farmers to farm with out EPA restrictions
- Increase our commercial tax base so we can continue to enjoy the amenities we all love. Attract and inspire entrepreneurs and business leaders to locate and grow their businesses here.
- 162 Lack of sidewalks & effective crosswalks on busy streets.

163

preserving native landscapes on the south end of Douglas County, and river access/crossings.

165

- 166 roads, several roads are in need of repair.
- 167 We need better transportation options, and I believe the completion of the SLT will help this greatly.
- 168 Water quality and quantity and incentives for further economic development
- 169 Escalating taxes. Eliminate the excessive regulations and hoops one needs to locate build, or rebuild something in Douglas county
- 170 Better roads and better jobs.
- 171 The old policy's stationS, parking

- 173 less ugly development
- 174 Zoning must be addressed that doesn't introduce additional risk, but encourages, rather than

detracts from business that might want to move here. Ecodevo activities need to have real metrics like job creation after five years to earn an incentive

175 Fiber Optic Connection Infrastructure

176

- the planning for growth so that it is in line with values of the community and dg co moves forward in synch with the city of lawrence
- 178 economic growth and education

179

180 empty office buildings, city water supply

181

- 182 create a nature and education park out of the pickney swamp
- 183 Lack of economic growth opportunities and limited opportunities to raise revenue to support county services.
- 1. Too much commercial zoning going on, spreading out the uses of property throughout not good. 2. Government officials are spending too much time looking at ways to spend money rather than looking out for the financial interests of all citizens

185

- 186 Responsiveness to new business/jobs opportunities. University/community connections, more than just sports
- development of single family in the county without being 20 acres minimum requirement building permits easier to get and more friendly to the private individual
- 188 first and foremost is global warming, also water

189

- the "feel" of being in the country is greatly diminished by the encroaching highway system-growth and expansion need to be strictly regulated.
- 191 Polarization of the poor and the well off. Developers being allowed to control the growth of the city, receiving large incentives, and using tax payers funds to do so.
- Soil protection trumping other agricultural land use and the rigidness of the comprehensive plan during the planning process.

- traffic (integrated car, public transport, bicycle and pedestrian uses) and employment (boosting technology sector)
- 195 Renewable energy expansion and better care of animal issues (such as implementing trapneuter-return for feral and stray cats, which is a humane and effective cat colony management method in use in many counties in the United States).
- 196 Tourism, downtown expansion
- 197 Travelable infrastructure, get rid of the city buses
- 198 How to maintain the unique qualities that Lawrence possesses without slipping into the culture of mediocrity that plagues most small towns in the American Midwest (i.e. value local businesses over national and international businesses, etc).
- 199 City growth into the county. Consider city+county funding for the public library.
- 200 Non-existant or myopic "planning," perhaps best exemplified by the row of driveways (some not yet installed) on the east side of E 1600 Rd just south of N 1000 Rd. These homes (most yet to be built) should share ONE entrance to E 1600 Rd.
- 201 Nurture sustainable farming and attract complementary industry for increased economic growth
- 202 Establishing reliable and well defined areas for commercial, industrial and residential growth; ensuring that development in the county is not unreasonably hindered by "environmental" policies, which policies should be minimal inside the UGA



- 203 Please fence off part of Burcham or Veteran's park for a dog park. Animals roam, owners chat. Look at photos of Sept. "Pet Plunge" if you need
- 204 Keeping Douglas County separate in vision from Johnson & Shawnee
- 205 ugly development and take over of established neighbor by developers
- 206 1) The value of "intergenerational" development and making the community "affordable" for all.
- 207 Transportation and senior activity
- 208 Leave family neighborhoods the way they are for those that want that type of living area

- 210 Rate and importance of incorporation; development and appropriateness of wind power expansion.
- 1. Unwanted urban/commercial sprawl 2. Sustainable agriculture (this affects everything from the quality of Douglas County's air, soil, water, etc.)
- 212 I like the direction we are going in, but the expansion of Lawrence westward is getting out of hand. So much beige.
- Focus on sustainable local farming and food production and the smart development of the Urban core of lawrence through added density.
- 214 affordable houseing and gentrification
- 215 roads. development
- 216 Coordination with the municipalities. Encroaching suburbanization.
- 217 Restrain sprawl. Conserve water resources.

218219

220 Ban the sale of fireworks county-wide, more transportation options between smaller towns like Eudora and Lawrence or Overland Park

221

222 Better bike routes, east-west -----

223

224 forward looking to curb excessive development, environmental pollution

225

- 226 Crime prevention (especially theft/robbery and drunk driving), affordable housing
- 227 Preservation of historic structures, viewscapes, stories of all-rich and poor and recognising that this work brings jobs, education and pride to our community. Second, making community decisions based on more than economic gain.

228

Over population/too many apartment buildings/rentals, not enough jobs that are long-term sustainable employers

230231

- 232 Continue increase in population. Increase in the desire for water meters when building homesites in the county
- 233 Wastewater and drinking water so that Lawrence can grow south of the Wakarusa River
- 234 Affordable, quality housing and community building

- 236 Better roadways for cyclists and motorists to share. Specifically HWY 1055 between Baldwin and Lawrence. At time this area becomes unsafe for both to share. Douglas Co. Lake could be improved with a park and sidewalks connecting to Baldwin City
- 237 Maintain the historic character of downtown and original townsite neighborhoods, preserving agricultural lands



- 239 Maintaining downtown's viability and regulating sustainable growth for local businesses.
- 240 encourage safe and sustainable development of apartment complexes; ensure adequate public parking in university neighborhood
- 241 How jobs fit into the counties devel. plan

242

- Expansion of city borders; failure to zone for greater residential density within the city, esp. around the KU campus; too many KU students have to live far from campus.
- 244 recycling (doot-to-door would be nice to have), more streetlights in Lawrence
- 245 Emmissions from future major roadways and industrial facilities, limiting effects of urban sprawl around parks and lakes.
- 246 Promoting biking and walking for transportation- better integration of transportation planning and site design
- 247 Residential Development in the rural areas of the county- removing ground for agricultural uses as well as the demands of residential use for services. Expansion or development of public transportation between the cities of the county.
- 248 Expansion of Lawrence, comprehensive/connected nature of county as a whole community. Demand for local products/food
- 249 1. Having appropriate and well planned land for business to come to Douglas County (Industrial).
 - 2. Balance of protecting the history & cultural aspects of our community while working hard to create opportunities for the future.
- 250 Preserve open space, attract business
- 251 Access to technology wireless infrastructure. Local centers for personal improvement, for example wellness centers, educational centers,
- 252 Increased sprawl in rural areas
- 253 Regional transit, esp. KU traffic: less trips and VMT. Alternative transportation.
- 254 Make Lawrence more attractive to business. Maintain rural character or unincorporated area
- As always commercial development where guidelines, as well as being open to new developments. As expansion/population is moving out west, trying to control sprawl. Preserving agricultural land as community develops to west and south.
- 256 Bike access, traffic flow

257

- 258 Don't know
- 259 Green space & environmental impact

260

- 261 Aging infrastructure, enhance tourism of local history, increase public land for increased natural areas
- 262 Bicycle & pedestrian lanes connectivity

263

Our economy should not be foused on growth, it should focus on sustained profit. Focus on the building of a long term infrastructure - 80 years - rather than economy of housing construction cheap

265

- The K-10 bypass and how it will change the traffic and economy and the need for afforable housing for young families & students
- 268 East side needs shopping and grocery stores
- 269 Expansion of industry into outlying area to enable more even tax base.

270	Lack of jobs for 20-30 year olds
271	1. water, both quality and quantity. 2. limiting both retail and housing projects. We do not have
	the population growth to meet the # of projects proposed.
272	Economic development which grows jobs and helps provide revenues.
273	
274	Preparing and planning for Rock Chalk Park development - keeping key folks invloved such as school districts
275	
276	More industry
277	Border creep. Major facilities developed outside of walking distance of central resources - necessity for long-term, high-cost public transportation operations.
278	
279	
280	
281	
282	
283	
284	
285	
286	
287	More bike lanes/paths. Block Mass. from 6th to 11th to cars - make it totally pedestrian (like Pearl St. in Boulder)
288	
289	
290	
291	
292	
293	
294	
295	
296	We need to be proactive about designing infrastructure in preparation for less availability of fossil fuel. We need to be very wary of the lure of homogenizing, pell mell growth and development which destroys both the character and health.
297	
298	More bike lanes! Coordinated construction on roads, so we always have a decent alternate route - Not all construction at the same time!
299	
300	More jobs
301	City should consider removing all cars from Mass St. Walkin mall with more parking on New
302	Hampshire & Vermont. Also way more liquor. More bars and restaurants on Mass St
303	
304	
305	Sustainable growth
306	Justaniable Browth
307	
308	
309	



310 311	
312	
313	
314	Sprawl and sprawl.
315 316	
317	
318	
319	
320	
321	
322	
323	
324	Neighorhood centers and schools, safety and health.
325 326	
327	Retaining the historic uniqueness that draws people here. Avoiding a West vs East divide in Lawrence.
328	improved walkability and biking ability for everyday life and better pedestrian area crime prevention
329	Climate change, water supply.
330	Am not sure.
331	
332	
333	
334 335	
336	Walkability and creating sense of community within the neighborhoods.
337	walkability and creating sense of community within the neighborhoods.
338	
339	
340	1. The county that holds the state's largest university doesn't have the best public schools? Why not? 2. Facilitate growth in a sustainable way that retains the character and values of the area.
341	
342	A GREEN BELT around the city. We should not be putting major industrial/retail developments south of the S.Law. Trafficway or North of I70 in river floodplains
343	A GREEN BELT around the city. We should not be putting major industrial/retail developments south of the S.Law. Trafficway or North of I70 in river floodplains
344	limit retail and residential growth in an effort to maintain natural habitats and agricultural use; school system and budget per child
345	
346	
347 348	Ralance in supporting current uses in sustainable way, maintaining sensible infrastructure and
348	Balance in supporting current uses in sustainable way, maintaining sensible infrastructure and mixed uses.
	Mill-levv?

351	Maintain sustainable environment through water (wetlands, natural growth) and pollution management.
352 353 354 355	Affordable housing, transportation
356	locations of future agricultural land / locations of future farmer's markets and educational events and tours
357 358	better pay at jobs that are here. Preserving rural characteristics of county.
359	Development, residential and industrial
360 361 362 363 364 365 366	green space in the city, safer bike lanes
367 368 369	No growth movement and inflated tax and land prices
370 371 372	
373	
	1. How would you describe the character of Lawrence?

1 2 overbearing incompetence that lacks vision. Every "laterst" program is implements without any long term vision. Vision such as 20/20 is routinely ignored or exempted. 3

bi-polar: a worldly atmosphere surrounding KU, and Johnson County like with unchecked housing development

6 Eclectic medium sized city.

7

4

- 8 very liberal
- 9 Open minded
- 10 Unique with something for everyone.
- 11 The Gentrified Hipsters and the Middle Class
- 12 A college town with a solid business community
- 13 College town/ increasingly a bedroom community.

14

- 16 extremely political
- 17 liberal, youthful, vibrant
- Liberal and independent minded, but with too much big development leading the way

19 growth averse

20

21 part metropolitan, part smaller community, part larger suburban style sprawl; an artsy community

22

- A progressive university community that aspires to offer above-average quality of life, but can't always deliver on that aspiration.
- 24 University-centered, growing and diverse community.

25

- 26 eclectic
- 27 Exciting and excepting
- 28 Finicky
- 29 Lawrence is wonderful city inspite of high taxes and a city commission that is controlled by a few developers.
- 30 Hopelessly muddled
- 31 Riding on KU's tail. Presented as a welcoming, safe community but is not and tries too hard to retain downtown, ignoring profitable businesses that have expressed interest in expanding here
- 32 Quirky, fun, lively, more liberal than the rest of the state, but still surprisingly conservative, combative in ways that may be frustrating for some but often result in good balance between quality of life concerns and strictly financial/econom concerns.
- 33 Strong in history and character. Unique, well-defined older neighborhoods surrounding a great downtown and university. Other, outlying new subdivisions with good roads and pedestrian infrastructure.

34 35

- 36 fun, active, atristic, musical, educated, ecentric, community driven, a place to spend my silver and golden years
- A city of environmental extremists which goes out of its way to wage war on motorists, for revenue enhancement, and undue spying (LPR).
- 38 Lawrence is a friendly, open community, full of creative, kind, compassionate people.
- 39 Healthy community wannabe crossed with "don't tell me what to do, who cares if we're well."

40 41

42 Backwards

43 A liveable small town threatened with the loss of the qualities that have made it such by the constant drumbeat of Chamber-types for life-quality defeating growth.

44

- 45 Diverse, unique, exciting, active, family oriented.....
- 46 progressive, historic, diverse, educated, tolerant, but overdeveloped and unwalkable and otherwise somewhat poorly planned, land use largely controlled by the development community. The university administration is a largely unreachable power unto itself.
- 47 Getting to be like a large city.
- 48 Vibrant/history/character
- 49 A bunch of angry people.

- 52 Moderate sized community heavily influenced by a large university.
- 53 nice, energetic

- 54 small town, lacking services and retail options but with unique college influences
- 55 Irresponsible growth

- 57 Caring and supportive of schools, arts and library
- 58 Still somewhat unique, but trending in a bad way toward becoming more like a KC suburb.

59

- 60 Shallow & uppity
- 61 Artistic, inclusive, but too expensive.
- 62 Educated / Open to new ideas and cultures but yet rooted in Kansas and all that; that entiles-The history / Jayhawks / FreeState

63

64 Interesting

65 66

67 Great

68 69

- 70 Liberal and Home
- 71 unique, quasi-urban, vital, progressive (except for lack of bike paths and walk ways)
- 72 Attractive place for a diverse population

73 74

- 75 Busy but with many many opportunities for enjoyment.
- 76 Changing from quirky, unique, a place where people want to visit, shop, live to a cookie cutter version of a suburb like parts of Johnson County.
- 77 Accepting
- 78 I like the parts of the city that are built on the grid, with sidewalks on both sides of the street. It has a real home feel to it. The "Johnson County" part of the city and its ubiquitous franchises is boring and wasteful.
- 79 Nice downtown with great historic neighborhoods, bordered on the west by typical sprawl, cupde-sacs, and franchises.
- 80 Slowly growing college town
- 81 Typical College Town
- 82 Fun, quirky, intelligent, liberal, progressive, culturally diverse, tolerant, friendly, proud of its history, and crazy about KU and basketball.
- 83 Lawrence is one of a kind and a great place to live.
- 84 anti growth dont do enough to encourge more business
- 85 Welcoming
- 86 Lively, friendly, and
- 87 Liberal, tax and spend, taxation and spending out of control
- 88 eclectic
- 89 Vibrant and culturall with an excellent university and a strong downtown area in the face of periferal shopping centers. Downtown residential development should help anchor the downtown.

- 91 Progressive, caring, and inclusive
- 92 college-oriented (which is good).
- 93 Generally known as the liberal, progressive community in Kansas

- 94
- 95 Open minded and accepting.
- 96 Small-town charm with big city dreams
- 97 Liberal and laid back
- 98 Open to new ideas, attractive, progressive, focus on the environment, fitness, and the outdoors, commitment to sustainability, good place for families, the arts, music, fun!
- 99 Awesome
- 100 Vibrant, independent, colorful

102 Quirky. A bit eccentric. Not certain whether to embrace change or hold to tradition.

103

- 104 Liberal, inclusive, diverse
- 105 Lots of fluff and not much substance.
- 106 Offbeat, artsy, lots of cultural opportunities, but not nearly as bike or pedestrian friendly as it could be.
- 107 Diverse, tolerant, rich in culture. Too allowing of development by realtors, builders

108109

- 110 Eclectic yet stagnant and intolerant of growth for new business.
- 111 short-sighted
- 112 Progressive
- 113 Beauty and people friendly
- often times, arrogant in its view of itself as an enlightened city; progressive in its attitude toward different ideas

115

- 116 It's becoming Johnson County except in a city setting
- 117 A combination of liberal and conservatives with very few moderates.
- 118 Independent, creative, and a little bit rebellious and rough around the edges
- 119 Energetic, Artistic, & Friendly

120

121

- 122 It is a commuter town.
- A great funky town with a unique character, where individuality is accepted and preservation of both the environment and a suburban life style is prized.

124

125 Caring, educated, progressive, a thriving community

126

- 127 Funky
- 128 anti-economic development friendly, quirky, interesting, artsy, intelligent, liberal
- 129 Quirky mix of old and new.
- 130 Unique.
- 131 Helpful, Hardworking, Hippie
- 132 There are many kind, caring people who misunderstand the needs of their disabled persons.
- 133 Paving over all green space, ruled by rich developers with a beautiful vibrant downtown
- 134 Selfish, don't think of the people that pay the taxes!

- 136 small town
- 137 Diverse weird small town urban awesomeness

- 138
- 139 Forward thinking in education, health and environment.
- 140 We are more open than a lot of communities to different lifestyles & ideas.
- 141 Eclectic
- 142 Formerly funky and now getting over corporatized
- 143 Fragmented by competing interests.
- 144 Politically and morally corrupt
- Older neighborhoods, especially those near the KU campus, are becoming slums through the dramatic increase in rental properties.
- politically "progressive" in relation to state political stance, majority educated (but, not aware of positive aspects of rural Douglas county or rest of state) tendency to be "self righteous" in relation to rest of state
- 147 Uniquely itself
- 148 Mid-sized cultural university town that offers good quality of life

- 150 Owned by a few developer family's.
- 151 Funkiness resisting idiotic development.

152

153 A vibrant, friendly and caring community, with a very special downtown area. It also reflects having KU in its midst which provides not only educational opportunities, but also cultural as well. Lawrence is one of the best places we have ever lived.

154

155 too much sports and not enough employment opportunities

156

- 157 There are natural geographic features that play a strong role is determing where growth occurs. It has been orderly.
- 158 Vibrant, cultural, open minded
- 159 Friendly yet the crime rate is moving higher which comes with growth. Larger cities are the perfect example.
- 160 Aloof. the vocal minority feels like they should run the city. There is a big difference between smart growth and no growth.
- 161 Lawrence is a progressive, cosmopolitan and intellectual community with a proud history and a thriving culture.
- 162 Community- oriented

163

164 small town with big city amenities.

165

- 166 welcoming, progressive, attractive, supportive
- 167 For the most part, splendid, although stressed. While there are many wonderful services we enjoy here, many are concerned with the sustainability of them without putting more and more pressure on homeowners.
- 168 Diverse, artsy and alive
- 169 It's not as special as you like to think
- 170 Quirky
- 171 Too busy

- 173 very good
- 174 Lawrence is of an evolving character right now. There are parts of it that are quaint, and other

parts that need serious redevelopment.

175 Robust

176

- friendly, concerned about citizens, looking for growth but not at the expense of the college town closeness and character.
- 178 unique

179

180 typical midwest college town

181

- 182 charming
- 183 Active, semi-progressive but catering to many special interest groups.
- 184 A community spreading out too far in all directions, rather than supporting and protecting the downtown district.

185

- 186 A teenager with lots promise for a successful life
- lot of people packed in small spaces. No good transportation plan for the number of people in the town

188

- 189 A small town without being too small. A good community. Somewhat progressive.
- 190 it has many amenities of a big city, but has mostly maintained its small-town feel.
- 191 Unique, a destination for culture, art and a little peace and quiet.
- 192 As a very culturally alive place to live, but stagnant in that certain elements in town do not want any growth and fight against all types.

193

- 194 small-town friendly with a strong college twist
- 195 Unique and pleasant
- 196 Unique
- 197 Active, progressive
- 198 A high-quality small town
- 199 Vibrant-Active
- 200 An oasis of reason in a desert of willful myopia
- 201 Half funky, half "suburban" or manicured. Getting more and more car-centric (hence suburban feel)
- I choose to live here because it offers the perfect mix of quality of life and business opportunity, but that opportunity is not made available to everyone who seeks it. Not everyone's children will be able to live and work here when they grow up, sadly

203

- 204 Accepting of all
- 205 good
- 206 A fairly progressive community that has too often been directed to the advantage of the "advantaged" residents
- 207 snooty
- 208 Family community --- Natural, healthy focus

- 210 Lawrence is a very UNIQUE community and provides many opportunities for both natives and visitors that do not exist in the immediate area.
- 211 Please see answer to A above.
- 212 A progressive mecca in a state drowning in tea.



213	
214	
215	welcoming
216	Quirky and comfortable.
217	A university city too obsessed with growth.
218	College town. Underpaid and overpriced.
219	
220	Small-town but growing, a little spot of blue-purple in a sea of red
221	very diverse
222	really great small town!
223	
224	diversified
225	
226	Friendly, welcoming, relatively diverse- student centric- heavy emphasis on local business
227	Struggling
228	Small town feel with the vibrant downtown. (too much sprawl far east and west) university feeling with the ebb and flow traffic during winter/summer
229	Fun town - kind of conceided - a nice community to visit-definitely built around KU - expensive, terrible drivers and horrible consturction projects that impede driving. Getting through town sucks!!
230	Young, liberal and open
231	Progressive and tolerant. Concerned about education
232	Diverse and welcoming!
233	Very diverse, just like the county.
234	Complex
235	
236	Lawrence is a wonderful place that promotes diverse thought and local business.
237	great downtown and good neighborhoods sprawl on the edges
238	
239	Open minded and liberal
240	Highly attractive to educated, cultured persons
241	Divers & a bedroom community
242	
	Confused and dated.
244	See Part A. The one thing I don't like is the sprawl in West Lawrence. It seems very segregrated (gated/fenced in housing communities next to strip malls & plazas). It breaks up the community
245	feeling you get from downtown and I don't like to travel toit
245	college town, liberal for the midwest
246	The best place in Kansas.
247	A very attractive place- many programs and opportunities to be involved and participate
248 249	Liberal, community minded, fairly accepting, fairly diverse racially and very diverse economically Small town feel w/ urban characteristics, resistent to change, diverse perspectives
250	Urban-lite, mixed urban/suburban, excellent attention to historical
251	Lawrence has the feel of a small town with many of the amenities of a larger community
252	Suburban college town with character combined with Johnson Co. suburban
253	Small town w/ dreams of growing up, but not too fast
254	Upscale, liberal minded college community
255	·



- 256 Active, proud
- 257 Diverse, bedroom community
- 258 Cares about its people and the environment
- 259 Forward thinking
- 260 Quirky, eclectic, unique, interesting- you have old mixed with new, and while some of the new could have been incorporated in a better manner it is light years ahead of other places I've lived or been.
- 261 Economically rich but wealth and power concentrated with few people. Too much new building instead of reuse or renovation
- 262 Small town America with strong influance from major university
- 263 Very creative diverse community that is reflected in the character of Lawrence
- 264 See page 1
- 265 Downtown and north Lawrence have a neighborhood feel, but much of the city feels sprawled and suburbian
- 266 Little big town. Value history and culture of community.
- Open-minded, global view, friendly and festive, people take pride in their homes & hometown sports
- 268 It seems people in trailers are being pushed out. Maybe approach landlords with better upkeep instead of displacing tenants
- 269 Progressive, cultural, business and educulturally-oriented (keeping away from balance of county)
- 270 Cultural, interesting, full of good products to purchase
- 271 University town with liberal thinking. There is diversity and tolerance for all lifestyles. There is a social conscience that embraces the "common good". Diversity and creativity are especially encouraged. However, there is a greedy tendency to overbuild.
- 272 A city that has protected its identity which many people are jealous
- 273 A college town catering to students.
- 274 Diverse, well-educated
- 275
- 276 college town
- 277 Urban in the east and cookie-cutter suburban in the west
- 278 Small own feel in a University Community
- 279 engaging
- Small town quality east of lowa, relative ease in getting places not during rush hour, great diversity of people
- 281 Small city that tries (kinda)
- Academic, liberal politically, interested in the arts. Pride in community, its history, contrations the majority however are rather detatched from the community
- The feel of a welcoming and inclusive small city with ample opportunities for art, theatre, music, public forums, educational programs. The quirkiness and uniqueness of Lawrence is a major factor in its charm.
- An diverse Midwestern university town that is "full of itself" with elected officials that consistently cave in to "developers"
- 285 Very diverse @ all level's. Most unusual
- 286 Lacks confidence and vision. Not equipped with skill and toolsto make projects work. Especially mixed use. Land use policies are very conservative. Development opportunities are overly mananged, studied and delayed. population growth rate from 2000-13 ave
- 287 Funky & awesome!



- We are fortunate to have a vibrant downtown, which we must ensure continues that way. We show clear signs of sprawl not all of it seems to have been thought out.
- 289 Rowdy
- 290 divided, almost like two city
- 291 Divided inegu table; too commercial. Fiesty spirited
- 292 Small town feel
- 293 Progressive/diversified
- 294 A town that wants to grow but doesn't capitalize on the opportunities
- 295 A unique community based town. Emphesis on local community and experences available. Lawrence is loved for it's uniqueness, not its convenience.
- 296 Progressive, forward looking, livable.
- 297 Still retaining some of the rural agriculture/charm of Kansas while being a metropolitan area that has had a unique identity fueld by the university and arts community
- 298 Fun, Adventurous, Ourdoorsy, Open Minded
- 299 Smart, vibrant, tolerant of all life-styles, very little violent crime
- 300 Young artsy & athelitic educate
- 301 Very nice
- 302 Lawrence is parochially-minded; wanna be big city and wanna be small town; Lawrence is ideally situated to have a picturesque urban core and cultural center (downtown) and maintain major education/research/athletic university.
- 303 Quirky charming unique accepting liberal
- 304 Eclectic
- 305 Progressive Kansas college

- 307 Unique, diverse, creative; however, needs to address needs of low to moderate income housing needs
- 308 eclectric, liberal
- 309 Friendly, creative, safe, interesting
- 310 Vibrant, but mostly a car oriented city.

311

- 312 Diverse, liberal, progressive, expressive, artistic, green-focused
- 313 College town atmosphere with pressure to develop in ways that potentially conflict with the historical character.
- Lawrence is ideologically and monitarily split east / west starting between Meadowbrook apartments and Kasold drive. This needs to change as it leads to improvements out west at the expense of improvements in East Lawrence.

- 316 Unique, vibrant college town
- 317 Suburban for large part, but some close neighborhoods in places. City full of interested people doing a lot of projects (eg art, music, politics, etc)
- 318 I believe we still have a vibrant down town. I would hate that to be destroyed. I would like to make Lawrence more bikeable and pedestrian friendly.
- 319 It seems that Lawrence is moving more and more towards being a city of automobiles, wide roads and parking lots
- 320 Interesting and funky. Do feel that some small group of people have more power than other small groups. But that is everywhere.
- Unique for the state of Kansas, similar to other college towns. Urban sprawl detracting from Lawrence's best qualities. Getting to be a bit to big for optimal livability. Arts a strength.



- Fairly progressive in regard to political thinking compared to the rest of the nation; very progressive politically compared to the rest of Kansas communities. Lawrence is a community of activist-minded individuals.
- 323 livable, stimulating, enlightened
- 324 liberal and inviting, having great schools, with great public servants

- 327 See above
- 328 diverse
- 329 Still with a cohesive city-center but losing it to outside development, both in the suburbs and downtown.
- Trying to become a combination of Boulder, Colorado & Lenexa, KS. Sold it's soul to KU sports programs.

331 332

Eclectic. Land/ED related. Limited development opportunity although that is changing with Venture Park. Still battling to be viewed as business-friendly but I think that has improved some.

334

- 335 Similar to other college towns. Unique from the rest of the state. Fueled by the arts and the sustainability movement.
- 336 Family friendly, positive community.
- 337 Progressive in the arts culture environment and healthy life style
- Lawrence is a warm inviting community of a mix of rich artsy, historical and entertaiment opportunities to get involved, raise children, work and live
- 339 Diverse, vibrant, health-oriented, arts-oriented, college town with a healthy downtown
- 340 Progressive and community oriented. Historical.

341

- 342 Progressive, cultured and diverse, artsy and liveable!! Let's keep it that way!
- 343 Progressive, cultured and diverse, artsy and liveable!! Let's keep it that way!
- 344 nice college town in the midwest
- Funky and progressive college town with a vital downtown and essential green belt. A healthy and vibrant place to live.
- Lawrence has a unique character and strong sense of place in part of the city. It is also diverse. It is growing to be a generic town that works and feels the same as any suburb in Kansas City (ie Lenexa, OP, Olathe)
- 347 Sprawled, excessively dependent on single occupancy autos, on fossil fuel energy, and on most food being from 1500 miles or more, but willing to consider alternatives.
- A unique regional blend of art and culture in a livable city with a vibrant downtown and great neighborhoods. A wonderful community.

- 350 KU-centric, tax incentives for developers are the norm :(
- 351 Quintessentially American with international flavors, old time values and global perspectives through the University, Schools, international students and citizens.
- 352 Diverse and interesting
- There are really 3 Lawrence's. Remains of the rural town, the new settlers from 1970's-1990, and suburbia from 1990 to present.
- 354 Lawrence is diverse, from eccentric to homogenized depending on where you are.
- 355 Collegiate, arts-oriented, liberal, creative



- unique in that we have some big city amenities, with a highly educated and cultured population, and yet still maintain a small town local community feel
- 357 academic, forward-thinking, preserving good things, liberal-thinking
- 358 Cultural, however Need more positive venues/activities geared towards teenagers.
- 359 Arts great downtown
- 360 progressive with encroaching sprawl
- 361 Charming, friendly, somewhat eccentric, socially liberal, tolerant, very smart/educated, almost cosmopolitan w/ small town feel
- Lawrence is a bedroom community with a split personality. It contains a mix of walkable neighborhoods and auto-oriented sprawl.
- 363 It is vibrant, local, conscious of social and environmental issues, and growing. A large player in the community is KU & students.
- 364 Sprawled, excessively dependent on single-occupany autos, on fossil fuel energy, and on most food beingrom 1500 miles or more, but willing to consider alternatives.
- 365 College community small commercial/industrial transportation & distribution beginning interconnective transportation
- A city that is "owned" by developers, landlords, non-resident residential property owners, and the Chamber of Commerce.
- 367 Down to earth/friendly/liberal town. Just the right size
- 368 Liberal /
- Progressive, rooted in its rich history. Culturally diverse, university town, intellectually & culturally vibrant. Ties to farming community.
- 370 Vibrant, artful, respectful of divergent points of view, relaxed, liveable, friendly, looking to the past while looking to the future.
- 371 VIbrant community with a diversity of commercial and residential developments. Ranges from downtown in an urban core to quality suburbs. Provides a suitable living environment for all types of residents.
- 372 Vibrant community with diversity of commercial and residential developments. Ranges from downtown in an urban core to quality suburns. Provides a suitable living environment for all types of residents.
- Proud, college graduate out in the real world, seeking its place, trusting some of the wrong people and trying desperately to appear confident.

2. Would you like that character to change, and if so, how?

2 Start by making government employees get a job and stop pretending they know what "business" is like.

5 limit the number of houses being built on the fringes of the city

6 Ensure the tax money is spent on necessities rather than on unneeded wants. 7

10 Would not like the character to change.

- 11 More understanding of the diversity of each part of Lawrence
- 12 No change

3 4

More fully developed local economy, diversified businesses, small scale fruit and vegetable farms, more downtown residential development, less suburban sprawl.

14 15

16 Improve voter turnout.

- 17 maybe a little more oriented to older people more bike friendly, better public transportation
- 18 Yes. Less developers dictating what we need
- 19 I would like to see the city be more acceptive of commercial growth

20

21 Only iin ways that encourage the residing homegrown businesses & artists, to continue to make Lawrence a unique draw

22

- 23 The character is fine as is. We just need to deliver on our aspiration to offer high quality of life to more citizens.
- 24 Lawrence needs to encourage the growth of primary jobs and encourage the growth of commercial, industrial and retail development. We are falling behind our rival cities (KCK, Olathe, Lenexa, etc.) because we have failed to encourage and welcome growth.

25

- 26 No--it is what makes Lawrence a delightful place to live
- Yes, it would be great if we could market our ideas to the surrounding areas. It currently feels very isolated (within Kansas) and if people can't find an opportunity in Lawrence they often leave the state.
- 28 Somewhat. Continue to work together for the good of the community, not just that in the small bubble of a neighborhood that you live in. Get acclimated with others in Lawrence, not just your area.
- 29 The city commission needs to be more responsive to the concerns of citizens who live east of lowa Street.
- 30 Develope a focus, a plan (enforcable) and an achyievable, affordable schedule to implement it
- 31 Let KU be KU and focus on attracting better business for the city revenue, jobs and progression. Be known for something else besides KU
- Not really, although I hope never again to see what gives every appearance of under-the-table dealings resulting in no-bid contracts and questionable work as has been the case with the bypass/6th street debacle. It looks like City corruption.
- Yes, I would like to change the character to add a cohesive network of urban trail and other pedestrian infrastructure. I would change the character by adding a layer of walkability and bikeability that we currently lack.

34 35

- 36 would like for drug houses and gangs to be non-existant in Lawrence...
- Fewer speed traps, fewer roundabouts, speed bumps, more parking, more road lanes, timed traffic lights. less "art", less arrogant commissioners smoking bongs.
- 38 only to increase compassion
- 39 I would like the desire for a focus on well-being to be the norm.

- 42 Have the commission not be geared towards giving tax breaks to developers who have the money to pay taxes!
- 43 Yes, Quit subsidizing commercial real estate development. Turn economic development over to

someone with some common sense and just a small amount of talent (something the Chamber clearly lacks). 44 45 More pedestrian friendly; less emphases on growth and more emphasis on maintaining our unique character. 46 Walkable, rideable, sustainable city. reputation for energy efficiency and environmental sensitivity. Attractive location for retirees. 47 Keep the good that we have 48 No 49 Bring better jobs here so they don't have to drive so far to make a decent wage. 50 51 52 no 53 more downtown parking, more connection to North Lawrence, more riverfront activity 54 55 Save the natural environment 56 57 Get stronger... Be a leader More infill development with consideration for existing housing stock in the infill. Study what draws and keeps people in Lawrence and reinforce that. 59 Taking care of existing infrastructure & getting the city of Lawrence to go to an independently elected mayor & a ward system instead of an antiquated 100 year old popularity contest of an atlarge elected city commission 61 I would like to see a better living wage. 62 Embrace new medicinal research regarding all kinds of herbs-Let the Holistic well-being approach be supported-whereby supporting our local farmers more. 63 64 In general, no, but it's getting way too big 65 66 67 68 69 Have even more young people involved in the town so they can feel like they have something to do and that it's their home. 71 more transportation options such as bike paths and walking paths 72 No! 73 74 75 no 76 Yes, to promote the things that make this place unique; not necessarily the same as the past, but unique in a current way. 77 No 78 79 Get back to square blocks with alleys.

existing neighborhoods

Become a community more focused on pretecting and preserving the economic health of its

- 81 No!
- 82 More cow bell.

- 84 more anixation of industrial land and block special interest groups from preventing that
- 85 No

86

- 87 If you want to attract people and business, the growing taxation has to stop.
- 88 No
- We are on the right tract with downtown development and the likelihood of new companies locating in the east side business park where Farmland Industries used to be.

90 91

- 92 Less big box crap. Less national chains. More local business. Neighborhood, walkable commercial areas.
- 93 I would like the character of Lawrence/Douglas County to be more true in practice than in the abstract.

94

- 95 I'd like it to stay that way.
- 96 I appreciate the small-town mindset of Lawrence, as well as some of its more urban sensibilities. I would love to see more city resources directed towards equalizing the quality of life for everyone, instead of polarizing it.
- 97 NO
- 98 Feels sometimes like developers run this town but don't give back what they should. More thought given to equality across the whole town to help ease the east/west divide that is both real and perceived.
- 99 Keep it going.
- 100 There has been a trend in Lawrence where a lot of corporate businesses are coming in and pushing out the local businesses. I do not like this.

101

102 I would like to see a more stable community with planned growth for residential and economic interests.

103

- 104 No, I would like to see more inclusion of diversity and less large development
- The city needs to be more ballanced. There needs to be something the city can hang it's hat on besides the university and the home/apt. construction industry.
- Stronger public transportation, dedicated bike paths separate from traffic, well-maintained sidewalks and trails for pedestrians.
- 107 Thoughtful development, with \limits on folks like Compton, who has taken over Vt. for his development of another tall building in downtown.

- 109
- 110 A fair and balanced decision -making group that will consider the needs of the majority and not the few with narrow and specialized desires
- 111 Longer term goals and vision for the beauty and value offered by the unique character of the county
- 112 no change needed
- 113 No
- 114 a more realistic view of what is needed for all aspects of the city instead of following trends

without clear visioning of this community

115

- the disparities in income are becoming more and more apparent, thus the Johnson County descriptor. More affordable across incomes housing options that aren't all apartment complexes, better in fill of all neighborhoods.
- 117 More moderates.
- 118 I don't particularly want that to change.
- 119 No, I love the character of Lawrence

120

121

- 122 Build better sidewalks and bike lanes; connect walkways and bike lanes; Add SAFE crossings across the SLT
- Restrict development, continue to restore and revitalize downtown, limit urban sprawl, maintain green and natural areas for our children's future.

124

125 No

126127

- 128 move a bit more moderate, not quite so liberal---be more econ devo friendly
- 129 No
- 130 No.

131

- 132 I want to see more safe housing for people who are aging and/or disabled. I would like to see patio homes with yards.
- 133 Stop developing! Incorporate beautiful green space into planning. Expand public transportation
- 134 First, when someone calls, actually take the time to listen and answer the questions. Treat our citizens of Lawrence with respect. We do pay the taxes around here.

135

- 136 better jobs, better wages
- 137 I would like to avoid excessive urban expansion

138

- 139 Better and more thoughtful planning.
- 140 Not at all--have traveled the world prefer it here.
- 141 No!
- 142 I would like to see better infrastructure for local commerce and community building
- 143 Various interests supporting each other.
- 144 Absolutely! Remove the city manager and stop the corruption within the city
- Lawrence should adopt City Codes that closely regulate rental properties in the city, particularly those in neighborhoods close to the KU campus.
- 146 Increase openness of KU and HINU to residents (KU/HINU go out to residents in presentations/hospitality (examples: open HINU mueseum for special presentations and have faculty go out KU become more welcoming to residents, i.e. parking for Spencer/Spoone
- 147 No
- 148 Stop suburban sprawl and maintain unique character (vs. imitating Johnson County). Stop giving away tax abatements and enforce those that haven't met their side of bargains.

- 150 Redevelop the inner core.
- 151 Hell, yes. Wiser elected officials and a less pro-development staff would be a start.



152	
153	It would be great if more local jobs would be available that pay more than minimun wages.
154	
155	more living wage jobs
156	
157	No.
158	Be more open to growth in untraditional ways
159	No matter how many law officers a community has criminal activity is impossible to manage because crime must take place first.
160	The greater population and majority should be asked how they feel.
161	I love our character, but am concerned that we must grow by 30 - 50,000 employed citizens over the next 20 years to remain vital. A stagnant bedroom community won't be able to sustain itself.
162 163	, , , , , , , , , , , , , , , , , , , ,
164	no changes.
165	no changes.
166	I would not like the character to change unless it's expanded on. Increasing accessibility to transport, the bus should run on Sun and should run longer hours to accommodate those who rely on it to get to and from work, and more access to community gard
167	We need to be more open for economic development, not just locally, but nationally. I'm concerned that our image is permanently damaged nationally.
168	NoLawrence is great as it is
169	more choice of retail. With choice I do not have to go to Topeka or KC. Mass st retail is a total waste of space for the average person/family that calls Lawrence. Mass st is geared towards KU students
170	No.
171	
172	
173	no
174	Violent crime needs to be reduced. The City and County need to make it easier to rebuild the eastern half of the city, perhaps as an affordable housing initiative.
175	No
176	
177	I'd like a focus on preserving a college town feel with a vibrant downtown and less expansion to the west
178	
179	
180	i like Lawrence
181	
182	no!!
183	Less catering to special interest groups and listen to the mainstream residents - many of which do not work in this community.
184	Quit zoning properties in all directions for the benefit of special interests, rather than maintaining what currently exists.
185	
186	Accept the chain stores and restaurants but keep them in design and outskirts, like the northwest Walmart.
187	better transportation on other roads beside mass , 23rd street, 6th and Iowa

188 189 I wish our community was more progressive, more accepting of "new" - but proven - ideas for infrastructure and cultural development. 190 it is, unfortunately, changing somewhat already--I find that bothersome. I would rather see it keep the small-town feel, as that is what has set Lawrence apart from other cities its size. 191 Providing more incentives for artists to live and work here. Providing more art and cultural emphasis. Providing more art and cultural funding. Providing art and cultural tourism. 192 Yes, I would like to see the various cultural life of the city stay vibrant, but still allow the city to grow. 193 194 no 195 It needs to actually meet the progressive reputation that it has in the Midwest. 196 No. 197 198 Denser commercial development, better public transit, and less big box development 199 No 200 201 More walkability, more community public spaces Job creation leading to robust geographic expansion to the borders of the UGA and population growth 203 204 Better Infrastructure in older parts of Lawrence 205 206 A community that responds to the needs of its broad intergenerational diverse population in terms of income, age, ability etc. 207 more inclusive of outlying communities within the county 208 NO --- Too many large scale stores and apt building are strangling the small business and farmland 209 210 I think we need to prioritize how we allocate funding (and in many cases IF we allocate funding) to preserve Lawrence's unique character. 211 Please see answer to C above. 212 Fewer Mexican restaurants downtown. There are more than enough already. 213 214 215 no. 216 I'd like the community's aesthetic to bend toward modernism over ersatz historicity. New library (good) vs. Oread Hotel (bad). 217 Stop struggling induce faster growth. 218 Yes. I'd like it to be run FOR the people, not the developers 219 220

better education for those choosing crime or those struggling with homelessness to live a less stressful life

223224 no225



- 226 More family oriented as opposed to student oriented cost of living, local businesses, crime prevention, etc.
- 227 More voices in decision making: i.e. women, people of color, all ages, blue collar & under/unemployed. 5 white men on City Commission reflects the power base. At least there is a woman on Cty. Commission.
- 228 less "cookie cutter housing tracts
- Just like Lawrence to be more mindful of surrounding communities, more green lights Yes I would like the character to change less snobby people, just becasue there is \$ available, doesn't mean you should spend it (too many roundabouts)
- 230 It is becoming more corporate and less oriented to quality of life
- 231 Would like to see more investments in sidewalks and bicycle lanes, building and maintenance.
- 232 Not sure.

234 It seems like the focus has been on drawing more money and recognition to Lawrence (Rock Chalk Park, SLT development, building projects at KU), but we need to be better stewards of what we have, including the people who fall through the cracks.

235

- 236 No
- 237 less sprawl

238

- 239 More local businesses, increase in the use of alternative energy sources
- 240 More hiking and biking paths.
- 241 I would like to create jobs for those who work outside of Lawrence so they can work here.

242243

244 It would be nice to have more things to do n town. Example: shopping malls, family fun center. I think these might add to the city's shopping/entrtainment options.

- 246 Iproved options for transportation, less cars. More local jobs-living wage
- 247 Less emphasis on liquor
- 248 Making housing, services more accessable to lower income individuals- less handouts, more handups! Programming geared towards KU term change
- 249 I would like to see a more unified vision of Lawrence. A place for people to live, work, and play
- 250 Maintain urban, downtown, historical aspects
- 251 I am not sure this character is sustainable. The desire for additional amenities contune to grow while the tax base seems to shrink
- 252 1. Fix deteriorating infrastructure of old parts. 2. Increase downtown high density development
- 253 Lawrence should embrace its role and place at the center of a large metro area, not a bedroom community between two cities.
- 254 no
- No changes just expand character throughout new developments in city areas. Should keep Lawrence feel not look like Anytown, USA. Improve gateways to city to "look" like Lawrence.
- 256 More activities to choose from
- 257 No
- 258 Nothing
- Less concerned with short term gains by developers promising economic benefits that don't actually help anyone but the wealthy
- 260 No. I love Lawrence's character- it's part of whhy I was so keen to move here when the



- opportunity arose.
- Yes, less unemployment, more jobs in local infrastructure improvements. Renovate existing buildings instead of building new
- 262 No
- 263 No
- 264 See page 1
- 265 More neighbor stores and less large shopping centers
- 266 No

- 268 I like the fact landlords will be regulated by the city
- 269 Recognition and inclusion of other cities and townships
- 270 I would not like to see anymore expansion westward towards Clinton Lake
- 271 no, however, I think growth for the sake of growth threatens the character of Lawrence. We should be able to prosper better if we love what we have rather than having what we love. Wanting more and more and bigger and better will doom us.
- 272 no
- 273 no
- 274 no
- 275
- 276 no
- 277 Housing development should not look like storage units for humans. Have some character.
- 278
- 279 None
- 280 I have few complaints execpt for the growth particulary west of lowa which reminds me of Johnson County
- 281 I would like for Lawrence to be more inclusive, not just focused on the needs of the wealthier citizens
- 282
- 283 NO!
- We must put sustainability first in all decisions. We must not give tax abatements to firms that abandon the city. We must rejuvenate East Lawrence housing.
- 285 NO
- 286 Change "no growth policy character" of the city and county. Make policies innovative, flexibile, & inviting. Evaluate a projetc's density, intensity, and compatability by site design policies and standards.
- No. It's a great mix of weird & fun & caring & friendly.
- 288 A unified vision for supporting arts and urban culture downtown, with apprecication for own classic midwest style. Controlled growth along corridors where infrastructure can support
- 289 Yes!! more respect
- yes. It would be nice to work on a plan to unite East and West Lawrence a bit more and provide more equity. Plan parks west, better businesses east. Work to integrate the city better
- 291 Less divisiveness less cookie-cutter development
- 292 Innovative detination to live and work and open a business
- 293 No
- 294 more growth oriented but smart growth
- 295 It is critical for this character to remain becoming another Johnson County suburb is a community killer.
- 296 More green space; transportation infrastructure which includes bicycles and foot traffic, similar



- to Portland, OR.
- 297 It already is; the cultural arts plan is a good idea but as expressed in documents and executed thus far gentrification is occuring. There has been loss of agricultural land and density that is evolvoing accommodating traffic
- 298 No except if we could help the homeless people into jobs and homes
- Our leadership is too regressive, especially in terms of development and economic policy, they need to stop gentrifying neighborhoods
- 300 More bike lanes, bike paths, more bike parking downtown
- 301 Nope
- 302 No- the above described character should be preserved, maintained, enhanced
- 303 Absolutely not!
- 304 Nah that's why some people live here
- 305 No

- 307 explore and address needs for safe, efficient, affordable housing
- 308 no
- 309 not really. except affordability
- 310 I would like to see people able to walk/bike more safely.
- 311 NO
- 312 More focus on the centralization of the downtown retail district. Also, more focus on bicycle and pedestrian accessibility throughout Lawrence.
- 313 Not substantially but development and growth will occur regardless. It needs to be measured and thoughtful.
- Remove the ideological split and make people understand that someone isn't an untermensch just because they live in a 100 y/o stick built home and not a tickie-tack McMansion.

315

316

- 317 Create a more neighborhood feel in each part of town. Especially through walking, biking, connected park system, smaller neighborhood markets
- I would like to see more infill. I am disappointed at seeing vacant buildings on Iowa near corner of Clinton Parkway. This is happening while we are still spreading west. Why?
- 319 I would like to see a city that focuses on all citizens, and enhances their transportation options, including walking and biking as well as their recreational experiences.
- 320 I would like it to keep its character but allow for growth without sprawl

321

Would like to see city & county commissioners listen to & respond to voters when an expensive &/or important decision is made that potentially effects the entire community, ie: Rock Chalk Park, theproposed police headquarters

323 324

325

326

- 327 No changes beyond ensuring that it is sustainable and protected.
- 328 less crime

no.

- 329 Emphasis on locally owned businesses; public entities such as schools and library.
- 330 The character I'd like to see (small family businesses) seems to be a done deal. Downtown has more and more chains replacing mom & pop businesses & the west and south are primarily big box / chains.

331 332 333 Improved infrastructure, particularly w/ technology - high speed fiber - not sold on Wicked though. More interested in Google. Need that infrastructure to attract tech sector. 334 335 No 336 I'd like some areas to feel safer, especially in the evenings. The walking trail just that goes through the East side could feel safer. Some of the streets are not well lit or really lit at all. 337 No 338 339 More local employment opportunities, more bike/ped facilities like a connected trail loop with spoked to major destinations 340 341 342 I would only want Lawrence to increasingly value and put money into what we already have - soil, native prairies, a great river, history, culture, the arts!! 343 I would only want Lawrence to increasingly value and put money into what we already have - soil, native prairies, a great river, history, culture, the arts!! would like lawrence to gain some independence from KU, not keep school and other activities/events tied to KU's academic year and athletic activities 345 No 346 I would like Lawrence to stop growing as a KC suburb and start growing as a unique community that has a sense of place. A feel that you know you are not in Overland Park.

- 347 We need to build our strength on community resource and skill sharinf rather than consumptiondriven unsustainable economic growth. We need to power down.
- 348 I want to see development and change and growth done with better consideration for the unique culture and history and community we have.
- 350 Promote in-fill, downtown growth, reduce instances of incentives for developers and shift these resources toward small business.
- 351 No: Lawrence has grown beautifully in the 45 years we have lived here and we hope to watch it grow in the years ahead.
- 352 I like it as it is but would like to see even more programs for people who cannot afford food and
- 353 You can't change the past. What I'd like to see is more integration and understanding and interactions so we understand each other better.
- 354 Accentuate that diversity what it cannot be is a new Johnson County, but that is the direction west Lawrence is heading.
- 355 I like it the way it is.
- 356 no, I think it's great
- 357 No.

- 358 Not really, just evolve in a more positive way.
- 359 Expand the arts and walk ability of neighborhoods
- 360 built up, not out
- 361 Do not want it to change to auto-dominated suburbia dystopia, big box hell
- 362 All residents should have access to services and opportunities via bicycle/walking, good jobs, and housing options.
- 363 No



- We need to build our strength on community resources and skill sharing rather than consumption-driven unsustainable economic growth. We need to power down.
- 365 More emphasis on pedestrian and bicycle connectivity to entire county and surrounding communities
- The City Commission should protect and enhance the quality of life of neighborhoods instead of turning them into "student slums" for the benefit of rental property owners.
- 367 No change, we don't want or need to become Topeka or Kansas City

- 369 Preserving the character of Lawrence as described above, is vital to the uniqueness of Lawrence.
- 370 Lawrence is exceptional as a small-ish, midwestern town- but as we continue to grow (and we could be accepting of growth, because that perpetuates vibrancy) we need to be more open to trying new things, thinking bigger and broader.
- 371 I want to avoid a top-down management of growth and development. There is no one size fits all method for commercial and residential growth and development. I think we are on the right path.
- 372 I want to avoid a top-down management of growth and development. There is no one size fits all method for commercial and residential growth and development. I think we are on the right path.
- 373 Relax, look around & learn, be open to ways of growing & maturing that don't harm you or others, realize that the old models of government will not work for the environmental & cultural shifts that are upon us.

3. Describe your vision for Lawrence and Douglas County in 20 years.

1

2 A City that stops wasting my time seeking input it will ignore and is only sought so it can check a box.

3 4

- 5 Respectful of our agricultural heritage and resources, and more white collar jobs so that we're not a bedroom community.
- 6 A continued growth that ensures the residential aspect of the city is maintained. A growth of business areas that compliment residential growth of the city with proper limitation/slowing upon the development of additional multi-family living units and apartments.
- 7 A lake resort would be great for tourism
- 8 Better suited for seniors; housing, transportation. More jobs that pay a decent wage.
- 9 More affordable housing in the older West Lawrence type style. Green space and unique options so all the houses are not the same. Less like the developments in the new expanding west Lawrence. More regulation of student and low income housing landlords. A continuing emphasis on affordable public transportation and accessible arts and culture programs. Many art, theatre and music events are too expensive for the average person or family.

10

11 The governments of the City of Lawrence and Douglas County need to take effective steps at working together and minimize the inefficiencies present within both organizations. Whether it be unnecessary employees pulling substantial salaries while delivering little to no value in their work output, or the archaic methods of conducting government business while ignoring the technological advances of the 21st century. We need to get with the program to make Lawrence and Douglas County a hub for creative and tech oriented young people to want to stay. A place is



- only as good as the young adults who wish to contribute to its future......and now they are dropping like flies out of here.
- 12 About the same as now. Lawrence will be larger due to private sector growth. Douglas County will be more suburban. Plenty of opportunities for conflicts between city folks that have relocated to rural Douglas County and their agricultural producer neighbors.
- I would like to see a community on the forefront of sustainable development. Aspects include land and water conservation, wise use of high quality soils for small scale agriculture, fully developed pedestrian/bicycle connectivity including pathways that do not share space with cars and trucks, more downtown diversity in businesses (not just bars and restaurants). More quality residential opportunities downtown, less suburban development (sprawl), integrated public transportation, development of commuter rail between Topeka, Lawrence, Kansas City and perhaps other cities, high(er) rise apartments downtown with rooftop gardens, permeable sidewalks and parking lots, more diversified water retention infrastructure including canals and urban ponds, increased efforts to plant trees of all kinds while discouraging suburban style fescue lawns. I could go on.

15

16 Unhampered growth. Ease restrictions. Make it attractive for development and treat all developers equal

17

- A continued, sustainable big-picture viewing area. Leading the state in terms of progressive actions to better all citizens and provide access to services and aid for all.
- 19 A large, modern metropolitan area with easy access to neighboring cities. Large recreation areas with adequate commercialization to invigorate the city's economy and attract area residents to recreational activities.

20

21 Better cooperation between institutional, public and private entities to encourage enhanced educational opportunities, a plan for award better consideration to local entrepreneurs (such as Free State Brewing) with products that put Lawrence in the public eye, rather than spending on speculative projects that often do not meet income, IRB/TIFF, or job/job wage projections. Developing any proposed district to balance current neighborhood/residential use with proposed redevelopment.

- 1 would like to see a city with mixed use developments that allow us to build vertically instead of sprawling outward. The city/county should have an active transportation network that allows folks to get to jobs, school and other everyday destinations by bike, on foot, or with assistive devices. Builders should be required to use universal design that supports people of all ages and abilities.
- In 20 years, I would like to see a cluster of new retail options in northwest Lawrence near Highway 40 and K-10 along with a continued expansion of the retail hub at 33rd and Iowa. This will increase our community's retail pull factor and consequently our sales tax and property tax revenues. In addition, we should continue to encourage denser development in the downtown area to encourage more residents to move downtown, which will gradually bring about a higher level of diversity in the downtown retail options. Finally, we should avoid top-down efforts to manage or control growth and instead embrace the commercial and residential growth that will naturally occur through the market. It is no secret that Lawrence is continuing to grow west with new neighborhoods being built in the area along K-10 from Highway 40 up to Bob Billings Parkway. This is an attractive area for new residents and any efforts to control "sprawl" will only



end up making land more expensive in Lawrence and will discourage families from locating here. The leaders of our community should embrace the diversity of our housing stock and not discourage growth at the fringe of our community because this growth will help increase the economic vitality of our community.

- 26 Thoughtful downtown development and careful expansion into the county.
- As the university is such a major employer and provides a large part of the population, it would be great if students were more involved in the community (besides restaurants, bars and shopping). They should be active in the community: create businesses, volunteer and purchase property (pay taxes and get a Kansas driver's license, etc.). I see more involvement in the community and more opportunities for local businesses and farmers. I really like the ways the community is growing the past few years... more parks, community events, volunteer opportunities and class/educational opportunities. Keep going in that direction don't go the generic community route with big restaurants and box stores where no one knows each other and there is no loyalty or understanding of the community and it's history.
- 28 I see Lawrence as a community that people continue to desire to live in. Walking trails, parks and more throughout the city connecting us all!
- I hope the city does not put the bus hub at 21st and Iowa. There has to be another location that is not near neighborhoods. My vision for the city would include dog parks in the city limits. There should be an outdoor pool on the west side of Lawrence. It is ridiculous that a town this size has only one outdoor pool. There should be a street east of the city limits on K-10 that connects to downtown. 23rd and Massachusetts should not be the main southeastern entrance into Lawrence. This should have been years ago. Brian Jimenez needs to be replaced as Code Enforcement director. He is ineffective and inconsistent in monitoring and enforcing city code. I hope before the next 20 years, that the City of Lawrence uses contractors who put in better streets. The streets in Lawrence have been bad for several years. Thank you.
- 30 Living clusters connected by good roads (and bike trails and poublic transportation to shopping and civic clusters. I see us moving away from the "downtown" centric notion to include all citizens in a comprehensive concept.
- Folksy is cute if there is something behind it. The majority of the downtown, that seems utmost to the city leaders, can survive on it's own and prosper if the businesses are sustainable and worthwhile in the first place. Grow the city and county by bringing in businesses that will serve the communities, bring in needed jobs and bring it all into the 21st century. More focus on what the people that pay for the county and city want and need.
- A thriving mixed community that has good outdoor recreation opportunities, including biking/hiking trails and good sidewalks everywhere, good public transportation, arts and culture opportunities for all ages, and enough affordable housing that people do not have to live in Topeka and commute to work in Lawrence. Agricultural land uses need to be protected from city sprawl, especially our most productive land, the cities should build up instead of out, which is a positive aspect of current downtown Lawrence developments. Growth needs to be controlled and aimed at smart growth instead of profit taking by unscrupulous developers who may build inferior structures that simply do not last. Housing needs to be affordable, public transportation is critical, light rail between KC and Topeka and the Douglas county communities would be ideal. Accessibility to clean water and healthy locally grown food is important. We need to consider whether growing ever larger and sprawling all over our good rich earth is actually sustainable.
- 33 Lawrence's downtown and older neighborhoods will be stable and thriving with a good mix of affordable and market rate housing, groceries, retail, restaurants and business. Mixed uses will rule the day to allow live/work/shop/play in close proximity. The city will be ringed with a fully



connected bicycle loop. The neighborhoods will all be linked to the loop with an off-street pedestrian and bicycle greenway network. The community will be healthier and happier. Newer commercial areas (i.e. south lowa) will begin to include better mixed-income residential amenities in near proximity and will also be more pedestrian/bicycle friendly.

34

35 36

I would like to see more county financial support for children, aging/elderly, disabled and mentally ill programs and providers of care. I see a need to continue to adequately fund the Douglas County Extension office- so many great programs- there needs to be a set budget.
 A functioning 4-lane divided bypass, efficient motorways, absence of artificial "traffic calming", moving beyond the myth of "speed kills". A government that actually listens to constituents are

moving beyond the myth of "speed kills". A government that actually listens to constituents and hears constituents, instead of merely tolerating everyone's two minutes. A city which perhaps finds no compelling reason to fluoridate the water supply if the constituents don't want it. A city with regulations that address risks which cannot be managed any other way, but does not regulate in a way that creates barriers to free enterprise. A city with a fire department that does not think extension cords in good repair are an unacceptable risk, and does not think that a fire extinguisher that is 13 months old is a public hazard. A city that, if it must issue building permits for replacement water heaters, actually goes and inspects afterward, without being hounded into it. A city and county that lets Ham Radio Operators do their thing, without arbitrary and capricious height restrictions, and which does not seek to outlaw mobile use of radio while outlawing cell-phone-texting. Not MORE government, but rather BETTER government.

I'd like Lawrence to be a place where all people earn a living wage if they work full time. I'd like there to be health care available to all citizens of Douglas County. I'd like to see an increase in services to low income people and people with physical and mental disabilities, I'd like Lawrence to be more inclusive of these people, with more free activities. I'd like to see the Arts Center grow and for their classes to be more affordable - I've been priced out of Jewelry class, and I make a decent living. I'd like to see more funding for local social service agencies like Van Go and the Social Service League. I'd like Lawrence to grow up and not out, perhaps using some sort of urban growth boundary. I'd like there to be more low income housing, and I'd like the bus system to become more efficient and effective so that people with cars will want to use the bus system to get to work because it's actually easier. I think giving giant tax breaks to big corporations to move here is a big mistake, they just move away when someone else offers them a better deal. I think the idea that people are going to come to Lawrence for conventions or for giant sporting events is ridiculous, and I think we need to focus on making the city more livable for the people who live here, rather than building things like the Riverfront Mall - total failure, big expense, environmental degradation, now houses a hotel and a low income health care facility or that strip mall that was supposed to be an "outlet mall" and such a big deal in North Lawrence, which now houses the DMV, a church, and quite a few empty storefronts. These things were expensive follies, and I think we should not follow them with more expensive follies. I love the landscaping along second street, it looks great next to the motorcycle stores, tattoo shops, and car part stores. And hey, I'm a North Lawrencian, so fancy it up. But the idea that people were going to WALK from downtown to that mall by I-70 to shop was preposterous. Why? We've got a great downtown, let's focus on expanding that up and around on New Hampshire and Vermont Streets. I'd like to see us preserve our historic buildings and the charming character of Lawrence, rather than focus on making rich people richer when we make policy.

39 That all laws, practices, events, etc., are designed with the well-being of citizens in mind.



- 42 I think that there will be some growth in the area, but to the detriment of residents. The need for jobs is very high on the list. Not just jobs for highly educated researchers, but low income people to on a living wage! If taxes keep increasing, it will make it even more difficult than it is now to survive on a minimum wage job.
- 43 Growth does not pay it costs poorer quality of life, higher taxes. KU will continue to decrease in enrollment (unless it can convince the other universities in the state to close) as this world moves away from campus-based education. Hopefully Lawrence will do no more than maintain its present population. Few can honestly deny that Lawrence was a better place to live when it was big enough for one high school, but not two. Once it tips over the 100,000 mark, it will differ very little from Johnson County. A good argument can be made that the failure of Lawrence to attract new industry (in addition to the ineptness of the Chamber) is the "Johnsonification" of it. The more we become like Johnson County, the less reason there is for businesses wanting that environment to move here.

- 45 More public transportation, bike lanes, safe pedestrian sidewalks, no development along the new SLT; safer 6th street and 23rd street; more forethought on road construction scheduling.
- 46 Design for walk and roll. no new cul-de-sacs. sidewalks everywhere. places to sit down every three blocks. wildlife corridors. no more downtown highrises. No more sprawl. No more overdevelopment leading to stressed shopping centers and decaying rental housing. Planning staff that makes independent, professional, incisive recommendations. Continuing East side improvement. New Kaw bridge between Lawrence and Eudora. Merger of city-county government leading to lower taxes.

47

- 48 Preserve the history and the personality, particularly Downtown
- 49 Better jobs. Make the roads wider so that you don't have to sit behind someone at a light if you want to make a right turn. Also spread your retail outlets out to other places besides South Iowa and West 6th street.

50 51

- 52 A healthy economy with industrial and white collar jobs available not only in Lawrence but also in Lecompton, Eudora, and Baldwin. Continued effort to protect agricultural resources.
- 53 expansion north and south, expanded riverfront park, more festivals & markets
- A clean and beautiful community with care of its green space and expanded retail services to attract more shopping and tax dollars to be spent in our community
- 55 Sad for the land

56

- 57 Continued support of schools. Innovative replacement of infrastructure. Expansion of sidewalks and bike paths in order to support bike commuting and close knit neighborhoods.
- A city and county where everyone pays their way, not just the powerless taxpayers who can't swing sweetheart deals with the commissions. Realize people still want to move here, we don't have to give the world away to promote development.

- 60 I'm getting out of the city of Lawrence, the county of Douglas & the state of Kansas as fast as possible due to the aforementioned answers plus the fact that the state of Kansas is so far conservative republican right that there's no hope of a working person's family being able to afford to live in Lawrence Kansas anymore.
- More jobs, better living wage. More support for local nonprofits that are working toward these goals.



More health clinics, massages, herb shops, focus on exercise but yet open to the sophisticated world of technology-Something like S.F. - Berkeley without all the political BS. Build a Community College PLEASE-coming from CA I can't believe this little wonderful town does not have one-JCCC is so far away. KU should have a community college to support there college like UCB they opened Berkeley Community College about 4 yrs ago and it's blowin up !! this would give the kids something to look forward to in terms of education-sports, jobs, somewhere to hang out, dances etc. - Everyone can't afford KU now do they qualify. Meanwhile these kids are left behind with the only option JCCC and 40 min ride and some can't afford this. This is Douglas county's only downfall - no community college - Ban PIT BULLS - its not the dogs but the types of owners they have that make them have a bad rep, but one all it takes is one mistake and more damage can be done as oppose to a German Shepherd getting lose.

63

We support with our time and resources the good things to promote quality in our lives and we stop expanding which dilutes our resources.

65 66

I would like to see Lawrence continue to develop its independent, creative, self-motivated attitude. We moved to Lawrence because of its local, thriving community - it's a place that doesn't need to copy other cities or become more cookie-cutter.

68 69

- 70 More places and locations where teenagers and college kids can have fun. Make Lawrence more young people friendly.
- 71 I would try to halt urban growth or urban sprawl. More apartments in the central area would be great.
- A place that uses its resources wisely to balance growth and preservation of our natural endowments. A place where diverse people can earn a living wage and live the lives they choose. A place that does not tolerate the current "food desert" that is eastern Lawrence while allowing overlapping grocery stores in the west.

- 74
- 75 I like Lawrence as it is. So, minimal change and no tax increases. It is a great place to retire, but retirement often means fixed income. I hope KU will become a quality institution, and get back to providing a quality general education, as opposed to this KU Core. Traffic patterns are a problem, so public transportation is important. Urban sprawl must be stopped. If there is not one already, a water line link between the two water plants is needed. Clinton Lake may well be dry by 2034.
- I would love to see Lawrence be known as a progressive, unique, "hip" Midwestern town that promotes and fosters local businesses, makers, artists, growers, agricultural producers, and other "off the beaten trail" aspects of a town. I would also like to see better relations with the KU community including educating students on basic etiquette of being a good neighbor--simple things such as not trashing yards and picking up after dogs. I would also like to see more police enforcement of DUI and other simple things that make a civilized community. I would love to see the parks and recreation activities such as band concerts, classes, and festivals continue or expand. More bike paths and better enforcement of driving to make cycling safer. I'd also like to see a continued and expanded focus on historic preservation in town.
- 17 I would like to see other areas of the town being treated better. West Lawrence is where all my tax dollars go and I don't live on that side of town. I live in North Lawrence and it is really hard to walk my dogs safely due to insufficient sidewalks. Many times I have to walk in the middle of the

street and put myself and my pets in danger. It would be nice if there was a closer grocery store for us and for the East Siders. I have many friends that live on the far east side of town and have quite the drive just to go to the grocery store. Maybe stop making so many damn grocery stores in one area (6th and Wakarusa) and put them where they are really needed. I know that I am just a lowly NoLaw resident but I would like to see my tax dollars spent on something that actually benefits me and the other Sandrats.

78

- 79 The same physical foot print that has increased in density and walkability.
- 80 I would like to see the City adopt growth management strategies that would help to restore the balance between the pace of growth of real estate supply and the pace of growth of demand for that real estate. If the city continues to allow real estate supply to grow faster than demand for that real estate is will continue to harm older neighborhoods as older properties suffer from declining values, to harm older commercial districts as older properties will be unable to successfully compete for tenants, and to harm the downtown as it competes with sprawling new commercial centers on the perimeter of the city.
- 81 Same character but with enhanced human services, more environmentally sustainable practices, and a commitment to keeping downtown vibrant. Public transportation to Kansas City and Johnson County will be critical. Availability of mulch-generational housing (nursing homes connected to day care center would be a start) for those who are permanent residents.
- 82 I hope it doesn't change very much. I hope it doesn't grow much bigger. I hope it continues to embrace and encourage sustainability, green living, healthy lifestyles, and value locally produced products. I hope it remains a great place to raise children. I hope it will be a great place to live in retirement too.
- 83 A thriving town were people flock because of equality and opportunity. Business is good and people are happy and recreation is abundant. Lawrence will be a model for how other city would like to be. A place with low crime and hard working people who are proud to reside in this great place.

84

85 Civil unrest and depression if UN Agenda 21 is furthered in Lawrence.

86 87

- 88 Economic development in this community is driven by an exclusive few who hold the power and the purse strings. While it is exciting that this group is growing this community and making it better for everyone, I would like to see in the future a broader involvement from entrepreneurs.
- 89 We will be even more vibrant with an active business community but balanced with improved residential areas designed to meet the expectations of the Baby Boomers. Hopefully the University will grow but there will be a better balance with other business sources and broadened tax base to support our desires. There needs to be more opportunities for good income employment.

- 91 Strong business development in business parks. Strong retail on Massachusetts Street. Senior Center to take a leadership role in making Lawrence a retirement destination as well as a portal of information for access to senior services.
- 92 Improved infrastructure (streets, curbs, sidewalks, utilities). Local owned businesses intact and thriving. Lawrence and Douglas County a unigue and self-contained community and not an extension or bedroom-community for Johnson County or KC. KU and KU campus growing and thriving. If national chains move in they are forced to be build thoughtfully and appropriately.
- 93 I would like Lawrence to become a tech hub for the midwest with 100s of entrepreneurs making

use of the smart and talented people that pass through KU. I would like Douglas County to become known for smart agricultural practices and to have specific agricultural resources that are done better here; this would be akin to Napa Valley or Kobe Beef, but something distinctly Douglas County.

94

- More focus on decreasing the ever widening gap between East and West Lawrence. It's like having two different towns in one and they both have very different agendas and goals. Plus PLEASE STOP building huge buildings downtown. It's ruining the feel of Mass. Street. Now instead of seeing the sky or sun, it's just giant shadows from these mamoth buildings that people don't really use. And while they try to "match" with the asthetic of downtown, it all starts to look so cookie cutter and lacking any thing diversity.
- 96 A town that has maintained its dedication to taking care of its own, whether that be a multimillion dollar investor or the recovering addict sleeping in South Park. A town that has increased its support of its resources and developed a well-respected shelter for those experiencing homelessness, facilities equipped to deal with a variety of mental illnesses, adequate low-income housing, etc.
- 97 I would like to see the City maintain the quality of downtown, and work toward more walkable neighborhoods. Quit creating roundabouts as the end to every issue. Maintained vibrancy of the artistic community and positive relations with both KU and Haskell.
- 98 More bike, pedestrian, public transportation friendly. More underpinning and support for local food systems. Recycling and composting made so easy and common place that's it's easier to do this rather than make garbage. Incentivize recycling by charging people for trash pick up based on how much trash they put out. Closed pedestrian areas (like downtown). School gardens totally supported by Lawrence business partners. Enclosed Farmers Market. Lawrence would be recognized nationally for its sustainability practices and policies.
- 99 I want to see increased emphasis on cycling, pedestrian and public transport. More money needs to go to each of these areas.
- 100 Revert back to more local-based businesses, restaurants. Make it harder for corporations, big box stores, etc. to come in, and if they do, don't give them tax breaks.

101

102 A place to raise stable families who are inclined to stay in the area once they mature. This requires a balance of schools, services, shopping, entertainment, and economic growth that will attract others and retain those who live here.

103

- 104 I see a community that could be more self-sufficient through local agriculture and expanding local markets. I would like to see more organic agriculture and more environmental protections. Improvement of water supply. I would like to see continued expansions of school programs and after-school programs. More bike routes. More buses.
- 105 Far more middle class job opportunity.
- 106 Continue doing what Lawrence and Douglas County do well. Limit big box stores. Support local businesses and local farmers. Become more sustainable through increased support of walking, biking, and taking the bus. Consider closing part of Mass St. to become a pedestrian mall (as in Boulder or lowa City). Pay teachers more to attract the best.
- 107 Selective growth, maintenance of existing structures, ways of incorporating outer development with the richness of downtown and KU

108 109

110 Healthy blend of business growth in all areas. Friendly to businesses that will provide jobs for the

- people of Lawrence.
- 111 Balancing growth while maintaining the character and centralized character of the area.

 Lawrence is not Kansas City nor Overland Park and shouldn't try to be. Lawrence can and should increase its focus on green technology, use of parks and recreation areas to increase participation in outdoor activities, more bike lanes and recreational parks for multi-use. The DANGER is turning Lawrence's future over to developers who have short-sighted interests that are not in the best interest of the community nor the county. Keep Lawrence (aka Larry-ville) from becoming Compton-ville.

- 113 More of same but better infrastructure investment and apartment controls
- 114 Lawrence: Good infrastructure with streets that are maintained well and with clear thought of usage; "affordable" housing with variety of options beyond apartments and larger houses; increase in public transportation; variety of options in stores, including grocery stores and daily living services in all areas of the city; County: farmland usage encouraged by water rights and pesticide limitations (not completely removed, just better plan); development not taking high quality farmland; smaller cities/towns enhanced by good transportation and infrastructure; daily living services plus extras encouraged to open in these locations

115

- 116 This is the place I came to retire...from 30 miles away in Topeka. I want a smaller town that has vibrancy, represents all segments of society, and doesn't become Johnson County.
- 117 More emphasis on attracting new business and jobs and persuading people who live in Lawrence and Douglas County to shop and spend their money in those places. There should be much more awareness and debate on climate change and what people can do to minimize the damage from it. People think that the water we have in infinite and it isn't. We need better regulation and usage of water resources.
- I would like to see more sustainable practices in the county. More development of communities rather than suburbs. There is no reason why there can't be another "downtown" area developed in west Lawrence- to improve walkability and decrease strip malls. Safe bike routes. We need to think about what the future holds for the next 100-200 years and start working toward it. Do we need to think about alternative energies? Maybe we can attract wind farms on the outskirts of town. Or encourage passive solar home construction. Are we thinking about techno-utopias in 150 years? Lets start training people without skills in basic computer sciences and attract some start ups. Or begin by attracting google fiber. I realize this is all very easy to say. But I also realize it is very easy to look at short-term gains in terms of profit and population growth without thinking about long-term sustainability. Speculation on the needs of our people in 200 years is purely that, speculation. But moving toward some of these ideas can distinguish us from other communities who are more interested in how they can convince the next Menards to move into town.
- I would like most of Lawrence to stay as it is, but would love to see more businesses based here. I love living here, but the only way that I can afford to live here is to work in KC.

120 121

Building better sidewalks and bike lanes would do more to promote Lawrence as a retirement community. Preserving wildlands and farms would also help. The redevelopment of East and North Lawrence is better than paving over more farmland in West Lawrence.

123124

125 All residents thrive (earn a living wage and lead healthy, happy, and meaningful lives).

- 127 Funky and fresh-always with new people, new ideas, fresh perspectives. GREEN
- 128 Maintain high quality K-12 education; grow STEAM programs with the new tech ed center; continue to provide wide variety of cultural options, protect downtown district
- 129 More job opportunities in manufacturing and tech jobs. Better transportation connections to KC and Topeka

130

- I would love to see Lawrence develop as an urban center between KC and Topeka and let other communities specialize in agriculture. I would love to see Lawrence become an "Overland Park West" in that it is known as a premier hub for businesses to be centered perfectly situated between the capital and KC. I'd love to see food trucks, which are an essential ingredient in a vibrant, connected urban core and a wonderful avenue for small businesses to thrive. I'd love better shopping (if we had a Banana Republic, an Express, and a quality movie theatre in this town, I would never leave).
- Things are changing so rapidly, that I am having difficulty visualizing Lawrence and Douglas County in 20 years.
- Everyone has access to a job that pays WELL, green space is preserved, the arts continue to be a strong feature of Lawrence, cookie cutter homes are not paying over beautiful green space.
- I have call numerous times about the construction and development of 31st street. I have been passed on to various folks. None of them would listen or answer the questions. Always vague! Came into the City Hall to talk with them and again, the run around and then he walked off. I don't think the city has the capability to actually listen to it's patrons. We live here but take what the City has to dish out. I don't think that is fair considering that Lawrence is the most expense place to life in Kansas. I can pay and pay but get no service in return. By the way, it would really be nice if someone from City Hall would say they would call you back, they actual would. If I did that at my job I would be fired and don't I pay part of their wages being a tax payer??? If you want to fix something, how about the pay system for the water bill. How about putting a grocery store on the southwest side of the city. Just DO NO HARM which that has come and went. But do try to learn

135

- 136 Quit pretending that the only thing in lawrence its ku
- I want my children to grow up in a town that feels safe; I feel that expanding too much makes Lawrence less safe. I want to focus on preserving and nurturing what we already have here: culture, art, nature, and history. I want historical areas like downtown and the wetlands to be protected. I want to maintain our commitment to quality public education. Expand property tax base by reducing public subsidies to new development, e.g. Rock Chalk Park, apartment buildings, and new commercial development. Limit the use of industrial revenue bonds for new development.

- 139 A healthy city that uses factual based city planning guidelines that are geared for optimal livability for all environmentally conscientious, sustainable growth policies, more redevelopment versus sprawl, healthy outdoor and indoor facilities, tax relief for lower and middle class, increase minimum wage, preservation of history and historical structures, continued expansion of the arts and beautification.
- 140 Keep it safe. Emphasize life long learning. Health & wellness physically & mentally should continue to be celebrated. Keep downtown local & friendly. Keep guns & knifes off the street Continue being smoke free. Mecca for sharing information on climate change, innovations. Quality of life for all.



- 141 My vision is for Lawrence and Douglas County to maintain its eclectic and unique character with increased racial and ethnic diversity increased economic development and a more open and positive relationship with KU and the Athletic Dept.
- 142 Intentional greenways and limiting urban growth with green belts and revitalization of urban areas, similar to Portland. Increase in community gardening efforts and preservation of natural resources (such as the wetlands south of town, which are being damaged by new roadways). CHECKED GROWTH. Sensible, community-oriented growth rather than corporate growth. Re-use of corporate sites for businesses relocating to Lawrence. Grocery stores in the East and North food deserts, and revitalized or new community centers in both (the new West community center is going in soon -- after that, we should have one in North Lawrence and work on improving services in East and South). More pedestrian and biking paths. Cease using 24D along public roads and the levee.
- Development that enhances residential. Residential that enhances business. Capacity for growth. Livable city. Quality of place. More balanced emphasis on multimodal transportation. Less emphasis on vehicular transportation. More innovative city design. Nodal planning rather than focusing on just downtown. With retail/business nodes, there would be less time driving and less need for more or wider streets. Implementation plans for updating design in established neighborhoods.
- Lawrence should be developed according to sound, best urban planning practices, not the whims and avarices of developers, landlords, and non-resident property owners.
- The city and county would be a "demonstration" of how being "local" in food and business does include an appreciation of region and national issues through a media that informs the citizens. A city that has diverse housing that is not decided by a small group of developers and a city that is more "dense" in use of land with support for public transit/bicycles, etc. in construction. A city that attempts to support community "hubs" that bring residences together. Minimum wage would be increased along with ample affordable housing. Education would be accessible to all, including technical/vocational. Water for city/county would come from sources that have been encouraged to literally go "upstream" and prevent run-off along with support for less use of water for lawns, etc. It would be a city that uses extensive alternative energy, particularly solar for homes and businesses. The Kaw River would be appreciated by thoughtful development next to it not overbuilding on edge, but expanding accessibility to it.
- To strengthen it's character through stronger, unique architectural use and continue to be a great place to live.
- 148 Caring, compassionate, grassroots-driven community that prioritizes its public citizens above private corporations and promotes democracy.
- 150 Spend less with the Chamber and more on infrastructure maintanance and tax control. We do not need a fancy police building or a police force that believes it is the Army.
- 151 Still being a proud outpost in an embarassing state. Lawrence will continue to be a magnet for artists and innovative entrepraneurs (and the underpaid and over-educated).
- Job opportunities would support the cost of living in Lawrence. Everyone could afford local food. Keep Lawrence safe, crime is rising rather than receding Decriminalize marijuana Increase public transit system Support local mental health maintenance and prevention
- Lawrence will continue to be its unique self, compared to the rest of the state. Rampant expansion of the city into rural areas of the county will be restrained by using planning tools available to accomplish that goal. Citizens will value and preserve open spaces for their historic, recreational and health-related benefits. We will take the steps necessary to make North

Lawrence a "food hub" producing foods for local and regional markets. As development occurs, trees will no longer be bull-dozed and burned. Instead they will be selectively cut and those ground into mulch and either used on site or given to the city to provide to Douglas County citizens for their use. City-owned properties will use native plantings and developers will be encouraged to use native trees and other plants optimal for providing habitat and forage for pollinators and other animal species. We will continue to utilize sustainable development as much as possible.

154

155156

157

- 158 Synergy- the ability to partner the city, county and private businesses and citizens to share resources to make our infrastructure stronger, and attract new business.
- 1. Become higher income lower cost of living 2. Learning to share existing tax dollar sources instead of increasing taxes 3. Lawrence to be known as a city without a slum = maintaining older neighborhoods 4. Being able to slow down instead of build build build for the sake of build build build which increases the budgets and taxes(user fees/rates/ fines etc etc etc). Being able to pull back on New thus providing the necessary attention to neighborhood issues and/or neglect.
- 160 Larger developments are common so they can include some amenities. People don't have to drive to Topeka or KC to work. Tax base has something other than apartments/homes to support it. We are really able to feed off the university and develop some good quality employers to create some jobs and industry.
- 161 I would like for Lawrence to embrace growth so that we can proactively plan appropriate infrastructure and policy for a population of 30 50,000 more citizens who work and play here. With so many of our current highly compensated citizens leaving town every day to work in KC or Topeka, we are already losing the engagement of the next generation. We should emphasize and consistently support well organized private and public economic development efforts.
- Less apartments in residential areas, more attention paid to foot traffic and crosswalks, more community gardens in every neighborhood.

163

in greater DougCo, a mix of landscapes - forest, wetlands, agricultural - with good access to smaller towns in the county (Eudora, Baldwin). an economy grounded in innovation and tourism, support for start ups - tech but also other business start ups. DougCo has the potential and vision to be a local food hub - we can set up infrastructure (canning facilities, large freezer storage, meat processing) to serve farmers from around the region. many of these facilities are closing elsewhere in Kansas, opening an opportunity here where we have proximity to farmers as well as good access to larger markets like KC & Omaha

- 166 I would like to see Lawrence become more of a self-sustaining community. Invest in renewable energy as a standard, increase transportation, a commitment to multiple community gardens to support healthy eating. Expand housing and learning programs for underprivileged families, and eliminate slum areas before the pulsation expands causing them to expand (insure people have access to housing that they can afford, and that is safe and habitable, there are homes and trailers that appear to be on the verge of collapse that are silk being rented to low income people who have no choice but to except unsafe living conditions)
- Lawrence and Douglas County is a destination today, and we need to make sure that it still is in 20 years. People need to be able to come to Lawrence, and spend a few days exploring downtown, the warehouse arts district, Rock Chalk Park, KU, and shop on South Iowa and W 6th.

- They should be able to get to Clinton Lake and find useful, clean, and beautiful space along the lake to enjoy, and should find Baldwin City as a beautiful bedroom community of Lawrence, Topeka, and Johnson County. We need to continue to grow, and we need to be smart about it.

 I would like to see Lawrence become the Midwest mecca for film, art, music and culture. Through a town and gown partnership, we have the unique opportunity to develop the talents of our young people and then keep them here to help us build and expand this culture. Lawrence must work hard to maintain the timbre of its downtown core while expanding its geographic and economic base on the North, East, Northwest and Southern boundaries. North and East provide an opportunity for industrial growth. South and Northwest provide an opportunity for retail growth. We must determine what causes Lawrencians and their dollars to leave town and attempt to bring those products and services into the community. The county should be focused on further agricultural development and the creation of sustainable living solutions. This includes perma-culture, earth-ships, community gardens and training facilities for individuals to learn how to work and live in this environment.
- 169 My vision, or the reality. Reality is nothing is going to change. Vision seeing Lawrence in my rear view mirror for the last time. Vision Lawrence and DC have the opportunity to be awesome. Reality 20/20 and a "we know best" mindset among our commissioners and volunteer leadership will ensure that never happens
- 170 Lawrence must start offering real career opportunities to be able to retain our brightest young people. I see Lawrence as a high-tech center in Northeast Kansas that makes it possible for natives to stay around and earn a living wage. The town will become accessible to more than just those who drive cars. This means accessibility for pedestrians, cyclists, those without cars and for those in wheelchairs. Downtown will remain the cultural and business center of the town.
- 171 A greatly improved new law building, bike paths to get our children off the roads.

- less ugly development, taking long time residents in older neighborhoods into consideration when looking to future development..
- In 20 years, I would like to see Lawrence holding its own economically. It should have a strong and diverse employment base. All of the stakeholders should be actively working in one direction to help the City/County move forward rather than looking out for self-interest. I'd like to see the City actually go to a true elected Mayor type of government with City Council oversight. I'd also like so see Lawrence be self sustaining in terms of agriculture produced and consumed here. Downtown will utilately transform over to an entertainment district since that is what is in process now. I'd like to see County and City governments truly working for the benefit of the populace rather than focusing on their own pet projects.
- 175 I see Lawrence and Douglas County becoming a competitive city in Information Technology. Expanding Fiber Optic data speeds for commercial and residential use will support Net Neutrality and bolster the economy.

176

177 Controlled growth so downtown remains the city's strength while expansion occurs in an even manner along the outside areas instead of so much building occurring in the west only.

178179

180 Smart growth. Maintain the uniqueness of our downtown. More trails and green space. Better public transportation.

- 182 have not thought that far
- 183 Need more professionally oriented career jobs and make sure they're not attached with KU.



More than 25% of working adults commute to Topeka or KC metro area to work. Most jobs are tied to retail or service industry. Nothing wrong with recruiting industrial jobs to town although business snobs believe they're too go to get their hands dirty working in a factory. Lawrence needs all spectrum of jobs as many won't/can't afford to go to college so fill these jobs and keep people working in their hometown and expand property tax base. Transportation systems will need enhancing to handle volume with particular emphasis on upgrading and expanding Lawrence Municipal Airport to handle the larger business jets that use the airport daily for business trips and recreational events, i.e. - KU athletics.

A fabulous community but elected officials and city staff are not looking out for the benefits of all citizens. I seek a strong downtown business, entertaining, and retail area. Just look at Topeka, Kansas if one wants to see what commercial zoning throughout the city can do to a downtown area - disastrous. Look what happened to three major shopping centers when all the business went to Wanamaker. Protect the interests of the arts and entertainment groups, as well as maintaining and improving the methods of getting to these areas, i.e. bus routes, better control of street signals, and fewer apartment building permits. Way too many apartment complexes spread throughout the city, with better financial data obtained from the developers to see if the need exists or the developer can perform.

185

186 Keep the size manageable, so quality can be maintained.

187 I would like to see the county to grow in more single family homes. The size of the lots to be back 10 acres minimum. The access points need to be review based on major roads and intersections. Not all roads need to have restriction to access the county roads.

188

189 I would love for Lawrence to retain its "small town" character. To do so will require thoughtful planning that eschews large urban development centers, and caters to the development of neighborhoods and the relationships we have with each other as neighbors.

- 190 I would like to see downtown Lawrence retain its vitality that has kept it going strong, when other cities have emptied out. The strict growth regulation that was in place for many years kept downtown Lawrence from falling prey to the big stores that would ruin the feel of the downtown area. I think the commercial growth around town has been mostly okay, but south Lawrence is beginning to feel like part of K.C., which is not what I think most people want Lawrence to feel like. There's something to be said for capping commercial growth in favor of maintaining the size and feel of our community, even if that means people will travel to KC or Topeka for certain things. There are more important things that developing MORE stores and businesses that can make money.
- 191 A destination location for art and culture. (It already is for KU basketball, which is fabulous.) A place where artists flock to live and work. A place where movies are made, music tours, performances happen and visual art is all around. The city maintains the unique feel that is Lawrence, while having more opportunities for art, cultural, learning, technology, and entrepreneurs.
- 192 By allowing the city to grow, I mean that the city should have an eye to primary jobs as much as tech jobs. Employees of blue collar jobs buy necessary items just like high income earners do and the city gets the added benefit of bringing in new money to the town. I believe that this can happen while not fundamentally changing the character of the city. The chemical plant in North Lawrence is a good example. Most people do not even know it is there, do to them being a good corporate citizen.
- 193 A community that embraces the local native american heritage, more incentives for small local farms, more outdoor activities and green spaces (i.e., board walks through wetlands not gigantic



- roads and highways, bike paths), public shared bikes (like in NY city), and historical sites (i.e., homes) in great condition.
- 194 Limited population growth, growth in full wage employment (techonology etc, "smart" jobs), linked to but not necessarily dependant on KU.
- 195 First, the shelter (Lawrence Humane Society) should be relocated to a more centrally visited area of town and expanded in size so that it is better able to become a truly No Kill shelter by increasing adoptions. Furthermore, we need more bike lanes and more renewable energy deployment. Feral cat trap-neuter-return should be implemented. The city should work more closely with the University of Kansas on pilot-scale projects to increase the city's sustainability too.
- 196 A healthy and vibrant city that attracts families, young people and tourism dollars.
- 197 Thriving downtown, high-end technical job markets, easily walkable and rideable
- 198 How to maintain the unique qualities that Lawrence possesses without slipping into the culture of mediocrity that plagues most small towns in the American Midwest (i.e. value local businesses over national and international businesses, etc).
- 199 Working together- handling city growth and county interests carefully and thoughtfully.

- 201 Increased awareness of walkability and bicyclist safety. Satellite branches for the library Encourage cultural elements to move to other areas of Lawrence, not just downtown Maintain healthy education system More community gardens
- 202 Lawrence, particularly northwest Lawrence, grows and expands to accommodate new jobs and new opportunities, while infrastructure improves to meet the added demands of more population. Redevelopment of portions of Mass, New Hampshire and Vermont to add better parking access and amenities, strengthening downtown and preserving its status as a regional draw in tourism and retail dollars. Continued expansion around Rock Chalk park to create another regional draw. Continued development of South Iowa and SLT connections creating new commercial centers. A diversified retail base to truly enable Lawrence shoppers to "Start here" and "finish here" too.

203

- 204 Better infrastructure, streets/alley maintenance, bike paths & street/alley lighting
- 205 more green space for children and adults, less development
- A progressive community where everyone feels there is a place for them, ... where everyone who wants/needs work amy find employment with liveble wages/salaries, ... where people feel safe in their homes and neighborhoods, ... where a priority is placed on quality of life for all, not just the few, ... where people feel they are listened to by the elected officials and major decision makers, ... where everyone has access to affordable social, educational and health resources.
- Transportation to help with the needs of the ever growing senior population. More opportunities for folks from Eudora, Baldwin, and Lecompton to be included in Douglas County Senior Services
- Stop letting a few "favorite" business men get all the contracts and make the choices for Lawrence. Let the people of Lawrence have a say in their neighborhoods. Stop raising taxes for large scale things that only benefit a few of the residents (sports center/KU things).

209

210 It is extremely difficult to see 20 years down the road. However, I would like to see Lawrence/DGCO maintain its character while becoming a more diverse business community. There is a perception that (outside of KU) we are becoming a bedroom community. Those who claim to foster eco-devo need to look at businesses that have succeeded in the area and why they have succeeded. It is particularly important to look at businesses that have not received



- public help since it is always preferable for the market to determine growth. I also concerned that the options for affordable housing in Lawrence are becoming fewer. Increased residential options in the city are a good thing, but we need to ensure that we do not drive people out of their neighborhoods in the name of progress.
- 211 I would love to see an investment in local seeds, native plants, preserving the local wildlife population when it comes to agriculture in Douglas County. Chemical pesticides, herbicides, fertilizers, etc. harm our water, soil, and the animals trying to co-exist in the ecosystem. The only positive thing to come from conventional agriculture is profit for the farmers, but at what cost? I would also love to see more of a focus and investment in "mom and pop" businesses. All of the cities around us are full of the same chain stores and restaurants. Let's keep Lawrence unique by encouraging local people to become entrepreneurs who open businesses that draw people because they aren't the same as what other cities already offer. Downtown Lawrence, and specifically Mass. Street are great, but I've heard of so many businesses failing because they couldn't afford the high rent on buildings that are not well maintained or well managed. I happen to work downtown in a building such as this where an out of town property management company can't be bothered to make even the most basic of repairs but the rent keeps going up. I understand that profit is important and of course everyone wants to make as much money as possible. Unfortunately, you can't eat money if the conventional agricultural system fails. Also, what will happen to the city of Lawrence if the divide between the rich and the poor continues to grow?
- I'd love it if the landlords would paint and maintain their houses in the Oread and on Connecticut. These main arteries are some of the first things people see when they come here, and many houses that are currently shabby and run-down looking could be made to look quite lovely.

- to remain a downtown centric community. to be bicycle and walking friendly. easy to commute to other cities. improve job market for those with college degrees.
- I would like to see moderate and reliable economic growth. I would like prevent the suburban spark from jumping the gap from Johnson County -- in the way that it did with Olathe 30 years or so ago. I would like to see reduced dependence on private cars.
- As fossil fuels are used up and become more expensive, Lawrence and the County should lead in ways to use energy more efficiently and develop solar energy. This will mean a more compact city and neighborhoods with a variety of services so we no longer must drive to South Iowa and west 6th street for so many goods and services. Emphasis should shift to walking and bicycling.
- In 20 years, I would like to see our town thrive due to smart building, and budgeting. Build things we NEED, not things we want. Stop subsidizing building projects, and lower taxes for the citizens.

219

SEPARATED PROTECTED BICYCLE INFRASTRUCTURE. NOT bike-lane-protected parking like on Lawrence Avenue between Princeton and Trail Road! NOT mixed-use paths where people walk their dogs and toddlers and rollerblade--but separate, curb or wall-protected lanes exclusively for the use of bicycles or other pedal-powered vehicles (please note my exclusion of motor bikes, electric scooters, and mo-peds). We need to encourage more people to get out of their cars and walk, bike, or bus to work, and the ONLY way this can be accomplished is by making it safer for people to do so. Continue investing in alternative fuel sources for city vehicles and buses. When petrol-gasoline is 15 dollars a gallon in 2034, hindsight will not replace investing in 2014! HOAs banning vegetable gardens, wash lines, and mandates green lawns will be illegal. Everyone will a patch of land will have a garden. Massachusetts Street between Sixth and 13th Streets will be pedestrian-only. People-scaled urbanism is a great thing.

- 221 More opportunities for everyday healthy living through less driving necessity, more safe outdoor exercise options for all ages
- 222223
- 224225
- I'd like to see Lawrence really crack down on the prevalence of theft and robbery that is taking place- for the city and police to view this issue as a serious one and begin actively pursuing and punishing people who perpetuate this issue in our community. I also feel that the cost of living in Lawrence and Douglas County is alarmingly high due almost solely in part to the inaccessibility of affordable housing options (particularly rentals) and that the rent costs do not reflect quality, family suitable housing. Often times your choice is to pay drastically inflated rent for a clean, suitable house or rent within your budget a house that is not up to code, falling apart, unhealthy, dilapidated- etc. There needs to be some sort of major change in the way landlords are held accountable for their rentals and a way to prevent large groups of students from overtaking and destroying the affordable rentals in the city.
- We have returned to the River Kaw. Water is cleaner to sustain all the creatures, feed the crops and enable our jobs/industries. Everyone will understand our watershed, including plants, animals-the life-giving effect. More neighborhood schools including pre-existing ones. Haskell Indian Nations University is now shown the same respect, deference and inclusion that KU always enjoyed. Local minimum wage has increased to a living wage. Visual, performing-all arts will be considered legitimate employment and supported (\$) by the local community. Inclusive zoning is required to mix low/mod and middle/upper people. All new construction (public, commercial and private)is built so anyone with a disability can enter the first floor and use an accessible bathroom. Our Waste management, water, sewer, etc. produces energy with methane, biomiracles to help power this place.
- 228 Continue upgrading downtown and doing fill-in development. Stop building more retail and fill what we already have vacant first.
- 229 No more developing west on 40 highway or Farmers Turnpike but growth in other directions would be fine. Need to develop an area for job opportunities that will be long term (like create an area where large companies like Farmland would want to build. And Lawrence is the most expensive community to live compared to surrounding communities except Johnson County.
- 230 A vibrant downtown w/grocery and a wide range of locally owned businesses.
- Improvement in traffic flow, eliminate congestion. (Expecting some improvements with SLT completion) Attracting higher end department stores, eg. Macys and Dillards. Attract businesses that would employ residents less commuting.
- 232 Continue to encourage new business and new home construction.
- 233 Smart growth that does not desterb what downtown house but still for people who wish to live and work there.
- 234 Continue valuing and contributing to the arts, education, and the economy, but also make the necessary efforts and sacrifices to make sure everyone has a decent opportunity to live a full life. There would be plenty of quality, affordable housing for even people who work minimum wage. Minimum wage would be a living wage. No communities would be isolated by geography, economic status, culture, or language. There would be no slums because everyone could afford a better place to live. There would be no bad parts of town because officials and community members would care about investing in all areas. There would be a grocery store in north Lawrence instead of 15 grocery stores at 6th and Wakarusa! Traffic projects would be planned in ways that wouldn't trap us to one route south in the summer. People could come to Lawrence,



get a decent job, have a decent place to live, and have the other resources they need for healthy relationships, bodies, minds, and souls.

235

- I would like Lawrence and Douglas County to continue to support education, local business, and the arts while increasing its commitment to the physical environment parks and roadways.
- 237 A vibrant downtown, good looking neighborhoods, schools that kids walk and bike to...

238

- 239 More local businesses, less dependence on foreign oil, a thriving downtown, city more bike friendly, less bars and a more diverse downtown including more art galleries.
- 240 A place where comprehensive transportation is available to all citizens, especially bus loop routes that circle the town.
- 241 good paying jobs for those that want to work here. Community activities to keep the community together.

242

- 243 Too many city policies are appropriate for a small college town. We are no longer a "college" town. We aren't even any longer a "town;" we're a small/moderate-sized city. Policies such as the development restrictions within a 200-foot radius around historic buildings impact modernization negatively. Save individual historic buildings, you bet. But there's nothing wrong with modern alterations, or even new modern buildings, right next to these historic structures. Towns frozen in time are interesting to visit, but I have no desire to live in such a town, nor do the great majority of Lawrence residents, I believe.
- I would like the town to make use of its riverfront perhaps build restaurants and more trails. Also- stop building apartment complexes next to shopping plazas next to more apartment complexes. And better recycling.
- 245 Lawrence still growing, but the rate will plateau soon?
- Strong, loca leconomy, conscious to mental & physical health of community members. Empowered and thriving.
- 247 Development of programs and activities which are so unique out of town folk will be drawn to visit.
- 248 A thriving community/partnership with whole counts to meet our growing needs
- A community that has grown in a sustainable manner and has protected the history and culture of the area.
- 250 University continues to feed both. More infill growth, more businesses that employ
- I would like to see us grow to about 120,000 while still maintaining the character of the area. We need to add/expand more jobs in the area.

252253

254 Reasonable, well planned growth

- 256 Less car traffic downtown, healthier activities
- 257 Similar expansion while maintaining the diverse creative community
- 258 Will add people and business more located in town bio related
- 259 I'd like this to be a place where homes are affordable and have enough green space around them for personal land use
- I'd like to see Lawrence stay compact and avoid sprawling out and out. It should work to maintain its character, continue improving its public transportation & bike infrastructure.
- 261 More public land, improved to be diverse native habitat, empower minority voices to diversify community



- 262 Continued controlled growth with emphasis on green space and ease of mobility
- 263 More job opportunities to include people who do not have the desire or opportunity to get a 4 year degree.
- 264 A vibrant and "upward building" downtown. Go European style.

- 266 Choices that allow city/county and sense of community to thrive. Choices that promote well being of entire community. Choices that prevent urban blight and urban sprawl.
- 267 An example to other communities of environmental care and what can happen if a city cares about all of its people
- 268 I know it's soon but love to connect with people train to Kansas City.
- Lawrence restoring and redeveloping towards the east and north. Slow growth west until vacancy rates in existing areas is small.
- A thriving cultural community with good businesses and opportunities for 20-30 year olds to be employed.
- 271 Lawrence will have a nice balance of a vital, vibrant, healthy, urban core and limited sprawl into the county. More small scale local food production and distribution. The county would be famous for artisan foods.
- 272 Continue the present. Promote goals which treis to produce a happy medium between preserving agriculture and economic development.
- 273 Be more aware of historic buildings and keeping them intact.
- 274 Diverse, well educated and forward thinking

- 276 More industrial to provide good paying jobs. All roads paved.
- 277 Walkable subcenters of activity connected by public transportation with no more than 15-minute headway
- 278 More employment opportunities for all. Factory jobs, technical jobs, service jobs, education jobs, professional jobs
- 279 adopting; balancing change
- 280 Preservation of downtown and historical buildings inc. emphasis on our history in the older parts with growth more sustainable neighborhoods with less sprawl
- 281 more affordable, more walkable and bicycleable. Riverfront would become attractive and well-used
- 282 Maintain the agricultural uses of the county, especially produce. Resist sprawl more urban density of housing and less reliance on cars.
- 283 Creative infill (not gentrification). Expansion of literary and artistic values keep downtown the core
- Westar plant converted to natural gas. Absence of jobs not paying a living wage. More use of bus and bike transport.
- 285 Be prepared for all types of growth.
- Lacks confidence and vision. Not equipped with skill and tools to make projects work. Especially mixed use. Land use policies are very conservative. Development opportunities are overly managed, studied and delayed. population growth rate from 2000-13 average a new 765 people a year. Below national average for annual population growth. Change "no growth policy character" of the city and county. Make policies innovative, flexible, & inviting. Evaluate a project's density, intensity, and compatibility by site design policies and standards. Example, challenge projects with a path to more density/intensity if it provides or advances a city/county goal, like "a network of trails and parks." The local economy should be improved. Expansion of Hwy 59, development of Lawrence Trafficway and expansion of city sewer treatment plat are



- projects that will generate new industry and business. Employment opportunities will be created and PURCHASING POWER for the area increased.
- 287 Minimal changes
- 288 I'd like to see things not much changed, but better supported.
- 289 More tech jobs less travel to KC area for employment
- 290 Have less spread and work to find more room for new business in more core of city. Work better to zone for walkable areas west.
- 291 Family & elder-friendly, local business friendly, pedestrian and bike friendly
- 292 sustainable vibrant community, diverse
- 293 Probably will get much larger, but I would like for it to still have a "small town" feel
- 294 A thriving, interesting place to visit, or live, or retire
- I would love to see Lawrence maintain it's unique status as an open and locally based Kansas gem. It should still be on the list of top wonderful small towns in the US not on lists of towns with the greatest growth or expansion
- An integrated bicycle transportation infrastructure similar to Portland OR which will enlarge our carrying capacity without massive new outbuilding to accommodate more auto traffic. "Qualitative development" like we are seeing in east Lawrence, instead of quantitative expansion as demonstrated and proposed on South Iowa and in the vicinity of the SLT.
- 297 A cultural arts community that reflects current diversity, local entrepreneurial enterprises that are encouraged jobs if they showcase Lawrence creates 215 entry jobs and wages
- 298 More bike paths that connect the entire city across & around. Bike lanes in more streets. More home grown food and open minded to better local food
- We take the lead with progressive politics and express true democracy, safe & affordable housing, transitional housing with co-ops
- 300 Get across town using motorized & other types bike walk skateboard
- 301 Living in the best city in Kansas!!! More people.
- 302 Downtown/OWL/E Lawrence/N Lawrence are a unified community with equal parts entertainment/residential/retail and business/office. Suburbs continue to develop, yet are linked with urban core via multi-modal transport.
- 303 Lawrence needs to grow sensibly and accommodate the needs of all it's citizens and taxpayers.
- 304 Growth west and east, with a revitalization of downtown
- Growth based on sustainable principles. Embracing light rail hub between Topeka and Kansas City metro. More green space on the city and denser urban areas downtown
- 307 A city w/o threat of gentrification especially in historic ease Lawrence wide
- 308 forward thinking

- 309 Progressive, innovative, creative, open, friendly, safe, affordable
- 310 Vibrant, active a place where my kids will have many safe transportation options and good jobs.
- 311 Business for more people of color
- Focused on green energy, sustainability, increased access for bicyclists, and providing growth opportunity that maintains the current character of the Lawrence community.
- An area which avoids growth for growth's sake just to accommodate the pressures to continually expand.
- 314 I see: * more sustainability, * renewable energy (in spite of Big Oil, ALEC and the Kochs), * a vastly expanded public transportation system (buses), * neighborhood gardens, * better jobs instead of low-wage jobs designs for college students (you have no idea how hard it is for someone to make it on a low-wage job and depend on tips. * a better relationship between KU and the town. It used to be town and gown, now it's gown over town. * affordable housing



instead of \$800 dollar-a-bed 4-room apartments designed just for college students. * a better relationship with Haskell. Haskell is a jewel and the city needs to go to bat with BIA for its funding.

315

- 316 A vibrant, pedestrian and bike friendly community.
- 317 A city that I would vacation in.

318

- I would like to see more green space, walking, bicycling trails. I believe that the girl scout camp is an ideal to aim for and we should have more environmentally friendly green space.
- 320 Mecca for interesting food production, innovative retirement options keep the downtown intact. Smaller intergerational areas know this happens naturally but it can be supported by keeping schools open even as residents age by changing boundaries because neighborhoods revitalize as we die off or move away.
- Is there enough water in 20 years? Perhaps a static state city without growth, with stable employment, 10% of the cars, bikeable, URBAN agriculture provides 40% of city's food. Population is cut in half due to re-ruralization due to oil scarcity.
- A community that is welcoming and engaging for all ages. More job opportunities for young & older, full-time & part-time positions.
- 323 Widespread organic farming No GMO products Sustainable agriculture and accommodation for wildlife Bicycle paths to provide good alternatives to driving Preservation of existing green spaces, and adding more
- Increased public transportation, low income housing and cheaper "houses" that are smaller.

 Money spent on the eastern side of Massachusetts street so that the "ghetto" terminology changes to a much more positive set of language terminology.

- The Poehler Bldg development needs to be a model for future development. Greater density, reuse of existing neighborhoods. I am a fan of Hobbs Taylor lofts and the two high rises. They will keep things vibrant. North Lawrence could be a focus of growth, rather than continuing the expansion West. Also, the revitalization of the east side of Lawrence along K10 is magnificent and could become more than just an industrial park.
- 328 safer, better communication between community members, more improvement of historical areas for mixed uses
- 329 Commitment to preservation of open spaces and ecologically significant lands and waterways. Strong career jobs available in locally owned businesses, including manufacturing, and in government. Generous funding from all levels of government for education, including KU and Haskell U; for culture; for social services; for public safety. Government, not private, management of public services. Downtown as city's soul, not just restaurants, bars, and t-shirt shops. All areas of town accessible by walking, biking, and public transit; de-emphasis on the personal automobile. Reduction in nonpervious surfaces.
- 330 More big box / chain stores. With the observation of farm land being for sale along K 10 on the east of town, I expect that the margins of Douglas County & Johnson County to be growing together but not touching.... yet. The water ski lake will be gone. Growth in Pleasant Valley (great view of Lawrence). Businesses built along the SLT. Baldwin will be expanding. More growth north of the river. A friend of mine who owns a business north of I 70 told me that he has been approached by developers to sell his business so that a hotel can be built on his place. Still some rural areas around but mostly south.
- 331 To create economic development opportunities To stimulate job growth To have city government



stop back and allow free market forces to not have artificial limits or restrictions placed on them by city government

332

High speed, high tech community with job opportunities in a broader range of areas. Enough jobs to accommodate all the KU grads who want to stay. Thriving entrepreneur segment. Innovative, creative, progressive.

334

- I hope the city and county put a limit on the physical growth so that our character and resources remain intact.
- 1'd like the neighborhoods to have slower traffic, feel safer, have more walkable and bike rideable paths (and wider). The traffic on 19th Street from Iowa to Harper should be slower and have a better bike path. The neighborhoods need improved and additional sidewalks. Learnard currently has no sidewalks (at least not from 19th to 15th).
- More bike and walking trails that promote leaving the car behind. Strong local commerce and a well educated/trained workforce.
- Lawrence and Dg Co to be a unique community that offers opportunity to enjoy the arts, education, dining, entertainment, and quality employment in a manner that reflects the quality and character of the people who live there.
- 339 Same as 1 & 2 with a strong historic & land preservation ethic, a strong agricultural economy based around our high quality soils, a diverse downtown that is not an Aggeville or Westport.
- Lawrence/Douglas County needs to become a beacon of community and public education done in a fiscally responsible yet progressive way. This will in turn help drive community and employment growth (families go where schools are good), which should be done in a way that builds upon, but doesn't disrupt the local flavor of this historic community.

- I see a fantastic system of bike/ped trails that circumnavigate the city, as well as a green belt that encompasses the floodplains of the Kaw and Wakarusa, preserving natural areas and increasing outdoor recreational activities. Included in that green belt are small agricultural, family and community farms and orchards. We host a vast array of annual events, fairs, music, arts as we do now! I see a vibrants arts community and preserved historic districts centered around downtown, keeping neighborhoods safe and affordable for all. It goes without saying that we want a strong govt. and services, maintained infrastructure. I also hope we can create living wage jobs and keep it affordable for the vast number of farmers, artists, musicians, etc., people who make Lawrence what it is!
- I see a fantastic system of bike/ped trails that circumnavigate the city, as well as a green belt that encompasses the floodplains of the Kaw and Wakarusa, preserving natural areas and increasing outdoor recreational activities. Included in that green belt are small agricultural, family and community farms and orchards. We host a vast array of annual events, fairs, music, arts as we do now! I see a vibrants arts community and preserved historic districts centered around downtown, keeping neighborhoods safe and affordable for all. It goes without saying that we want a strong govt. and services, maintained infrastructure. I also hope we can create living wage jobs and keep it affordable for the vast number of farmers, artists, musicians, etc., people who make Lawrence what it is!
- be an even nicer college town in the Midwest, without nameless strip malls, huge parking lots for malls and car dealerships, fewer developers getting away with breaking rules/laws and getting only a slap on the wrist for it (or nominal fine).
- I would like to see even greater vigilance to protect downtown and surrounding agricultural areas from runaway growth. I would like to see it become a place where local organic growers make a



- living selling food to residents. I would also like to see the University academics get the attention, appreciation, and financial help they need.
- I would like to see the diversity grow, more arts & culture, use smart growth strategies when growing, more transportation options (our population is getting older and younger people like active transportation)
- 347 See question 2
- 348 We would build on our ability to live a sustainable life, bicycle and pedestrian-friendly, supportive of the many cultures present and setting policy with culture and history in mind. Support for current businesses and care used in incentives given new development. Affordable housing throughout city. Support of arts for all. City schools vibrant throughout and embracing a comprehensive learning plan. Vibrant neighborhoods that are walkable, with good sidewalks and streets in excellent maintenance. Support for small businesses and neighborhood businesses as well as innovative larger industries and employers. Consensus-building on new projects and community undertaking.

- 350 Transparency in allocation of resources and project approval. Whether exactly accurate or a complete view, it is widely held that commissioners and developers are able to push their agendas without a fair amount of democratic process. Rock Chalk Park: was this really a no-bid process? The city and county should answer to that and work to dispel the notion that certain developers can and do demand and receive unfair advantages. Bikability, walkability are wanting, as are a majority of roads particularly in E. Lawrence.
- With its University and unique flavor, I would see Lawrence become a major University City on the order of Oxford, Cambridge (G.B.) and Harvard and Princeton in the centuries ahead. There is much to be gained by our University of Kansas built on the model of a Greek acropolis rising up from the rational Roman city grid with Massachusetts Street as our cardo. There is considerable charm to be enhanced in the century ahead in the various neighborhoods surrounding Mount Oread.
- Variety of social and cultural events. Continued emphasis on downtown opportunities. More attention to food, housing. Preferences for local businesses instead of "big box" stores.
- A place where our natural history is integrated into a city/county with good paying jobs; where development is not exclusive of historic & cultural conservation.
- 354 Maintaining and furthering this area as the state's center of thought arts and culture. (Let me reiterate not Johnson County)
- I'd like to see way way more bike routes, and have Lawrence be way more pedestrian- and bikefriendly. It would be great to have grocery stores and other amenities in walking distance of ALL the neighborhoods, especially the ones in the core of the city. I would like there to be lots of small thriving family farms.
- I would like to see Lawrence have some more big city amenities with regards to more options when it comes to retail shopping and grocery shopping (such as a Whole Foods). I have lived in bigger cities and miss having those amenities and I don't like driving to K.C. to shop. I would prefer to shop and spend my money in Lawrence. I would also like to see more activity options for teens and families (in addition to all the sports stuff), such as an indoor skating ring, an outdoor skating rink, go-karts, miniature golf, bocce ball courts, etc. I hope Lawrence's population continues to grow and doesn't become stagnant, so that it will then allow for these amenities to come here. I hope the population growth includes all age groups, and not just college students which would then require more apartments. I hope Lawrence is able to attract more jobs (more better paying jobs for well educated people) so that Lawrence can continue to thrive and keep people here. Many people come here to live, but don't work here. It's hard to



find a well paying job in Lawrence. I don't want Lawrence to become a bedroom community. I also hope that the city becomes more developer friendly so that development will actually come here. I believe that there should still be development standards, if fact the city should consider making developers pay more for certain things (other cities have development fees and make developers pay for infrastructure, utilities, and roads, etc.) and also require higher standards for architecture and landscaping for residential and commercial. I would like to see the riverfront area be developed. I've visited cities such as Savannah, Georgia and Asheville, North Carolina where they have development along their riverfronts and it's amazing. These places have made these riverfront areas very much a tourist attraction as well as an artistic community location, which is fantastic. I have been to other cities such as Austin, Texas where the city is thriving and so much development is going on, but it's not a free for all. The development is cool, ecofriendly, sustainable, unique, and beautiful. Austin has thought out how to build up and how to build out. They have also thought about lots of outdoor common areas and spaces and made them beautiful. I would like to see Lawrence think about where to put future common / open spaces where people can gather and spend time together. These spaces need to have greenscapes and hardscapes, seating, trees for shade, outdoor lighting, covered areas, open air areas, playground areas for kids, adult places - such as bocce boll and chess tables, green space for dogs, walking paths, etc. There also needs to be more artwork incorporated into these common/open spaces. I would like to see more events, concerts, festivals, etc. that bring people to Lawrence. More art galleries and more restaurants. Again, Austin has many of these. I consider Lawrence a smaller version of Austin. I don't want Lawrence to become as big and have all the people and all the traffic that Austin has, but I think Lawrence could learn a lot about how Austin does things. Austin seems to be very developer friendly, but yet it maintains it's motto of "Keep Austin Weird" and it's also concerned about lifestyle and living healthy. I think Lawrence needs to develop in a fashion that keeps sustainability in mind and also healthy living (with regards to open spaces, gathering places, bike paths, walking trails, Clinton Lake, more swimming pools, and access to local, organic foods). I think agricultural tourism is a huge thing that should be explored more. I think development around Clinton Lake should be explored (again look at development around lakes in the Austin area). I think new residential development should try to be steered towards the more traditional style of grid streets, beautiful and unique single family residential homes (with garages in the back), narrower streets, and lots of trees, rather than the suburban model. There also needs to be consideration for a major thoroughfare (highway) through the heart of the city or on the edges of the city somewhere. It's great that the South Lawrence Trafficway is finally being completed, but it's weird that as Lawrence grows, there isn't an option of a speedway of some sort to get from one side of town to the other. It takes 20 minutes to get from Clinton Park to East Hills Business Park. This is something Lawrence really needs to look at and consider (this is something that Austin did not develop well, their traffic is awful and they didn't plan for it).

357

- 358 Better walkability/bikability, no more bars and limited tall buildings (maybe limit them to 5 floors only).
- 359 Make west Lawrence more like downtown. Have for affordable condominium living available close to downtown
- 360 not to have houses packed all the way to clinton lake
- I understand the importance of economic vitality, but the charm I described earlier should always be considered to attract young professionals with money and education.

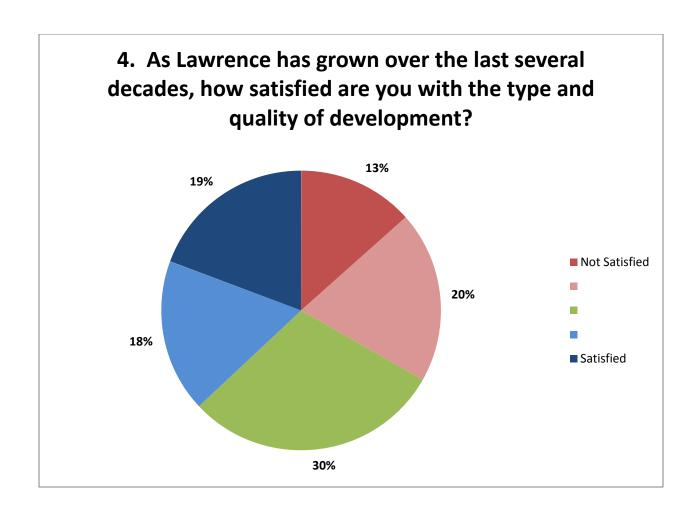
362

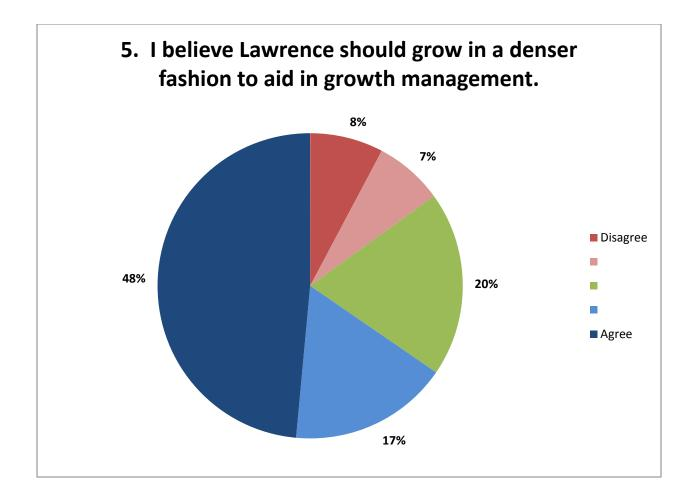
363 Even the new areas remain true to the core feel of the city - conscious, connected, and local

364 See Question 2

- 365 More green space
- The area should have better public transit and pedestrian facilities. City growth and development should be according to sound planning and not developer greed. Neighborhoods should be protected from rental property degradation.
- 367 Growth within there are a lot of vacant buildings in the city that could be put to good use if the right business were attracted here
- 369 Culturally & intellectually vibrant, emphasis on preserving unique historical & environmental legacy while pursuing sound economic development. Agricultural & natural area preserved.
- 370 Still vibrant, artful, respectful of divergent points of view, relaxed, livable, friendly, looking to the past while looking to the future- but with increased accessibility to transportation and services and food, and with more artfully thoughtfully planned space for gathering and creating, not juts art but thoughts for the future:)
- 371 Growing community that is more open and inclusive to all types of new development. Embraces a wide range of employment and housing options to appeal to a diverse audience. Creates more of a retail destination to increase our retail sales pull factor.
- 372 Growing community that is more open and inclusive to all types of new development. Embraces a wide range of employment and housing options to appeal to a diverse audience. Creates more of a retail detination to increase our retail sales pull factor.
- We have returned to our rivers and educated ourselves about our watershed and the water immigrants that will be moving here. We maked decisions with a broader criteria, mental/physical health, environmental impacts, cultural & educational benefits- beyond the economic value only.







6. Give us an example of a city you have lived in or visited where you think growth has been managed well?

No. You will pick and choose programs from that City rather than doing your job here and figuring things out.

4

5 Chicago

6 Austin

7 Overland Park Kansas, Denver Colorado, Breckenridge Colorado

8 9

3

- 10 Burlington, Vermont
- 11 Portland, OR
- 12 Columbia, Maryland
- 13 San Francisco
- 14 Portland, OR

- 16 Overland Park, lived there
- 17 Lincoln, NE

18 Don't have one... 19 Naperville, IL 20 21 Boulder, Colorado or Burlington, Vermont 22 23 Boulder 24 These questions are obviously skewed to encourage respondents to advocate for denser growth patterns. If we want to compete with other cities, we will need to aggressively grow like Olathe, Lenexa, and KCK. 25 26 Madison WI, Boulder CO Many cities in Europe are managed well - You have dense city populations with great public transportation that are spotted throughout rural farmland and forests with recreation and small village goods. 28 29 Overland Park, Denver 30 Been in many - growth almost always ends up beig managed to reward and punish various groups. Teston VA and Columbia Maryland among otheers come to mind but they are dated. 31 Kansas City, Missouri 32 I have not been in a city that I thought managed growth well. 33 Not sure - I liked Indianapolis' urban and older suburban areas because they are connected to an urban bike trail system. This encourages people to fix up older homes and discourages new subdivisions. 34 35 36 37 The very concept of managing growth is an anathema to a free society. Yes, Lees Summit seems "nice", but are its citizens free? 38 Portland 39 Portland, OR, maybe. 40 41 San Diego, CA 42 Wichita and Derby KS Unfortunately very few have done that. One really has to look abroad for examples of cities that have managed growth well. 44 45 moved here from Johnson County 20 years ago and thought I was in Heaven; now it just seems like Johnson County. Wah! 46 Boulder 47 48 Fort Collins, Colorado 49 Don't know 50

55 ?

52 Boulder53 Corvallis, OR54 Mason OH

56	
57	Minneapolis MN
58	
59	
60	Des Moines, IA
61	
62	Berkeley
63	Portland, although I have not lived there.
64	Lawrence in the 1970s
65	
66	
67	I lived in Hong Kong, where the city is spectacularly dense, but public transit and services are still convenient and easy to access
68	
69	
70	Overland Park
71	I have lived in Boulder in the past. Boulder has definitely managed its growth well. Due to unique circumstances, however, there is too much pressure on real estate in Boulder to allow fo class diversity.
72	
73	
74	
75	Portland , Oregon
76	Door County, Wisconsin and Lincoln, Nebraska
77	
78	
79	I like towns that haven't put all of their energy into the outskirts of town. Cities with vibrant, walkable downtowns and walkable neighborhoods. San Luis Obispo.
80	Boulder, CO; Portland, OR;
81	Grand Rapids, Michigan
82	I'm not familiar with any city where growth was managed well. Maybe I just don't know much about growth management - done well or not so well.
83	
	n/a
85	Wichita
86	San Diego. Much bigger scale but there was a lot of leg room
87	
88	NI/A
89	N/A
90	
91	Dortland OD
92	Portland OR
93	
94	Pauldar CO
95 96	Boulder, CO Seattle
96 97	
98	Portland Oregon and Seattle Washingrton Santa Fe
20	Juntare

```
99
     London, the green belt
100
101
102 Olympia, WA
103
104
105
    Cliffton Park, NY
106
107
     Knoxville, TN
108
109
110 Sioux Falls, SD and Duluth, MN
111 Boulder, Colorado.
112 Ft. Collins
113 ?
114
115
116 The Maryland Suburbs in the DC Metro Area and Bend Oregon
117
118
     Iowa City, Iowa.
119
     Boulder, CO
120
121
122 Boulder, CO
123
     Ottawa
124
125
126
127
128
     Boulder, CO
129
130
     Southlake, TX; NOT Irving, TX
132
     I cannot think of a specific city at this time.
133
134
135
136
137
     N/A
138
139
     Many cities in Vermont-Burlington, Montpelier. Portland Oregon.
140
141
     Portland, Oregon; Also Boulder County Colorado, with its legacy of green spaces
143 Rochester MN
144 Chicago
145 Santa Fe, NM
146 Portland, to some extent
```



147	Burlington, VT
148	Not sure, perhaps Portland or Ashland, Oregon?
149	
150	Ор
151	Iowa City, IA
152	
153	Burnsville, Minnesota
154	
155	
156	
157	
158	Liberty, MO
159	Unless one spends a fair amount of time being involved that is hard to know. A well managed community can be of any size.
160	Manhattan, San Fransico
161	I think growth has been managed well in Lawrence. Density is a style that some prefer, but it is
	not for everyone. I think people should have a choice. I personally prefer density for retail, bu not for housing.
162	
163	
164	Madison, Portland OR.
165	
166	unsure
167	Greensboro, NC
168	Columbus, Ohio
169	Ames IA, Olive Branch MS, Grand Rapids MI, Lansing MI, Lincoln NE
170	Portland, Oregon
171	Don't know of any
172	
173	
174	Fort Collins, Colorado.
175	Maize, Kansas
176	
177	rochester, new york
178	norman, ok
179	
180	Des Moines Iowa
181	Denver
182	n/a
183	Have lived in many cities but Lawrence always has a plan but seems to deviate from it to fit agendas at time of need.
184	Can't think of one, but certainly not Topeka, KS
185	
186	Washington, DC
187	Columbia mo. It has growth to all sizes of the community transportation around the outside of the community
188	,
189	

190	
191	Providence, Rhode Island. They have huge incentives for artist to live and work which has brought significant growth.
192	Manhattan, KS
193	,
194	Potsdam (Germany) post-unification: special circumstance, preserving and modernizing a historic town center while keeping rent increases capped
195	N/A
	IV/A
196	Americanican
197	Amsterdam
198	Burlington, Vermont
199	
200	
201	Can't think of one. Lawrence's respect for its downtown has served us well. Let's keep focus on unique attributes.
202	East Wichita along Greenwich has nodal-type corridors with a good mix of residential and commercial/office.
203	
204	n/a
205	Wash. DC
206	NA
207	
208	
209	
210	Unfortunately my other experience was in a major metropolitan area, so not a valid comparison.
211	I have only ever lived in Topeka, Overland Park, and Lawrence. The first two cities I mentioned have certainly not been shining examples of cities well managed.
212	Nowhere I can think of. San Francisco has been ruined by "growth".
213	Portland, Oregon
214	Tortiana, Gregori
215	st paul/ minneapolis minnesota
216	You may scoff but I'll say Boulder.
210	Tou may score but i ii say boulder.
218	
219	Davidan CO
220	Boulder, CO
221	Seattle Bautlan CO
222	Boulder, CO
223	
224	
225	
226	Lincoln, NE
227	Minneapolis, Minnesota
228	
229	
230	
231	Prairie Village
232	SanAngelo, Texas



```
233
234 I don't know one.
235
236
     Berea, OH. The community has made a commitment to education, local business, and public
     parks
237
     Ft. Collins
238
239
     Parts of New York
     Boulder
240
241
242
243
     Pittsburgh, PA!
245
     no example
246
247 Portland, OR and Irvine, CA
248 Grew up on the east coat in NJ- dense housing, fewer new construction and more investment in
     existing facilities/housing/structures
249 A small community in central KS that hasn't grown a lot but hasn't lost/degraded its population.
     They have done a great job of maintaining quality of life by attracting business.
250 San Diego
251 Portland, Vancouver
252 Portland, Oregon
253 Portland, OR
254
255
256 Amsterdam
257 Minneapolis MN
258 NA
259 Flagstaff, Arizona
260 Asheville, NC
261 Seattle, WA Minneapolis, MN
262 Indianapolis
263
264 Lucern, Switzerland Rome, Italy Hamburg, Germany
265
     Eugene, OR Had neighborhood shopping
266
267
268 Des Moines, Iowa grew from 200,000 to 300,000 outward along interstate
269
     Omaha, NB
270 New York City, Washigton DC
271 Ithaca NY
272
273 Richmond, VA
274
     I like Boulder Colorado downtown area
275
276
     Richmond, VA
```

278 Manhattan, KS 279 Portland, OR; Denver 280 Rhinebeck NY. No franchised businesses, small town atmosphere. Portland, OR 281 Fort Collins, CO 282 Inner area of Portland OR 283 Boulder, CO; Madison, WI; Ithica, NY; Asheville, NC 284 Evanston, IL 285 Boston Mass 286 Waco, Lincoln, Lubbock, Ann Arbor, Madison 287 Portland; Ft. Collins, CO 288 289 Madison Wis 290 New York 291 Burlington, Vermont 292 Denver 293 N/A 294 Overland Park, KS 295 296 Portland, OR 297 Boulder, Colorao; Burlington VT; Providencetown, RI; Madison, Wisc. 298 299 San Francisco - residential neighborhoods built aroundneighborhood commercial center but in a human scale not giant buildings. 300 This is the biggest city I have lived in 301 Not Washington DC, Portland, Boulder 302 1. Little Rock 2. Tulsa, OK 3. Columbus, IN 4. Springfield 303 Madison, WI - Ann Arbor, MI - Boulder, CO - Austin, TX - Tuscan, AZ - Portland, OR 304 No city grows well because the growth is left to developerss/outside, economic factors 305 Portland 306 307 308 Austin TX 309 Boulder, CO - I think there are other ways to meed desired objective (walkable, bikeable although I think the UGB has inflated costs) 311 Dallas 312 Lawrence 313 Portland, OR 314 None as they all gave in to sprawl. 315 316 317 Boulder CO, Seatlle WA, Copenhagen Denmark (all of these cities have a lot of what I like) 318 **Boulder Colorado** Boulder Colorado 320 I have not lived in one that attended to its growth 321

Boston 323 Lyon, France

324 325 326	Bentonville/Rogers, Arkansas
327	Portland, OR
328	Seattle
329	Growth is not necessarily a goal. Des Moines has both unpleasant suburban growth and some city center improvements.
330	
331	
332	
333	Denver
334 335	Portland, Oregon put a physical boundary around the city to preserve it's natural resources, but also left plenty of green space within the city
336	Large walking paths. Abundant parks. Plenty of space for social gatherings.
337	Mission, KS
338	Palo Alto, California
339	Louiston? Louisville? Colorado
340	Think of any, well managed downtown area or revitalized area where the focus has been on community vs. commuter-ville
341	
342	Boulder, CO
343	Boulder, CO
344	Hamburg, Germany
345	Missoula, Montana
346	There are pockets of cities that do a good job. Example: Kansas City, MO brookside neighborhood, Mineappolis, Denver stapelton neighborhood all have areas that I like.
347	
348	Boulder, where bicycles and foot traffic are well-supported. Fort Collins, for appearance of new buildings and maintaining green space.
349	
350	N/A
351	Princeton, New Jersey
352	Managed III and the state of the basis
353 354	None really - Lawrence may be the best I can't think of a city culture that manages growth as a culture but just look at downtown Lawrence - walkable, mixed-use, vibrant
355	I don't think I have lived in a city that managed growth well.
356	Austin, Texas
357	resemple resident
358	None - came from the East coast - Maryland and its a cest pool there with overgrowth and high traffic volume.
359	
360	
361 362	Definitely not anywhere in Texas :) Boulder, Colorado has done pretty good job
363	Naperville, IL
261	



- 365 Indianapolis particularly the downtown area
- 366 Santa Fe, NM
- 367 Steamboat Springs

369 ?

- 370 Portland & Denver
- I am ashamed to say Manhattan, KS. Due to new conference center, I have been forced to travel there often for meetings that I would love to have in our community.
- I am ashamed to say Manhattan, KS. Due to new conference center, I have been forced to travel there often for meetings that I would love to have in our community.
- 373 Minneapolis/St. Paul, MN

7. What did you particularly appreciate about that city?

2 A government that was neither despotic nor condescending

3 4

1

- 5 high density upscale housing downtown
- 6 It has a well balanced approach to residential and business neighborhoods.

7

8

- 10 Progress was not judged on population growth.
- 11 The "clean" density of the city with access to transit and bike routes galore!
- 12 The growth has been well managed the downside of which is a really sterile and lifeless community.
- 13 Environmental leadership, integration of transportation opportunities
- 14 You can walk, bike, or take the MAX nearly anywhere in the city easily

15

- 16 Special interest people of th eloud people did not rule the decisions
- 17 More biking & peedestrian friendly

18

19 The balance between residential and commercial areas as well as the incorporation of recreational facilities and open space.

20

21 Growth considerations balanced for the entire population instead of one kind of development.

22

- 23 A robust active transportation network that allows all ages to get around town safely.
- 24 Lawrence has a great diversity of housing options. Some residents want urban living in downtown. Some residents like the suburbs in West Lawrence. Our leadership should not be discriminating against either option. The market will guide growth,

25

- 26 vibrant pedestrian shopping in historic downtown
- 27 It was welcoming and lovely with beautiful old buildings that have been well cared for and stretches of forest and farmland that are accessable to everyone (you could ring the doorbell and pick up a carton of eggs or nuts, etc.) city was connected

- 29
- 30 There was some attempt to accompodate diversity, allow people to select among living alternatives and to focus growth to control it.
- 31 I am from that area and the renovated Power & Light District, old Quay area and attention to what the residents want and need are superb
- 32 I have been in many cities with good public transportation, and I think that is critical. My favorite cities to visit have good public transportation, and that is why they're my favorite cities to visit over and over again (Chicago, Bay Area, etc.)
- Five distinct cultural districts are connected by an urban bike/ped trail system interspersed with public art and historical markers. This is VERY compelling.

- 36 I love the people and the smaller city feel of Lawrence
- 37 They did not allow home construction under the approach path to the airport. Smart. Avoiding noise complaints, and providing a margin of safety.
- 38 They've focused on density rather than expansion, which is effective for both the environment and for transportation. You can get anywhere in Lawrence in 15 minutes now, you can spend 90 minutes getting across Kansas City's urban/suburban sprawl.
- 39 Fantastic public transportation (that everybody uses), neighborhoods with stores/gas stations in them, few big-box stores, lots of walking/biking.

investment in multimodal transportation-including new bike routes, light rail, bus, good sidewalks and pedestrian routes, increased density in downtown, repurposing of historic buildings, emphasis on downtown!

- 42 Favoritism is not given to the same developers and there is more competition to build better housing (not all student oriented) and more retail. I rarely shop in Lawrence, as the taxes are so high and less variety of retail businesses.
- 43 Good public transportation, walkability, nearby countryside, convenient shopping for everyday needs.

44 45

40

46 Walkability, green space.

47

48 Character

49 N/a

50 51

52 Smart growth principles adhered to.

- 53 paved riverfront park, good restaurants throughout, great frontage for university (e.g., shops, restaurants, clubs)
- 54 It was developed in a beautiful way with landscaping/water features included at commercial sites and pronounced entrances into neighborhoods
- 55 Downtown and the lakes

56

57 Miles and miles of connected bike paths where you actually went somewhere on a bike not back and forth. Outdoor living was embraced. Green energy.

60	The fact that it wasn't in the state of Republican Right Wing Conservative God, guns & anti-gays KANSAS!!!!!
61 62	UCB building a community college dispite being surrounded by many-Great support for the student-Foodies-Holistic Medicinal Well-Being
63	One man planned the city decades ago and is credited for his vision. And the city stuck to the plan.
64 65 66	The town feeling of it. Now it's just sprawled all over the place.
67 68	I've also lived in St Louis, which is re-urbanizing nicely.
69	I appreciate the downtown area and the sense of community and neighborhood that exists in certain parts of the city.
70	The mall and the roads
71	the bike paths and great restaurants
72 73	
73 74	
75	Limited sprawl, and built skyward.
76	Lincoln, Nebraska seems to have a very good relationship between the university and the city. Door County has done an excellent job of maintaining the character of the area and maintaining economic success without allowing chain stores on the island.
77	
78	
79	The pedestrian holds a more important place in city life than the car-centric community that we have become.
80	Growth management practices to protect the cities from the real estate industry that is prone to overbuidng unless checked by growth management.
81	Revitalization of the downtown areas, excellent public spaces, increased arts availability.
82	
83 84	n/a
85	Freedom
86	They kept fluoride out all the way until 2007. so I never consumed it growing up
87	
88	
89	
90	
91 92	thoughtful growth in city proper. Pedestrian-oriented
93	thoughtful growth in city proper. Fedestrian-oriented
94	
95	They put a limit to what could be built. There weren't sprawling strip malls, housing developments and banks on every corner.
96	Well-equipped public resources, effective public transportation, and a continuing commitment to
	improving the standard of living for all.



97 The walkability of the neighborhoods. Each little suburb had all the necessary accourrements, i.e.

	grocery, restaurants, movies, dry cleaners, etc.
98	City wide aesthetics
99	The community feel of East and North Lawrence
100	
101	
102	Its willingness to make tough decisions when faced with environmental and economic challenges
103	
104	
105	Retail was centrally located.
106	, , , , , , , , , , , , , , , , , , , ,
107	Development was limited by the mountains and rivers that encircled the city and so growth happened within the existing space.
108	
109	
110	Business diversity that complimented and provided funding for the arts and festivals. Clean cities, minor league sports available to all citizens.
111	Focus on green technology and care to create many green recreational areas for the denizens of the city.
112	Good balance between commercial & residential development
113	
114	
115	
116	They mandate landscaping in both residential and commerical developments. They create "town centers" in their suburban development and they have mass transit.
117	
118	They appeared to be densely populated throughout the town. They also had a really wonderful, pedestrians-only, downtown area. There were many different areas with local businesses outside the downtown area. They seemed to mostly avoid strip malls.
119	How accessible everything is
120	
121	
122	The sidewalks and bike paths.
123	minimal development and preservation of the victorian character of the town
124	
125	
126	
127	
128	maintains its character
129	mame and its character
130	
131	Southlake has managed to keep its identity, small town feel, and quality schools while growing,
	bringing in business, and maintaining their roads. Irving is a disaster.
132	Less urban sprawl and optimal opportunities for interacting with nature is important.
133	DownTown-Mass
134	DOMITIOMII-IAI922
135	football
136	football
137	N/A



138 139	A sence of community provided by easy access to local businesses and entertainment,
140	walkability, gathering places. ie. Our downtown
141	
142	Greenways and pedestrian access
143	City amenities for residents.
144	•
145	The City appeared to be relatively well-planned with strict building codes that prevent the development of slums.
146	public transit, vitality of downtown and relation to river
147	Compact design, great public transportation, and stronger sense of character through architecture
148	Ashland is a distinctive cultural oasis (given Oregon Shakespeare Festival since 1935) with plenty of walkable green space (its river/creeks enhance nature); unique, non-corporatized downtown shops; its college offers intellectual stimulation
149	
150	Balance is the key. Sustainable growth is the long term solution not high dollar debt creating programs and projects that benefits the few.
151	Better balance.
152	
153	They were especially tuned into leaving trees in apartment complexes, and generally valued their open spaces.
154	
155	
156	
157	Creat with a financial and a relative maintain and and retail leasted within along provincity
158	Great mix of new development, existing neighborhoods, and retail located within close proximity to each other.
159	A well managed city would allow taxpayers considerable opportunities to approve city/county projects,housing projects,retail projects etc etc. Taxpayers are the largest number of stakeholders in any community.
160	Quality industry and public funds for economic development
161	I love Lawrence because I can work in a densely developed downtown, but enjoy my large back yard and privacy at home. Its not broken in that regard!
162	
163	
164	Portland has an urban growth boundary, so farms can exist close to the city and its markets and denser development is encouraged.
165	
166	n/a
167	Green space has been preserved, the commercial and retail options are welcomed and kept managed well (with design guidelines that are fair), and housing does well. There are strong neighborhoods, schools, and hospitals.
168	Rather than packing existing areas with more business and living space and obscuring residential skyline, Columbus simply annexed more territory when it needed it. Greenville, Sc has also done a good job with this.

169 choices in retail and retail not confined to a limited area - ie south Iowa and Mass St being the

only areas in Lawrence. Great growth in new businesses moving to the area 170 Accessibility of the city via bike and on foot. 171 Good police and fire, but could use more personnel for better coverage. 172 173 educated small town 174 Denisty is good, everyone works together to make attractive projects and new developments must be justified and blend in with the environment. 175 The expansion of their schools brought in many families. 176 177 vibrant inner city, but with suburbs that did not sprawl. 178 good balance between apartments and single family homes 179 180 public park system blended into development 181 communities able to form within smaller sections of the city 182 n/a 183 Cultural diversity and many opportunities to get involved. Having lived in Topeka for over 50 years, I am ashamed of what happened. 184 185 186 Maintains plenty of green space. Public transportation is awesome. 187 Good mix of apartments and single family 188 189 190 191 They have huge incentives for artist to live and work which has brought significant growth. Rather than thank the artists by raising rent and forcing them to leave, they provide tax breaks, rent reduction, and other incentives. 192 That the city is actively looking for business to locate to the city, of all types, yet still develops the commercial sectors in a way that is growing the attractiveness of the city, such as the new entry corridor off of Highway 177. 193 less concrete and fences, less commercial development and more locally owned businesses 194 public parks and lakes, lively restaurant scene, bicycle lanes, historic center 195 N/A 196 197 Few cars, active and conscientious people and government, progressive In many ways it is very similar to Lawrence, however, it feels more walkable than many parts of Lawrence, especially the newer developments in Lawrence. Burlington also more clearly values community and the arts (I believe Lawrence does, too). 199 200 201 202 Greater amenities (new theaters, Cabelas, churches, offices) 203 204 na/ 205 because of the limit on buildings 206 NA 207 208 209



210	Language find a simple thing to appropriate about Overland Dark but Lucill and that Tanaka accurate
211	I cannot find a single thing to appreciate about Overland Park but I will say that Topeka seems to be doing well in the area of historic preservation of neighborhoods.
212	n/a
213214	Neighborhoods and downtown growth
215	ability to travel throughout city.
216	An intentional and comprehensive effort to maintain the unique character of the community.
217	The great variety of cultural life and options.
218	
219	
220	VERY bicycle friendlycould be better, but it's a start.
221 222	low crime, safe, pedestrian outdoor options for everyday life and fitness town was not allowed to spread into green space. Endless suburbs are distasteful. Let's curtail the growth.
223	
224	
225	
226	Quality expansion in all directions, suited to the existing neighborhoods, good business models and choices that have added to the community as a whole.
227	Committment to the outdoors, corporate support of culture, city health and education. Deep respect for neighborhoods.
228	
229	they were able to capitalize on the old town charm, without over populating the town. They renovated historic buildings and homes/houses - repurposed. I would like to see some revitalization of East Lawrence!!
230	
231	Well maintained streets and infrastructure. Lots of mature trees. Sidewalks well maintained. Investment in parks and recreation areas. Higher quality stores and restaurants.
232	The willingness to allow growth with regards to new business.
233	The diversity of the town. Bg town, with a small town feel.
234	N/A
235236	All of the above
237	walkability, bikeability
238	
239	Residential area were clean, spread out enough not to feel claustrophobic.
240	Plenty of parks and open spacesunfortunately it's too expensive to live there.
241	
242	
243	The bound of the Original Charles and the Char
244	It takes advantage of its 3 rivers and built trails and parks to utilize riverfront space. Also, it turned old steel mills and construction sites into mixed housing/shopping/entertainment districts
245	N/A
246	Excellent public transportation, sustainable situ, also with public transportation
247248	Excellent public transportation, sustainable city, also with public transportation Accessable to all needs, entertainment, transportation, etc., working with city's limitations



(space, etc.) instead of sprawling

- 249 People understood and agree they need to work together to maintain all of the great things about the community
- 250 Wide range of resources- all marketed well
- 251 Great public transportation, strong quality employers, good natural resources
- 252 1: Protection of older housing stock, 2: transportation/biking, 3: Spirit of Community
- 253 Transit, bike & ped considerations, density in core

- 256 The general happy feelings and a progressive attitude
- 257 A mix of urban and suburban aspects with a very diverse creative and economic blend.
- 258 NA
- 259 Dark sky
- 260 You can park downtown and walk everywhere- shops, food, museums- it's like a bigger Lawrence only with mountians.
- Open markets are spacious, natural areas appreciated living within a local neighborhood means not needing a car all need available in walking distance
- 262 Attention to bicycles and pedestrians

263

- 264 Public transport, dense residential, Lawrence isn't a big city, however, it can build long term infrastructure
- 265 Easy bike lanes, able to do shopping near my house

266267

268 Available to all, the needs of each community within the city

269

- 270 Public transit, a dense downtown, neighborhood diversity
- The lack of traffic in the enter city mall provided a "commons". I like cities that provide residents with a refuge from the automobile yet encourage the promenade so residents can mingle and bond. everything one needs should be within walking distance or

272

- 273 No destroying trees, not as many apartments, historic values & preservation
- No cars in downtown area well maintained and numerous bike paths

- 276 Natural beauty protected
- 277 Lawrence has lots of dense housing and commercial areas that I hate to frequent. Density can work beautifully if and only if design works with it. Promiity means nothing if it is not walkable. Density is uncomfortable unless foilage provides year-round
- 278 Old downtown was revitalized. Industrial uses that became out of oplace were revitalized into retail. Ease of navigating the city, campus area.
- 279 Upgrades. Accommodating diverse such as "Something for everyone"
- 280 Portland: designated bike streets, small shopping areas in neighborhoods, good public transportation
- 281 More liveable, walkable, easier to bicycle
- 282 Single-family but relatively dense housing and very accessable by bicycle routes and public transit
- 283 Pedestrian friendly, vibrant downtown, diverse culture, great music scene
- 284 Excellent parks, schools, culture and recreation
- 285 The way it retains its character whilst promoting ALL types of growth
- 286 In the last 20 years these university towns have promoted diverse economic growth. They've



- created a number of small businesses, manufacturing & technology employment opportunities. Increased the population and purchasing power and have become more livabl
- They both keep the charm of a much smaller town while supporting growth into a fairly lg. city (great bike life in CO great public transit in Portland)

- 289 Orderly planning & well maintained
- 290 walkability
- 291 Downtown pedestrian walking mall, limit on big box stores, sprawl and highways
- 292 Land Use & transportation plans are linked cohesive and take a long view (50 years)
- 293 N/A
- 294 The traffic busy but easy to get around the retail opportunities the business opportunities a well respected community and provides many opportunities for its residents, both business and pleaseure

295

- Bike transportation infrastructure, distinctive neighborhoods with local eateries and business; very practical mass transit system. Emphasis on the arts, local food.
- 297 Forward thinking. The best of Lawrence without the traffic; in case of Burlington, emphasis on walking paths and biking. A walking "Mass St" in Masidon and Burlington. Good afforadable housing and neighborhood revitalization plans that have land trust

298

- The financial district has the skyscrapers and that is the oldest and least populated part of town. Smart, vibrant, tolernat, distinctive neighborhoods something for everyone
- 300 Live music, lots of fun bars, good restaurants, the swimming pools, the parks, looking forward to Rock Chalk Park
- 301 Art, biking, dogs, music
- 302 1 & 2. Investment in urban core, connected to suburbs 3. Incredible commitment to world class architecture 4. Relentless pursuit of business & industry investment that pays for urban core enhancement, connectivity, meaningful architecture & placemaking
- 303 These cities encourage diversity and offer ameneties for all ages, socio-economic groups and cultures

304

305 Mix of high dense area and green space

306 307

308 arts development

309

- 310 being able to walk, bike, and bus and dirve safely anywhere with the WHOLE family regardless of age or ability
- 311 There is growth for all races.
- 312 Recently, the focus on public transportation refocusing retail to the downtown district, and thoughtfulness toward sustainability
- 313 Tried to develop with a plan to maintain good environmental aspects of the area. The planning process at the time seemed to accept the idea that slower growth is not necessarily a bad thing.

314 315 316

Connected park system, walking, biking - face to face communication lots more than having to drive everywhere, neighborhoods markets



- 318 Being able to move safely on pathways all over town.
- You can go anywhere in the city by bike in 15 minutes. It is very walkable also. Bikes and Pedestrians don't have to cross traffic as there are under-passes.
- 320 A city I have visisted that I enjoyed is Seattle preserving the old while retaining its character and having modern conveniences public transport, etc.

- 322 Revitalization of older or historic proprties and neighborhoods
- Public parks, beautiful walkways along the two rivers, beautiful bridges, municipal cleaning crews to accommodate the trash created by the tourists. Recycling bins everywhere.
- 324 Money from the wealthy Walton family making community improvements, job growth, tourism

325326

- 327 Converting warehouses into housing and providing combined work and living areas has been done well
- 328 public spaces and parks available and safe
- Downtown: skywalks, neighborhood improvements, farmers market, government buildings; green belt surrounding much of city.
- 330 Interesting question. What "did" I appreciate vs. What "do" I appreciate. I did appreciate the support of small businesses & industry. I did appreciate less traffic. I did appreciate a quieter town.

331 332

333 Like LoDo and the green space

334

- 335 It clearly values as nautural beauty and resources and prioritizes sustainability
- 336 It just felt friendly and inviting. The sense of community drew me in.
- 337 Encouragement of residents to enjoy the city and use of the community facilities and businesses
- 338 Careful planning, quality architecture of bldg, streets, parks, transportation. Lots of work put into planning process.
- 339 It has a diverse and vibrant downtown area and a strong trail system with neighborhoods built along it.
- 340 community and ability to be outside, walk, etc.

341

- 342 Green belt by design and car-light emphasis
- 343 Green belt by design and car-light emphasis
- 344 buses run every 10 minutes (not every 40 minutes).
- 345 It's appreciation for people's absolute need for quick access to the natural world at city edges coupled with a vital urban core with healthy foods, arts venues, and shopping.
- 346 Variety of housing, transportation, high density, walkable

347

348 Both had wonderful city parks, green spaces, bicycle lanes and paths.

349

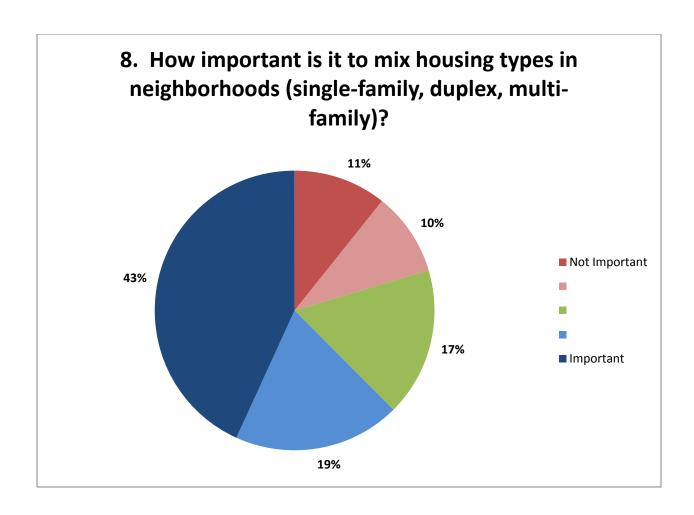
- 350 N/A
- 351 The interrelations of an 18th century university with the last third of the 20th century

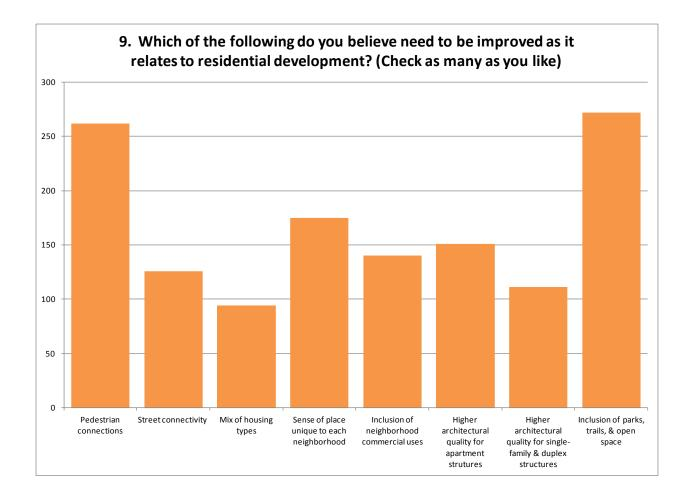
- 353 I like our 2020 Plan; sticking to it is hard, but somewhat done sucessfully
- Pockets of many cities are amazing. Parks around downtown Minneapolis, Brookside/West Plaza in KC, walkable, open to public spaces, mix of business/living



355	
356	the city center is thriving, development is booming within the main heart of the city (and it's surrounding area), the architecture is unique and interesting, there has been thought to the layout and beautification of streetscapes and common open places
357	
358	Nothing.
359	
360	
361	Very walkable - local cluture appreciates outdoors and seems to understand importance of supporting local business
362	
363	A centralized downtown with other hubs of activity away from the town's center
364	
365	Emphasis on rebuilding downtown for arts, culture, and green space
366	There seemed to be strong, consistent code enforcement
367	Green space
368	
369	?
370	On both cities, light rail/train transit has been or is becoming key. And in Portland, planned neighborhoods with access to healthy food and activities within walking distance.
371	A new conference center, new hotels and a growing mix of retail options on the east edge of the community are stealing conferences, events, and jobs away from communities like Lawrence.
372	A new conference center, new hotels and a growing mix of retail options on the east edge of the community are stealing conferences, events and jobs away from communities like Lawrence.
373	Great public transportation, committment to the health & necessity a walk/bike networks, great recreation & cultural opportunities, wraparound outreach to new immigrant communities,

restorative justice programs, industry/corporate support for the arts.





10. What do you like best about your neighborhood?

- 1 access to k-10
- Nine is a worthless push poll. None of those things can be implemented by a code. They must arise from the populace itself. Stop making Lawrence so expensive to develop that it can only be a bedroom community. Instead, encourage businesses, which will in turn facilitate greater employment for a population that will bring with it certain expectations. You cannot impose those upon an employer because the employer will simply go somewhere else.

- 5 I live in the County, so I like to be away from the hustle and bustle of city life.
- 6 It is well planned; however, this is due to the HOA and not to city regulations.
- 7 large lot size, close to retail
- 8 It's an older neighborhood and we all look out for each other. The lots are bigger than the newer houses being built.
- 9 green space, gardens, enough space for people to feel ownership.
- 10 A very good mix of all types of housing, socioeconomic classes, commercial and parks/open space.
- 11 East Lawrence walking or bike access to Burroughs Creek Trail and many local parks such as South Park, Brooks Creek, Hobbs Park, etc The diversity of residents in East Lawrence.
- 12 It is quiet. Access to the rest of the community is good. Good neighbors. Crime is not an issue.



- Good streets and public services.
- 13 Immediate availability of bike path and greenspace.
- 14 Proximity to downtown

- Let development or business thrive or die. Don't dictate there possible downfall or success. Maintain what we have. Too much is spent oiling the squeaky wheel. Learn to say NO.
- 17 Neighbors know each other & meet out on the sidewalks & each other's yards to talk.
- 18 It's a semi-private neighborhood with only one way in/out, which reduces through traffic, noise, etc. Enjoy that we have walking paths nearby on three sides. Enjoy that commercial districts are no more than 1-block away. Enjoy that do NOT have large apartment complexes in the immediate neighborhood, although are near by. Neighborhood is mix of owner-occupancy and single-family rentals. Like that.
- 19 I don't like my neighborhood. I haven't tried to sell my house because it is worth less than I paid for it.

20

21 Mixed residential housing styles, mostly single family (except where houses are rented) but close to arterial streets with commercial shopping. A sidewalk network that is better than many neighborhoods in Lawrence with walking proximity to downtown and KU. Not a plethora of density caused parking problems;

22

- 23 It's proximity to the KU campus, downtown, schools and shopping.
- 24 I appreciate my neighborhood because it is exactly what I want in a neighborhood. It is a single-family neighborhood in your classic "suburbia" mold. Diversity is a great thing. If I wanted to live in a denser neighborhood or in an urban setting such as downtown, I would have that option in Lawrence. However, I am extremely offended by people who use the term "suburbia" or "sprawl" to describe my living situation. These are subjective terms and carry negative connotations when used in this manner.

- I live outside the city limits. It still feels rural, reasonably quiet, and beautiful, but with the new Highway 59, less so (noise).
- We have a nice mix of renters and home owners, but not many families (as we have no sidewalks or parks near our house). I would like more diversity and more resources for homeowners to repair older homes. I think the older homes really provide a lot of the character of the city (not cookie cutter). There used to be grant opportunities for homeowners to repair and make their homes more efficient. It would be great if we could help develop those types of programs. I would be open to having more big stores if they provided resources to their community (our community). As long as it was ongoing and needed. My neighbors are pretty communicative, so that makes life easier. We can ask for help moving things or loan them a cup of sugar. When my daughter fell off her bike one of our elderly neighbors came out to make sure she was alright and offered to fix her bike. I am glad to have neighbors that are helpful and wish we could get rid of some of these rundown rental properties that are unsafe and lower the appeal of the neighborhood for families.
- 28 It is close to walking/biking trails, Clinton lake and the elementary school.
- 29 The neighbors
- 30 The neighborhood has a subtle sense of community. The people who live here share common values and a sense of pride in their property. They help each other while respecting differences.
- 31 I live N of Hallmark, W of Michigan, E of Black Hills and S of I-70. Not much traffic. Live in a cul de sac. The homes are mostly even in size and price. Our neighborhood is qiet, calm, without rental



- houses or individuals who cause problems.
- How walkable it is, that I can walk to work without needing to drive or use Lawrence's spotty public transportation, that it is close to walking/hiking/biking trails and eating establishments.
- 33 I live in close proximity to downtown. I can walk or bike to work, to the grocery story, to the hardware store, and to downtown. I like the proximity to Burroughs Trail but I wish it was better connected with similar well marked and safe trails to other parts of the city.

- 36 mature trees, nice well maintained homes, the sidewalks, active lifestyle, good neighbors, lots of wildlife
- 37 That I can, if I need to, walk 5 blocks to a place to buy food and whatever. That I am only two stopsigns away from a real road (which is only one stop sign too many should be a yield sign). That the house that was populated by loud drunken teenagers selling pot has been sold to nice quiet law-abiding pillars of the community. That none of the many helicopters that fly overhead all day long are city police. That, unlike other neighborhoods where I have lived, the street actually gets plowed when we have 4+ inches of snow, within 24 hours. That my neighborhood has no covenants and restrictions that decimate property values.
- Ah, North Lawrence. The garden soil, the increasing population of North Lawrence Lesbians, the facebook page dedicated to finding lost dogs and explaining loud noises. The mix of business places and housing, walking to the neighborhood restaurants, the basic safety of the neighborhood, the way neighbors look out for each other and talk to people they don't know, the strong neighborhood association. The fact that I can afford to live in a nice, safe place that is close to nature and beautiful. The mighty Kaw, the Union Pacific Depot the fact that it is a public space that's affordable to rent, I got married there, the staff were great. I even love the grain elevator and the trains. I love my 110 year old house, still going strong, sturdy enough to last another hundred years, unlike the growth in New West Lawrence, which I predict in 20 years will be a crumbling slum.

39 40

- 41 I live downtown. I like the mixed use properties and the new buildings going up in the area at 9th and New Hampshire. The hope is that increased density will bring more services to the area. Being able to catch a bus or walk to work is fantastic.
- 42 Elementary school next to a park, walking paths are well maintained, close access to K-10. We need a grocery store on the southeast side of the city though....growth west is ridiculous....
- My neighbors. You pretty much get a mix of housing types in Lawrence. Just the nature of a college town. Whomever designed, approved, or had anything to do with the military baracks complex on West 6th Street (just West of Walmart) ought to be really proud of themselves. It just doesn't get any worse than that.

44

- Well, I actually live on the best block in East Lawrence. I consider my block my neighborhood. I appreciate that all of the homes are single family homes. I wouldn't mind a mix of housing types if they were consistent within the block. One block for single family homes; one block for student housing; one block for apartments; one block for duplexes, one block for commercial, etc. I would like to see new construction designed to better fit the existing homes in the neighborhood.
- 46 Trees.

47

48 Clean, single family, quiet

49 50	That no one bothers me for the most part and it is central to everything.
51 52	
53	trees
54	not much (houses are cookie cutter, not well lit, side walks are narrow and there isn't an appealing entry or any amenity outside of DeVictor Park and Langston Hughes
55 56	Quiet
57	Sidewalks on both sides of road, diverse architecture
58 59	A park within walking distance, decent sidewalks and lighting.
60	Nothing
61	No outside street access. Nice trees, safe family atea
62	It's full of old timers, working families and students but not riff raff!! It has neighborhood bars, day cares, pre-schools, KU speakers can be heard-love the music and roars of the crowd. KU events spill over in my Old West Lawrence neighborhood and I like it - We have tons of dogs as well.
63	I don't like much about Fox Chase. It is quiet and relatively safe and the residents care for their homes and yards. But it was built by developers without much care. All the houses look alike: like big box stores with a veneer of brick or stone pasted on the front. The trees were not chosen carefully. (Someone I know saw them planting the trees: a truck drove by and tossed two random trees onto each lawn, not even bothering to choose a matched pair.) There is no variety in price range. One cannot find a mix of larger and smaller homes.
64	My neighbors and the fact that we are neighborly to each other. However, a lot of single family
65	houses are being rented out which does not foster folks becoming good neighbors to each other.
66	
67	
68	
69	I like the sense of neighborhood and easy access to trails, such as the Levy trails.
70	It's very unique and I don't think there are any crack houses near so that's great.
71	The unique blend of various architectural types and the great trees.
72	Established single family houses where neighbors know and care about each other
73	
74	
75	We are lucky. We live in an upscale neighborhood with easy access to shops that supply our basic needs: a variety of restaurants, grocery stores, liquor stores, dry cleaners, etc. are all within walking distance. Crime is low, neighbors are friendly and of various ages and nationalities, and the houses are well-maintained.
76	The family-oriented nature of it and the "front porch" mentality that residents have. In general, most neighbors know each other, are friendly, and are interested in keeping the neighborly aspect of our area intact.
77	We bought our house in North Lawrence in 2010 and we love the sense of community. I walk down the street and people are friendly.

neighborhood receives an 85. Sidewalks on both sides of the street, walkable destinations, and

79 Walkability as defined by walkscore.org. Lawrence receives a score of 37 overall, but my

- 20 mph speed limits all help.
- 80 Trees. Historic homes. Walkability to parks and downtown. Alleys for car storage and trash storage permitting homes to have front porches and not be dominated by garages.
- People: The sense of activity and engagement by neighbors with each other and Lawrence. Environs: Interesting architecture, homes with gardens.
- 82 North Lawrence feels like a small town, but the conveniences of a city are not too terribly far away, although we do REALLY need a grocery store! At least we have the Iwig store. Neighbors are neighborly, and look out for each other. The crime rate is low. The soil is awesome, and yards are big. The homes don't all look like they were cut with the same cookie cutter. Streets are straight. It's easy to find your way around.

- 84 neighbors quiet
- 85 I don't like it very much because of my neighbors. There is a lot of crime in our area. There is not a lot of personal space because the walls are so thin in our complex.
- 86 nature is intertwined and thrives on this part of town.
- 87 Neighbors try to know each other and take care of their property.
- 88 It is geographically located to businesses that I can walk to, and it it close to a biking/walking path
- 89 The diversity of Old West Lawrence

90

- 91 Diversity, sidewalks and accessibility to grocery stores.
- 92 Older yet updated homes. Most are well maintained. Closeness to KU campus and Downtown Lawrence.
- 93 I like the community of our neighborhood. It is nice knowing and talking to our neighbors. Being in an older neighborhood, we also have a mix of house styles and sizes. I like the lot sizes too. Further west, lot sizes tend to be too big and houses spread out. I also like that most garages aren't front and center in our neighborhood.

- 95 It's quiet and peaceful. I feel like my children are safe when they play outside. It's close to downtown so we can walk lots of places. The trees are tall and none of the houses match but they are all well cared for.
- 96 I live in North Lawrence and I appreciate its calmness and how neighborly it feels. Many other neighborhoods try to include its residents in a collective group, but I think that it largely depends on the diversity of housing type. We have had so many complexes arise in recent years that it inhibits cohesiveness in neighborhoods. I also appreciate the NoLaw dedication to growth but not overwhelming growth. I think the development happening at 19th and Mass is going to create a lovely new neighborhood (butcher shop, bakery, maybe a candlestick maker?) because the new businesses are directed at the neighborhood instead of other places.
- 97 Walking distance to a grocery store.
- 98 Live in the country
- 99 The community feel and being close to downtown.
- 100 I live by Cordley, and I like my neighborhood. The development at the 19th and Mass area has been very nice. I like the limited number of large apartment complexes in the area. I like the houses, most of which are quite old. I worry about areas close to campus, especially the proposed apartment complex at 11th and Mississippi. While Berkeley Flats isn't the nicest apartment complex, it provides *affordable* housing close to campus. The new building will drive up costs there, causing students who need affordable housing a lot of problems. I don't think of Lawrence as an exclusive place, but rent prices here are super high and they continue going up. This is troubling and will make it harder for Lawrence to continue growing. It will limit

the type of people who can come here.

101

102 It's a quiet street at the back of a neighborhood. It has ample green space, access to a recreation center, and shopping nearby. The neighborhood is mostly single family dwellings, and has a relatively stable population of people who demonstrate pride in their homes and yards.

103

- 104 I like being near parks and I like houses that have big yards. I like the diversity of my neighborhood.
- 105 Few neighbors.
- the people, the neighborhood association, close to campus and shops, good access to bus, bus shelter for rainy days, diversity
- 107 I live in the country with access to downtown within 10 minutes. I like being able to see the moon and stars at night

108 109

- 110 No college apartments are close. A quiet neighborhood. Schools within walking distance. A stable neighborhood with no rentals.
- 111 Distance from congested traffic.

112

- 113 Beauty and quality with NO mix of rentals etc
- 114 It is an older neighborhood with a mix of architectural styles which draws a variety of people to the neighborhood. It is close to needed amenities. It is a very walkable area. That said, it has changed due to a mixing of housing types; from mostly single-family, owned homes to a mix of owned and rental houses. It has changed the dynamics of the area and not to the positive. Having a mix of residential, duplexes and apartments is not necessarily a good idea as the reasons that these different types are chosen are not necessarily conducive to a neighborhood.

115

- 116 It is 20+ years old with mature trees and landscaping. The neighborhood is a mix of ages and apparent income levels; very white however. It is quiet, it has easy access to campus and to needed commercial sites.
- 117 It is close to South Park and a church and downtown. It is is quiet. It is on a bus route. It has a Community Center where people can go to exercise and play basketball. It has a mixture of single family homes and apartments and it is kept up with the houses being repainted as needed and lawns kept mowed. It is easy to take advantage of all the events that are scheduled at South Park.
- 118 I love that I can easily walk to Dillons. There are some very beautiful old houses. I live in a weird complex that involves two houses and a triplex- and I like how I can interact with my neighbors easily.
- 119 That even though we don't have any kind of HOA everyone still takes good care of their property & respects everyone else's.

120121

- 122 Our neighborhood is an undistinguished housing mix build in the 70s.
- 123 Trees, green spaces, proximity to the wetlands, decent roads

124

125 Walkability, green space, pool for common use

126127

128 My backyard

- 129 Green space. Service
- 130 There is a neighborhood school, trees, parks, and some bicycle paths.
- 131 I love the nature trail immediately behind my house. Love it.
- 132 I do not like anything about my current neighborhood. It is unsafe and unsupportive. I would like to see a reduction in slumlords, drugs and litter.
- 133 Walkable! A trail is nearby to exercise/walk the dog, strong sense of community.
- I use to love my neighborhood. I lived on a cul-de-sac with piece an quiet and the love woods across my house where I could watch the wild life come into the field that was reserved as green safe. But NOW, the woods are gone, the wild life are gone, because their homes have been destroyed, the piece and quiet gone, because of the construction of 31st. Every morning I wake up to the banging and the beeping of the machines destroying my loving neighborhood. I have to deal with the dust in my house and scenery is gone and all I get told by the City, is we will get back to you. I have asked point blank if they will put back some of the trees they destroyed, no! In the future I will good to listen to traffic and the noise but what is worse, I get to see it. Did I meant the view at night I have, it is beautiful. Its at the edge of town with no lights so watching the stars if beautiful. I'm sure that will go away to with most likely street lights. So to cap this off, my neighborhood, the reason I bought my house and have lived their for almost 15 years, is now a nightmare and the City can't even have the disency to return a call. SHAME ON YOU! ALL OF YOU! I understand growth but with no compassion for wildlife and nature. NOT IMPRESSED AT ALL!

- 136 My backyard
- 137 North Lawrence almost feels like its own little town. I like that neighbors make an effort to communicate important neighborhood information with each other. North Lawrence has a nice mix of businesses, parks, and trails. I just wish it had a grocery store.
- 138 Proximity to I70 and access to running/walking trails.
- 139 Easy access and walkability to downtown and the many services it offers. I have a sense of community and pride in my neighborhood and feel I have a connection and identity to the larger city.
- 140 It's walk ability. It's safety. Trees
- 141 I appreciate the history and unique housing stock in my neighborhood. Front porches help give a real neighborhood feel.
- 142 The incredible sense of community. It really is the best neighborhood in Lawrence.
- Our neighborhood is walkable. Retail is two to four blocks away, but separated from residences. Groceries, hardware, restaurants, drug store, ...The only downside is the lack of sidewalks.

144

- 145 The redeeming feature of my neighborhood is the large apartment complex that does not tolerate loud parties, trash, or residents who disrupt the peace in any way. It is also a well-landscaped complex. There a more owner-occupied residences, but the rental properties, particularly those infested with feral KU students, remain a detriment to the neighborhood quality of life.
- diversity of homes/incomes, older trees, openness of neighbors, close to retail downtown and in neighborhood (live in east Barker neighborhood)

- 148 Close enough to walk to KU, parks, grocery stores, and basic needs/retail outlets; lots of mature trees offer beauty, shade in hot summers; strong neighborhood association that promotes social community;
- 149 we all know each other and watch out for each other



- 150 Street access and quiet
- 151 Everything. OWL is the dream community I was fortunate to find and am willing to fight to maintain its character.
- 152 Beautiful old architecture, cobbled streets, and sence of community. East Lawrence feels like a neighborhood where people know and help each other. When I lived in west Lawrence the only time I interacted with neighbors is if I went over and introduced myself. I also love the ability to walk/bike pretty much anywhere I need to go.
- 153 It is very stable, has large mature trees, and everyone is very friendly and helpful. It's also convenient to shopping, etc. When we first moved to Lawrence I was surprised at how easily I was able to go downtown to the library, post office, etc. and get back home within a very manageable time frame. That's part of the reason why we chose to stay in Lawrence when we both retired.

155 safety

156

157 I like that there are varying housing styles and types. I do not think it is the City's/County's prerogative to determine the "architectural quality" of homes. Many of these features are determined by the price point. To dictate architectural quality is elitist and negatively affects affordable housing.

158

- 159 Still close enough to downtown for walking and biking. The neighborhood association is alive and well. The old growth trees. Neighbors work together for the most part. It's quiet.
- Little crime, good schools, close to large walking sidewalks. BTW, 34% is not much over 20 years. That is not 2% a year before we compound it.
- I love my neighborhood because we have very large lots, so we have personal privacy, but we also have a strong sense of community, our kids can play in the cul de sac or driveways and we gather often. Many of my best friends are also my neighbors. There is a shared sense of responsibility for planting and maintaining trees and landscaping. Our sidewalks are great, but our street is badly in need of repaving.

162

- 163 I like the mix in economic status and diversity. I also love the walkability, although there could still be improvements.
- a feeling of community and smaller, neighborhood identity that complements Lawrence as a whole.

165

- 166 I like that there are numerous walking trails, that it is child friendly, and very close to schools.
- 167 The people are super, and people take care of and improve their properties. We are walking distance to Quail Run Elementary, and a couple parks as well, which is very nice.
- 168 It is quiet and peaceful without a lot of traffic.
- 169 It's character even though the development is only 20 years old.
- 170 It's unique character and proximity to downtown.

- 173 very neighborly, working class, lots of trees, artistic
- 174 My neighborhood is close knit and feels like neighborhood from the fifties. Neighbors talk to each other, help each other and genuinely care about each other. They don't come home at the end of a day and stay inside their house. The houses are of variable character so that not every house looks like all of the others. The streets are in fairly good condition.



175 I live next to a free recreational facility.

176

177 It is stable and friendly.

178 the mix of people

179

180 quiet, low traffic, access to main artery (6th St)

181

- 182 it is a very nice and quiet place considering
- I live in an older neighborhood in southeast Lawrence. Enjoy living on a street with traditional single family residences although our street lacks sidewalks and could use more street lights. From our street, we have easy access to major east-west arterial street then onto major north-south primary streets. We are close to retail, entertainment and grocery shopping. In 19 years, we've only had two incidents on the street requiring police interaction. Prior to current address have lived on streets with major duplex developments large volume of car traffic, overcrowded populations and frequent crime activity. Lawrence should cap the number of permits granted for duplexes and zone apartment complexes away from traditional residential development. More emphasis should be directed to developers on building affordable single-family residences and not shoehorning duplex developments into limited land use for higher profit margins.
- 184 Living on a private street, no sidewalks, limited overnight parking on the street, protecting each other's rights and taking pride in how our properties look, including landscaping and yard maintenance.

185

- 186 Lots of trees.
- 187 I do not live in a neighborhood. In the county I like the distance between homes and quiet surrounding.

188

- 189 The elementary school (Prairie Park), the Nature Center and the path around Mary's Lake.
- 190 the spaciousness of the yards, while still feeling like a neighborhood
- 191 The community.
- 192 I like the community feel of my neighbors and the proximity of the grade school my children attend.
- 193 nothing, its sterile and no one talks to one another. Would like to move closer to town but the old homes that have been kept up nicely are hard to find
- 194 quiet residential neighborhood, dead ends, no through traffic
- 195 I live close to downtown, so I can walk to many businesses and I can access services and my workplace easily without driving a long distance. My neighborhood has lots of trees and is close to parks. It is a nice place to live and to enjoy what Lawrence has to offer.
- 196 The Barker Neighborhood is socioeconomically diverse and that makes it wonderful.
- 197 Light traffic, friendly neighbors, quality homes
- 198 It is close to the University.

- 200 "Heart of the city" right next to downtown. Quiet street but close enough to hear the bands playing downtown.
- Funkiness--it has a distinct, unique feel--but the neighborhood is very run down, codes are never enforced, slumlords rule, abandoned homes are left to decay, and walkability is zero (no sidewalks at all). Cheap to live there, but also nearly impossible to sell again once you buy. Seriously, there's a school bus packed with trash and cats on the corner. Who would want to invest in this neighborhood?

202 I can walk out my front door and onto a sidewalk that connects to a park, and can take my young child for a walk. Easy access to bike trails. This is in northwest Lawrence. I wish stretches of Harvard west of Wakarusa between Deer Run and Wakarusa had speed humps - people tend to speed through there which is dangerous with all the children on bikes, scooters, skateboards, etc.

203

- 204 proximity to downtown. historical buildings
- wonderful working class neighborhood where most people know each other and watch out for each other, good school, lots of trees, close to downtown, our old house.....
- I live in a neighborhood close to the University. I like having easy access to downtown Lawrence as well as the university resources. As a retired KU faculty member this has greater importance for me than for those not so directly connected. In addition we live in close proximity to other persons with similar interests, as well as close to KU students which provides a sense of intergenertional relationships.
- 207 More open not back to back housing
- 208 NO mixing of housing types!!! Single family areas are important to single families. We need to remember the children and let them be in neighborhoods with other children, not college students!
- 209 I'm in the Barker neighborhood, and I like being able to go downtown or to campus on foot or by bike.
- 210 The people we look out for each other without getting into each other's business. In terms of layout/structure I like the fact that commercial areas are accessible without being an impediment.
- 211 We are close to a park and an elementary school.
- The look and feel and of course the people. We are a close-knit community and are proud of our block.
- 213 Proximity to downtown
- 214 It's distinct personality and the passion people have for preserving its history.
- 215 i can walk everywhere. close to downtown. easy to get to K10 / I-70. The history. Hobbs Park.
- 216 Economic and (to a lesser extent) social diversity.
- 217 Mine is a single family neighborhood with a mix of house styles and economic levels (not including McMansions.) There is increasing cooperation among neighbors about matters affecting the neighborhood.

218219

- High-density, with good (not great) access to stores and services. On multiple bus routes. Safer to bike through. Close to parks and downtown. Close to the University. Fairly charming.
- Although we have no sidewalks in front of our homes the neighbors still maintain a friendliness and watchful eye on each other. There are many more families with children and a higher need for safe walking options and increased lowering of speed limits on narrow neighborhood streets. Even 5MPH on street with no sidewalks would help the children walking to school, pedestrian shoppers, dog walkers and very elderly walkers who cannot drive.

222223

224 quiet

- 225 Location: near high school and university, walking distance to shopping, park available, friendliness of neighbors (neighborhood association), mix of ages and family types
- I live in East Lawrence and like the sense of community that comes with living in the area. I also appreciate that East Lawrence contains a variety of housing types that accommodate people of



varied income levels. Additionally, the proximity of parks, activities, and businesses is well planned. I'd like to make a note that I think North Lawrence is unfortunately suffering from several issues that need to be addressed immediately by the city- the food dessert issue taking place in North Lawrence is completely unprecedented and uncalled for in a city that is thriving economically the way Lawrence is. Additionally, the issues of crime and theft in North Lawrence are being virtually ignored and there needs to be some large scale plan to protect the families and property in North Lawrence.

- Live and let live. Very little beige. Walkable, bikable. Residents respect the history of the neighborhood told through houses, bldgs. spaces, alleyways.
- 228 Open, green space parks, walking trails
- The size of my yard (It's very large) and my neighbor can't seen in my bedroom window also, no homeowner associations with strict rules and crap like that. I know all my neighbors it awesome.
- 230 Old well taken of home
- 231 Diversity of houses (architecturally) and good landscaping. Friendly neighbors.
- 232 It's in the county

233

I like that there are houses, apartments, and duplexes all in one area near 23rd and Louisiana. I like that it is mostly residential but that two grocery stores, other stores, restaurants, and two universities are all within walking distance. I like that when the roads aren't under construction there are several options for driving out of the neighborhood. I like that most of the property seems to be maintained. I like that it stays pretty quiet despite being near two important streets. I like that there is an elementary school, a middle school, a high school, and a couple of parks within a family's walking distance.

235

- 236 It is quiet and located conveniently to many enriching opportunities.
- the sidewalks on both sides of the street, great old houses, lots of people and activity (and I do live next to one of the most beautiful gardens in Lawrence...)

238

- 239 That there are still a few remaining single family dwellings.
- 240 We are within walking distance to KU and downtown. The houses are mostly well maintained.
- 241 close to where I shop, close to schools

- Vibrant. Lots of energy, largely due to KU students. Central location: close to KU, downtown, shopping.
- 244 I live near Checkers Grocery store and like that I can walk to the store, dining, KU, or even downtown if I want to
- 245 Very close to downtown and university, very active
- 246 Walking distance to grocery and parks and schools. And connectivity.
- 247 Close to central Lawrence, on bus routes a few blocks from hospital, library, Amtrak, Post Office (not dependent on automobile)
- 248 Quiet, feels removed from traffic. Family-oriented, but accessible to downtown, shopping (though no grocery store) and parks.
- 249 Safe place to live. Access to non-residential places. Residents care about their neighborhood.
- 250 open space
- 251 Location of parks and sidewalks. Availability of commercial options.
- 252 Mix, age, proximity to downtown
- 253 Proximity to grocery and other services & goods
- 254 Open areas, street connectivity to arterial.



- 255 Green tree has many walking trails and pedestrian connections. Promotes health and socialization.
- 256 Quiet, little traffic, diverse neighbors, no apts
- 257 Connectivity to downtown via pedestrian and bicycle routes

- 259 Mixed housing stock, proximity to schools and downtown, many large lots (Barker)
- 260 Wide sidewalks along a busy road make me, as a pedestrian, feel safe using it. I also like the proximity of bus stops nearby; however, this may be because I live near a busy intersection.
- 261 Walkable, safe I can see the stars in my backyard because there isn't a lot of light polution
- 262 Burroughs Creek Trail connectivity
- I enjoy the diversity of the neighborhood- the fact we watch out for each other even though we might not be friendly.
- 264 North Lawrence No law. F*** the police.
- 265 I know my neighbors

266

- 267 People care about their homes and family and are friendly we are close to park and trails for walking
- 268 Friendliness, nice park
- 269 ease of travel
- 270 East Lawrence has a nice mixture of refashioned homes and green spaces with cheap rent. Also, downtown is nice and nearby.
- I live in East Lawrence in the Barker neighborhood. I love having a grade shoool and middle school nearby bringing with it a rich mixture of young families with children as well as elders. I love the proximity to the Burroughs Creek Trail and the neighborhood's mature tree cover.

272

273 Quiet & few neighbors

- 276 We have a farm. Love our neighbors.
- 277 Privacy and nature. I live on a farm.
- 278 Quiet neighbors, open space
- 279 Space. Access to amenities
- 280 Sunset Hill NA. Can walk to my church, the Merc, Centennial Park, KU. Meadowbrook apt complex is way too big @ their latest addition. The green space is missed and was needed for the residents there too
- 281 It's homeiness
- 282 Big trees, close to downtown, close to schools
- 283 Like the Cheers Bar everyone know your name. Folks share information and resources
- 284 Close to downtown, I-70, fully integrated in terms of age, socioeconomic status, ethnicity, etc.
- 285 It is old! You cannot produce that today
- 286 I only have to drive 3 miles (cross 1 collector and 1 arterial street) to get groceries and gas
- 287 No H.O.A, great yard space
- 288 My neighborhood has a mix of housing types and socioeconomic demographics. That, to me, is a healthy neighborhood.
- 289 trees
- 290 proximity to the lake. Affordable housing, quick access to Topeka & KC.
- 291 Access to shopping; mix of housing types and style
- 292 Diversity, proximity to campus



- 293 On the farm open space! :)
- 294
- 295 Walkability, sense of neighborhood character, residents concern for well kept property
- 296
- 297 Diversity of income; housing styles; walkability; near neighborhood retail but removed from higher density commercial; near parks and trails
- 298 How we all get along with a mixture of ages and sizes of families and races are mixed and lots of space. Many trees.
- 299 Small scale buildings, older housing stock that encourages community across alley and next door, safe and affordable, something for everyone
- 300 The park in front of my house
- 301 Neighbors, safe
- 302 Close to schools, parks, shopping, freeway
- 303 Complete sidewalks diversity of age groups close to downtown
- 304 Green spaces
- 305 Walkability, close to grocery and downtown. Liberal neighbors

- 307 I like its homey of a city. History the passion is the people for honoring the preceding generations diversity not homogenized
- 308 location of modern conveniences
- 309 access to open space, mix of socioeconomic
- 310 It's proximity and ease to get to husbands work (I work from home). My husband can cut through west campus to get work. My neighborhoods otherwise is okay
- 311 The people and the house.
- 312 The closeness of the community, the rustic/traditional feel, and accessibility to downtown.
- 313 very low density and open areas
- We look after each other and offer help when we see someone needs it. We all look after or check on older members of our community. No covenants. We're close to the bus line. We talk with each other.

315

- 316 Proximity to downtown, and influx of younger (late 20s/early 30s) residents.
- 317 Backs up to West Campus (woods and trail system)
- 318 Close to university and the center of town
- 319 It is separate from through streets and distinct neighborhood people know each other and walk the streets.
- 320 Trees, quite nice people, safe
- 321 Old East Lawrence. Its historic/neighbors collaborate/arts, music & fun are close at hand/culturally unique/its not overly sanitary and boring/mix use neighborhoods w/ local business/bike friendly/varied architecture
- 322 quite & private; natural plantings
- 323 The woods. Many of the trees were cut down to accommodate the building of a new fraternity house, but mercifully, some woods are left. We see wildlife and are renewed by the surrounding nature.
- 324 Grocery store convenience; access to public bus route; access to downtown and KU; connectivity to churches; spring/summer/fall weather (not winter). Would like more local television to connect us to one another.

325



- 327 Being able to walk to a destination such as a store or restaurant rather than walking in a circle without any place to go. The fascinating stories each neighbor has about their life, where they have traveled to, what they are reading.
- 328 neighborhood group congeniality
- 329 Houses fairly close together, interactions among neighbors on the front porches, in front yards, and on sidewalks. Well-maintained older structures. No covenants requiring conforming practices, such as banning the hanging of laundry or front yard gardens. Walkable to grocery stores, hardware stores, banks, parks, etc.
- 330 Live in the Barker neighborhood. Love it! Walkability. Interesting small businesses opening up. Neighborhood Assn. Mix of houses w/ Babcock Place is nice. Benefits the neighborhood. Neighbors know each other. Not many rentals. People keep their property cared for. The Community Theater Building now has a vibrant church that is becoming inclusive w/ out neighborhood. Really really like it here!

333 Green space, bike trails, connectivity

334

- 335 Much of the surrounding natural environment has been preserved, it's not very commercial, it has character
- We just moved to the Barker neighborhood. We absolutely love it so far. We love the growing businesses in the neighborhood from Alchemy Coffee, Hank's Charcuterie, and the improved Dillon's. I appreciate the active neighborhood association and the community interest in improving the neighborhood for all. This is definitely an up and coming neighborhood and we're excited to watch (and) the community grow in more positive ways.
- 337 Being in the country

- 339 Porches, walkability, mix of ages, grocery store nearby, farmers market, friendly neighbors
- We recently moved to the Barker neighborhood. I was not anticipating the benefit of being able to walk to many conveniences such as the grocery store and some local shops (Cottins, etc.). Incredible benefit and we should be encouraging this more across our community vs. sprawl. Also like the mix of architecture in the neighborhood, though have to take the various levels of upkeep with a grain of salt.
- 341 fds
- Walkability, accessibility to downtown and river trails. Historic homes and character, mature trees, good people.
- 343 Walkability, accessibility to downtown and river trails. Historic homes and character, mature trees, good people.
- 344 proximity to Downtown; able to walk to many amenities and activities in town.
- I most appreciates its proximity to downtown and the university and that it is easy to walk and bike, which encourages not only a small carbon footprint but also neighborliness and connection. Also, I value its alleys, which provide places for slower transportation and neighborly connection. Also, I like the absence of unnecessarily harsh rules from Home Owners Associations that prohibit things like clothes lines. I love the diversity of housing types as well, which allows for a diversity in ages and income levels.
- 346 Connectivity to neighbors, neighborhood relationships
- Friendly neighbors, food growing, small and modest homes, walkable and bikeable, parks, schools, small businesses.
- 348 There is a grocery store and other small businesses nearby, and new shops opening. The



neighborhood is walkable. We have a mix of rental and owner-occupied with more of the latter. People are invested in the community. People look out for each other. We have lots of old trees. We have a diverse neighborhood and a multigenerational neighborhood. We have a neighborhood school that is being cared for and remodeled.

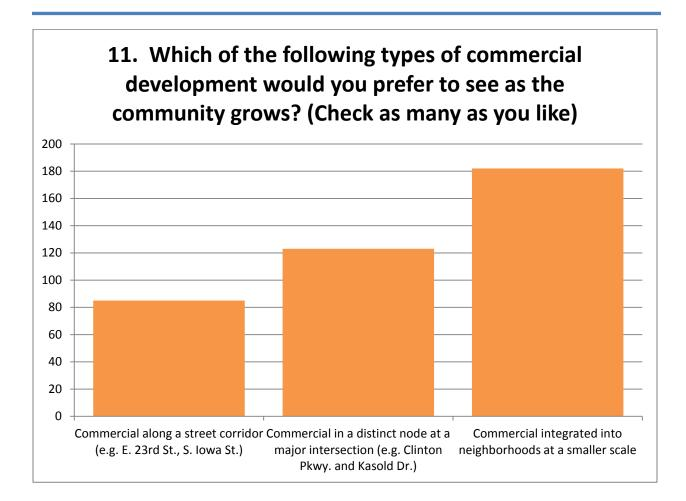
349

- 350 Access to downtown and neighborhood parks.
- Barker Neighborhood retains the charm of the early decades of the 20th century: front porches that foster conversations with neighbors walking by, lawns and gardens, individual houses, all different, different style, a great place for walking, Cottin's hardware store as a pillar of our neighborhood (the piano at the front door, the market on Thursdays), the gravel driveways and chain link fences (cf. Alferd Packer Memorial String Band's song "East Lawrence"), the responsive emails of Barker Neighborhood. Our children walked to Grammar, Junior High, and High School from our home, older neighbors died, and young families with children bring laughter and joy to our diverse community. We have lived in the same house on Massachusetts Street for 45 years and plan to stay in our home as long as we possibly can. We are very pleased with the new Dillon's and recent small commercial developments around 19th and Massachusetts. We're pleased to see certain houses upgraded and look forward to new neighbors who will help us all to grow as a neighborhood.
- 352 Access to green spaces, walkability.
- 353 Access to bike path on K-10; access to commercial options at 6th & Wakarusa and downtown
- 354 I live in country. What is best is that our neighbors are more connected to each other than any city I have lived in.
- 355 Great mixture of people. I know TONS of my neighbors.
- 356 It has good schools, it's close to shopping and my daily errands, it's also close to the highway and close to Clinton Lake / Park and it's trails.
- 357 Quiet. No loud apartment complexes.
- 358 Neighborhood association, lots of trees, quite street where people often like to walk down.
- 359 Walkable, sidewalks, mature trees, houses of don't look like cookie cutters
- 360 can take walks in safety
- 361 Walkable, unique homes, I actually see my neighbors, close to commercial district
- Walkability proximity to trails, parks, and some retail amenities, diversity of residents, incomes, and housing choices, neighbor interaction.
- 363 My current neighborhood is close to the bike trail to Clinton Lake -that connectivity is good, but I'd like more connectivity to retail.
- 364 Friendly neighbors, food growing, small & modest homes, walkable & bikeable, parks, schools, small bueinesses
- 365 Connectivity of trails
- Recently, the rental residences seem to be fewer on my street. The apartment complexes across from my home is well-maintained and doesn't tolerate tenant misbehavior.
- 367 Open space!! I live on 13 acres

- 369 Historic homes proximity to KU
- 370 We live in the villas on the west side of town, Bob Billings & Bobwhite. We certainly dont have a mix of housing types. But we have a nice mix of ages among neighbors, very quiet, relaxed, friendly, easy access to green space. Sure would be nice to have a neighborhood restaurant, grocery, coffee shop, etc close by!
- 371 I believe in a range of housing options. I like suburban settings and single-family homes. It is a great place to raise my kids. Please don't restrict my choices to more dense and less suburban



- options.
- 372 I believe in a range of housing options. I like suburban settings and single family homes. It is a great place to raise my kids. Please don't restrict my choices to more dense and less suburban options.
- 373 Live & let live attitude, people who realize that everyone needs a roof over their heads regardless, no pressure to paint, primp, conform so as to be boring, loving sharing, friendly community.



12. Downtown is a mix of employment, residential and shopping/eating/entertainment uses. What would enhance Downtown and its relationship with the rest of Lawrence?

- E evening hours are a must shoppers are workers and we all work until 5. Open at noon and stay open until 8 pm.
- 2 More push poll questions. Why bother with these when you simply ignore the districts and zoning anyway?

5 fewer bars

6 I believe Downtown is a jewel and needs to be maintained rather than changed.

7

- 8 affordable shopping
- 9 more accessibility for disabled. more affordable events and affordable parking.
- 10 I wouldn't change the current mix.

- 12 more of the same with more residential opportunities
- 13 Bicycle and walking path connectivity away from automobile and truck traffic (independent pathways)
- 14 Closing mass street and making it a pedestrian mall like Boulder

15

- 16 Tax equity
- 17 Fewer bars, a convenience/drug store such as Walgreens
- 18 More shops, less restaurants/bars. Getting awfully heavy on the eating/drinking establishments and less on the shopping experience.

19 20

21 Affordable housing close to downtown, and more opportunities for unique local retail that doesn't sell food, alcohol or high dollar clothing

22 23

We need more people living downtown, which will reinvigorate the shopping and retail scene. Downtown is too focused on restaurants and bars at the current time.

25

- 26 Keep a healthy mix. We have enough eating establishments and bars. More affordable shopping. Grocery store.
- 27 Keep businesses on Mass Street (lower rents or offer incentives to local business owners) and surrounding blocks more affordable shopping

28

29

- 30 Down play it as the center and disperse ammentities in clusters and convenience shopping near underserves neighboorhoods.
- 31 Nothing. Leave it alone. If the businesses are sustainable they will survive. Too much emphasis is placed on that area already.
- 32 More retail. It seems to be getting saturated with eating and drinking establishments and needs some re-balancing with unique local retail shops, NOT major retailers.
- 33 Better bike/ped connectivity and better access to historical information, markers/wayfinding

34 35

36

37 Fewer bars, less violence after KU games, still need more parking.

38

39 A pedestrian mall.

- 41 Better pedestrian access from East Lawrence, less parking on Mass, a downtown circulator free bus to get people around, more services such as a major drug store or grocery.
- 42 better availability of free parking; don't go downtown much because parking is a nightmare
- 43 As much as I like downtown, it would be nice for the commercial establishments there to stop whining and asking for handouts. It has been an amazingly resilient downtown. Obviously nobody knows why or they would bottle it and sell it.

44	
45	fewer drinking establishments; more start up businesses, not national franchises. Bring back Esquina!
46 47	No more high rise.
48	Maintain Downtown personality excellent at the present time
49	Stores that cater to someone besides college kids.
50	
51	
52	continue to have exciting venues downtown.
53	more parking, more days of farmers market, better bike routes to downtown
54	connectivity and expanded (and explained) parking
55	More art
56	a grocery store
57	TRADER joes, More independent shops (lower rent for mom and pop shops)
58	More general retail, a grocery store. Fewer bars without food, more restaurant/bars.
59	
60 61	A gracery store
62	A grocery store I think it's just perfect the way it is. It's a good mixture now. More exciting than Telegraph Stree
02	in Berkeley CA-Get some herb shops
63	Encourage more stores that are not restaurants to locate downtown. Get a Trader Joe's down
00	there.
64	Fewer bars
65	Keep a mix of retail and entertainment with attention to the needs of pedestrians and bike riders
66	
67	I love downtown, and located my business there. I'd love to see it grow and become denser, to
	become the 'center' of lawrence even more.
68	
69	easy access to downtown, better public transit and biking paths.
70	More retail shops
71	More apartment buildings
72	A grocery store and a drugstore downtown
73	
74 75	The December of the Welment of Cth
75 76	The Downtown is a special place. Keep it by limiting urban sprawl, e.g., the Walmart on 6th.
76 77	
77 78	
79	Absolutely.
80	Enhance its capacity to attract investment into vacant and under-utilized development by
	restricting the pace of growth of retail space away from downtown.
81	Less specialtiy stores, more stores that those who live in the neighborhood could walk to to buy dinner, pick up groceries, have small convenience store (mini-Target)
82	I love it just the way it is. The addition of parking garages was a great idea.
83	

- Honestly, get a guy to power wash the sidewalks or something. It looks pretty gross and smells like homeless people. I'll do it. Hire me.
- 88 Easier parking, fewer homeless people begging on the sidewalks, decorative sidewalks that are better maintained and easy for older people to walk
- 89 Residential will help this relationship.

91 More free events

87

90

97

99

101

103

108 109

112

- 92 Strict architectural standards and review for all new and remodeled buildings. Any new parking be in garages (no surface lots).
- 93 It's footprint needs to grow beyond Massachusetts St to include more surrounding streets. More peripheral parking. The parking garage near the library is a great additions. Making Mass. St. more pedistrian friendly would be nice too.
- 94 More open space/ as a park
- 95 Staying true to the heart of it and not over building around it.
- 96 Sensitivity to its diversity of uses, encouragement for local businesses, and a grocery store!
- 98 Easier flow to downtown, sometimes too traffic bottlenecked. Close Mass Street to make it a pedestrian area.
- 100 In the last 10 years, we've had two (third in the works) high-rises go in. One (7th and NH) is pretty much empty. Not sure about the other. Why keep building when spaces are already there?
- 102 More stable commercial establishments. There is too much turnover. Downtown has a sense of unfamiliarity due to new businesses that seem to flame out.
- 104 More trails and greenspace. An indoor permanent farmers market. Better bike lanes (specifically Tenn. and Kentucky----very dangerous but necesary to travel)
- 105 We gave up downtown to the under 25 age group too long ago to try and change it. Just leave it alone.
- a pedestrian mall or plaza-type space on Mass Street (closed to cars)
- 107 Less restaurants, more movie houses and the parking is now being addressed
- Downtown is no longer the downtown I grew up in. It is only an entertainment and bar district. It is not welcoming to the older folks in our city. They are afraid to go downtown. We need more police presence and more control over the drunks at night.
- 111 Make Massachusetts Street into a walking promenade rather than a street with parking.
- 113 Continued emphasis on beauty of downtown
- 114 A better blend of types of shopping/eating/entertainment uses; less emphasis on uncommon.
- 116 well....parking....damn it....but this is it until mass transit is better
- 117 I think it is fine the way it is.
- 118 It would be nice if it had more employment uses- not just service- but more tech jobs. I do love the entertainment uses though. We hang out there a lot.
- 119 More/better parking options. Many appointments & other business requirements take more than 2 hours. Not everyone that goes downtown goes there just to shop & eat.

120	
121	
122	There are minimal bike paths that connect Downtown with other parts of Lawrence. A route west would help a lot.
123	better parking, or restricted vehicular traffic. More pedestrian friendly.
124	
125	Better connectivity, better parking
126	
127	
128	keep it the way it is
129	Parking. Better access to shopping in evening
130	More events! Close off the main street, and have street festivals like Madison, WI and Memphis, TN.
131	Better shopping -even if that means more chains.
132	The parking situation could use some improvement. It is difficult to use the downtown businesses because of the lack of parking.
133	Less corporate businesses so that the shops/dining etc are unique, more communal spaces where folks can hang out, better transit system
134	You sure don't need a hotel but I guess that is going in downtown
135	
136	
137	Make it a car-free area, so people can walk, bike or take a bus but not drive in the downtown area. Bring in local, unique businesses.
138	Grocery Store
139	More shopping. Perhaps incentives to rent space downtown.
140	
141	
142	Less corporate stores and more locally owned stores.
143	More pull for adults other than entertainment.
144	More parking, restaurants
145	Another good men's clothing store. There are too many trees along Massachusetts St. and too few benches, most of which are dominated by panhandlers and buskers. Snow and ice removal from Massachusetts Street sidewalks is pathetic. Too many outdoor patios
146	
147	Become more of a daily shopping destination than a niche destination.
148	More unique, non-corporatized shops with lower, more affordable rent; less bars, fewer high-rise tower buildings that block sun; maintain historic structures
149	
150	
151	More local retail and less food service.
152	
153	I think Downtown Lawrence is great!
154	app of the stores in map format
155	
156	
157	Obviouusly, Downtown is awesome the way it is. Leave it alone! The market will determine what the commercial mix should be.
158	



- 159 Fewer drinking establishments with an Old Navy,LLbean,Social Service League(special rental rate),an exclusive LEGO store, Apple Store, Sony Store
- 160 Larger buildings to support major chains of retail.
- 161 A major chain tenant, like a Crate and Barrel or a Pottery Barn in place of the Antique Mall. A Trader Joes or Dean and Deluca would also be nice maybe where Borders was.
- 162 Community gardens
- 163 Grocery Store
- lower commercial rents to allow new downtown businesses to start more easily, replace the large, single level paved parking lots with more development. parking garages are more efficient.

165166 Unsure, down town is great.

- 167 Shut down Mass Street to traffic, have Vermont and New Hampshire as the main streets.

 Landscape the street, and have live art, live music, and places to rest or eat on Mass St (similar to downtown Boulder).
- 168 More parking
- 169 The bulk of the current employment is low paying restaurant and bar jobs. Retail is not geared towards the avg family that lives in Lawrence long-term. The bizare people and things you see downtown discourage me from taking clients to the downtown area
- 170 I think it's pretty darned good as it is. Perhaps less entertainment and more eating/shopping.
- 171 Less eating places.
- 172 Large plaza area or commons area to be used for variety of entertainment and recreation
- 174 Clean up the party mess that happens every evening. Make it truly a friendly place to be at all hours.
- 175 Include more bicycle paths.
- Public use areas such as parks, shade, and benches. Mini-parks (bench, shade, shelter, trash can, possibly drinking fountain) at some of the bus stops (throughout Lawrence would be a big plus!
- 177 more residential use, grocery and other community needs for employees
- 178 bring in larger more anchor merchants (ie a dillards like store to anchor with weavers)

179

173

- tougher enforcement of parking rules and pedestrians use of crosswalks, and drivers yeilding to those in crosswalks
- 181 maybe more expansion onto New Hampshire and Vermont
- 182 more bike and other festiveals
- 183 Recent investment in new construction in downtown will reinforce its image as the epicenter of downtown. Downtown does nice job of promoting entertainment and cultural activities that bring residences downtown. Sometimes on weekends downtown is TOO busy.
- 184 More retail establishments where affordability is prevalent. Some owners require too high rental per sq. ft.

185

- 186 Easier parking
- 187 more parking to get to the downtown

- 189 More of the same. I love Downtown Lawrence.
- 190 DON'T allow big corporations, like hotel chains, to build in downtown. It needs to keep its mix of small local businesses.
- 191 Permanent artwork, and more artwork around the area.
- 192 Traffic on that street is bad. Making it a walking mall, i.e. 16th Street Mall in Denver, would make



- it able to have more people down town and more pedestrian friendly.
- 193 more shops for local artist and unique restaurants
- 194 that is the mix that is needed
- 195 More nearby housing and a small general grocery store
- 196 More local, less chains. More museum/gallery.

- 198 Increase density and expand this character a bit further than just Mass street.
- 199 keeping the mix, not letting food or bars dominate
- 200 REAL comprehensive bike paths providing access
- 201 Walking and biking trails connecting from other parts of town. This would ease the parking problems, too.
- 202 BETTER PARKING. The 900 block of New Hampshire will be greatly aided by current and planned developments there. To be an effective draw for retail, the parking needs to be easy during peak times.
- 203 It is already wonderful.
- 204 better/safer sidewalks/bike paths in adjoining areas. Street lights
- 205 less street people
- 206 At the moment I have no clear suggestions. I ned to listento
- 207 better parking. Lots of parking is closed during events

208

- 209 Any increase in employment opportunities in the downtown area would be nice to see.
- The downtown area became much more vibrant once the restaurant/nightlife sector become more prominent. In regard to residential I am concerned that we are headed toward a gentrification of development around the downtown area.
- 211 New investors and/or property managers who care about diversity, the environment, and sustainability.
- A grocery and a drug store would be a good start. There's nothing like that down there anymore, just restaurants and bars.
- 213 More housing and a convention center

214

- 215 more places to park bikes. close mass street off for pedestrian / walk ability. more events downtown.
- 216 Expanded public transport. A greater variety of kinds of businesses.
- 217 Increase density modestly without disrupting the adjacent neighborhoods.

218219

- 220 Make it pedestrian only, deep-six free parking for everyone who is not there to work, free parking for employees of business Downtown and the city, KEEP THE BUS HUB DOWNTOWN, a grocery store on the east side would be great, too
- 221 Brighter night lighting, pedestrian signals at busy, confusing intersections (for example 11th and N.H., more bike police patrol

222223

- 224 love downtown as it is
- 225 Frequent and more convenient bus service to downtown from the rest of Lawrence!
- 226 The planning of downtown has been really satisfactory for me as of late

227

228 fewer bas that are not part of a restaurant. no more high-rise buildigns. Close bars at 1am not

- 2am to reduce drink induced crime events
- better access and parking downtown is unique quit trying to chage it! I like it the way it is don't fix what isn't broken The library and parking garage is a huge upgrade to downtown
- 230 More retail and fewer bars & restaurants
- 231 Providing stores and restaurants that would attract and serve the established citizens of Lawrence in addition to the student population.
- 232 Additional hotel/conference space
- 233 Maintain the way of currently is going. The new parking grages are going to be a big help as more and more people want to take part in the downtown and what it has to offer.
- 234 Free parking! At least free parking for employees. It is ridiculous to expect employees to work downtown generally for minimum wage or less and then pay for parking. The parking downtown leaves a lot of people annoyed.

- 236 I love downtown Lawrence and would change very little. I think the parking garage has helped.
- 237 more neighborhood shopping

238

- 239 I discussed that earlier.
- 240 Continued support for institutions like the library and art center.
- 241 pedestrian walkways & behcnes instead of Mass. st going our way thru
- 242 closing off parts of mass to be pedestrian only
- 243 More residential, more restaurants, a small grocery.
- When I think of downtown, I think of shopping and eating. I don't think of it as a big source of employment beyond service/retails jobs. Perhaps attracting new businesses would be beneficial.
- 245 Expanding commercial growth on streets adjacent to New Hampshire and Vermont.
- Less parking for cars. bus hub downtown. less street dining.more bike parking/less angled parking. try back-in angled parking. downtown grocery. affordable housing downtown
- 247 Promote as a safe walking area
- 248 Love it as it is!
- 249 Continue to provde a balanced mix of uses. I believe protecting the historical character of downtown while expanding by infill development will enhance its relationship w/ the rest of the community.
- 250 Expand, increaes diversity of businesses, high quality residential lofts (Owned/condos)
- Expand to the north. Great opportunity to use the river as a central location and spread to the north. I also think expansion along 9th to the east would be preferable
- 252 More residential, fewer college focused bars
- 253 More jobs downtown, more residential downtown
- 254 More residential such as "lofts" below grade parking
- I don't think downtown needs to change or move away from the modelits currently following, but I do think other areas of Lawrence should follow that model. "Mini" Mass Streets throughout the city.
- 256 A few block just for foot traffic, cafes
- 257 Better connectivity to other areas of Lawrence via pedestrian or bicycle access

- 259 Fewer bars, more local businesses
- More affordable downtown living spaces, more varied retail. Downtown does great with the variety of restaurants, but the retail kind of all seems the same.
- 261 Pocket parks w/ natural habitat, desirable trees to replace bradford pears
- 262 Ease in connectivity via transit bicyclest pedestrians



- 263 You are kidding, right? Lawrence has protected the downtown experience as an ongoing priority.
- 264 More residential living that is affordable and a good downtown grocery store
- 265 not sure
- 266 Fewer chain stores. Balance between retail, restaurant, and bars

268 Parking, free

269

- No comment because I love downtown. DO NOT tear down the nice two story row buildings on Massachusetts.
- 271 Less cars. I would like to see designated parking for automobiles on the edges of the downtown, with several, central, designated streets offering free, hop on/hop off, trolleys for those who are mobility impaired.
- 272 All of our family members from out of state cannot believe what a prosperous downtown. My only concern is the number of eating establishments thre are noe the business to sustain all the high rise apartments.
- 273 Fewer bars
- 274 No cars and increase parking around the perimeter

275

- 276 Lawrence has a pretty downtown.
- 277 Transit service on 15-minute leadways among activity centers!

- 279 Parking integration. Better security
- 280 Greater access to public transportation to downtown
- 281 If downtown were less noisy and less pricy
- 282 increased retail and somewhat less restaurants and bars
- 283 More retail establishments open at night, a downtown grocery store, a riverwalk area similar to that in San Antonio
- 284 Quit building so much high rise stuff
- 285 1: A conference center 2: supermarket
- a mixed use development district with preformance policies & standards that allow substantially more height density and intensity. an improvemtne to all sewer water and infrastrucure would also help. establish impact density policies that allow any develo
- 287 Make it strictly pedestrian like Pearl Street. More ppl. walking, more patrons, more street performers, less danger, food trucks could come in, Final Fridays and the Mass St Mosey could be eaiser, more frequent, more ppl if they have the whole street.
- Fewer bars/more restaurants; retain green space and open space downtown! Keep enough free parking downtown that it can compete w/ South Iowa for shopping
- 289 STOP the highrise development
- 290 More shopping at night. Working families can only eat downtown. Better parking
- 291 Safer pedestrian and bike access; fewer bars and chain stores; appropriate architecture and preservation of historic buildings. Appropriate SCALE.
- 292 Better bus access, to Kansas City. Also, senior housing
- 293 fewer bars
- 294 Downtown used to be the major retail center here and now its not. The city should recognize that and build downtown for more "boutique" restaurant, retail, and bar atmosphere let the retail development build elsewhere closer to residences
- 295 Downtown is such a critical element of the Lawrence Community. It is vibrant with a mix of all populations families, college kids, seniors, etc., it is critical to protect the local small business



- that deive this. Mass St. and other local amenities mus
- 296 More green space, parks; bicycle friendly access
- 297 Make affordable housing, actual nuts and bolts retail
- 298 More outdoor activities blocking off Mass Street for outdoor activities more - outdoor eating areas
- 299 No more tall buildings, be careful of residential and commercial gentrification downtown and surrounding neighborhoods. No more private parking. better value of historic structures. better transition between downtown and east Lawrence
- 300 Keeping the outdoor swimming pool open until at least Labor Day!! Please turn the temporary library into either a grocery store or a health club.
- 301 A walking mall on Mass St like Pearl St in Boulder. Parking on New Hampshire St & Vermont. More restaurants & bars downtown. Ford trucks too.
- 302 Multi modal connectivity from suburbs to core
- More retail businesses a grocery store
- 304 More parking, Mass closed as pedestrian walkway
- 305 More living space & grocery

- 307 Less high-rise unattractive corporate buildnigs that do not blend/compatibility with over unique historic buildings - anything that takes away from Lawrence's heart & soul.
- 308 easier way of getting downtown - transportation
- 309 Keep as muc free parking as possible. Be sure there are affordable places to rent to live there.
- 310 A grocery store, parks more accessable, improved sense of space. Better bike infrastructure to (so I can bike not drive)
- 311 Places for seniors to shop.
- 312 More parking (which is nearly impossible) and perhaps more public transit opportunities (from west/north Lawrence)
- 313 Fewer high rises
- 314 more retail and cutting the property taxes. It's turning into Aggieville in some spots this should stop.

315

- 316 Bike paths and more pedestrian access to downtown. I love the shopping and entertainment downtown, but more hours in the retail would be great.
- 317 Pedestrian/bike connected to downtown; bus converge/transit center downtown; encourage multiple neighborhood center markets that are walkable and have high architectural standards (ie, don't look like your typical strip mall)
- 318 To not spread out the town. Density! Shouldn't have commercial vacancies.
- 319 The downtown is very vital and atracts visitors as well as locals. I think less bars are needed.
- 320 Public transportation - seems like the focus is moving away from downtown to serving campus and other areas - not to bring folks downtown. Also parking - when there is an event - it would be good if buses could transport on 10-15 min schedule from remote
- 321 Pedestrian only Massachusets Street. Affordable real estate for grassroots, arts and community focused non-profit enterprises. No more gigantic hotels! Incentize walking & biking instead of promoting car culture with parking garages.
- 322 Increasing places to sit & enjoy; contine the mixed use plan

323

324 low income services; higher wages; freebies and discounts; no sales tax shopping days per year

325



- 327 Keep it safe after dark. Continue to add parking.
- 328 better police presence by walking and bike patrol
- 329 Public spaces.
- 330 Am not sure... friends who live west of Kasold often don't come to downtown. They get what they need near where they live. Downtown is where the city still has its "groove". Keeping businesses that supports that image to bring people in.
- 331 More restaurants encouraged, free parking for two hours & then car must be moved, less boutique type stores

333 I love downtown. I work, shop, and play downtown. However, I would like to see downtown be viewed as one of many community assets. Downtown should work with other community assets to elevate our entire community.

334

- 335 I like it as is.
- 336 I think the growth in housing in the area will help businesses thrive. The increased parking and new library are also wonderful additions. I think traffic on Mass St. should be slowed a bit which would help give it a more community feel.
- 337 Maintaining the historic element of West Lawrence and reducing student house rentals
- Needs to continue to be the center of arts and community events while including the unique neighborhoods to be a unique part of bigger central event.
- 339 Limit on # of bars- the more bars, the more noise and crime- and downtown becomes less attractive to live in or be in at night. Downtown crime spills over to other parts of town too- gas station robberies, etc.
- Parking improvements have helped. Continue to ensure proper mix and commercial locations that support residential (food, etc.).

341342

- 343 Fewer bars, a real grocery store like a Merc satellite
- addition of shopping that people need on a daily basis grocery store/supermarket, pharmacy/drug store
- 345 More stores that offer real goods, such as drugstore, for instance. Fewer restaurants.
- I would try to recruit more businesses (employment) to downtown to give the businesses located a base of people to shop/eat during the day as well as at night.

347

Downtown grocery added. A mix is good. Maintain that. Support for current businesses and incentives to keep rents reasonable. Grants to remodel historic buildings.

349

350 LPD foot and bike patrols being present to discourage rowdy behavior/underage drinking and to make sure families and individuals feel safe.

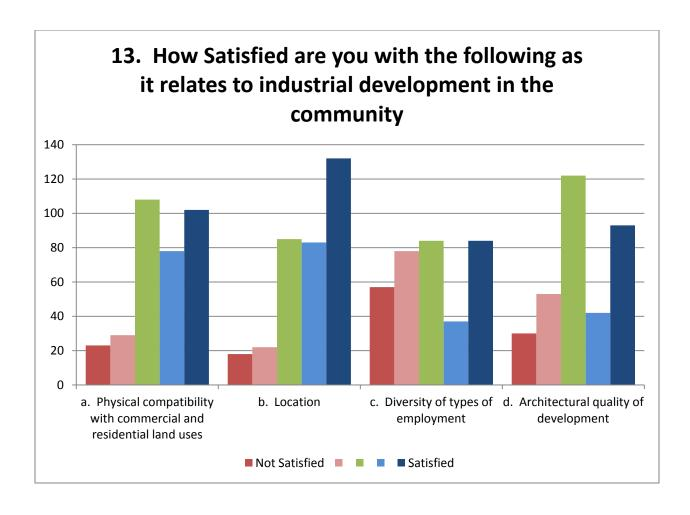
- 352 Fewer bars, more locally owned clothing, furniture, hardware stories.
- 353 A grocery store (could shop there when downtown). More personal services.
- 354 Transportation and the encouragement of that type of development everywhere
- 355 More parking!
- 356 more of everything more retail, more restaurants, more art galleries and shops, more events / festivals, more employment, and also a grocery store, more places to live and more parking spaces
- 357 a grocery store



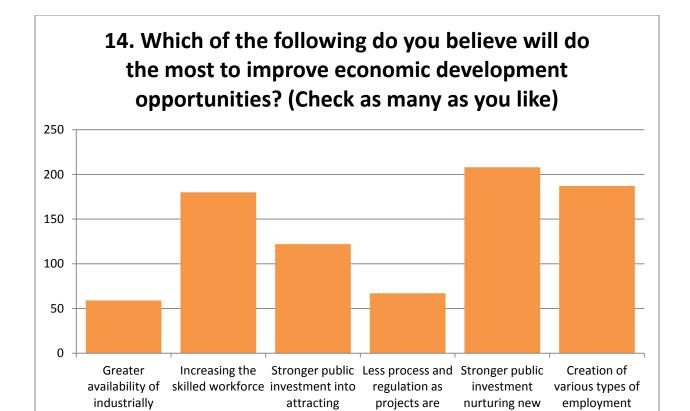
358 Postive Teenager venues.

- 359 Affordable condos in 5 block radius of downtown.
- 360 pharmacy and grocery stores
- That's tough everyone wants more parking but where would you put it. One totally radical idea would be to make the entire downtown a car-free zone (not sure where you would put the cars) but then use street space for food carts, kiosks, etc.
- Lower rent, additional service-oriented businesses, maintenance and restoration of historic character, increased night-time safety, building height limits
- 363 Better parking options like the new garage
- Safe & convenient bicycle boulevards to downtown, curtail or ban autos on some streets to create public plazas, jitney, pedal taxis, integrate the riverfront into downtown.
- 365 Trails pedestrian bicycle connectivity to rest of Lawrence
- 366 It should have more "real" stores such as a grocery, men's apparel, and an auto fuel station. Easy public transit access to downtown.
- 367 Close off the street like Boulder Colorado. Make it a walking mall atmosphere
- 369 More retail mass transit between Mass St. & residential. Develop more river-oriented attractions tilize the river to its fullest. More pedestrian access to river.
- 370 Downtown is a gem. We've always been hesitant to create other employment/residential/shopping/eatting/entertainment areas elsewhere for fear it would "take away" from downtown. With growth there will be more need for those pockets of vibrant mixed use are
- 371 I think we need to continue to promote large-scale residential development in the downtown area. This will lead to a more robust retail environment and more employers looking to locate operations downtown. Downtown simply needs more residents.
- 372 I think we need to continue to promore large-scale residential development in the downtown area. This will lead to a more robust retail environment and more employers looking to locate operations downtown. Downtown simply needs more residents.
- An affordable grocery store, more housing for elderly- the Riverfront Mall could be partially retrofitted for senior housing- accessible, elevator, escalator, parking- more affordable shops for "real" people & some free outdoor spaces for kids & families.









14. Other

1

3 4

14 15

17

zoned property

OMG, please read your own "options" and see that they are all tools to implement the very thing killing business interest in Lawrence. Start by unwinding your ill informed social engineering

developed

and existing

small businesses KU's bioscience

incubators (like

incubator)

employers

Lawrence is not an industrial hub so we should be concentrating on white collar job creation.

13 Maintaining top educational institutions and creating opportunities for gifted "creative class" individuals to develop their careers in Lawrence and Kansas.

If a commercial store has done their reasearch and says they can thrive in lawrence, don't tell them they are wrong

18 19 20	
21 22 23 24 25	Local Entrepeneurial grants
26 27 28 29	
30	Manage what comes but not with my tax money!!!!!!! Make an attempt to balance the types of commerce Stop protecting the existing status.
31 32	Critical is that existing small businesses get support. There is a lot of support for starting up a small business, but then it's just on its own with very few options to help it survive hard times and grow in good times.
33	Make Lawrence the coolest, most walkable, bike-freindly, prettiest, historical center in the midwest. Places popular for tourism are also popular for business.
34 35 36	
37 38 39 40 41	No absurd "architectural wuality" requirements for business willing to locate here and bring jobs.
42 43 44	job creation for those without degrees from college None of these are necessary or desirable. The realtor who has filled the office building on Wakrarusa (a few blocks south of Billings) ought to become the ecodevo guy. No subsidies needed. He has brought in nearly 100 good paying jobs.
45 46	enhance quality of life for retireespublic transit, handicapped-friendly housing design rules;
47	support local food movement; support local energy
48 49	Quit spending money on stupid things like turnabouts and building stuff that is just going to be a taxpayer suck (Rock Chalk Park)
50 51 52 53	
54 55 56	a known incentive plan
57	Dump brown back.



58 59	
60	Stop handing out tax breaks to the Fritzles, Comptons & other well connected local developers & chambercrats that have run the city of Lawrence since the 1960s
61	
62	Legalize Medicinal Marijuana - Be the leader in research
63	KU is the only employer in my field (Information Technology). The university does not compete with industry on salaries, so it does not do IT well, in any department I have encountered.
64	
65	
66	
67	I have a web-based business, and we chose our location based on quality-of-life and the city's attractiveness - not because of any tax or incentives available.
68	
69	
70	
71	
72	More quid pro quo in tax incentives, as in, we will give you a tax break if you locate a grocery store in eastern Lawrence
73	
74	
75	
76	
77	
78	
79	Improving the existing infrastructure.
80	Change in economic development leadership. Lawrence needs to be led by skilled professionals rather than staff of the Chamber of Commerce who lack training and expertise in the field.
81	
82	
83	
84	
85	
86	
87	Lower property taxes
88	
89	
90	
91	
92	
93	Investment in gigabit speed Internet would be a big boon for the community if done in the next couple of years. It is a short-term investment that will yield mid-term growth and long-term relavency.
94	
95	
96	
97	
98	

99	
100	
101	stop subsidizing the greed of a handful of already-rich developers (doug compton, fritzels, etc)
102	
103	
104	larger permantent local farmers market (indoor development possibly by river or something) to encourage small business start up
105	
106	
107	
108	
109	
110	
111	
112	
113	
114	
115	
116	recognize that if you want to be a retirement community you better have more levels of supported living that don't cost \$3000-\$5000 per month.
117	supported hving that don't cost \$5000 \$5000 per month.
118	
119	
120	
121	
122	A living wage
123	
124	
125	
126	
127	
128	
129	
	Public investment in public projects. Less public money for private projects.
131	Tublic investment in public projects. Less public money for private projects.
132	
133	
134	
135	
136	
137	
138	
	Maintaining good schools and adjustion is critical
139	Maintaining good schools and education is critical.
140	
141 142	
142	
143	



145	Less focus on tourism and more on substantive employments that pay living wages
146	increase of minimum wage
147 148	Capitalize on the already present strenghts of our local economy, not just piggyback on KU Partner with KU entrepreneurs more closely and hire its graduates as interns and involve/train
	less skilled labor force.
149	
150	
151	
152	
153	
154	
155	
156	
157	Economic Development opportunities have been presented to the City. The City drives them away with overly restritive REGULATIONS.
158	
159	More focus on the arts such as the Int'l Ballet Competition, the art industry = plenty of revenue, more cycling competition (where there are cyclists there is money)
160	An absolute must is city wide money for economic development. Sales tax, property tax, hotel tax, whatever. And a specific plan for where that money is going. (Unlike the school bond)
161	
162	
163	
164	support for regional food hub infrastructure.
165	
166	
167	Let's tell the world that Lawrence and Douglas County is open and welcome to new business. Let's sell what we all know is so good here!
168	Special incentives for locally owned and operated businesses
169	Lower the taxes on commercial and industrial properties. These businesses employ people that pay property and sales taxes. More new business equals more employees equals increased tax revenue.
170	
171	Transport to KC and Topeka via bus.
172	
173	
174	
175	Expanding Fiber Optic Data Speeds will improve economic development in Lawrence.
176	
177	
178	
179	
180	
181	
182	supporting our arts and makerrspaces
183	Stop overregulating/coding for business startups and we don't need to subsidize KU any longer for incubators.
10/	



185 186	
187	
188 189	
190	
191	Strong public investment into art and culture and entrepreneurs which will attract employers, skilled workforce, and help nurture new and existing SMALL business.
192	All type of business are important. Creating too narrow of a focus, say on biotech, limits the capability of a city to utilize opportunities as they arise.
193	
194	
195	
196	
197 198	
199	
200	
201	
202	We can't assume that the new Venture Park will be a catch-all for future businesses. It's not a
	great location in terms of "cool" factor for new corporate headquarters, for example. Need more
	options.
203	
204	
205	
206	Creation of LABOR incubators. The emphasis tends to be exclusively on "business" incubators and there needs to be both.
207	and there needs to be both.
208	
209	
210	
211	
212	Skilled jobs are scarce here. Many people with good skills have to freelance.
213	
214	
215	
216	
217218	
219	
220	
221	
222	
223	
224	neighborhood groceries are needed in Lawrence may not bring about large amounts of money but are needed
225	
226	



227	
228	Chamber of Commerce has not given Lawrence what we need as a city even though our tax dollars are paying them to do so
229	I think repurposing industrially zoned property and making smarter choices/investments. Instead of build it & then someone will come. Maybe offer great areas available for growth & expansion& East Lawrence
230	
231	
232	
233	Why are there so many delays for inspections in the city? I know of several places, that have waited months for inspections. This is not a good plan to continue if you want new business to open in Lawrence.
234	Support employees - support their rights and invest in their education and growth.
234235236	Support employees - support their rights and invest in their education and growth.
237	nurturing ALL existing businesses
238	Hulturing ALL existing businesses
239	
240	
241	
242	
243	
244	
245	
246	Create a livable community where people WANT TO LIVE
247	, see a
248	I like having most industry on the outskirts of town but am concerned about accessability in terms of employee transportation to these locations (do buses run there at what hours?)
249	
250	Support development in North Lawrence. Market activity on Clinton/Kaw
251	Yes but KU bioscience incubator not serving as incubators, serving as low cost office space
252	
253	
254	
255	
256	
257	
258	
259	Affordable commercial property for developing small businesses
260	
261	Persuade taxpayers to support infrastructure improvements. Create jobs to rebuild infrastructure
262	
263	
264	
265266	
267	
268	
∠∪0	



Raising wages for small scale ag workers
trade schools for our high school students & graduates. Green energy industries & associated product fabrication. Distribution centers for local food and associated food products
All are very important
None of these questions can be answered without having a vision. What economci csectors does
Lawrence want to develop? The strategy develops that vision. The business community should
be surveyed to determine what businesses will naturally grow here
Sell Lawrene to the world it has many advantages which need to be more widely marketed.
Relax the "round hole - round peg" policies. Move to preformance standards and policies
Poeple come to KU, they love Lawrence and they want to stay here. You need to leverage that highly-educated & skilled workforce. Also, grow the workforce needed for industrial jobs.
Limit the use of public incentives to ONLY appropriate industries (eco-friendly, living wage)
Connectivity, Bus Access
Don't respond negatively to large retailers wanting to come the city or county
less gentrification
Increase the pay scale so we have less people commuting out of town
fiber internet, recognition that most new jobs come from existing small business. stop giving tax
breaks to developers - equal playing field for all.
Maintain high regulation in eychange for rapid approval and/or public investment
Maintain high regulation in exchange for rapid approval and/or public investment
More variety and economic opportunities. We have enough service and entertainment
employment
Make Lawrence live up to its expectations/image of walkable/bikeable & vibrant so people such a

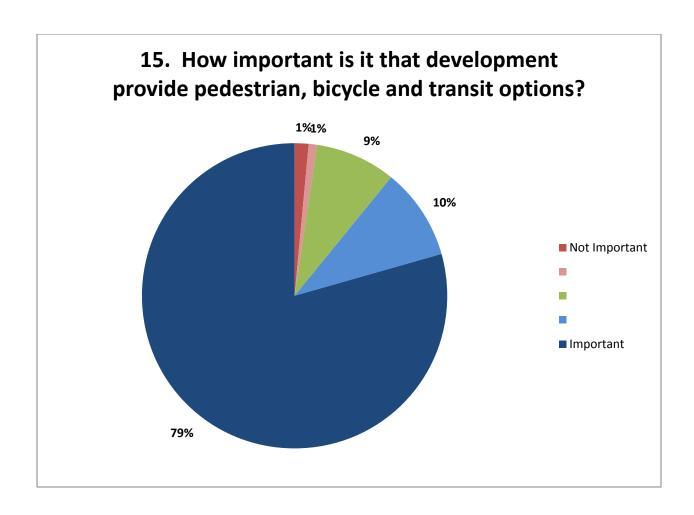


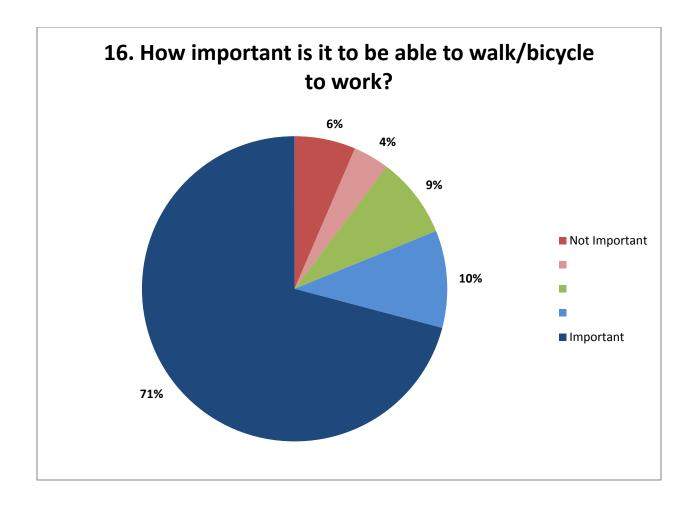
our friends (who moved to Oregon) aren't disappointed by what they find. Focus on employing college age students in career readiness opportunities/intern/externships More desirable city to live in. Citites like Boulder, Portland, etc, naturally attract business NO. We don't need to give tax breaks for businesses. invest in Dr Domeis New Cities and work with Senior Center on attracting new retirees Local economy. Streamlined processes that are relevant, make sense and are easy to navigate. Technology infrastructure. Must have high-speed availability. Public schools and overall education opportunities. I think the question is how do we make Lawrence such a compelling community that employers naturally gravitate here. Emphasize what we've got - arts and ag Creating Lawrence as a unique place to be. If Lawrence keeps looking & feeling more like Johnson County we will never attract good businesses. The businesses might as well go to JoCo where there is a larger pool of employees, more amenities in closer prox Housing and work for the middle class More consistent evenly applied regulation as opposed to "less regulation"; less burdensome and



more manageble would be desirable Invest in infrastructure and school system Also investment nurturing new and existing small businesses. Educate public - if they love Lawrence they need to buy local. And taxes are fine. Don't listen to old people bitching. utilize prime farmland for food growing economic development NOT for industrial economic development Bioresearch parks







17. If money were no object, what transportation improvement would you make in the next 20 years?

1 commuter connection to Johnson County

2 Wow. I want a Space Shuttle. See notes above.

3

5 light rail from Lawrence to Johnson County

6 Maintenance of the roads.

7 8

9 Licensing and training bike riders so the streets can be shared safely. Disabled and senior accessible options to enjoy the outdoors. Many sidewalks are so degraded a person using a walker, cane or wheelchair can not use them.

10

11 Small rail

- 12 multi-use path connectivity throughout the community
- 13 Highly developed bike and pedestrian pathways away from auto traffic. Recreational and storage canals between Wakarusa and Kaw rivers
- 14 Max like trolly system that was cheap/free and operated during hours people actually need it up to and including past 10pm

- 15
- 16 Expand bus routes along new routes. like Harvard road.
- 17 Better bus system and separate bicycling commutor paths
- 18 Light rail between KC and Topeka, with stops at major business parks.
- 19 expansion of current east-west routes

21 DEdicated and interconnected bike and walking paths with possibly some sort of hig speed train to connect to NE KS communities

22 23

24 Realistically, 90% of the population will never be able to walk or bike to work. Whether you like it or not, cars are here to say and our transportation funding needs to be focused on providing an effective network of streets.

25

- 26 More buses, taxis, more availability outside the city limits. Buses to Baldwin, Ottawa, Eudora, KC
- 27 More bus routes (at all hours) and better train routes leaving Lawrence (specifically Lawrence to KC)
- 28 Better access along major roads for biking and walking. More incentives to do so!
- 29 Improve traffic flow and synchronize traffic lights.
- 30 Clean up the mess we have. It takes me longer in Lawrence to go 5 miles than it did to go twenty in Northern VA or Los Angeles.
- 31 Not interested
- Light rail in the region that connects the cities and directly connects to local public transportation (buses, trolly cars, etc.).
- A fantastic system of off-street urban trails/linear parks, bike lanes, bike tracks, etc... to connect all parts of the city to primary destination centers, schools, etc...

34 35

36

37 Tear down the barriers to the flow of traffic: Traffic calming, undersize roundabouts, speed humps, speed bumps, physical obstructions, overuse of stop signs, stop letting kids play in the street. .

38

a comprehensive trail systems to allow bikers and walkers to get anywhere safely. And a better public transporation system.

40

- 41 More busses running more frequently, downtown circulator busses, new transit center, fewer cup de sacs and more grid street layouts so that we don't have to all pile on 23rd.
- 42 commuter rail between Lawrence and Johnson County/Topeka
- 43 Pedestrian, bicycle, public transit Money is an object. All of these will ultimately save money.

44

- small car lanes; bicycle lanes on major streets (23rd; 6th; lowa); bus lanes; parking for small cars; safer pedestrian crossing at major intersections
- 46 complete bike and pedestrian systems leading everywhere; free bus service within 2 blocks of each residence

- 48 Trolley connecting KU and Downtown
- 49 More taxi services, and services to go to KC airport. Maybe a rail to Johnson county.

50	
51	
52	complete K-10, complete 15th st interchange with SLT
53	trolly to Clinton Lake
54	connect the east let of the slt to I70
55	Buses and bike trails
56	much better bike routes, light rail to kansas city
57	Connect bike pathways. More amtrak service!!!!
58 59	Widen every sidewalk except in historical areas. Finish incomplete sidewalks, i.e. Princeton Blvd.
60	Use more concrete than asphalt when renovating existing roadways to add longetivity regardless of cost
61	
62	I would have system like BART (Bay Area Rapid Transit) -it would go all the way to Denver
63	Increase the bus system coverage. Make bike lanes everywhere, especially going west to east. There is no good way to bike from Wakarusa to Mass.
64	Bike lanes everywhere
65	Walkable sidewalks in every neighborhood and bike paths throughout our city. Too many of our neighborhoods are plagued with crumbling, uneven, deteriorating sidewalks. Many of our intersections are dangerous and put pedestrians at risk of injury.
66	
67	Dedicated bike lanes on Mass from 23rd to 11th. A light rail line from Topeka > Lawrence > Downtown KC.
68	
69	Better bicycle options, the city is fairly unfriendly to bicycles. Dedicated bike paths that would connect the city, widening roads to allow for protected bike lines on major roads.
70 71	Build better roads and make sure the roads can actually the population of the town
72	More routes for the T, more bike lanes, sidewalks that people can actually walk on in the eastern part of town
73 74	
75	I am not sure. But, as we age, I see more clearly the value of the bus system. But, as of now, I do not even know the frequency of its schedule.
76 77	More and safer bicycle lanes/routes
78	
79	Improve all existing sidewalks and add sidewalks to neighborhoods that lack them.
80	Complete streets (bike lanes, walkways, lanes for non-traditional vehicles, etc.)
81	Light rail to KC
82	a bike trail system that connects to most of the city, improved pedestrian sidewalk system, replace all the city's diesel buses with electric buses, make major thoroughfares (e.g. 23rd St, 6th St., Iowa) include 2 lanes in each direction plus turn lanes.
83	
84	
85	
86	
87	Money IS an object, but some in Lawrence think that it is NOT an object.



- 88 Interconnected pathways that are specific for alternative modes of transportation, such as golf carts, mopeds, bicycles that enable people to get around town without a car.
- 89 All residential areas would have good walks and the would be small service businesses within walking distance.

- 91 More bus routes with smaller buses for less used routes
- 92 Mass repair and replacement of road surfaces, curbs and sidewalks in older parts of Lawrence. City-wide fiber internet access (such as Google).
- 93 I would build a trolley that connected KU's west campus to the main campus to downtown. And then expand it to go to South Iowa and West 6th. That would give Lawrence a very distinct, romantic feeling.
- 94 Bike paths small nurse with more routes
- 95 A train system from Lawrence to Kansas City and even to Topeka.
- 96 A metro! More buses! A monorail! Something that makes getting from point A to point B less of a math problem. Or a car share program, something that encourages mobility in all community members.

97

- 98 Bike system where you could rent bikes at stations all over town, many more pedestrian connections, pedestrian overpasses at Lawrence's busiest intersections
- 99 Increased infrastructure for cycling and walking
- 100 More bike lanes, more buses and routes
- 101 24/7 public transportation-friendly entire city, not just a few streets with buses that stop running at 6
- 102 Improve/increase east-west traffic corridors, time stoplights to traffic flow.

103

104 I would like to see faster public transport like the ski-lift style box cars they use in some other cities

105

- 106 Dedicated bike lanes separated from moving vehicles by parked vehicles. Improved bus stops with shade trees and/or shelters and with benches.
- 107 More frequent buses, with good connections to other lines

108 109

- 110 Invest heavily in a mass transit system that is easy to use and goes all over Lawrence.
- 111 light rail and subway train system

112

- 113 Improved quality of roads streets and maintenance
- 114 advantages to using public transportation, options for using public transportation

115

- a bus system that ran everywhere people live and work
- 117 Have just one bus system for Lawrence and make it easier for seniors to use it.
- 118 I would love to see a rail system that moves between the KC area, Lawrence and Topeka. Like Chicago's CTA rail system. A smaller system within each city and a larger one in between.
- 119 Make the SLT 4 lanes all the way, with only entrance & exit ramps, no cross streets. Add another section to the SLT, taking it from K10 up to I70 in the east side of Lawrence. Also, require a "round-about driving test" in order to get your car registeredu

120

- 122 A bicycle friendly community with safe streets. Add connectivity and lower speed limits.
- 123 train or monorail to reduce the need for cars in the city and surrounding communities

125 More bus stops, more frequent schedule people without other transportation options can depend on

126

127

- 128 Comprehensive bicycle, pedestrian accessibility, ease of use
- 129 Light rail to kC and Topeka
- 130 More bike & pedestrian paths. A route that basically circled Lawrence would be heavily used. In my wildest dreams? Commuter trains to KC and Topeka.
- 131 I would love to see a light rail system like San Francisco has.
- 132 I would have the buses running 24 hours per day every 20 minutes and they would be available in all areas of town.
- 133 public transit that covers the entire county AND gets people to and from Topeka and Kansas City
- 134 Streets that you can drive on in Lawrence.

135

136 free bus

- 137 Bring back the downtown streetcar system to enable downtown to become car-free. Connect neighborhoods with streetcars.
- 138 Mass transit between Topeka and Lawrence and Lawrence and Kansas City
- 139 Sidewalks on both sides of the street. Improved public transportation.

140141

- 142 Light rail to other major cities and throughout town
- 143 Complete sidewalk network with innovative design that works for pedestrians.

144

- 145 Improve sidewalks in the older neighborhoods close to KU.
- 146 bicycle access increased greatly and light rail for city and out into county
- 147 Expand public transportation so people could live anywhere in Lawrence without a car.
- 148 More non-polluting busses
- 149 monorail
- 150 Connectivity a Roos the city
- 151 More bike paths
- 152 light rail, quick transit
- 153 More small buses that require less fuel to operate.

154

155 more bus routes

156

157 Walking/biking trails throughout the City. Although, it's disappointing that bicyclists frequently don't use them but will opt for the street.

- 159 several hundred miles of shared use paths. Lawrence is lagging behind.
- 160 Commuter train to downtown
- 161 Uber will make private car transportation the most efficient mode. We could provide vouchers to those who cannot afford it and stop running expensive underutilized buses in circles.
- 162 Grants to long-term residents to help purchase a low-emission car.
- 163 Sidewalk improvements and more biking/walking trails

a pedestrian and bike only bridge between the 8th Street levee access in NoLaw and East Lawrence

165

- I would increase the bus to stop at each stop at least every half hour and to run from at least 5am- 12 am 7 days a week. I would increase sidewalks to make pedestrian travel easier. I would invest in low emission vehicles upto and including electric and
- 167 The best, smoothest roads in Kansas.
- 168 Light rail connecting Lawrence to Topeka, Wichita and Kansas City
- 169 Get rid of the emp T. Put that money back into street maintenance.
- 170 More bike and pedestrian trails.
- 171 Bus

172

173

- 174 Rail connecting Lawrence to Kansas City
- 175 Above or below ground public trains.
- 176 Transition from large buses to a larger fleet of small buses covering greater ares. Sell day passes on the buses.

177

increased transit service -- it shouldn't take 60 minutes to get across town....

179

- 180 more buses running to shorten the wait at stops
- 181 lightrail type system along a few main roads
- 182 n/a
- 183 Your planning staff have completed ignored rail and aviation as viable transportation sectors. You have a great municipal airport that needs upgrades. Do you know that you have an airport?
- 184 Better transit system.

185

- 186 Commuter train system to KC and then around KC
- 187 Improvements to the major roadway

- Full implementation of Complete Streets in all regions of the city, encouraging bicycling, walking and public transportation, as well as automotive travel.
- 190 animal-friendlier roadways so fewer wild animals are hit
- 191 The ability to get through or around the city quickly with an overpass. It seems that the city is intentionally making it difficult to travel through the city causing frustrations. At least lights could easily be set to allow traffic through quickly.
- 192 Create a street corridor on the north side of town so that 23rd Street is not the only way to get from one side to the other without constant turns.
- more public transportation + increased hours and traffic lights timed better, great bikes paths and shared city bikes
- more buses, bicycle lanes and bicycle roads, more dead end streets for cars with pedestrian and bicycle through-paths
- 195 Solar roadways; more bicycle lanes; a funicular to move people easily up Mount Oread from lower areas
- 196 HSRail to KC, local trolley
- 197 Intramural bike/walk pathways, benefits for those who walk/bike, penalties for unnecessary large vehicles
- 198 A good street car system.



- 199 More biking trails county wide- i.e.: a bike path from Baldwin City to Lawrence.
- 200 Dedicated bike paths that provide adequate separation of bikes and motor vehicle traffic. The present "system" is a cruel joke, especially when the "bike path" simply disappears when most needed -- where the traffic gets heavy. See 9th at TN/KY.
- 201 Install sidewalks and repair the broken ones!!
- That's tough because KU creates a big road block in terms of east/west transportation. Corridors like 6th and 23rd need to hum along so that people can get east and west, so maybe adding lanes? 2-land roundabouts = many fender benders
- 203 Would be super to provide more east-west corridors to ease traffic on 23rd.
- return east lawrence roads to brick. improve alleys to be drivable.
- 205 more buss times and routs
- 206 Expanding public transportation into the evening and weekend hours.
- 207 mass transit into topeka and kansas city
- 208 Reparir roads with better quality material so it doesn't have to be torn up every single year.
- 209 More bike lanes, especially wider bike lanes to make it easier to get around town.
- 210 If money were no object I would seek ways to make the east/west transit more user friendly. The north/south transit continues to be smooth. I realize this is a minor thing, but please stop renaming small stretches of streets. It drives visitors nuts.
- Safer biking routes. More places to lock up and store bikes. As an example, it would be great if there was a covered space inside of parking garages where people could lock their bike.
- 212 Light rail from downtown to the sports village boondoggle, South Lawrence shopping area, Topeka and KC.
- 213 Imrove integration of multi-modal complete streets with sidewalks and bike trails

- 215 bike lanes everywhere. bus service for free.
- 216 Light rail and inter urban rail.
- 217 A more complete network of bus lines with smaller buses and frequent service. As it is I do not use the bus service.

218219

- Separated bike infrastructure as described previously in every neighborhood, on every arterial. Biodiesel or other alternative fuel buses. Light rail to KC and Johnson County. No more dead-end sidewalks! Sidewalks on both sides of every street.
- 221 more sidewalks where no exist, more bike paths to destinations where work and necessities such as groceries
- 222 Bike access, east-- west.

223

- 224 street cars or trams
- I would like bus service to be free and much more convenient. This would do away with many traffic problems, including parking.

- 228 Due to limited east/west and north/south corridors, buses need to have routes through neighborhoods
- Tear out roundabouts put in traffic controls that worl better (longer red lights at some intersections is a problem. Complete K-10!!
- 230 Greater bus coverage
- 231 More and safer bicycle lanes and sidewalks. Light rail between Topeka and Kansas City.



232 Unsure

233

234 Expand bus service. Make it free to Haskell students. Offer it on Sundays. Expand it in the summers. Equip the transit system enough so it can support the whole city instead of mainly catering to KU.

235

- 236 Public transit connecting cities
- 237 Streetcars

238

- 239 More bike paths, and maintain the buses.
- 240 Light rail from Topeka to Kansas City with a station in Lawrence.
- 241 a bridge over campus or a tunnel under campus
- 242 Tram system in Lawrence, also to neighboring towns and to KC
- 243 More bike/hike trails. Much better public transit, which means a lot more buses, running much more frequently. "Trolly" line running down Mass. Street, from 23rd at the south to I-70 at the north.
- 244 Better bus system!

245

- 246 Road diets on Kentucky/Tennessee/Connecticut to add bike lanes- development of 5th and 21st as bicycle blvds. Complete sidewalk gap fill, improved ADA ramps
- 247 Tram service on major thoroughfares and to KU
- 248 Bicycle lanes on all major roads in Lawrence buses running to more locations at more times of day
- 249 Ability to safely walk/bike anywhere in town
- 250 Public transportation throughout Douglas County
- 251 Light rail from Topeka to Lawrence to KC and MCI
- 252 1) system of bike lanes, 2) bust stop structures, 3) trolley between KU and Downtown
- 253 Passenger rail TOP-LAW-KC-OP-LEAV

254

255

- 256 More bike paths, direct routes, benefits for less car travel
- 257 Connectivity throughout the city via bicycle, transit, and pedestrian access and less focus on individual vehicles.

- 259 Light rail
- 260 Realistically- road paint I can see. It's really hard to see in the rain. Big dream- high speed rail with a stop in Lawrence.
- 261 Eliminate S. Lawrence trafficway to restore Haskell wetlands
- 262 Bicycle & pedestrian paths
- 263 More bike/walk trails, also bike/walk to interior of town, not just outskirts.
- 264 Bike lanes in every major street not like 9th parking lanes street side of bike lanes
- 265 Dedicated bike lanes
- 266 Expand bus lines and hours. Build bike lanes.
- 267 More buses to KC
- 268 Connect KC & Lawrence with people mover (train)
- 269 blacktop all township roads, get rid of roundabouts
- 270 Train system to Kansas City
- 271 regional passenger rail



- 272 remove the roundabouts
- 273 extend bus routes
- 274 Better bike/pedestrian paths less congested roads through Lawrence SLT

- 276 All roads in county paved
- 277 See page 8.
- 278 A bridge over the Kansas River from Noria Road to 9th Stree in North Lawrence connecting K-10 to 24-40 and the turnpike
- 279 Better integration of all the above, and flexibility for growth
- 280 fewer parking garages for greater incentive to us public transp.
- 281 City would take responsibility for sidewalks and improve them.
- 282 significantly expanded bus service
- 283 Sidewalks on every street bus system extended (more routes, extended hours)
- 284 Compressed natural gas powered bus, taxis, city trucks
- 285 Increase city wide bus service
- 286 Improve sewer, water, storm management, trails, parks, and transit especially south and west
- 287 Light rail, commuter trains
- 288 (Light rail to KC & Topeka) Widen streets to allow more bicycle traffic
- 289 improve streets
- 290 More trails, better busing options
- 291 Sidewalk infill or repair
- 292 Electric street car

293

- 294 Quit investing in roundabouts everyone stops at them
- 295 Light rail options throughout the city & to popular destinations
- 296 Fully integrated bicycle transportation infrastructure
- 297 connected bike pathsand trails; rails shared by NE KS communities
- 298 Trolley, bike lanes, monorail
- 299 light rail connecting neighboring cities, trolly down Mass Street, pedestrian bridges over river (yes, plural bridges)

300 301

- 302 More rail connections to industrial land, connect (via multi purpose paths) west and east, north and south
- 303 Bus transport 24/7
- 304 Bike paths along every major street
- 305 Light rail to Kansas City

306

- 307 casch 15
- 308 local tram/subway
- 309 light rail connecting Lawrence to Topeka/KC
- 310 Multi-use paths, narrower roads (for pedestrian saftey)
- 311 More buses
- 312 Bicycle safe streets
- 313 Expanding mass transit & more bicycle options
- 314 electric busses

315

316 Better sidewalks and pedestrian paths around town.

- 317 Connected park system w/trails for running, walking, commuting, biking, etc.
- 318 Overpasses/underpases. Not so much concentration on autos
- 319 Bike routes should be separate from auto traffic and should provide connecting bike/pedestrian paths

321 Increase motor vehicle taxes, create dedicted bicycle-ways throughout the city. HALT growth altogether.

322

- 323 less pollution from automobiles and buses. More sustainable energy sources
- 324 Smaller automobiles in the city limits; rental sites for bicycles and smaller cars.

325

- 326
- 327 More and better sidewalks
- 328 safer streets by including sidewalks where none exist
- 329 Frequent routes, geographically comprehensive public transit.
- 330 Get smaller buses; the big buses are ineffective. Too big for a small numbers of riders. Safer bike lanes; they tend to be too narrow. Time stoplights so they flow with each other. Keep using roundabouts to increase smooth traffic flow.
- 331 From all areas of town a bus route should be no more than 4 blocks

332

333 6th Street flyover!!! need a better connector from downtown to West Lawrence neighborhoods

334

335 Cicycles and pedestrian infrastructure

336

- 337 Subway/train to popular locations in the Kansas City/Johnson County
- 338 Improve bike lanes, pedestrian walkways and connections
- 339 Retrofit many streets to "complete streets" or build a much more extensive trail system.

340 341

342

- Complete streets bike-safe streets connected by a thorough network of trails around the city. More regular and extensive bus transit.
- increased bus service to at least 4x/hr per route, so that it is really a viable option for people to use on a regular basis
- 345 Revitalization of Amtrak and light rail or bus connection between Kansas City, Lawrence, and Topeka.
- 346 Street car

347

348 A safe network of biking and walking paths, sidewalks replaced, introduced, or improved not on the individual homeowner's "dime".

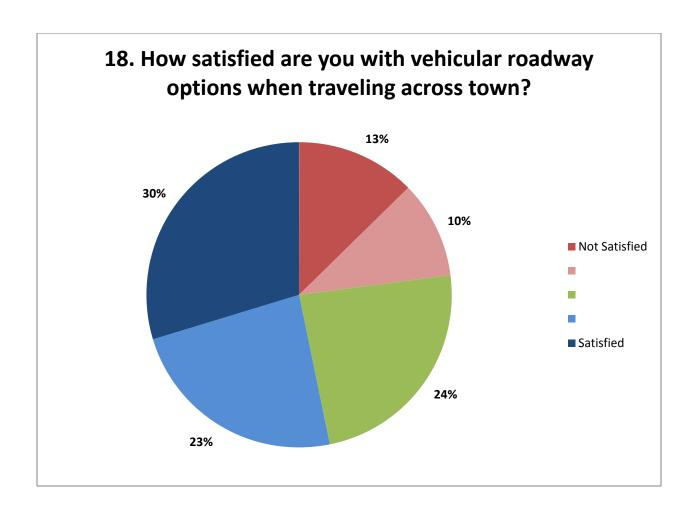
- 350 More sidewalks and bike lanes. "Jersey" style barriers to safeguard pedestrians along busy/fast routes.
- 351 Public transportation
- 352 More frequent buses. Also, a bus or train connection with Kansas City, especially for the elderly who cannot drive.
- 353 Connect bicycle paths, expand sidewalks to be bike paths on major streets
- 354 High speed rail between KC and Topeka with multiple secondary rides in and around Lawrence

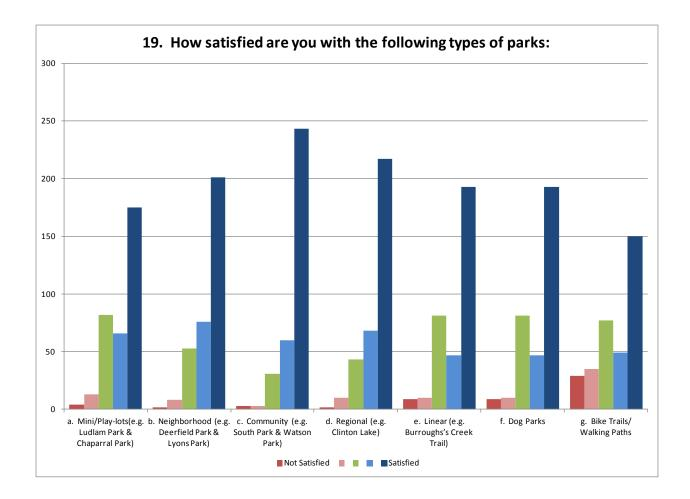
- I would expand public transportation--more routes, more frequent busses, and many more dedicated bike routes.
- bicycle lanes everywhere on all streets / a rail system all around Lawrence and the surround counties and also to K.C. and Topeka / a highway through the middle of town one going east and west and one going north and south / a highway around the edge
- 357 streetcars

- 359 More bus routes
- 360 bus routes that are more direct straight shoot down the major roads (19th etc)
- 361 Continue to improve trails, walkability. Public showers for people who bike places, continue the T
- 362 Development of shared-use paths seperated from roadways
- 363 Bike only streets/neighborhoods
- 364 Build a safe & convenient bicycle TRANSPORTATION system
- 365 Public transit to connect city
- 366 Better bus service
- 367 More bike paths/running trails/parks

- 369 Better mass transit in the city & reaching into the county.
- 370 Introduce a light rail transit system, connecting downtown with outlying residential & commercial industrial areas, and then connecting Lawrence with KC & Topeka.
- 371 it is already happening. Finish K-10 bypass through SLT.
- 372 It is already happening. Finish K10 bypass through SLT.
- 373 Monorail (as in the proposed Austin plan), bike bridge over the Kaw to N Lawrence, accessible to wheelchairs & strollers.







20. Which of the above types of parks would you like to see more of as the community grows?

- 1 Neighborhood parks
- 2 The kinds that do not serve as an excuse for more hand-wringing over your stretched resources in taking care of them

3 4

- 5 more mini play lots
- 6 Neighborhood parks
- 7 another wading pool on the west side of town with longer hours like the one at south park

8

- 9 Linear and walking paths.
- 10 Neighborhood parks
- 11 Bike trails/walking paths
- 12 multi-use paths
- 13 Linear parks associated with bike and pedestrian pathways
- 14 Would like to see more dog parks inside the city

- 16 small open spaces for neighborhoods. IT does not have to be developed or a huge park.
- 17 asphalt running or walking trails. Loose Park in KC just resurfaced their paths with an awesome

material - kind of lke a running track material 18 bike trails/walking paths and/or linear parks. 19 Neighborhood parks 20 21 bike/ walking trains 22 23 Biking trails that connect to everyday destinations such as schools, workplaces and shopping. 24 Very satisfied with our park system. 25 26 Even more neighborhood parks. More rural-area parks 27 More accessability to walking paths and more community parks 28 29 walking paths, dog parks in city limits 30 A balance as the community grows (if it does) 31 Finish what was already approved...on N lowa perhaps? 32 e,g, c 33 Linear Parks, Bike Trails, Walking Path by a wiiiiiiiide margin. 34 35 36 I like all the parks, regional parks are really great NONE! We have enough parks. Perhaps too may parks. Too much teaching kids that the only route to financial success is through athletic scholarships and pro sports. 38 more mini/play and community parks 39 bike trails/walking paths 40 41 42 Neighborhood Parks 43 It is a pity that you didn't explain to the City Commission before it undertook Schumm's Folly that recreational opportunities are needed throughout the community, not just at the NW corner of town. 44 45 smaller dog parks and more of them; linear parks for getting around town; bike trails and walking paths to edge out obesity. Most everyone can walk a little; easy and infinite health benefits. 46 linear, paths and trails. Vest pocket parks and resting places. 47 48 Neighborhood parks 49 Don't care 50 51 52 more linear and bike/hike trails (connected) 53 54 walking paths 55 Community based 56 Neighborhood 57 Bike and walking paths HOWEVER. They NEED. To connect!! 58 59 60 Bike/walk/dog



61	
62	swings
63	More neighborhood parks in new neighborhoods.
64	Bike trails, neighborhood parks
65	Small neighborhood parks.
66	
67	The linear and neighborhood parks are really, really great.
68	
69	
70	Neighborhood
71	Linear
72	Small green spaces
73	6. cen spaces
74	
75	I do not want the community to grow. Growth in population is the source of our (and the
, ,	world's) problems. More summer recreational playground programs are neede for our curent
	choldren.
76	bike trails/walking paths
77	and trains, warming patris
78	
79	Biking/Hiking trails that connect with each other to encircle and criss-cross the town.
80	It is important that the City continue its policy of providing neighborhood parks in close proximity
00	to all residential development.
81	Bike/walking trails
82	Bike trails/Walking Paths
83	Since drains, training ratios
84	
85	
86	
87	Bike trails and walking paths
88	Clinton Park and Rotary Arboretum connect with a walking/biking path. I love that!
89	neighborhood parks
90	neignbornood parks
91	Bike trails and walking paths
92	Linear Parks. Walking and bike trails.
93	Bike Trails
94	Neighborhood green spaces
95	all
96	Development of the Riverside dog park (or at least a semblance of maintenance) and improved
50	bike access on busy roads.
97	sinc decess on busy rouds.
98	Connecting trails that made it possible to move from one destination to another, as opposed to
50	trails that are destinations for people who want to recreate (although these are important too)
99	trails that are destinations for people who want to recreate (although these are important too)
100	Dog park within city limits. The one at Clinton Lake is great, but it's a jaunt to get there.
101	2 00 part million one at officer band to great, but it s'a juant to get there.
102	I think we have a great balance.
103	

104	tood garden parks orchards
105	all of the above
106	A fenced dog park closer to town for small dogs only. More mini/play-lots and other small neighborhood parks. Even a small space with a couple of picnic tables.
107	Diversity within larger parks, with theater in the summer, music, etc.
108	Diversity Within larger parks, with theater in the sammer, maste, etc.
109	
110	Family Parks
111	regional parks
112	regional parks
113	Satisfied
114	small parks in neighborhoods
115	Sinali parks in neignbornoods
116	need accessible parks for persons with disabilities of all ages
117	Dog parks and walking paths.
118	More bike trails and walking paths! I really like that I can get from east Lawrence to 23rd without huge amounts of danger, like I would if I had to take the streets.
119	Neighborhood & linear
120	
121	
122	There needs to be more connectivity between the existing parks for walking and biking.
123	neighborhood and community parks
124	
125	Walking paths
126	
127	
128	bike trails/walking pathes, rec center on west side of twon
129	
130	All. I'm partial to bike paths.
131	Nature trails around neighborhoods.
132	I would like to see more parks like Clinton Lake.
133	
134	Both dog parks and Neighborhood parks
135	
136	
137	Dog parks, walking paths.
138	
139	More open space.
140	
141	
142	Open, multi-use space with bike and walking trails
143	Neighborhood parks. More options for toddlers.
144	0 11 11 pr
145	Those that serve as green space in dense neighborhoods and commercial areas.
146	linear neighborhood, community
147	More soccer field
148	neighborhood parks
1/0	

150 151	Require developers to provide park space as part of the planning process
152 153 154 155 156	Linear trails/walking paths that follow along creeks and streams like Johnson County does.
157	Bike trails / walking paths
158	Neighborhood and community
159	g. Bike Trails/ Walking Paths
160	Hiking
161	Walking Paths and Bike Trails should continue to be included in future development. A balance of all of the above.
162	Bike & walking trails
163	More of all parks, they should be made a priority. Even just areas of green space. More parks with picnic areas that can be rented and include amenities, similar to lyon's park
164 165	linear / paths should be both recreational and support commuters.
166	neighborhood, mini, walking
167	Neighborhood
168	options c and d
169	Current park situation/growth pattern is fine
170	Bike trails and walking paths
171	
172	Connectivity of trails and bikeways throughout the community
173	
174	
175	South Park
176	Play areas, especially water play. Another pool (north lawrence could really use one!) and some spray play areas would be terrific additions to Lawrence. We need to spread these out, though, not concentrate them all downtown.
177	
178	bike trails / walking paths
179	
180	linear
181	linear
182	bike and nature parks
183	Neighborhood parks
184	
185	
186	Family fun centers (golf range, baseball hitting, putt putt, go carts)
187	Neighborhood Parks
188	
189	Linear and bike/walking trails/paths
190	
191	Enhancement of all parks and specifically a sculpture park or parks in either existing areas or new areas.
192	Like to continue to see all types as they all are great attributes of the city.



193 194 bike trails / walking paths, and connecting them much better 195 Community; dog parks; bike trails 196 More water activities in parks. 197 bike/walk paths and parks 198 I think Lawrence does a good job with the parks system. I would like to see denser, more thoughtful development near the existing park infrastructures. 199 Trails & Bike/Walking paths 200 201 More walking paths, and small fenced dog parks in town 202 More of the same as we expand The only dog park is at Clinton Lake!!! No one goes to North dog park, too isolated and scary! We need at least 3 neighborhood dog parks. I will help pay for fences!! 204 connection of walking trails between neighborhoods 205 neighborhood parks and green space 206 More green space 207 walking paths 208 209 Linear. I love Burrough's Creek Trail. I use it mainly for exercise, but it's also a useful pathway that connects my neighborhood to downtown, and makes it easy to get there by bike. 210 Ideally it would be cool to have vibrant neighborhood parks. I realize it is difficult to place these in existing areas. 211 Community and neighborhood parks. 212 c, e, g 213 214 215 parks are always an asset. more is not a bad thing. more bike paths. 216 E and G 217 Neighborhood mini-parks and walking paths. 218 219 220 More neighborhood parks. 221 Dog parks with fencing, poop bags, trash cans, lights for night, more lit bike trails and walking 222 Please, please, could we have several in town dog parks. These enhance friendliness, as well as benefits our pets. 223 224 neighborhood 225 We have incredible park service! the Park and Recreation department is outstanding. 226 Walking paths/hiking trails 227 Bike Trails/Walking paths 228 dog parks 229 Bike trails/walking paths - made on dirt - not concrete 230 Neighborhood open space

233

231 Bike paths and

232 More trails for biking, walking, etc.

234 neighborhood parks and bike trails/walking paths

235 236 More bike traisl/walking paths 237 bike trails/walking paths 238 239 Dog parks and neighborhood parks. 240 Connect trails they way they are in Overland Park, so you can walk or bike without having to stop for traffic. 241 walking paths 242 B, C and G 243 Bike and walking paths. 244 walking paths 245 Regional/Community 246 bike trails/walking paths/linear parks with transportation connections Parks featuring unique activities (such as Centennial Park offers) 248 More dog parks and walking paths/bike trails 249 Bike trails/walking paths 250 Bike trails - for running/jogging 251 I think our parks are a strength of our community 252 West seems to be under-parked more than anything 253 Linear, community 254 neighborhood green areas 255 Community & dog parks 256 Through/linear bike paths 257 Linear, trails, large community 258 Multi use parks band concerts etc 259 Linear 260 261 More like Martin Park and Prairie Park - native habitat w/ trails 262 Bike trails/wakling paths and linear 263 Αll 264 communal gardens 265 266 Bike trails and walking paths 267 Dog parks and walking trails 268 Walking paths, bike trails 269 walking trails 270 Linear 271 linnear 272 273 Bike trails & walking paths 274 Clinton Park area developed 275 276

277 N/A 278

river parks and pocket parks

279 neighborhood

280

281 linear, bike trails/walking paths, neighborhood parks



282 expand safe bike/walking paths 283 Pocket parks 284 Linear 285 286 bike trails and walking paths 287 Bike trails 288 More linear and trails/paths 289 comunity & bike trails/walking 290 bike trails, neighborhood parks 291 Open space like Baker wetlands - low maintenance wild lands 292 Childrens play area, splash parks 293 South and Watkins 294 neighborhood and regional 295 bike trails/walking path - particularly when they serve to connect destinations 296 All of above. These are indicators of community health. 297 See comments walking trails are better than disappearing bike paths 298 More bike trails 299 dog park on far east side of town 300 301 More bike stuff 302 Bike trails, walking paths 303 Mini/play lots - neighborhood community 304 Biking/walking 305 All 306 307 Watson 308 bike trails/walking paths 309 more trails & paths connecting housing areas 310 The dog park is very busy - maybe one more central (I guess this could be an issue through) Would like to see interconnected multi-use paths 311 312 Dog parks, neighborhood 313 More linear and bike/walking trails 314 community and neighborhood parks 315 316 Bike trails and walking paths 317 Linear 318 319 Haskell/Baker wetlands and other green space that is undeveloped except walking/biking paths 320 needs to fit the need - may be mini - play-lots and/or neighborhood 321 Community orchards, farm parks that grow food. Biking and walking paths, nature corridors and reserves 322 more walking trails 323 bike trails and walking paths 324 Events for people to talk...what can I do in the park...I need activity. 325 326 327 Walking paths



- 328 fenced dog parks for small and large dogs separated with clean up supplies
- 329 Linear, so that one could commute off roadways via bicycle.
- 330 More "pocket parks" where people can gather to increase sense of connection in neighborhoods.

333 Pcket parks in neighborhoods

334

- 335 Bike trails/walking paths
- 336 More small dog parks. I only know of the one out at Clinton Lake and I don't like having to travel so far.
- 337 More neighborhood activities: basketball, frizbee golf, miniture golf
- 338 Bike trails/walking paths
- 339 Bike trails/paths, more mini parks
- 340 I think the neighborhood parks should continue. the small play areas seem to be afterthoughts.

341

342

- 343 More natural, outdoor rec use parks as in bike trails, river trail system. Not so much the mowed, manicured lawn parks.
- 344 neighborhood parks
- Preserved riparian areas and more natural type easements. Places kids would want to get lost in, maybe even build a treehouse.
- 346 Bike trails and walking paths

347

348 Riverfront development, continue and increase all of the above types.

349

350 Neighborhood.

351

- 352 Trails, especially labeled nature trails.
- 353 Linear; long enough to get some real exercise
- 354 More dedicated bike/walk trails that connect places, not just go around them.
- 355 Bike trails & walking paths
- 356 I'd like to see "all" neighborhoods have mini/play lots and also have neighborhood parks (only the old neighborhoods have these) / there also needs to be community parks on the west side of town
- 357 Community, neighborhood
- 358 Bike trails / walking paths

359

- 360 safer bikes trails in straight shots across the city
- 361 Continuewalkability/bike lanes/etc. Expand Linear! Levee is great
- 362 Add additional linear trails, wide trails that connect people with parks, services, and employment
- 363 Neighborhood parks
- 364 Need bicycle TRANSPORTATION, less spent on bicycle recreation
- 365 BCDEG
- 366 Bike trails and walking paths
- 367 Linear trails

- 369 Linear, walking paths. Community
- 370 Wow! All of them...? I think access to nature is so very important to the health of a community.

- Really love the trails connected to DeVictor Park.
- 371 Very satisfied with parks system. Rock Chalk Recreation Center will fill a huge need for youth sports & recreation.
- 372 Very satisfied with parks system. Rock Chalk Recreation Center will fill a huge need for youth sports and recreation.
- 373 All 3, some combined, flat water features for kids to cool off safely.

21. What would enhance the parks system?

2 They are good, and currently underused. Allow wiffle ball in parks 3

4

1

- 5 better public awareness of parks
- 6 Nothing, it is executed quite well.

7 8

9

10 More family oriented as opposed to ball fields and group sports facilities.

10 11

- 12 Keep park assets clean and safe
- 13 Water features such as ponds, canals, etc that could also function as water storage for the city

14 15

- 16 better mowing and weed control
- 17 It is pretty good as is
- 18 Little Public Libraries in the parks for accessing free books while there.
- 19 better equipment, more parks, open recreation areas

20

21 SMaller interconnected parks with less high dollar maintenance infrastructure

22

- Our parks system is great. The only thing that would make it better is bikeways to popular destinations.
- 24 Nothing.

25

26

27 More than just a lawn and some playground equipment - Think Big! Butterfly gardens water features with canoe rental and lots of information about local animals and plants.

28

- 29 community input
- 30 Better maintenance
- 31 Security cameras in parking lots
- 32 Better upkeep, perhaps better policing to prevent vandalism, which seems to be on the rise.
- Pedestrian and bicycle connectivity, shade structures, places to sit, historical markers and wayfinding.

34 35

36 make sure they are patroled for safety



37	longer hours.
38	well maintained play equiptment, swings for adults, more art projects
39	
40	
41	Better pedestrian access to them! Can't use a park if you can't get to it.
42	More sidewalks leading to the parks in neighborhood
43	More parks
44	
45	i think the city does a pretty good job; no specific suggestions.
46	timing the city does a pretty good job, no specific suggestions.
47	
48	We have excellent parks
49	Don't know
50	DOIT (KIIOW
51	
52	More connection from trail to trail and destiny connections.
53	More connection from trail to trail and destiny connections.
53 54	consistent wider walk ways that are well lit
	consistent wider walk ways that are well lit Maintance
55 56	
56	No more rubber tire mulch, it contains toxic chemicals and can be harmful if ingested by kids
57	More shelter houses
58	
59	An inferior of the tarefundaths situation in an accordance to the Fritable Committee of the
60	An infusion of the tax funds the city commission gave away to the Fritzels & Comptons & etc.
61	
62	more wading pools for kids
63	Get rid of that rubber bark under swing sets and jungle gyms.
64	It works pretty well right now.
65	Hiking and walking paths.
66	
67	
68	
69	
70	Better play equipment and better places to picnic
71	
72	Connecting the trails
73	
74	
75	See above.
76	
77	
78	
79	I would aggressively maintain the current park system, and keep sprawl to a minimum, thus not
	requiring new parks.
80	More funding for maintenance and landscaping.
81	Food
82	Post history, background information, namesake, and/or neighborhood for park visitors to read

interesting tidbits about the location.

83	
84	
85	
86	
87	
88	connecting them. water, rollerblading trails
89	We have an outsdtanding park service now.
90	
91	more benches
92	Actually do something with the neighborhood parks. Water Tower Park is in our neighborhood
	and there essentially is nothing there except for two swings - no benches, no nothing).
93	Having a comprehensive bike trail that connected more of Lawrence with few interactions with cars.
94	Recycling bins for plastic, glass, etc
95	nothing. i love the parks.
96	more shelters and general maintenance
97	
98	More, better and equal play equipment at all parks
99	
100	
101	
102	Lighting along trails near residences.
103	
104	orchards
105	
106	More clean up of broken glass, etc. More planting of native plants. No pesticides. More natural
	materials in playlots.
107	Performance events
108	
109	
110	More trees, flowers, walking paths,
111	money committed to develping green spaces into areas that attract and draw people to use them.
112	
113	Better maintane
114	small parks in neighborhoods
115	
116	
117	More diversity in the things that kids can play on.
118	clean up days.
119	More accessibility. We have a great walk/bike path that runs along SLT from 6th all that way to the lake, but you can't access it from the neighborhoods that are right next to it.
120	
121	
122	Safe sidewalks and bike lanes so that people would not drive.
123	community access to walking trails, swimming pools, and community gardens
124	
125	



126	
127	
128	more neighborhood focused rec centers/access
129	
130	
131	More modern play equipment like the stuff by Lawrence High (looks like modern art but my kids love it).
132	It would be nice to have easier access to the parks.
133	·
134	Keep the parks cleaned and maintained.
135	
136	
137	Limiting use of glyphosate and 2,4-D herbicides
138	
139	More outdoor recreation opportunities.
140	More dutador recreation opportunities.
141	
142	Eliminate pesticide use completely
143	Updating and maintaining existing neighborhood parks.
144	opuating and maintaining existing neighborhood parks.
145	A readily accessable man of the system
	A readily accessable map of the system increase playground equipment
146	
147	A waterfront riverpark to maximize our natural ammenity
148	More trees (replant what's damaged by storms), greater varieties of low maintenance shrubs and perennials
149	
150	
151	
152	
153	More use of native plantings. Less mowing if possible.
154	
155	
156	
157	More athletic fields for organized activities. Fewer buildings.
158	Accessibility
159	g. Bike Trails/ Walking Paths and more beautiful landscaping
160	Selling beer at the CLSC.
161	We have a great parks system
162	Bathrooms, water fountains, & community gardens.
163	More diversity among parks to make each one a unique attraction to bring people to all areas of
	the city. Play areas with natural materials, splash park, other unique amenities
164	more bike trails, extend the Burroughs trail and add similar trails that connect with other parts of
10.	town.
165	
166	trees, shade
167	An overall freshen up of the space
168	Recreational rentals, food service
160	neer cational relitais, 1000 service



170 More green space, more parks. 171 172 More trails and bikeways 173 174 175 Picnic Tables 176 More benches/picnic tables/outdoor grills. Being spread out more so every neighborhood has places with kids' play equipment, picnic areas, and places to play frisbee or fly kites. 177 178 179 180 a larger budget 181 182 no comment 183 Investment in property to provide green space in certain development scenarios. 184 More rest room facilities throughout the paths/trails. 185 186 Less expensive to go to Cliniton Lake. Restroom facilities at parks, clean and safe. 187 Better roadways to get and out of the parks 188 189 Events, ease of access, location 190 191 Public artwork. 192 193 194 connecting them much better 195 Community gardens and pools with no entrance fees 196 A splash park! 197 inter-connected 198 Public art. 199 200 bike access 201 More pocket/play parks and small fenced dog parks 202 203 Dog parks 204 n/a 205 more trees 206 Involving volounteers from seniors to youth in development and creative maintenance activities. 207 hiking trails 208 Enforce dogs on a lease law in parks ---- people bring their dogs on a lease then take them off in the park. Not eveyrone likes/trusts dogs 209 More areas with native vegetation. More water fountains. 210 I am satisfied with the current parks. 211 Some parks do not have enough shade. More trees need to be planted when a park is developed. 212 Better weather 213 Complete trail system to connect parks throughout the city 214



215	accessbility.
216	Connections to transportation and to commercial districts
217	Better distribution among neighborhoods.
218	
219	
220	Provide bus service to Clinton Lake Park (directly, as pedestrians and cyclists haved been injured/killed crossing the busy road between existing route 9 and the lake), and a pedestrian bridge at same intersection
221	More bike patrol, lighting
222	
223	
224	restrooms, shade trees, and more nature centers
225	Just keeping up the good work.
226	
227	Expand Hobbs park to the East, add low water features for kiddos, artist-designed/built benches, bat boxes, etc.
228	signs and bags availalbe for picking up dog refuse
229	can we bring back the old fire engine from south park and make a pay at your owne risk park with antiquated paly equipment like teeter/totters, merry go-round and the space ship from Broken Arrow. THAT would be cool!
230	Continue no spray
231	Lighted public tennis courts with backboard for practice
232	A rest area here and there with facilities
233	the city does a great job in maintaining our parks
234	I love the parks, but maybe more investment for maintenance.
235	
236	Trails connecting cities and lakes to one another.
237	connections
238	
239	More options for children.
240	More trails
241	restroom, shelters & gazeboses at the park
242	,
243	
244	
245	Bodies of water, more vegetation
246	Build parks with shared use paths to connect to transportation networks for bike/ped access
247	, , , , , , , , , , , , , , , , , , ,
248	More small parks in neighborhoods, well lit builds communities. More community gardens in or near parks and neighborhoods- in vacant lots
249	
250	MORE! (Never too much)
251	Additional recreation options - controlled bike paths, climbing walls, boat rental
252	
253	Connectivity w/ trails
254	
255	More equipment for kids - more options at each park, maybe a small fishing pond park
256	, , , , , , , , , , , , , , , , , , ,



```
257 Total connectivity (non-vehicular)
258 ?
259 Soft trails - there's too much concrete!
260
261 Buy more land to increase public park lands restore native habitat
262 connectivity
263 Activities geared to increasing physical health at no cost.
264
     More volunteer/reward systems - communal gardens
265
266
267
268 Good bike trails
269 More attention to Baldwin, Eudora, Lecompton areas
270 Educational signage
271 acquisition of more parkland
272
273 More parks & more open space
274
     Resort and convention offerings
275
276
277 N/A
278
279
     parking
280 Please get the Polaris missle OUT of Centennial Park, or label it appropriately so people don't
     think it is a rocket to the moon.
281 if the trails/paths were extended & connected. Riverfront improvement could make a significant
     difference
282 More natural area such as the trails north of the river
283 more picnic areas
284 more car parking
285 Make use of natural areas before losing them to development
286
     develop a trail system along the Wakarusa River to observe a wildlife preserve
287
288
289
290 trails connecting main ones
291 less sport-focus, more attention to harmony with nature and conservation
292 New play structures at Water Tower Park
293 Picnic Shelters
294 Lawrence does a great job with beautificuation of the parks - the grass, flowers, equipment is
     great!
295 continued upkeep
296 Bicycle interconnectivity
297
298 More bike trails, less poison ivy and snakes
299 ?
300
301
```



302	Maintenance enhancements and especially bicycle connections from outlying areas
303	Pedestrian walkways. community garden spots
304	
305	Park guide that includes trails, restrooms and water fountain locations
306	0
307	More green space
308	saftey
309	
310	connectivity
311	
312	More available, proximity
313	Lawrence has a pretty good parks system. More trails parks in the county & smaller cities may
	help the county as a whole.
314	better solar-powered lighting, more dedicated green spaces that can't be sold to developers
315	
316	
317	Decidious trees around play equipment. Connect with linear parks
	· · · ·
318	More open space
319	More green space and pedestrian/bike paths separate from automobiles that connect. More
	green space. More green undeveloped areas.
320	More seating and covered shelter areas with fountains - more walking paths in the parks
321	
322	
323	
324	Mulch that isn't burning hot like at South Park children's area. Suggested times to visit and
	gather to learn and dialogue.
325	
326	
327	More vegetation
328	more police presence
329	·
	More experience of nature.
330	They seem fine.
331	Cooperation w/ churches, schools, etc by deeding over unused costly to the city park areas to
	those organizations. For example Lawrence Heights Christian Church would like to have the part
	of Peterson Park on sw corner of Peterson & Iowa
332	
333	Smaller dog park in town, in addition to the one at Clinton. Zip line in park. Outdoor aquatic
	center on west side.
334	
335	
336	I'm really happy with the parks. More picnic table at some of the parks would be nice, especially
330	at South Park. I'd love more walking paths or trails.
337	Parks are very well maintained. Continue inviting landscape and flowers
	•
338	Connectivity between some - not practical for all
339	Connectivity with trails or bike lanes, maybe marked to show the lanes connect parks.
340	walking/bike paths between them. more trees in some.
341	
342	

343 Preserving more natural areas in a simpler way. Trails, not lawns. Better access to the KS river and education center for it. 344 345 Less manicuring and lawns in areas that don't them, such as Clinton Lake. It would save the city money and make the places more appealing to children and adults alike. 346 Park system is working and should continue to grow as Lawrence grows 347 348 More funding for maintenance of fountains and trails. Expand on support for organic plantings and drought-tolerant and native plantings. 349 350 ? 351 352 More wildflower, bird walks. 353 More walking trails More non-vehicular connection between 354 355 356 more of them, more trees for shade, more seating options, more play areas, artwork within the parks, water integrated into the parks 357 358 359 360 more benches, small businesses near them How can we get private industry to help support these public projects or how about making sure developers keep green space & walkable sidewalks. 362 Control of invassive species native plants, stream restoration, additional fenced dog parks (in East Lawrence), better maintenance of community centers, more landscaping in small parks, a sculpture park, more exercise machines. 363 Connected by trails 364 A network of wildlife corridors without human infrastructure 365 Connectivity shelters organized activities 366 A small park at the northeast corner of Bob BillingsPkwy and Crestline. 367 More walking paths 368 369 As earlier stated, more natural ungrommed public areas for hiking, riding, etc. 370 Additional venues for concerts and gatherings and artmaking. More murals. Integrate green space into commercial & shopping, not keeping parks separate from other areas. 371 Very satisfied. 372 Very satisfied. 373 Fruit trees in all parks for public picking- healthy food, interactive art pieces- there are so many

22. What would enhance recreation trails?

fun ones that local artists could build for us

2 nothing. Let the people use them. Oh, or you could force their use by installing toll boths on each road

3

5	better public awareness
6	Nothing, it is executed quite well.
7	
8	
9	Safety education. Bikers do not always respect pedestrians.
10	Less concrete paths and more natural type surface trails.
11	concrete along with soft bed "hiking" trails in the city
12	More of them and more connectivity between community destinations.
13	Trees and other planting including fruit trees. Keeping natural habitat (in other words not overdeveloping in natural areas.)
14	
15	
16	to much of a user define use
17	Running and walking paths need to be made of some material other than concrete.
18	Mile Markers along all.
19	
20	
21	
22	
23	They are fine, but again, we need to switch the focus to support more utilitarian trips.
24	Nothing.
25	
26	
27	Beautiful landscaping that attracts birds and other animals, safe lighting, connection to "wild places" with information about the history of the area!
28	
29	
30	Parking
31	Not interested
32	Simply more of them. There cannot be too many.
33	Pedestrian and bicycle connectivity, shade structures, places to sit, historical markers and way-finding.
34	č
35	
36	I think they are wonderful, a loop around all of lawrence to equal 26.2 for marathon
37	motorized access.
38	I'm ignorant here, not in good enough shape to mountain bike or walk on rough terrain. Maybe
	some recreation trails with sidewalks that are accessible to people with difficulty walking or on scooters?
39	
40	
41	
42	Ask the people more of what they want
43	More trails
43 44	More trains
45	connectivity
46	
47 47	



48	Adequate signage
49	Don't know
50 51	
52	unknown
53	unknown
54	
55	Maintance
56	Additional resources for maintenance
57	Connected trlls
58	
59	An infusion of the tay funds the city commission may be the Fritzels 9. Commission 9. etc.
60 61	An infusion of the tax funds the city commission gave away to the Fritzels & Comptons & etc.
62	
63	
64	Making sure on a daily basis that the trails are clear of glass and trash
65	We need more, well maintained.
66	
67	
68 69	Dike trails being more widespread and not just limited to the edge of town (slinten lake and low)
09	Bike trails being more widespread and not just limited to the edge of town (clinton lake and levy trails). Bike trails shouldn't just be for recreation but available for commuter traffic and allow
	them to get off the road.
70	More of them
71	more of them
72	Connecting them
73	
74 75	Law and for the state was a fabratical Dat Baking would be an affective and
75	I am not familiar with that many of the trails. But lighting would be good for some of them. People would feel safer walking before sunrise and after sundown.
76	reopie would reel safet walking before suffice and after suffdown.
77	
78	
79	If they connected with each other. I envision being able to run a marathon solely on city trails.
80	More funding for maintenance and landacaping.
81	wider
82	Post rules of etiquette along the trails (e.g. bikes pass pedestrians on the left, and announce your
83	presence before passing, etc.)
84	
85	
86	
87	
88	connecting them. Having a small beverage stand on the trails so bikers/walkers can stop for a
00	beverage and a rest.
89 90	
\sim	



91 92	benches
93	Keeping them maintained.
	· ·
94	Plant and name trees and shrubs
95	
96	More maintenance
97	
98	Connections!
99	
100	
101	
102	Benches and water fountains.
103	Denones and water rountains:
103	
105	
106	Just need more and more connectivity between them.
107	
108	
109	
110	
111	more connectivity.
112	restroom facilities
113	
114	
115	
116	
117	Having automated vehicles small enough for the paths that would enable all to use the trails and
	see the plant and animal diversity that is in Lawrence.
118	clean up days. Get he community involved. Make a party out of it. Or at least provide some water and ice cream for afterward.
119	Extend them into the neighborhoods so that you don't have to go to them to use them.
120	
121	
122	Connectivity
123	·
	wild flowers, natural wetland preservation, interpretation signage on trails
124	
125	
126	
127	
128	more of them
129	
130	
131	Make them wider so there's more room for bike and pedestrians.
132	The complexity of the trails needs to be clearer.
133	More of them!
134	
135	
136	



137 138	Limiting use of glyphosate and 2,4-D herbicides
139	Wider trails.
140	
141	
142	
143	Not interested.
144	
145	Keep them clear of trash and plants that puncture bike tires.
146	extend current trail to surround city
147	Stronger interconnections
148	not sure; all good at present
149	
150	Detter I Proceeding
151	Better bike paths
152	Attampt to connect them together
153 154	Attempt to connect them together.
155	
156	
157	It would be nice to have more of them.
158	Accessibility
159	water supply
160	Good maintained hiking trails.
161	We have great recreational trails.
162	Bathrooms, water fountains, & community gardens.
163	Dim lights at night would be nice to improve safety, maybe they could be solar
164	more of them, create them in loops so people don't have to double back (like the levee trail)
165	
166	trees, shade
167	Nothing, the one close to my house is great (the McGrew Nature Trail).
168	Insect control, guided nature walks
169	Why, people still choose to run in the middle of the road
170	More of them.
171	
172	More benches and water fountains at various locations along trails
173	
174	
175	Dim path lights
176	Frequent "rest areas" for people who are trying to improve their health but not there yet! Shaded benches and availability of water refills would make these trails much safer.
177	
178	
179	
180	more of them
181	more connectivity between various trails
182	too much to list
183	Keen them safe, well lit, well marked and look at hike patrols or emergency call hoxes for help

184 185	See #21
186	
187	parking lots
188	
189	Connectivity with other trails.
190	
191	Public artwork.
192	
193	more trails
194	
195	Historical signs
196	
197	more interesting attractions/stops, more trails
198	Better access.
199	More access to water- bottle fillers
200	integration with bike paths
201	The Burroughs Trail is awesome. Love that trail!
202	
203	
204	defined paths
205	more trees
206	The same as in #21.
207	less muddy
208	
209	Additional trail information online, including detailed maps.
210	I have limited experience with the rec trails, so deferring on this question.
211	Don't know.
212	Better weather
213	Multi-modal transportation trails, bikes, strollers, skateboards, walking, running, etc.
214	
215	more more more.
216	Not sure.
217	More connections.
218	
219	
220	More. Make them practicalconnect them to other trails. Create a trail superhighway across town.
221	more bike patrol
222	
223	
224	restrooms, restrictions of wheeled
225	More of them accessible to wheelchairs, etc.
226	
227	history, plant and animal signage
228	satisfied
229	A dirt bike riding and ATV trail at Clinton Lake Also a put-put gold arcade and go kart track! like what used to be on South Iowa



230	Marral
231	More!
232	Same as above.
233	Keep them maintained
234235	Make more
236	Connecting trails with cities and lakes.
237	more trails separated from the roadways
238	more dans separated from the roadways
239	Make sure they're well maintained.
240	More networked connections between them.
241	restrooms & benches
242	
243	Extend and link current bike/walking paths to form a circle around the city. Then work on bette access to this circle from interior locations. Bike routes that share streets with cars are too dangerous.
244	more trees to provide shade
245	They're good
246	build trails to standards! 10 foot paved
247	
248	Extend them so can travel from one end of town to the other (north/south), (east/west)
249	Connectivity w/ other parks and trails
250	Continued maintenance, mile markers in smalle incriments
251	I think they are great!
252	
253	Connectivity, esp @ SLT trailhead to east
254	
255	Great job at keeping recreation trails clean and neat!! Always feel safe.
256	Diversity, choices
257	Accessibility and materiality. Incorporating artidestinations within the park connectivity.
258	Adopt complete street program in the entire city
259	Gravel paths
260	River trail isn't lit so it's ideally only usable when in broad daylight- not sure I'd use it early in the morning before work or in the evening after work unless it's summer.
261	Regular maintenance & promote use
262	connectivity
263	They are nice.
264	More use
265	More connectivity across town rather than just parts
266	
267	
268	If money no object paved trail, but not possible
269	Grants to develop in areas outside Lawrence
270	Educational signage
271	connectivity
272	Additional water fountains & rest or exercise areas

274 Better maintained trails

```
275
276
277
     N/A
278
279
280
281 Same as # 21
282 separate bike-pedestrian trails from roadways as is done in Sweden. Separate lanes for bikes and
     pedestrians
283
284 don't know
285
     Use existing natural areas
286 separation from streets when possible
287
     More of them to get around town easier
288 More of them, intreconnectedness
289
290 running path in addition to biking path (softer)
291 The ability to WALK to them and not have to drive!
292 Maps, adversiting
293
294 a bit wider paths to accomodate both bikes and walkers (with dogs)
295 more connectivitiy - easier access points
296
     Bicycle interconnectivity
297 interconnected trails as much of city as possible
298 Less snakes and less poison ivy
299 ?
300
301 Beer
302 completed connections
303
304
305
     More of the that link through neighborhoods
306
307 more of them
308 saftey
309 connecting them
310 That they also be for TRANSPORTATION
311
312 They are actually quite good
313 See #21
314
315
316
     More. Better connecting ... it is fun to walk/bike somewhere where you can also get some work
     done.
318
     More green undeveloped natural areas.
320 seating, see above - water stations
```



321 Greater connectivity with other trails. Connecting with interurban and interstate trails, eg: katy 322 Being sure they're maintained and safe for people to walk alone (well-lit & vegetation cut back from the sides of the trail) 323 324 Safety. Nothing secluded. Guides on the trail at certain times so people feel safe. 325 326 327 Connectivity and extension 328 more police presence 329 More of them. 330 As a single female.... am always concerned about personal safety. 331 332 333 Continuing with connectivity. Doing a great job. 334 335 As a runner, I would like another non-concrete trail besides the river trail, levy & lake trail (but also realize it's good for trails to be accessible to all abilities) 336 Sporadic benches or even exercise equipment, like pull up bars. I've seen some with recommended workouts at measured stops. :) 337 Signage encouraging use (more use) 338 marking and grooming 339 Drinking fountains, big shade trees 340 access to parks in a loop. 341 da 342 343 More connectivity, signage, maps, education. 344 345 Leave the wild alone as much as possible. 346 More connected 347 348 More connections and expand throughout city. 349 350 ? 351 352 As above. 353 More connectivity; I don't like to risk my life biking from West Lawrence to downtown 354 More of them 355 356 have them all be connected to each other, have them all be the same material, have them be wide enough, have big trees that provide shade, have outdoor (nighttime lighting) and also seating along the way 357 358 359 360 more Public should be educated that these great parks/trails are not free. People take it for granted.

More of them; additional dog wast stations, native vegetation, pet water fountains, pet wast

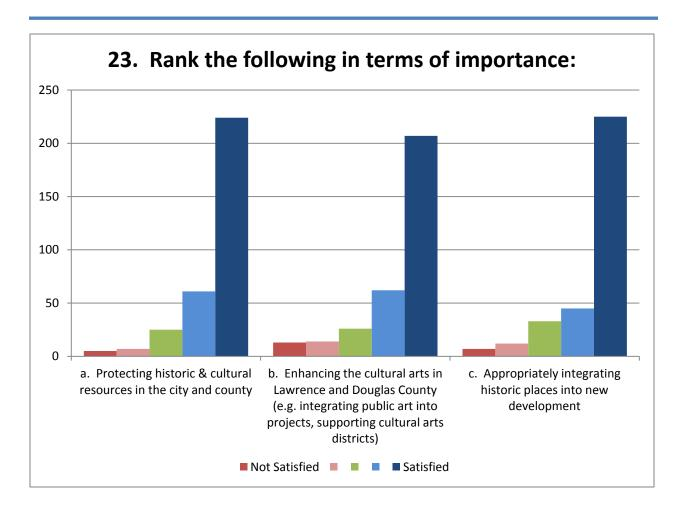
pickup education program

363

- 364 Are you going to ask about bicycle transportation anywhere in this plan?
- 365 More of them longer use with low impact lighting
- 366 Good, well-maintained surfaces
- 367 A circular path around the city

368

- 369 ?
- 370 Benches along the way- I love the memorial bench I encounter that simply says "rest and renew"...such a delight
- 371 Very satisfied.
- 372 Very satisfied.
- 373 See above. More fishing areas, educational/historic/horticultural/cultural signage.



24. If you only had 1 day to visit Lawrence & Douglas County, what/where would you visit and why?

- 1 KU museums if you want culture in Lawrence, you go up the Hill.
- 2 23 is more push polling for exactly what is stifling progress in Lawrence. I do not grant you a veto. In answer, Black Jack battlefield

4

- 5 KU because of the architectual quality of the buildings Lecompton because of its role in pre Civil War America
- 6 Downtown. This is due to the great shops and dinning that are located there.
- 7 Clinton Lake
- 8 Explore KU and the downtown area.

9

10 Downtown Lawrence because of the diversity of available attractions and one of the three lakes (Clinton, Douglas County or Lone Star) because of the water related recreation available.

11

- 12 Kansas River Valley becuase it is geologically interesting.
- 13 Downtown (Massachusetts St) and KU campus
- 14 Downtown of course

15

- 16 I would take the local trolley to do a historic review of the city. oh wait we do not have any transportation to promote the history of Lawrence.
- 17 Downtown for farmer's market, for shopping & for food. Campus for the beauty & architecture. Theatre Lawrence for a play.
- 18 The Booth KU Basketball Hall of Fame, because I'm a HUGE fan. The KU Watkins Museum for local history and information. The local cemeteries because cemeteries are fascinating places. Downtown Lawrence for the shopping, the history and the locally owned restaurants.
- 19 Allen Fieldhouse. I am a basketball fan

20

21 Enhancing cultural & public art is important if it is done properly and does not result in the type of gentrification that most often occurs with these projects.

22

- 23 Mass. Street, South Park, and the KU campus.
- Downtown and KU. I think these are the major cultural institutions in our community. I would also visit Clinton Lake as this is a huge recreational asset for the community.

25

- Wells Overlook, Signal Oak Hill, Black Jack Park, KU's Natural History Museum, Spencer Museum of Art, Clinton Lake, Riverfront area, Downtown (Mass. St.)
- 27 I would visit the campus (Spencer Museum of Art and Natural History Museum), I would check out Downtown and get a meal and I might head out to Clinton Lake if it was nice out or the train station/visitors center for a map of the area and local attractions I hadn't thought of.

- Lawrence historically is know for the raid. I would take better advantage of that. We also have many entertainment venues perhaps more than make sense.
- 31 KU Museum of Natural History. It's the best attraction in the entire county
- Downtown Lawrence, Watson Museum, Black Jack Battlefield by Baldwin, KU Natural History Museum, Kaw River and/or Clinton Lake hiking/biking trails
- Downtown and East Lawrence. I do wish there were better access and recreation options along the south bank of the Kansas River. We should encourage river-based tourism, kayaking, hiking, running etc... Downtown and East Lawrence are fun, quirky, urban, eclectic and have one of everything I need/want. Pretty much everything I like. If we added better access to the river we would also have an excellent geographical feature to add to the history and urban feel.

34 35	
36 37	The Lawrence Municipal Airport, because that is the only place in Lawrence where, until the TSA and the BCP and FEMA and the NSA get there, a person's dreams can still actually take flight.
38	I would go downtown for the shopping, eating, and people watching, I would visit Spencer Art Museum for the permanent and traveling exhibits. I would walk or bike the levee and watch the river for its great natural beauty. I would eat at local restaurants that serve local food like Wheatfields and Free State, I would buy local milk and honey at Iwig. I would go to the Farmer's Market, and I would go to a local bar and see a local band and dance. I would go to the Lawrence Barn Dance Association dances.
39	South Park/Mass Street.
40 41	Natural History Museum (first place I ever saw a dinosaur), Watkins Museum (great display about Quantrills Raid), Free State Brewery (beer!), Spencer Museum of Art (the Rosetti), Mass St. (just a great place to hang out)
42 43	KU-Allen Field House
43 44	
45 46	Trails at Clinton Lake; campus; downtown; east lawrence; Kansas River. Don't know why exactly. Liberty hall, free state brewery, Mass ave, Spenser museum, natural history museum, old west
	lawrence. You didn't ask about new development. We need a Black Jack visitor's center and a Quantrill's raid visitor's center.
47	city cemeteries for history lesson
48 49	1. Downtown 2. KU The antique stores along Mass street, because I like antiques.
50	
51	
52	Change Museum Mass Street viverfront park
53 54	Spencer Museum, Mass Street, riverfront park Downtown Lawrence-to experience the diversity in one place
55	Spencer art museum
56	Downtown Lawrence, KU campus
57	Best survey question so farvisitor center and Mass St History and local flavor
58	KU Campus, Downtown Lawrence, rural Dg County out to Lone Star Lake.
59 60	Allen Fieldhouse, then I'd get the hell out of Lawrence before somebody talked me into the tourist clip-joint know as Mass. street
61	
62	KU because I like judge a city by how their educational institutions are maintained. As I stated before at a University or College; is where you'll find entertainment for all ages. You can catch a Play, play kickball on one of the fields, swim, walk around and have a picnic, take pictures, go to the library, museum, you can attend a football or basketball game. The things to do are enlist. Plus now you can eat and enjoy the view at the Oread Hotel.
63	Wheatfields, the natural history museum, the Spencer museum, and the campus at KU.
64	Downtown for the atmosphere and great variety of restaurants, Watkins Museum for their great



exhibits

65 Carnegie Center, the installations in the great room and murals in the entry way really tell the

story of our state and our community. Lawrence is a city of rich history that goes unnoticed. Every neighborhood has a story to tell.

66

67 I lived in other cities and came back to visit Lawrence, so I've done the '1 day trip' many times. With one day to be in Lawrence, I've spent almost all of it downtown - meeting clients at downtown offices, shopping, eating, meeting up with friends / neighbors.

68 69

- 70 Mass Street because that's what everyone talks about
- 71 the Spencer Museum of Art and the levy trails
- 72 Mass Street for its unique mix of history, interesting retail, and places to eat

73

74

- 75 It depends on the season. In the spring and summer, I would visit lakes and ponds. In the fall and winter, I would spend time in Downtown Lawrence and probably visit some of the museums at KU.
- 76 The farmer's market to see what is locally produced and to see what the community values; Free State Brewery to try beer that is only made right there; if it was winter, the levee or Clinton Lake to see bald eagles; downtown retail establishments that carry locally made goods that can't be found anywhere else.

77

78

- 79 I would stay at the Halcyon House and visit downtown and the historic neighborhoods.
- 80 Downtown for its history, walkability and economic vitality. KU campus for its importance to the community as its leading institution.
- 81 The Natural History or Art Museum at KU
- 82 Downtown, Mass St. from 6th St to South Park. It's a happening place with interesting shops, great food, great park, interesting sights.

83

84 85

86

- 87 Mass street and the University campus
- 88 mass street because I can park and walk to the various businesses
- 89 Museum of Natural History, Watkins Museum. and Haskell Museum

- 91 Tour KU campus and Spencer museum and stay at the Eldridge Hotel and walk Mass Street to see museum and local color.
- 92 Would spend day strolling Downtown.
- 93 I would visit the Natural History Museum and Spencer Art Museum. They are treasures to our community. Unfortunately, the NHM is in desperate need of expansion and remodeling. Lawrence lost an opportunity to solidify its place as an educational destination when Overland Park opened the Museum at Prairie Fire. The inattention to the NHM as a community resource and a tourist draw is Lawrence's and KU's biggest mistake over the past 30 years.
- 94 Haskell museum and spencer
- 95 Mass Street for the shopping and food. The new library because it's going to be awesome! The Spencer Art Museum, the Natural History Museum and the Watkins Museum because they are great places to take kids. The pool because the kids love it.

Depending on the time of year, I'd suggest going to visit historical sites like Black Jack Battle site or Lecompton. Lawrence's downtown is a great draw, you can't beat walking down Mass St. If it was a nice time of year, going out to the trails on Clinton Lake near the levy and dog park. If it wasn't nice out, visiting Watkin's museum or Free State!

97

- 98 Downtown Lawrence for its distinctive personality and flavor of our community. KU Campus for its beauty and contribution to our community. The Kaw because it's so Lawrence and the levy trail is easy, scenic walking.
- 99 Downtown and campus. They are the two unique areas of our city.
- 100 Downtown, Clinton Lake. Downtown has a lot going on: Park-adjacent, arts, food, shopping. Clinton Lake is nice and relaxing.

101

102 I'd go to Clinton Lake to get a view of the area, visit the south Iowa commercial area, drive across KU campus, visit downtown, view the river, and then look at the hospital and the new Rock Chalk park. I would be attempting to get a feel for the area, see the open spaces as well as the residential, recreational, educational, and commercial areas. My visit would be to familiarize myself with the physical environment rather than the culture or economic aspects of the city.

103

- I would go see the wetlands because they are ecologically and culturally important. I would go to the lakes (clinton and lonestar) because they are beautiful. I would go to the farmers markets because we have a great rural/ producing community as well.
- 105 The university. If you're not into civil war history that's about it.
- 106 Probably downtown Lawrence, including the historical buildings in that area.
- 107 Downtown (walk around and maybe a KU museum), the KU lands Northeast of town. Why because downtown is wonderful especially on final Fridays, and the KU lands are beautiful and give a sense of the uniqueness of NE Kansas.

108

109

- 110 Downtown and University of Kansas
- 111 Downtown Massachusetts Street because of the architectural and historical density; natural history museum and Douglas County museum; sites that are important to "Bleeding Kansas" and the role of Lawrence in the underground railroad during the early parts of the civil war.

112

113

Downtown. It has both historical and eating/shopping/entertainment opportunities.

115

- 116 the historical museum and art museum
- 117 Mary's Lake to see the water fowl, the river front to relax by the river and the trees, downtown for shopping, a meal, an ice cream cone and some soda pop.
- 118 Downtown Lawrence while it was hot out and Clinton lake when it cooled off.
- 119 Mass Street. I has everything, history, art, food, shopping, parks

120121

- 122 Downtown and East Lawrence. A walk on the levee in North Lawrence would also work.
- 123 can't limit it to just one. would go downtown, Haskell, and KU.

124

125 Mass Street, because it's the center of the community, lots of unique places to visit, love to shop and dine there.

127

- 128 Visitor's Center, Downtown, eldridge, Old West Lawrence, DG CTY museum--anything related to the amazing history that we have here--because it was so instrumental to the civil war
- 129 Downtown.
- 130 I take people to the Free State Brewery and a walk downtown. Everyone loves downtown Lawrence.
- 131 Free State Brewery, Silas & Maddie's, KU, and the Granada.
- 132 I like the Lawrence Public Library because of its computer classes, wide variety of DVDS and helpful librarians. I like Clinton Park because of the picnic area and eagles. I would visit Liberty Hall for their DVDs and movies.
- 133 Downtown Lawrence! Food, community, south park, friendship park, the river....
- Downtown Lawrence, the overlook and Clinton Lake. You get to see the city and what the town is about on Mass, the overlook gives you a beautiful scenery view to show that Kansas isn't flat, lol. Lastly, to Clinton Lake to show that we have some place to go to relax.

135

136

- 137 Downtown, museums, wetlands, and KU. These areas represent the core nature of Lawrence.
- 138 Mass Street
- 139 Downtown and the surrounding core area which offers the most culture, interest and activities.

140141

- 142 The University and its environs, especially the museums.
- 143 I'd visit the museum to get a sense of the community.
- 144 Campus
- 145 Massachusetts Street, KU campus-Dyche Hall, Spencer Museum of Art, Allen Fieldhouse.
- 146 HINU Museum and Spencer Museum along with grounds on both campuses, downtown area and Watkins Museum. I would want to get a sense of the history of the place.
- 147 Mass St. and KU. They're the only unique places in town and they both have strong architectural quality. The rest of Lawrence, especially 6th Street and Wakarusa, 31st and Iowa look just like Olathe and Topeka. Nothing to see there, move along.
- 148 Downtown window shopping and restaurants (just to see what's artistically unique and enjoy nutritious meals); hiking Clinton Lake Park or Kaw River levee (to see bald eagles) or Wells Overlook; visiting museums (Watkins History, KU Spencer or Dyke, Haskell Cultural Center); creating art or participating in theatre workshop at Lawrence Arts Center (Van Go); attending theatre at KU, Theatre Lawrence, or other venues; enjoying seasonal events (Farmer's Market, July 4th at Burcham/Constant Parks, Master Gardener tours, Haskell powwows and Art Fair, South Park Arts/Crafts fairs, JCC Blintz Brunch, Christmas tours of Old West Lawrence homes, antique shows, ETC!)

149

150

- 151 Watkins Museum
- 152 University, old East and West Lawrence; architecture and history Explore Quantrill raid memorabilia Freestate, everyone loves beer...right?
- 153 I would try to visit the following: Signal Oak Hill, Rice and Brydenthal Woodlands, Clinton Lake, the KU Field Station, some of our local nurseries, KU's Museum of Natural History, and end up the day in downtown Lawrence at Free State Brewery.

155 Haskell Cultural center...because it holds a lot of history...we cannot see the future without looking at the past

156

157 I would visit Downtown because it is the nucleus of the City. Downtown has a great entertainment experience, both day and evening. I also would visit Clinton & Lone Star Lake areas as they are Douglas County's recreational spaces and are beautiful.

158

159

- 160 KU campus and Memorial Stadium to take in a football game. I love the Arts and support them privately. It should not be put into a public development plan.
- 161 KU, specifically Allen Field House and the eventual home of the Rules of Basketball. These are the most widely recognized, relevant, iconic treasures we have to market. I am extremely proud of our heritage as a free state, and we do a great job of promoting it, but it is not a priority for future generations of travelers. We should be leveraging the fame and fortune of KU Athletics to promote tourism and economic development.
- 162 The Arts Center & Clinton lake. 1) you get a taste of downtown Lawrence & get to see great local art from all ages; 2) you get to see the beauty that lies on the outskirts of town, away from the noise of traffic, and out of sight from commercial interests.
- Downtown and cultural arts district in the summer. That is the area that is unique to lawrence and area is so vibrant and exciting in the summer.
- downtown Lawrence it has a mix of entertainment, shopping and dining options; it has the new (and beautiful) Lawrence Public Library; it has the river; and it's close to the Burroughs Trail which is great for longer walks or bike rides.

165

- Downtown, because it has a little bit of most things that I would want to see, do. I would also visit some of the museums on campus.
- Downtown, because it offers the most diversity for one day (hotel, food, shopping, arts) in a concentrated environment.
- Downtown Lawrence would be the first stop. The Eldridge Hotel, Weavers Department Store and the Watkins Museum are the three downtown treasures with the most historic and cultural significance. This plus a walking tour of the homes of old west Lawrence.
- 169 Eagle Bend. It's become a good golf course because of the head greenskeeper
- 170 I'd spend my day in the downtown and historic neighborhoods surrounding downtown.

171

172 Downtown and KU campus

173

- 174 I would visit downtown. It provides access to many different activities and entertainment modes in close proximity.
- 175 I would travel Massachusetts street to get some good eats!
- 176 Probably the art galleries and South Park. Maybe the train station.
- 177 The KU natural history museum and then Allen Fieldhouse. They are special attractions with items not found anywhere else.
- 178 mass street lots of variety and activities

- 180 downtown. It is our most interesting feature in my opinion
- 181 downtown, as it seems to be the most vibrant part of the city outside of the university
- 182 n/a
- 183 Would check out downtown, visit KU Hall of Athletics at Allen Field House. My itinerary would

depend on advance planning to learn about Lawrence attractions. I view Lawrence as a participation type of destination, i.e. - playing sports or watching a sporting event vs long walks of historic homes, arts or our small community museum.

184 Downtown Lawrence and the university campus.

185

- 186 Downtown, for the shopping and people watching.
- 187 KU History

188

189

- 190 Clinton Lake offers the best recreational sites.
- 191 Downtown Arts District, Warehouse Arts District, Spencer Museum, galleries, Downtown Lawrence Outdoor Sculpture Exhibition, shops. Because arts and culture are an important part of any community, and make an area worth living in.
- 192 I would visit downtown, the museums, the Hill and drive some neighborhoods. That is the best way I can think of to see the different parts of the city.
- 193 Downtown
- 194 Mass street: to get feel for life in town, with a walk along the Kaw (currently too difficult on S side of river) Oread Hotel top deck: for the view then a walk through KU
- Downtown Lawrence because there is a lot to do and great restaurants, and the University of Kansas. Maybe the Natural History Museum and the Douglas County Museum too.
- 196 Spencer, Watkins, Free State, LimeStone, South Park.
- 197 Downtown Lawrence, KU campus, Clinton Lake. Each unique and beautiful in it's own way.
- 198 Mass street and the university because these areas are the hearts of the community.
- 199 Bike LRF trail Walk, shop and eat downtown walk Jayhawk Boulevard Visit Clinton Lake Go to movie at Liberty Hall

200

- 201 Downtown and the river levee trail Very pretty, and I enjoy walking and being outside. The outdoor seating downtown draws me there. I support public art if it's good. If Lawrence invests in public art, they need to fund at a level that attracts high-caliber artists. That red monster in front of the Arts Center is horrible, but because the artist is a big donor I worry that East Lawrence will soon be littered by that level of art. I'd rather have trees and sidewalks.
- 202 KU campus, Mass Street, Clinton Lake. Equal parts food, recreation and sightseeing.

203

- watkins historical museum, KU, walk downtown. downtown area is so unique as it is still thriving. city needs to keep its support.
- 205 downtown town for shops and museum and restaurants, maybe Clinton lake for bird watching and a swim
- 206 The library, the historical museum and the downtown parks

- 208 Downtown --- unique buildings and fun small businesses + nice park to sit and relax
- 209 The KU campus, including the art and natural history museums, and downtown for food and live music.
- 210 Downtown Lawrence because of the people/vibrance and historical significance. KU because of the architecture and museums.
- I would visit the museums and art spaces of Lawrence and Douglas County because those are the places that interest me. Also, I would see a movie at Liberty Hall because it is a locally owned theater that shows unconventional movies.

- 213 Mass. Street
- 214 Mass. Street/Liberty Hall/ Watkins Museum/Court House Heart of the city's personality and history
- 215 downtown. allen fieldhouse. many of our great restaurants and live music venues.

I would spend it downtown because of the variety of arts and cultural locations, the varied architecture and the variety of food and beverage choices.

218

219

220 Massachusetts Street and Old West Lawrence. Very beautiful, charming, Main Street Americana kind of feel. The most appealing part of Lawrence to anyone 25+ who doesn't care about sports. The history is really interesting and should be played up more on a permanent basis.

221

222 1. Old north Lawrence. 2. KU 3. Waterfalls by Clinton Lake

223

- Old West Lawrence neighborhoods, KU campus, and downtown. Why? for the feel of community, historic value and friendly businesses.
- The KU campus, including the Dole Center and the Natural History Museum and the Art Museum, the Arts Center, the downtown area restaurants and shopping, the historic neighborhoods.
- 226 Downtown- Massachusetts St, and KU Campus. Both embody the history and "feel" of Lawrence.

227

- 228 Focus on downtown corridors and KU museums
- 229 Watkins Museum of History,old train depot in N. Lawrence & KU natural history museum. Then to Lecompton to Lane University and Constitution Hall I enjoy historic buildings/museums and museums that have timeline of cool engineering developments (civil war=guns=cool)
- 230 KU. Downtown
- 231 KU Museums or Mass St. or Parks
- 232 Downtown the reputation of being vibrant
- 233 Natural history museum, Watkins Museum, Allen Fieldhouse and downtown Lawrence and Old West Lawrence.
- 234 I would visit my friends, and I would get ice cream at Sylas and Maddy's.

235

- 236 I would tour the local historical sights and universities.
- 237 downtown & South Park our signature, the riverwalks and it possible to canoe...

238

- 239 Downtown to get a sense of Lawrence as a town.
- 240 KU Natural History Museum
- 241 Dole Center, Spencer Museum, Downtown
- 242 Downtown + Natural History Museum

- 244 Downtown Mass Street because there is dining and shopping. Clinton Lake because it is very pretty.
- 245 KU campus, downtown area
- 246 KU, downtown
- 247 Watkins Community Museum- good location for an overview of Lawrence/Douglas Co. history
- 248 Downtown great food options, very walkable Campus historic buildings, walkable, picturesque Clinton Lake large "natural" area to explore
- 249 Downtown, KU, Clinton Lake



- 250 Downtown, of course!
- 251 I would want to visit downtown and then see of our major sites Lied Center, Allen Fieldhouse, etc.
- 252 KU/Downtown
- 253 Watkins, South Park, Wells Overlook, Spencer, River Trails, Mass St.
- 254 KU history, downtown historic and entertainment
- 255 Mass St. is has everything in one spot history, arts, shopping, and dining
- 256 KU, Freestate, river trail, Liberty hall
- 257 Downtown, parks, and the University

- 259 Reuter organ old world craftsmanship, Bowersock Power Co old style green energy, South Park city band concert
- 260 Downtown, Mass St, East Lawrence, Old West for the buildings and great food.
- 261 Ivan Boyd Prairie, Baker Wetlands, Lawrence Public Library
- 262 Museums & Arts Center & Historic area
- 263 Cider Art Gallery- Downtown. Because we have some of the best chefs and artists in the nation.
- 264 Liberty Hall, Historical, beer, entertainment, local businesses
- 265 Downtown, it's vibrant and where my visitors have most enjoyed

266

- 267 Dole Center or Lecompton Territorial Capital Historical sites rich in heritage
- 268 KU, Spencer Museum, Downtown, I love History, quaintness of downtown, KU, seeing art
- 269 Historic Lecompton sites many original structures where history actually occurred.
- 270 Downtown because there are places to eat, drink, and have fun
- 271 East Lawrence and the urban core because it is vibrant and holds so much history
- 272 The river road and historic sites in Lecompton.
- 273 Museums and parks for historic value.
- 274 Natural History Museum, Allen Fieldhouse, Clinton Park

- 276 Lecompton museums
- 277 Mass St. because it has a diversity of activities.
- 278 Mass St., KU Campus
- 279 Mass St. its uniqueness and diversity it attracts
- 280 Watkins Museum, Art Center, the Spencer Museum of Art
- 281 friends
- 282 KU, Arts Center, Watkins Museum, Free State Brewery
- 283 Downtown Public library Historical museums
- 284 KU's natural history museum, Dept Visitors Center
- 285 Main Street/Clinton Lake. Main Street is so unique. Clinton Lake is interesting to see a large lake in the middle of the USA
- 286 The KU campus, The KU campus is the flagship development for the area
- 287 Downtown, Clinton Lake, KU, North Lawrence
- 288 KU campus, county courthouse, walk downtown! Why- the flavor of the place, the atmosphere, the historic buildings as part of the modern fabric.
- 289 KU
- 290 Downtown, South Park
- 291 Pollinators Mural, wetlands (RIP)
- 292 Downtown is the best amenity.
- 293 Downtown both Historic and New available to visit



- 294 downtown, KU campus, Clinton Lake 3 very different styles
- 295 Mass St unique, local shops and businesses, KU buildings
- 296 Downtown--for food and entertainment; Wakarusa wetlands
- 297 Mass St, Freestate Brewing especially historic neighborhoods around downtown and building such as Watkins, community building East & Old West 1800s housing styles. Also KU & some parks such as South.
- 298 The river trail, restaurants, Clinton lake, the KU art museum, historical museum
- 299 Downtown, KU mussuems

- 301 Mass St
- 302 Spencer Museum- art & architecture, Mass St- shopping & lunch with cultural and historic landmarks, KU Biological Field Station- an incredible meditative nature experience in 1 hour!
- 303 Mass Street
- 304 Lawrence Visitors Center walk downtown to South Park

305 306

- 307 Liberty Hall Watkins Historical Museum, Mass St (so expensive. if what this city means -
- 308 Downtown its like no other place in the country

309

310 Downtown because it is a nice place to be.

311

- 312 Downtown or Allen Fieldhouse
- 313 Museums
- 314 Spencer Art Museum (isn't it obvious) Douglas County Museum The Library Aimee's Coffeehouse to eat.

315

- 316 KU's campus. We have a beautiful campus and the natural history museum is great.
- Downtown, restaurants & activities. It is the only unique place in town.
- 318 Downtown
- 319 Downtown/Mass St.
- 320 1) Dole Center KU Campus, 2) Museums, etc. Watkins, 3) Watkins, 4) restaurants
- 321 Kaw River its the heart of any city, or at least it used to be. Beauty downtown out of the habit of it. Bridenthal (KU) Natural Area an amazing old growth forest in Douglas County.
- 322 Downtown Lawrence
- 323 Spencer Art Museum, a treasure Kaw River, could be improved with beautiful walkways which would not disturb the nature Lawrence Arts Center, a thriving artistic scene K.U. Music, Dance and Theatre productions Haskel University, the wetlands
- 324 Senior center/pool/downtown area.

325 326

327 Downtown, because it's atmosphere is both historic and vibrant

- Watkins Museum to gain sense of history of the founding of the place. Walk along Kansas River to gain sense of city siting. Walk across Kansas University campus, the most significant employer in the city; visit Art Museum and Natural History Museum. Eat at Free State Brewing Co. and shop at Weaver's, examples of local enterprises.
- 330 Haskell University there's nothing like it anywhere in the country & the information / history it carries is an important part of American History. Dole Institute. Spencer Museum. Sadly, don't



know much about Douglas County other than Lawrence & Baldwin. Don't know what gems are in the smaller areas that I'd find.

331 332

333 Allen Fieldhouse. I'm a sports fan and love the history of that building.

334

- Bike path by the river, farmer's market, the percolator art gallery because my priorities are nature, local food & neighborhood arts. And downtown of course.
- 336 Definitely Mass Street: Free State Brewing Company, India Palace, Mass Street Soda Shop. There are so many wonderful places to stop in on Mass Street.
- 337 West Lawrence & Downtown
- Downtown Lawrence, Kansas University, Art Museum or art district, Old West Lawrence and dine at a unique Lawrence restaurant.
- A drive in southern Douglas County (beauty), a drive & meal & shop downtown (amenities, history), a drive through the University (beauty, history), a walk in one of the older neighborhoods (beauty, history)
- Downtown. It's vibrant and alive area that shows the heart of this area.

341 342

- 343 Downtown restaurants and Liberty Hall. The Spencer Museum of Art and Art Center- world class. The Haskell-Baker Wetlands the best natural area close to town, or is was, I should say. The river trails. The new library!! A full day, I know!
- 344 Mass Street retail and restaurants; Clinton Lake
- 345 It used to be the wetlands before it had road construction going through it. I would was wanted to visit there because it heartened me that in just a 30-minute bike ride from the urban core, I could find rich diversity of flora and fauna. I loved living in a place the placed a value on the other-than-human life in our community.
- 346 Mass Street, Spencer Museum, Allen Fieldhouse I would go to these places because you can't go to these in any other town/city. There is only one Mass Street, one Fieldhouse, etc

347

I love Clinton Lake and the Park there. I would visit the Natural History Museum, downtown Lawrence, the art galleries, the Watkins Museum. I love the things that are unique to here, to this place. I love the downtown. I was born here and remember going downtown to Weavers and the downtown theater and such. I would try to fit in a walk along the river. Burcham Park.

349

350 Downtown, KU campus, Clinton Lake as they seem to be the most attractive and well developed areas.

- 352 Spencer Museum of Art, Watkins Historical Museum, a Lied Center Concert. (We do not feature enough classical music or theatre for me, and I can no longer travel to centers of art and music.)
- 353 Constitution Hall & Museum in Lecompton. Have taken many friends & family there. Second on my list is the Blackjack Battlefield
- 354 The historic sites around the city associated w/ Bleeding Kansas and Lawrence's role in abolition and the civil war.... (but it doesn't really exist yet)
- 355 Natural history museum Watkins museum Spencer Art gallery They're all great.
- 356 Downtown, KU Campus area, and Clinton Lake area. Downtown is so unique in that it's an old style downtown area, but that it's still lively and thriving which you don't see often. I'd go downtown because there is eclectic shopping and good places to eat (Final Fridays is a great day



to go downtown with all the artwork). I'd go to the KU Campus area because of the architecture and landscaping - it's beautiful. I'd go to the Clinton Lake area for the outdoor activities - boating, canoeing, kayaking, walking or biking through the trails or just laying on the beach.

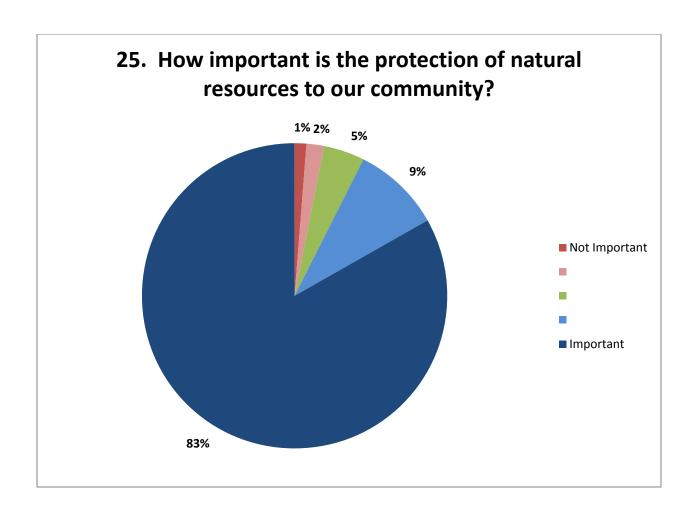
357 Natural History Museum

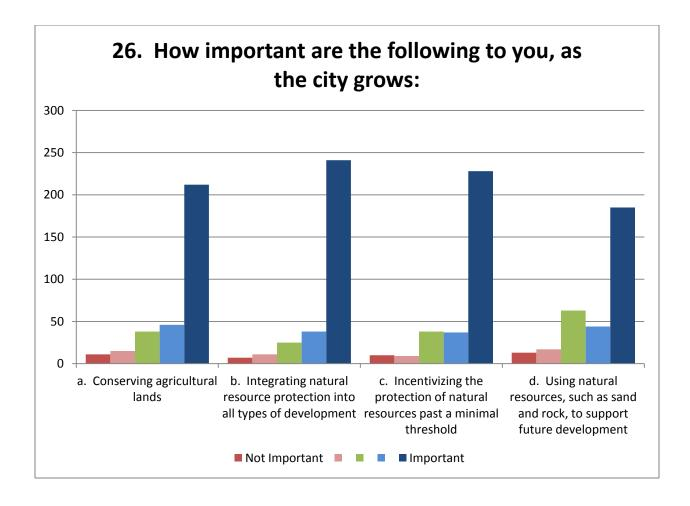
358

- 359 KU, downtown, old west Lawrence, Watkins historical museum, Lawrence visitors center
- 360 downtown food, museum, parks. Haskell museum
- 361 Run on a trail, downtown shopping/restaurants & museum at KU
- 362 You want to know about historic resources, cultural sites, not restaurants, yes?
- 363 Mass St variety of activities, places to eat, and architecture
- 364 Bowersock Mill, historic Haskell Row, Reuter Organ, downtown, Wakarusa Wetlands (predestruction)
- 365 Campus museums, Dole Center, Watkins museum, history of area
- 366 Massachusetts Street and Allen Fieldhouse
- 367 Clinton Lake

- 369 KU Dyche Museum, Mass St. stores & restaurants, Watkins History Museum
- 370 Mass Street, South Park, Watson Museum, Clinton Lake, Prairie Park Nature Center, Lawrence Arts Center, Spencer Museum of Art (wow-busy day!)
- 371 Clinton Lake and Downtown. Two biggest assets to this community for tourism.
- 372 Clinton Lake and downtown. Two biggest assets to this community for tourism.
- 373 The river, the new Library, the Haskell Cultural Center & Museum, eat downtown at a locally owned restaurant, drive through the oldest neighborhoods, finish up at the Gaslight Tavern listening to local tunesters.







27. What would you like to see done to protect our natural resources?

- 1 shifting all future projects toward green and sustainable materials and maintenance
- 2 Not your role. Don't push poll my personal interest in protection and preservation as a mandate for you to exercise power.

Raise water rates on large consumers - the more you use the more you pay.

9 no further commercial development in the wetlands.

10 Enhance protection measures.

12 Identify them first so we know what the protection possiblities are

Don't over develop. Don't destroy natural wetlands. Maintain habitat for animals. Concentrate residential areas in order to keep most of the county land less developed.

- 16 More pesonal involvement by interested groups, not publically funded.
- 17 Would like to see the river cleaned up & made recreation friendly

3 4 5

6 7 8

11

18	The most possible without impeding future development. Incorporate natural resources into the development, rather than destroy or replace.
19	
20	
21	
22	
23	More infill development and multi-story buildings rather than using more and more undeveloped areas.
24	Nothing further. I think it is already difficult enough to get approval for new development in our community.
25	
26	All of the above. It should be a priority.
27	More information about what those are and how to protect them - media and community events and information - ways to get involved (what can we do?)
28	
29	
30	If I fully understood exactly what you mean I might be able to answer. It sounds like more government money to accomplish an unstated goal.
31	Don't know
32	Smart growth, not growth for growth's sake alone. REAL environmental impact assessment for each project, with actual punishment for violations and a willingness to just say no to projects
22	that will ultimately damage our quality of life.
33 34	Remove sand dredging on the Kansas River. Be very careful about managing urban sprawl.
35	
36	Wetlands (natural preserve), the Kaw River (keeping it clean) and Clinton Lake are top on my list.
37	Stop listening to environmental extremists.
38	Clean up the Kaw. Someday I want to boat in the Kaw, swim in the Kaw, fish in the Kaw, and eat those fish.
39	Water rationing during dry years. At least for car washing and grass watering.
40	
41	
42	
43	Sand and rock? Did the Pennys pay for this to be included? Minimize their exploitation.
44	
45	well, don't pave the wetlands for one but that is done so we must move on. Stormwater is a big issue. Wildlife corridors are also important.
46	require wildlife/erosion belts along all major streams. Create wildlife corridors. Create a free cat-spading program.
47	
48	Doing OK
49	Don't know
50	
51	
52	the above.
53	
54	
55	Stop developing natural spaces



56	
57	Focus on water pollution and projects that work against invasive species
58	
59	
60	
61	
62	See to that they are not exploited
63	Don't let the developers do every single thing they want.
64	Resources dedicated to see that our natural resources are protected
65	Put into place policies that protect our environment.
66	
67	
68	
69	
70	Reduce harmful fuel emissions
71	
72	Ensure permeable surfaces, reduce use of non renewable energy, encourage use of renewable energy for all
73	
74	
75	No more development beyond the current sity limits.
76	Implementation of land/historic preservation programs
77	
78	
79	Leaving a sustainable community for future generations.
80	Slow sprawl into the county
81	Wholesale recycling.
82	·
00	and busnes in ways that don't even make sense.
	Allow the grade and equipt
	Allow them to co-exxist
	Keen green spaces to be owned by sity or county
	, , , , , , , , , , , , , , , , , , , ,
	·
	· · · · · · · · · · · · · · · · · · ·
	developments being built but no real need for them.
	Thoughtful development. Protect prime farmland and open spaces
99	No more salt used in the winter on roads
83 84 85 86 87 88 89 90 91 92 93 94 95 96 97	Thoughtful development. Protect prime farmland and open spaces.



100	
101	
102	A practical approach. The resources are important, but they can't drive every decision.
103	
104	Stop the wetlands developments. keep dirty sectors off the river.
105	Re-fit Westar.
106	Planting of native plants and avoidance of herbicide and pesticide to support wildlife. Also create long corridors of natural spaces through the city.
107	Keep the developments from misusing.
108	
109	
110	
111	Keep the use of them managed by green technology interests rather than pure profit-driven interests.
112	interests.
113	
114	
115	
116	quite letting cornfield field developers do NO landscaping of both the common areas and the residential lots. Mandate lots and lots of landscaping that is native and drought tolerant
117	Find a way to make people more aware and knowledgeable of the scarcity of resources and the need to use them better.
118	We have to keep some areas wild. Preferably close to the Kaw river.
119	Stop building new further & further out & start rebuilding all of the old crap that's already in place. Iowa south of 23rd is a great example of this.
120	,
121	
122	Restrict roads to two lanes, and reduce speeds.
123	keep your paws off the wetlands and encourage their maintenance and growth
124	keep your paws on the wetiands and encodrage their maintenance and growth
125	
126	
127	
128	not sure
129	
130	Keep private developers away from Clinton Lake.
131	
132	Teaching people to respect natural resources.
133	Build green, if we build at all. Be more thoughtful about development.
134	As much as possible
135	
136	
137	Stop use of glyphosate and 2,4-D herbicides; make investments in safe drinking water sources; preserve what is left of the wetlands.
138	
139	Not build on them. Less sprawl.
140	
1/1	



- 142 I would have liked to have seen no South Lawrence Trafficway.
- 143 De-emphasize vehicular transportation.

- 145 Strictly prohibit the use of artificial turf in all development.
- 146 not call them "natural resources"....contain growth of cities/towns in county. advocate upstream prevention of silt into water
- 147 Prevent development in ecologically important land and prime farmland
- 148 Stop suburban sprawl! Do what's possible to decrease/stop water and air pollution of Kaw River and Westar electric plant.

149

150

- 151 Less river dredging
- 152 utilize more renewable energy
- 153 Have the city use conservation easements to protect open spaces.

154

155 stop the wetland development now

156

- Landowners are doing a GREAT job of protecting the natural resources on their private property. Local gov. should not be involved.
- 158 Educational resources incorporated into these areas (ex. signage, centers, etc.)

159

- 160 Reclaim water for irigation
- 161 I think we are a community which values natural resources very highly at this point. This is not an area where we need additional regulation
- 162 Solar energy should be harnessed on all government buildings.
- 163 require inclusion of natural green space with developments
- establish set areas within the county (around North Lawrence, between South Iowa and Lonestar Lake) that are reserved for agricultural uses.

165

- increase the use of renewable energy sources, solar, wind, water. incentives their use.
- 167 I'm not a professional in this area, so whatever is recommended for protecting the natural resources works for me.
- 168 Elimintae possibility for destruction of wetlands. Establishment of re-forestation programs throughout the county. Creation of additional waterways.
- 169 Our rules and regs are already over the top. We need more common sense
- 170 Set aside more green spaces for community use.

171

172

- 173
- 174 I want to protect them, but I don't want to go overboard either
- 175 Host a Protect Our Natural Resource parade.
- 176 Incorporate solar-powered street lighting, especially for parks and trails. Increase recycling and reclamation. Adjust zoning to make building non-traditional, energy-efficient, "green" housing possible without difficult-to-obtain permits.

177

- 179
- 180

181	
182	to preserve and educate all of our city about what some areas can provide
183	I think the city has zoned protection and preservation well enough.
184	
185	
186	Use federal money
187	Farm land is not a natural resource a better definition on natural resources
188	
189	
190	
191 192	Stop using pesticide, herbicides and other harsh chemicals that go into our land and waterways. It would depend on what people define as natural resources, but they should be recognized and conserved to a point, but not such that we kill development all together. Also, putting soil above all else adds to the image of not being business friendly.
193	protect natural areas that people can visit including native american sites
194	support residential solar power in town, solar and wind energy in rural areas
195	A minimum LEED certification level for all new construction and environmental impact assessments performed for new construction
196	Stop building roads over protected lands.
197	
198	Halt the sprawl of suburban development.
199	
200	Think seven generations
201	Building and development with sustainability in mind
202203	Use of open space (encouraging but not punitive), integration of parks.
204	unclear
205	please do not develop Clinton Lake try and keep poison farm run off out of Kaw
206	Reduce encroachments of roads and intrusive developments
207	less littering
208	More trees planted in neighborhoods (shading and soil erosion)
209	Greater use of renewable energy and green building, especially for public buildings.
210	Ensure that critical resources and their protection are part of this plan (and that it is enforced appropriately).
211	I would love to see a ban on pesticides and lawn chemicals in Douglas County. Education/public awareness could be raised about the conservation of water.
212	awareness could be raised about the conservation of water.
213	Sustainable development of riverfront, creative management of growth
214	bustumable development of fivernondy distance management of growth
215	continued to not fuck with our ecosystem.
216	
217	Zoning to protect them.
218	
219	
220	Conservation of wildlife areas, more water-efficient standards for new construction and remodels, more investment in less-polluting methods of energy production, incentivation for off-grid power supplies



222 There is much diversity on chemical use, oil extraction, etc. Must we wait a thousand years for agreement? 223 224 restrictions on large company growth 225 Proper zoning and planning. 226 227 228 Development regulations to protect these resources from strictly corporate interestes 229 more in recycling, less building, more repurposing vacant homes - community sergice or chain gangs cleaning up the side of the roads, picking up trash, etc... 230 231 City or County funded recycling programs. Investment in alternative energy and LED street lighting. 232 Steps should be taken but not at the expense of growing business and jobs for the citizens. 233 234 Stop selling them out for big developments. 235 236 Better recycling program 237 additional work on water returned to the river sensitive lands "set asides" 238 239 Protect Clinton lake and the surrounding environment and also the Kansas river. Keep dredging out of the Kansas River. 241 don't cut down existing trees in new developments just because they are old. don't plant trees under utility wires. 242 243 What in the world does the question "Using natural resources....to support future development" mean??? 244 More awareness of what our natural resources are. I am not sure I could name most important resources in Lawrence and Douglas County 245 Appropriately isolate them when necessary 246 Support for green energy, -local foods, -less sprawl, more open space, -less concrete 247 Encourage more public transportation and denser development more parks with protected area (marshland, prairie, etc.) 249 Balance of creating opportunities to wisely use NR and incentivising land owners to protect NR 250 Focus on North Lawrence. Make better use of River & Clinton Lake to heighten awareness of value 251 I think this is important but has been too much of a concern in the past. 1) protect rural and ag lands from urban sprawl development 253 254 255 256 257 Development being respectful (as feasible) to maintain natural resource areas or utilize local resources 258 259 Slow down the massive development projects Ensure that the protection requirements for developers are enforced and those that don't compy

are penalized. I've lived places where this happends and everyone says "oh well"

261	Education
262	Water protection green spaces protected and increased
263	Fine corporations for polluting the river.
264	conservation designation
265	Preserving them whenever possible
266	
267	
268	
269	direct expansion to decaying parts of city before expansion outward
270	Stop building towards Clinton Lake!
271	environmentally oriented planning
272	
273	More effort in using more of our natural resources & passing laws for their protection.
274	
275	
276	Keep the Federal government out of our business. Let locals set stds.
277	Zoning that recognizes the agriculture treasure of the Kaw River Valley. Landscape architecture
	that acknowledges and addresses Lawrence as an urban heat island - foilage shading and drough
	tolerance
278	Natural resources should be used wisely for the benefit of the whole community
279	make it a critical element of any new or renewed development, especially commercial and
	industrial tracts of land it impacts
280	
281	
282	develop more trails & possible camping north of river and west of the bridges. Avoid destruction
	of particularly attractive natural areas (such as the wetlands!)
283	Stop building highways through wetlands
284	Eliminate urban sprawl
285	Be aware of any pending changes that would impark the above
286	Provide incentives. For example, trade opportunities to secure land for trails and parks along the
	Wakarusa in exchange for development opportunities along Hwy 59
287	
288	We need to be really careful about the rivers and wetlands - they are dynamic systems. I'd
	advocate for sufficient buffer regions in zoning.
289	
290	Planned growth and limiting industrial business to Douglas County
291	Adopt the environmental chapter and impliment it! Enforce protection and sensitive area/land
292	Density, transit options, water restrictions, increase energy efficieency requirements
293	Good judgement
294	Allow some freedom to developers - with encouragement to protect natural resources, especially
	to get past zoning, etc.
295	Protection ordinances for our valued resources must be put in place and held to- granting a
	variance for everything elminates the effectiveness
296	Emphasis on muscle powered transportation infrastructure; Expand and connect current
	conservation preserves, parks and wild areas
297	
298	
299	The older buildings that used materials found locally such as walnut, limestone, etc are still the

	best construction we have in our city. start using and incentivising renewable energy on all buildings.
300	
301 302	Identify/set aside smaller, genuine pockets of resource areas and be willing to devote public funds to those while allowing freer development of less significant pockets of resourc area. Possible create a "natural resource" or "park land enhancement" fee
303	Possible create a material resource of park land emidneement rec
304	Protect the Kaw as a recreational source
305	
306	
307	Less reckless development
308	not sure
309 310	Protected corridor along river, wetlands, buffer zones Better land use planning, fewer parking lots
311	Stop building for awhile an fix our streets and parking lots.
312	Awareness to impact on native species, rivers, creeks, lakes, etc. Green energy initiatives. Promoting public and bicycle transportation.
313	Require a high level of scrutiny as to potential adverse impact to our natural resources particularly to sensitive areas such as watershed areas, north Lawrence, and north of north Lawrence.
314	Clean up the Kaw, limit chemicals on farms draining to the river
315	
316	
317	Open space - wetlands/river are special resources that are under utilized. Nice trail system like KU Biological Preserve north of airport and Clinton trails it would be nice to have some close to town, eg arboretum in West Campus, work w/ various group
318	Using more land undeveloped, when we should be filling in.
319	The importance of undeveloped natural aeas need to be recognized. The environmental and health contributions of these areas need to be recognized. More natural/undeveloped areas
320	Keep community aware of what we have - why we need to respct it. (ex. Type 1 soil). Work with other agencies to buy or setup programs to save/preserve natural resources
321	Water rationing; incenvitize small farms that grow food for humans; stop urban growth outwards completely; more prairies and Caegts in conservation easements; education about natural Douglas County from early age for students;
322	Continuting to encourage the placement of rural properties and land into trust to protect plant and animal species for generations to come.
323	Making it a priority in all development considerations.
324	Water conservation and breathability.
325	
326	
327	
328	Collectively agree to corred lands and waterways not available for development
329 330	Collectively agree to sacred lands and waterways not available for development.
331	
332	



333 Corporate responsibility in sustainable business practices, including building projects.

334	
335	Recognize the need to limit growth - we cannot continue to grow exponentially and still preserve
	our natural resources
336	I'd like to see us continue to care for our beautiful old trees and continue to plant more for the
	future.
337	Plant more trees/water conservation
338	
339	Develop vode to support the Environmental Chapter in comp plan, more land conserved for open space and agriculture
340	education what is at risk so steps can be taken to preserve and enhance.
341	
342	W 11 1 2 2 1 5 1 5 1 5 1 5 1 5 1 5 1 5 1
343	Work harder to support clean water efforts through groups like Friends of the Kaw.
344	prevent approval of development projects with high-density residential complexes; prevent and large-scale strip mall development with excessive impervious surfaces and more hotel space than necessary
345	Less emphasis on road building and more emphasis on maintaing what we have and on mass
	transit options. Tax incentives to those involved in local organic agriculture to ensure local food security in the future.
346	A review of current policies and make any updated changes that reflect the current times especially as it relates to water.
347	especially as it relates to water.
348	Ensure enough green spaces. Plan building that takes into account floods, maintaining wetlands,
349	not building in certain areas of flood plains.
350	Treat this issue like a high priority.
351	Treat this issue like a high priority.
352	Avoid big development projects, especially in floodplains and on farm land.
353	Integrating development into natural areas appropriately; less development in more sensitive
	areas; more development where there are fewer natural & cultural areas of significance
354	Reduce vehicle traffic
355	I don't really understand what c and d mean.
356	I don't know
357	
358	
359	
360	more paths and paths connecting them so people use them more
361	Keep recycling program! Make it easier to recycle electronics, etc. Right now too damn cumbersome
362	Fund the protection of all remaining native prairie sites in the county, protect historic woodlands,
	protect agricultural soils, develop with density and infill to limit sprawl, use less land, & to create
	a more walkable, transit serviceable city & county
363	Green requirements for new buildings - natural light, CFLS, waste
364	Groundwater protections from fracking, sand pits, and nitrate fertilizer infiltration. A tree
265	preservation ordinance with heavy penalties, removal permits, and replacement requirements
365	Clean up and utilize increase awareness

plants. Encourage landscaping that uses plants requiring less water.

Better erosion prevention and very limited use of herbicides and pesticides. More use of native

367 No heavy industrial parks!! 368 369 Connectivity between natural areas. Preserve natural areas in developments, incentivze preservation on private lands - more "Natural" parkland. Take steps to reduce sprawl. Mass **Transit** 370 I wish I knew what to say here, because it's quite important! Preserving resources is easier than regenerating them! 371 Placing too much emphasis on conservation will limit the amound of land that can be devoted to new commercial, industrial, and residential development. Market should dictate where development is located. 372 Placing too much emphasis on conservation will limit the amount of land that can be devoted to new commercial, industrial and residential development. Market should dictate where development is located. 373 28. Moving forward, what is the most important way the community can enhance its sustainability? 1 2 Creating more jobs so as to sustain its interests 3 4 5 we need to look at conserving our water uses 6 Ensure we utilize the best technology to enhance sustainability 7 Good Paying Jobs. 8 9 10 Don't base sustainability on econonmic and population growth. 11 12 Enhance economic development for with less and less jobs there is less and less community to 13 Emphasize sustainability rather than growth. Develop the concept of Optimal. 14 15

16 Control housing costs

- Provide good jobs for young people both high school & college grads 17
- 18 Focus on infrastructure and in-filling population. Focus on the blighted districts and stop building out on the edges. We'll end up with a hollow hole in the middle.

19 20

21 Water infrastructure; incentivizing affordable housing

22

23 By taking steps to decrease its reliance on fossil fuels.

24 Educational efforts.

25 26

27 Solar and hydroelectric power - more affordable options - enegy efficiency programs and resources - how-to / do-it yourself classes or information fairs - home tours



28 29	
30	Exactly what is a sustainable community???
31	Give up the current and past mindset, listen to the public. No community ever folded because they added to what they already had.
32	Support established local businesses in ways similar to how we throw money (tax incentives and other support) at large new developments, consider long-term consequences.
33 34 35	Encourage redevelopement and infill developement rather than sprawl.
36	continue to provide public transportaion, sustanible yards, housing and businesses- work with Douglas County schools KU to help teach sustaniblity to student body
37	Water and sewer and roads
38	Meet the needs of the people who are here, and not try to turn Lawrence into Johnson County of KC.
39 40	Water is/will be a huge issuewe need to talk about it more and educate people.
41	Promoting non-automobile transportation, preserving greenspace, denser growth not sprawl
42	Tromoung non dutomoune dunsportation, preserving greenspace, denser growth not spraw.
43	A very green building code, more dense zoning requirements, real money (instead of token amounts) for pedestrian and bicycle ways, and creative public transit
44	
45	buy local
46	stronger energy standards for new development. Create incentive for zero net energy buildings. Free and ubiquitous public transit.
47	
48	Think!
49	Don't know
50	
51 52	
53	
54	
	Enhance environment/natural
56	Support renewable energy options, neighborhood focused development, walkability/bikeability
57	Dump brown back
58	
59	
60	
61 62	Education and a good law enforcement-keep the drugs out-stop crimminalizing marijuana and
	support local beer makers
63	Catting businesses in town that now and warren and provide and burnfits
64 65	Getting businesses in town that pay good wages and provide good benefits Develop policies that promote creative approaches to development.
65 66	Develop policies that promote creative approaches to development.
67	
68	



69	
70	Use local resources and reduce trash output, more recycling
71	bike and walking paths, urban garden spaces,
72	Make it so everyone who wants it can use wind, solar, geothermal energy
73	
74	
75	Quality health care for the mature and education for the young.
76	Food security.
77	
78	
79	Don't allow developers to dictate what gets built and where. Keep them to the same codes and
	zoning laws that govern the rest of us.
80	Growth management.
81	Recycling, new housing that is energy efficient. Solar powered street lights.
82	Set up requirements to incorporate sustainable, green, environmentally friendly building
	practices and features in any new construction within the community.
83	
84	
85	
86	
87	
88	
89	More job opportunities
90	
91	Get citizens involved and enthusiastic
92	Build and develop in such a way to limit dependency of cars.
93	Disallowing GMO crops. Incentivizing green energy production at the household level.
94	
95	Encouraging recycling, home gardening and biking& Walking.
96 97	Don't let making money become more important than living in a sustainable, green space.
98	Appropriate policies and staff whose job it is to help monitor and be the voice for sustainability.
99	Encourage cycling and walking
100	I can't believe it took us until 2014 to get curb-side recycling through the city.
101	
102	Make the city more attractive economically while preserving its livability.
103	
104	Not destroy our wetlands, encourage organic agriculture.
105	More middle class jobs.
106	Build more densely and support walking, biking, and public transport.
107	By thoughtful use of existing lands, resources with progress for all Lawrentians.
108	
109	
110	It should provide a diversity of jobs and provide a safe, crime free environment
111	balance growth with preservation of unique culture.
112	
113	
114	encouraging of participation and making options easy



115	
116	make developers replicate the neighborhoods that people in older parts of Lawrence love
117	Promote diversity.
118	Using more permaculture-esque principles in its development.
119	Make Lawrence more accessible & bring in more businesses/jobs
120	
121	
122	Restrict roads
123	moderate development, keep things local and provide small business friendly policies and protections
124	
125	
126	
127	
128	not sure
129	
130	Renewable energy sources.
131	
132	I like the Douglas County Extension Center. They have gardening classes for people in all walks of life. I would like to see more opportunities for extension center.
133	Water usage, green building.
134	
135	
136	jobs
137	Encourage "green" building codes (specifically to commercial development). Find ways to incorporate solar projects (Solar Roadways).
138	
139	Improve what we do have. Redevelop and remodel. Don't allow unnecessary retail. Recycle. Grow local. Create new energy resources.
140	
141	
142	Stop playing to the pocketbooks of reckless developers
143	
144	
145	Very active recycling program, a campaign to prohibit littering directed toward KU students
146	increasing solar energy use and more efficient transportation, rewarding sustainability in
	arch/building/historic preservation
147	Make it the centerpiece in all aspects of our development.
148	Recyle, reuse, reduce (especially electronics)
149	
150	
151	
152	
153	Enact wise public policies to encourage sustainable practices: recycling, efficient transportation,
	open space preservation.
154	
155	
156	



- 157 Sustainability should be attained through the planning of access to utilities.
- 158 Not duplicating services and combining resources

- 160 Curbside recycling with glass. Not haveing a house on every 5 acre tract.
- 161 Attract and support entrepreneurship and employment opportunities.
- 162 Solar energy, wind turbines, & planting more trees... especially along 6th street and 23rd street.
- 163 improve walkabilty
- 164 a developed bike commuter system

165

- increase the incentives for the use and incorporation of alternative energy sources. Increase community food gardens.
- 167 Correct the tax base, where commercial and industrial taxes carry the homeowners, instead of the other way around as it stands today.
- 168 Community gardens and more alternative housing choices that lessen use of natural resources
- 169 Common sense
- 170 By encouraging sustainable building.

171172

173

- 174 Have good modes of public transportation and an employment base spread out within the community so that people can live close to work
- 175 Crack down on crime and reinstate homeless/unemployed into society.

176177

178

179

180 dredge Clinton Lake

181

- 182 n/a
- 183 Protection of water resources, i.e. lawn watering restrictions, investment in home conservation measures.
- Living in a community that is affordable without constant tax increases to support questionable projects that can be put on the back burner.

185

- 186 Plan
- 187 More industrial business

188

- 189 Improve alternate modes of transportation besides automotive.
- 190 using/converting to renewable energy sources
- 191 Make sure that whatever actions are made that we are able to sustain the community, the nature and livability of the area.
- 192 Recognize that sustainability is not just about food, but all aspects of life and business.
- 193 self sustaining homes and businesses
- 194 enforce better insulation codes to reduce energy use, improve recycling
- 195 More renewable energy deployment and more locally grown food sold in Lawrence

- 197 Less apartments, and more homes
- 198 Densify the city, increase public transit, create a quality system for bicycling, increase

sustainability standards for new works of architecture - take advantage of the architecture school's presence 199 200 Tax the hell out of products that waste our natural resources, e.g. anything "disposable." 201 Encourage environmental building, sidewalks, walking & cycling 202 Secure a reliable water supply. County regulation of non-agricultural uses. Not a major city concern. 203 204 energy efficiency of renovations, new construction. recycling of old materials 205 making recycling easy especially paint, pesticides etc 206 Focus on resources for youth and families as well as the rapidly increasing senior/retired populations. 207 208 209 Continued support for greener transportation options including public transportation and improved paths for biking and walking. 210 Protect and secure the water supply (Kaw and Clinton Lake). 211 See my answer to question 27. 212 213 Economic sustainability 214 215 recycling. better power options. 216 217 Work toward the transition from the automobile to walking, bicycling and public transportation 218 219 Get off the gas pump! Encourage the use of alternative fuels. Set an example by committing to replace city vehicles as they break down with alterative-fuel, electric, and non-motorized vehicles. 221 222 Educate people, especially about water. Why water your lawn when rain is prevalent? 223 224 Wish I knew 225 Planning! 226 227 228 Quit gobbling up prime farmland and wetlands. We could be the truck farming hub for the midwest in that part of our culture was protected and enhanced 229 Up number of community gardens, focus on repurposing/remodeling vacant/abandonded houses and old buildings (would really like to see some "re-birth" in East Lawrence (reduce Hispanic gangs and meth!!) 230 Encourage "Buy Local" 231 Provide local employment to decrease commuting, provide better retail options. 232 Increase the availability of jobs



234

base and helps everyone

recycling bins for all houses?

233 Don't put so many road blocks up for new business to come into town. Jobs create a bigger tax

Make recycling easier. How about recycling dumpsters for all apartment communities and

235	
236	Continue to support education and the arts. Promote lakes and build more trails.
237	eat more local fruits and vegtables
238	
239	Regulate large commercial/industrial development.
240	Make Lawrence less dependent on cars.
241	create jobs so people can work and live here
242	Having a PLAN!
243	Allow wholly modern buildingsarchitecture and featuresto coexist with historic buildings.
244	Increase public awareness of sustainablity programs and plans
245	More recycling options downtown and on parks. More solar panels
246	promote biking and walking, recycling
247	Supporti recycling, property taxes discourage maintenance of older properties and those of lessor income
248	Focus on enhanaing what we already have, our strenghs
249	Employment opportunities. Balanced tax base
250	Focus community on value of sustainable energy development
251	Preserving opportunities for economic development that matches the desire for amenities
252	Protect/Improve aging area of city
253	Reduce care travel within and in/out
254	
255	
256	Higher quality jobs, few big industry, promote downtown, tax breaks/incentives for local business owners
257	Maintain a growth pattern that encompasses the current diverse and creative bedroom community feel.
258	Things like complete streets - arts- to continue to attract people because they want to live here
259	Slow traffic by not expanding streets - encourage more gardening for food
260	Recycling. As a renter I have to cart it all somewhere else and this is after findinf someplace in my small apartment to collect it all.
261	Empower minority voices, promote amenities like Lawrence Public Library and Martin Park, Prairie Park
262	Job growth culture enhancements
263	Jobs
264	Urban farming and communal gardens, supporting local bus, creative affordable living
265	

- 267268 Provide jobs and good homes, keep taxes low
- 269 more light industrial activity
- 270 Support local energy, food, and fuel initatives
- 271 save our soil for food production and protect the water table by limiting industrial use of water for irrigation
- An understanding that economic development is important for residents to live in the lifestyle they desire. This means all agricultural land cannot be preserved.
- 273 Increasing employment opportunities. Preserving historic sites and values. Providing more green space.
- 274 Provide good leadership and listen to people



- 275 By attracting businesses
- 276 More high paying jobs

- 279 preserve options to growth, adoptability of the overall infrastructure
- 280 Energy saving for exterior lighting. Conservation of water usage
- 281 more affordable housing, more jobs; more & better cared for (as city responsibility) sidewalks, more attention to older parts of town, connected trails
- 282 Keep this an interesting, stimulating, enjoyable place to live

283

- 284 Stop giving away the store to every developer. AND, charge realistic development fees to new projects
- 285 Tell the world what lawrence can offer.
- Don't get locked into one policy mantra. develop policies that allow flexibility and problem solving options. Civic leadership and staff should put themselves in a position to consider scarce development projects that can improve the area and create jobs

287

- 288 Get a vision, stick to it. Focus growth wisely
- 289 good clean jobs that pay well
- 290 Planned, managed growth
- 291 Get people out of their cars and walking on bikes. ROAD DIETS!
- 292 Reliable bus route to KC; require xeriscaping on all city land; affordable inter-generational housing
- 293 Affordable housing, jobs
- 294 Apply incentives
- 295 Slow our fringe growth I don't believe more apartme complexes at the outskirts of town is beneficial. Increase public transit opportunities. Support initatives such as recycling/grey water for landscape, etc.
- 296 Qualitative development and increased green space.
- 297 Concentrate on basic nfrastructure improvements generally well paying local jobs, affordable housing for workers including inclusionsary zoning and accessory housing
- 298 More bike trails = less car and destruction of roads and area
- 299 RENEWABLE ENERGY
- 300 Ask more open ended questions on this survey
- 301 More bike stuff
- 302 Profound incentives that demand profound preservation methodologies
- 303 Stop building highway through wetlands
- 304 Since we have so many elementary schools tie in recycling/sustainability to each school

305 306

- 307 Access on affordable housing for families and households and transitional living focus on our low income & seniors
- 308 community involvement
- people need to have decent jobs with livable salaries and safe affordable housing in Lawrence, with appropriate amenities and schools in their neighborhoods
- 310 Allow people to be less auto dependent by making it safer and more efficient to do something else

- 312 Focus on ecological and environmental impact of all development.
- Require development & proposals to demonstrate sustainability long term and improve the quality of the area. Refuse to approve growth for growth's sake proposals.
- 314 capitalize on the recycling, solar panels on city / county buildings

- 317 single-stream recycling (and availability of trash/recycling around town). Denser, more efficient growth. Bike/trail system
- 318 We need another outdoor swim facility. This is obvious if you drive by pool downtown in summer.
- 319 Move to support less polluting energy sources in autos and other energy sources. Support alternative energy and move away from traditional fossil fuelage, support solar, geothermal, walking, biking
- 320 Keeping creative, productive people and businesses here! Use its unique agricultural environments to become a "showcase" of what innovative people can do with great soils, decent climates and access to markets
- 321 Stop growing the city! Stop driving & owning CARS. Energy audits and deep energy retrofits for all houses & businessees
- Historical architectural presrvation. Preserving/Including green space in new development site's and in remodeled neighborhoods (including the Warehouse Arts District)
- 323 Supporting education and training, integrating bicycle pathes into the everyday life of Lawrence, widespread organic farming, leaving room for green spaces,
- 324 Community gardens and agriculture.

325 326

327 328

- 329 Protect water supply, not grow beyond water supply.
- Jobs are always an issue they are all over the country, obviously. I make my living doing 2 jobs.

 Am self employed as I couldn't find a regular full-time job. Not unusual anywhere in the U.S. right now
- 331 Allow market forces to dictate without artificial restrictions being imposed

332

Appropriate infill projects. Planned growth that promotes primary jobs. Attracting high-tech firms that require a variety of employee levels

334

Look to other communities that are leading the way, make it a priority, stop letting enormous apartment complexes into the city

336

- 337 To maintain a diverse and welcoming culture
- 338 Continue its unique character offering a quality of life very few communities can match
- 339 Create & maintian walkable neighborhoods close to employment
- ensuring reasonable green building codes/preserving green space/trees and encouraging recycling become a part of our community without pricing out new development.

- 343 Protect and preserve our water and soil resources! Educate!
- 344 maintain/increase agricutural use; increase incentives for solar energy and other environmentally

- sustainable energy
- 345 Create a outer belt/limit for growth and maintaining natural and agricultural areas.
- 346 Grow the city using smart growth strategies, good public transportation, density, connectivity

348 Understand ecology and integrate into planning. Support local food and businesses, creative reuse, support alternative energy, recycle.

349

350 Community gardens/kitchens.

351

- 352 Consult citizens more openly about large construction projects.
- 353 Not getting caught up in the moment; see where all proposals fit into the long term picture
- Reduce waste created by built environment by implementing real green strategies, not just "LEED-ish" checklists
- 355 Recycling, more solar and other green power technologies.
- 356 I don't know

357

358

359

- 360 build up not out
- 361 Community engagement (like these meetings) as town grows. Do not let developers have the upper hand on how neighborhoods develop
- 362 Develop dense, walkable neighborhoods, provide energy efficiency assistance
- 363 Extend recycling services to new developments, especially apartment buildings on west side of town
- Think and plan for ECOLOGICAL sustainability, NOT sustainable development or sustained growth (both of which are impossible on a finite planet)
- 365 Protect and increase connectivity and diversity
- 366 Use locally grown foods. Find ways to produce electricity that relies less on coal.
- Waork with the neighborhoods that are involved instead of trying to push a preplanned agenda for developers. Working together will work smoother in the future.

368

- 369 Be more selective with types of development. Be mindful of destroying native habitats. Educate the public on various aspects of sustainability. Community gardens walkable neighborhoods and hike lanes
- Working together and coming to consensus to grow mindfully, knowing that good growth is important- we do need to attract commercial and industrial business to enable use to do other things we want to do.
- We need to grow our tax base. A more prosperous community will lead to higher tax revenues, which will provide more public resources to spend on parks, open space, and conservation.
- We need to grow our tax base. A more prosperous community will lead to higher tax revenues, which will provide more public resources to spend on parks, open space and conservation.
- Broadening our decision making, codes, etc to embrace green methods, thinking long-term, supporting grass roots efforts already in the community.

29. Are there things about Lawrence/Douglas County that you really like and would like to see more?

1 more small shops. Mass Street used to be interesting, now it's just bars and restaurants.

2	downtown
4 5 6	the mix of people & ideas that KU brings to Lawrence No
7 8 9	more family entertainment; miniature golf, drive-in theater, etc. KU involvement with the community. Supporting social services, volunteering, fundraising, inviting families to enjoy KU events.
10	
11	
12 13 14	Be a community that allows the people therein to reach their economic potential. Medium sized community, college town, up to now, good educational system and city amenities
15	
16	festivals, fairs, community things for all citizens.
17	Pretty accepting and inclusive. I like to see new local businesses open up, such as coffee shops & bike shops
18 19 20	Majority of townsfolk are friendly and engaging. Open minded and willing to try new things.
21 22	
23	Excellent parks, good schools, strong sense of community and shared destiny.
24	More commercial and industrial development, which will create new jobs and economic development opportunities.
25	
26	
27	Art, Art, and more art - the more I see the more I want. Final Fridays should be all incompassing! All retailers should have a resident or monthly featured artist and provide refreshments and a social atmosphere.
28	
29	
30	The availability of KU
31	Stand behind the claims already made, do not make it so hard for homeowners to renovate their homes and stop passing on the taxes to the public when the new businesses can afford them.
32	The thriving arts community has been a true pleasure the past few years, but my most favorite
	thing about this community is the amount of outdoor recreation it offers. It would be nice if, for example, sidewalks were maintained and kept clear.
33	I really like Clinton Lake and I really hate the idea of a convention center/hotel or other commercial uses there. I would like to see the type of trail system that Clinton has happen along the south bank of the Kansas River.
34	
35	
36	I love the flowers and sculptures downtown, I love the stores downtown and the different kinds of classes offered by the parks and rec
37	Love the airport. Would like to see runway 15/33 extend to 7,000 feet someday.

38 Parades downtown! We've got the cutest Downtown in the world, I'd like to see another high

wheel bicycle parade. 39 Love the efforts being made to improve our community from a health standpoint. Would love to see us qualify as a Blue Zone. 40 41 Downtown, parks, walking paths 42 43 In spite of all my bitching, Lawrence is still a good place to live (and needs to protect that). Even the bad guys wear white hats. 44 45 Pedestrian and bicycle activity. Families walking. 46 Political activism. Unique local services that cultivate larger markets. 47 48 49 Not really 50 51 52 open space protected thru conservation easements. 53 54 55 Taking care of what we have 56 community events, support of the arts and education, parks and rec 57 Connected paths = connected people 58 59 60 61 62 Churches Chicken 63 The nurturing and encouragement of local agriculture is great. Let's see nurturing of back yard agriculture (gardens, chickens, beekeeping) and. Let's see reductio of herbicides and pesticides in residential lawns. Education is everything. 64 The rural-ness of Douglas County be supported and valued 65 I like our downtown, our parks and our great neighborhoods. I would love to see the Arts District expanded and become a place that draws art lovers. 66 67 68 69 70 Mass Street-like places 71 72 Mix of history, culture, diversity, innovation 73 74 75 Why assume "more" is good? If I like Downtown Lawrence, why should more of it be good. Basically, the things that you can only find here, the things that make this place unique. To do that you have to support the PEOPLE that do/make those things. 77 78

79 I like the historic nature of our city and county. I would like to see more developments like the

	Poehler Lofts.
80	Healthy existing neighborhoods and commercial districts.
81	High end restaurants
82	Yes. I like the idea of community gardens, and would love to see a food park developed here in Lawrence, something along the lines of the Beacon Food Forest in Seattle.
83	
84	
85	
86	
87	
88	public art sculpture and historical preservation
89	Band Concerts, Farmer's Market
90	
91	Yes, community spirit
92	Many things I like, too numerous to mention
93	
94	Interest in sustainability
95	More community activities and festivals.
96	Effective trails within city limits. More community gardens or green spaces
97	
98	Businesses that are responsible, local, aesthetic, generous, good employers, contributors.
99	
100	
101	
102	I like the way the city/county work together to preserve what we have while endeavoring to
	improve our opportunities for the future.
103	
104	I love the environmental diversity and those who protect it. I would love to see more organic agriculture and educational developements
105	very friendly
106	Lawrence Art Center, library, youth sports complex, parks, outdoor activities, downtown shops, neighborhood gardens, farmer's market
107	Jazz offerings.
108	
109	
110	mine manule
111 112	nice people
113	
114	the size of the communities; the variety of the communities
115	the size of the communities, the variety of the communities
116	
117	Cultural and architectural diversity.
118	I love final fridays. I think the Free State Festival looks very interesting and am excited to see it.
	like the Art Walk. I like the bike path in East Lawrence and I love the levy pathway and Clinton



119 Clean, well kept neighborhoods & parks

121	
122	Downtown has been very successful as well as the Prarie Park nature center and the Bouroughs Creek trail
123	
124	
125	Yes! Natural beauty, trees, walking paths and trails
126	6 Free 1 1 1 1 1 1 1 1 1 1 1 1 1 1 1 1 1 1
127	
128	not sure
129	
130	Bike friendly areas.
131	
132	I want to see more community computer classes.
133	The state of the s
134	
135	
136	
137	Small, local businesses, preservation and promotion of historical areas/information.
138	Smally local sasmesses, preservation and promotion of motorical areas, information
139	Grocery stores where needed and of moderate size.
140	Grocery stores where needed and or moderate size.
141	
142	More neighborhood access to locally-grown, fresh produce and more community gardens
143	more neighborhood decess to locally grown, fresh produce and more community gardens
144	
145	More owner-occupied residences in the older neighborhoods around KU.
146	interest in becoming a "Food Hub" and increasing sustainability in action and advocacy
147	Spread the public arts program throughout the community and county, not just Mass St.
148	Community-wide events that bring us together (e.g., July 4th).
149	community made events that simily as together (eigh) sary rang.
150	
151	
152	
153	The ability of the commissions to work in a non-partisan way for the betterment of the city and county.
154	
155	
156	
157	Personal property rights.
158	Our efforts to maintain good asthetics on our buildings, public areas and enhancements
159	
160	City expanding our infrastructure in an responsable way. Waste water and potable water treated
	in a green way.
161	Of course! It is a fabulous community. I would like to see more of everything. Downtown should
	expand to the other side of the river, up 9th Street and all the way down 23rd.
162	I like downtown, the bike/walking trails, & dog parks.
163	embracing the unique population and continued value of the arts
164	trails like the Burroughs Trail, expanded programs like Common Ground



165	
166	I love the diversity and would love to see more cultural centers.
167	Retail options.
168	The downtown, old west Lawrence and KU are all unique sub-areas with their own individual culture. We need to create the same unique feel to areas of new construction.
169	
170	It's character.
171	
172	Preserving vistas and great views of lands. More access to Kansas River
173	
174	
175	I really like the free Holcom Recreational Facility. I'd like to see more improvements to it.
176	
177	
178 179	
180	
181	
182	n/a
183	Like the ability to transition from urban community to rural landscape in a few minutes.
184	zine the ability to transition from aroun community to rarahanascape in a few minutes.
185	
186	
187	more industrial for workers in this area
188	
189	
190	
191	Artwork and protection of culture.
192	
193	love the historical homes, farmers market, art, south park activities
194	
195	Downtown restaurants, historical signs
196	
	parks, trees, more city sponsored activities (downtown festivals/concerts)
198	The communities overall attitude, farmers' markets, somewhat dense residential neighborhoods (older part of town).
199	
200	
201	Our parks system is wonderful!
202	Keep current landscaping and tree requirements, don't expand upon.
203	
204	saving the old buildings in east lawrence. ensure new construction blends with existing
205	neighborhood
205	Green spaces
206	Expanded library resources across the countysatilite libraries
207208	Focus on family neighborhoods, farmers markets, small businesses
200	, -



- Yes more small and independent/start-up businesses. A true market economy would work well here.
- 211 More diversity of businesses, housing, etc.

- 214 Concern and support for people in great need. Support & honoring of arts and history. More support/interest in ALL neighborhoods
- i love our community. continue to be open minded to alternative forms of transportation and the wellness of our community.

216

217 The variety of cultural opportunities, music, art, drama, history. Also the variety of architecture both public and private.

218219

The bus system here is astonishing for a small midwestern city. More comprehensive coverage would be fantastic--longer hours and Sunday routes would be just great.

221

222 Farm markets. Open farm visits in fall. And of course a few in-town dog parks.

223

- buildings and new businesses building in styles that fit the surrounding residences and old feel of Lawrence
- 225 More bus service! Let's cut down on the number of cars that need to be on the streets.

226227

- 228 More maintenance free neighborhoods for seniors
- 229 I think the shops in North Lawrence are great. The Lecompton community has really pulled together in the last 2 years through PRIDE. I would like to see help from Douglas County to remodel the community building
- 230 Outside dining, Emphasis on Quality of Life
- 231 Diversity of culture, but need much more.
- 232 The friendly atmosphere and the diversity of the culture.
- I would like to see more blue collar jobs in the area. I would rather not have to have so many of our residents drive to Topeka or KC to work. Keep the jobs local.
- 234 Community partnerships, like those between non-profits, churches, government agencies, schools, universities, and other groups.

235

- 236 Cultural events programs
- 237 the Burroughs trail, garden sites, original townsites neighborhoods revitalized

238

- 239 I love living in a college town, access to Clinton lake and the river and our downtown.
- 240 I like the people, who are public spirited, kind, and intelligent. They are here for the long haul.
- i like the theatre Lawrence, the lied center I like the museums see the cultural activites such as the mexican fiesta by St. Johns
- 242 I would like to see Lawrence development be driven by smart thinking not developers.

- 245 N/A
- 246

- 247 More public transportation to KC and Topeka // When I first came to Lawrnece one could take a bus to Royals games
- 248 active downtown, arts scene, COMMUNITY EVENTS
- 249 Infill development that fits in w/ the existing character of the area
- 250 Again Waterways are vastly under-appreciated Kaw and Clinton
- I think a major change is coming with regard to technologies and education. We need to be able to retain our workforce and our communty as technology advances. Without an infrastructure for this we will lose opportunities.
- 252 large scale development
- 253 Development of more parks along rivers

- 255 Unique business and art throughout the city and county
- 256 Parks, activities, small business
- 257 More walkability with a creative (art) music or economic noodles
- 258 Caring people good government
- 259 Green space! Organic (grass roots) community events
- 260 It has a sense of place and a sense of community that I'd like to see maintained. I love all the old houses so ensuring their protection and perhaps some incentives to help owners maintain and rehab them would be nice.
- 261 Wetlands
- 262 Community activities, cultural & arts @ LDC & LHDS
- 263 I love the new focus on arts and commerce.
- 264 Unique local businesses

265266

267 Garden areas - community

268

- 269 like active downtown area. Final Fridays
- 270 Local farms
- 271 open spaces, protection of the urban core
- 272 The sound planning that has taken place over the years
- 273 Downtown Lawrence is quite charming and it would be carried throughout the city. Many communities in Douglas Co. are unique & charming & should concentrate on that.

274

275

- 278 employment opportunities
- 279 More variety in restaurants! Like seafood. More police and first responders
- really great job with city landscaping, benefits to small businesses
- 281 ethnic diversity
- Parks & Rec. does a good job. Most of the county is rural-agricultural. Farmers markets are a big hit.
- 283 More enforcement to clean up blighted areas, roundabouts at major intersections, buses
- 284 Excellent city airport, nice riverfront
- Everything appear's to be fairly well balanced in all areas, more growth tell the world what lawrence can offer.
- 286 more diverse employment opportunities in Lawrence and Douglas County, I want Lawrence to

- become a FREE STANDING city.
- 287 I love how we support local businesses
- We are fortunate to have a friendly, walkable downtown where there is access to arts events, historic places and places to meet friends, enjoy a meal, etc. We just need to be sure whatever other growth we have does not detract from that.
- 289 historic preservation
- 290 Community Planning. Health policies. Following Complete Streets
- 291 Open space, outlying farmland, quirky neighborhoods, public art
- 292 Festivals, Parades, Art Walks
- 293 Preservation of open green space and farmland. Also, opportunities for input is great and important
- 294 More positive proactive growth its inevitable so why not structure it to be more positive
- 295 Support small local businesses. Continued connection of community to the university

- 297 less gentrification that not all residents can afford. More emphasis on affordable has have enterprenueal approval and encouragement of local business that cultivates Lawrence such as good wages like Freestate Holdings
- 298 Bike trails & outdoor activities, live bands
- better access to the river and across it for exploring, pedestrian bridges. preserve existing affordable housing around downtown
- 300 Keep the downtown pool open til midnight once a month in the summer time
- 301 More bike stuff
- 302 Genuine high-quality museum development
- 303 Small family owned businesses
- 304 community gardens, school gardens

305 306

- 307 green space focus even more on local artists, musicians, creativity that is our not manipulated by corporates for their own interests
- 308 local small businesses
- 309 variety in neighborhoods
- 310 More Multi-use paths connection, downtown like development

311

- The focus on controlled, well planned growth is important. (To avoid an Overland Park type disaster)
- 313 It has good urban qualities but tries to maintain its rural roots and character.
- 314 Downtown Lawrence,

315 316

- 317 I like art, music, historic work at current level. More outdoor (bike/walk trails!)
- 318 Vibrant downtown extremely important

- 320 More cooperation w/ county-city-university. The great restaurants w/reasonable prices
- Public natural areas, Kaw River, Unique neighborhoods, bike paths, community orchards, small farms that produce local foods
- Parks & walking trails. Improvement of the appearance of the North Lawrence corridor as it leads into downtown, before you cross the bridge
- 323 Love downtown with its mix of arts, film, dining, library.



324 325 326 327	Neighborhood schools.
328 329 330	lower speed limits when there are no sidewalks, 5 to 10 mph City-maintained parks and trails.
331	Variety of restaurants is here. Would like to see more variety encouraged. For example, encourage an Elephant Bar franchise to open a store here, a Red Robin to open here, etc
332 333	Recreation opportunities. Biz dvlpmt projects that are happening around the downtown core. Warehouse Arts District.
334 335 336	The arts are strong and the local food system is strengthening - these are positives
337	Downtown events. Dog days. JoCo buses
338	Planning development well with conseration for transporation, integrating unique character, quality of construction, green spaces. Following the plan and not allowing developers to change the agreed plan.
339	Bike/pedestrian facilities, outdoor swimming opportunities, neighborhoods with porches and alleys, newer commercial areas that are well designed and landscaped
340	Shifting to a more community/walking/biking friendly environment. If i wanted JoCo, i'd have moved there.
341 342	sad
343 344	I think I've mentioned them all - food growers, arts, history, outdoor recreation
345	The town and gown relationship and the business opportunities it creates. The close proximity of natural areas. The abundance of locally grown food. The emphasis on health and outdoor fitness opportunities. Parks to gardens. The healthy downtown.
346 347	Keep increasing the arts & culture. Keep downtown growing and prospering
348	We have folks in city government working toward more sustainable practices. We support our heritage. We are integrating arts and culture into our community even more.
349	
350	N/A
351	
352	The downtown, cultural resources although we could use more, senior services. More downtown events that let people from here and elsewhere enjoy themselves
353 354	Yes! The ability to experience natural rural life then engage in culture w/ a worldwide perspective. Protect that.
355	perspectively rotest that
356	More events at KU and The Lied Center and downtown, more festivals, concerts, etc./ more retai shopping options / more restaurants / more parks - green space / more jobs
357 358 359	
360	food and arts

- 361 I've said it all! Lawrence rocks! Keep it that way.
- 362 Trails, stream restoration, historic preservation
- 363 Like the community gardens! Would love to see some outside of downtown
- Our open-mindedness and sense of inclusion, our agricultural heritage, our participatory democracy
- 365 More community arts events
- Newer sidewalks are very good. Sidewalks should be improved in the neighborhoods around the University.
- 367 Community college/trade/tech school. Research facilities not industrial parks.

- Love the diverse makeup of people. Love the rich history & the impact of the university on the town. Locally owned stores & restaurants great parks & roadside landscaping
- 370 Lawrence/Douglas County is really beautiful. I love that we can still see the stars at night, and that it's to walk and bike and enjoy being outdoors. I also love the cool architectural projects undertaken by Dan Rockhill's classes, etc. Green building.
- 371 Growth of retail choices that will improve our retail pull factor. Excited about future projects, which will help me spend more of my money in the community.
- 372 Growth of retail choices that will improve our retail pull factor. Excited about future projects, which will help me spend more of my money in the community.
- 373 Smart, fun people, easy access to outdoor public spaces, more color, less beige, compassion towards people who are disenfranshised.

30. Are there things you don't like and would like changed?

- 1 more small shops. Mass Street used to be interesting, now it's just bars and restaurants.
- 2 23rd street

3

- 5 we're not an industrial hub so less emphasis on industry and more emphasis on creating white collar employment
- 6 No
- 7 Yes, the sidewalks in my neighborhood are very dangerous. The kids and I trip at least once on every walk

8

10 Too many small National chain retail stores.

11

- 12 Don't stifle entrepreneurship. Better bike and ped transportation options. This is improving.
- 13 Too much suburban sprawl. Public transportation could be much better (including connections to other cities in Kansas and Missouri.

14 15

- 16 Why continue to hand out money to special interest groups when the budget is suffering. Let the citizens support what they want to have.
- 17 Still quite a few vacant strip mall locations although that seems to be decreasing.
- 18 Less big power brokers of developers influencing path forward -- the Fritzels, Schwadas, Comptons, etc.

20 21	
22	
23	Spawling development dominated by fast food restaurants. This reinforces sedentary living and poor diets.
242526	Reversing the perception that Lawrence is hostile to new development and growth.
27	I want more sidewalks and better lighting in all areas of town. Just to keep everyone safe - possibly build better pedestrian areas around 23rd street and lowa (Iowa is pretty good between 23rd and 15th).
28	
29	
30	Small groups driving what we do
31	Quality and delivery of water is terrible, need more law enforcement personnel and more facilities for them, need a bigger and better animal shelter, quality and maintenance of roads are terrible, need more community facilities for indoor sports, need mor
32	The community remains focused on the individual driver of automobiles. Many close calls with drivers who just don't see walkers or bikers make me want to see enforcement of existing crosswalk laws and etc.
33	I'm afraid of letting residential developers gobble up land to build cheap housing. We should incentivize redevelopement in existing neighborhoods. Redbud lane area for example. This area seriously needs some attention.
34	
45	
35 36	another grocery store on the east side of town
35 36 37	another grocery store on the east side of town The police state mentality, the big government mentality, the LPRs and other warrantless invasions on ordinary citizens
36 37 38 39	
36 37 38 39 40	The police state mentality, the big government mentality, the LPRs and other warrantless invasions on ordinary citizens I'd like some doctors to move back toward downtown. Why do they all have to be on Wakarusa? I don't like the plethora of unhealthy restaurantsthere are more going up all the time.
36 37 38 39 40 41	The police state mentality, the big government mentality, the LPRs and other warrantless invasions on ordinary citizens I'd like some doctors to move back toward downtown. Why do they all have to be on Wakarusa?
36 37 38 39 40 41 42	The police state mentality, the big government mentality, the LPRs and other warrantless invasions on ordinary citizens I'd like some doctors to move back toward downtown. Why do they all have to be on Wakarusa? I don't like the plethora of unhealthy restaurantsthere are more going up all the time.
36 37 38 39 40 41 42	The police state mentality, the big government mentality, the LPRs and other warrantless invasions on ordinary citizens I'd like some doctors to move back toward downtown. Why do they all have to be on Wakarusa? I don't like the plethora of unhealthy restaurantsthere are more going up all the time. Sprawl! Westside of Lawrence is pretty awful. Government decision making is pathetic. A handful of developers and Chamber-types run rough shod over common sense. City staff and elected officials seem incapable of gathering data, expert
36 37 38 39 40 41 42 43	The police state mentality, the big government mentality, the LPRs and other warrantless invasions on ordinary citizens I'd like some doctors to move back toward downtown. Why do they all have to be on Wakarusa? I don't like the plethora of unhealthy restaurantsthere are more going up all the time. Sprawl! Westside of Lawrence is pretty awful. Government decision making is pathetic. A handful of developers and Chamber-types run rough shod over common sense. City staff and elected officials seem incapable of gathering data, expert
36 37 38 39 40 41 42 43	The police state mentality, the big government mentality, the LPRs and other warrantless invasions on ordinary citizens I'd like some doctors to move back toward downtown. Why do they all have to be on Wakarusa? I don't like the plethora of unhealthy restaurantsthere are more going up all the time. Sprawl! Westside of Lawrence is pretty awful. Government decision making is pathetic. A handful of developers and Chamber-types run rough shod over common sense. City staff and elected officials seem incapable of gathering data, expert opinion, and then analyzing options, before acting. too much traffic. Bring on the SLT and don't have any stoplights on it. People will stop; we don't
36 37 38 39 40 41 42 43 44 45	The police state mentality, the big government mentality, the LPRs and other warrantless invasions on ordinary citizens I'd like some doctors to move back toward downtown. Why do they all have to be on Wakarusa? I don't like the plethora of unhealthy restaurantsthere are more going up all the time. Sprawl! Westside of Lawrence is pretty awful. Government decision making is pathetic. A handful of developers and Chamber-types run rough shod over common sense. City staff and elected officials seem incapable of gathering data, expert opinion, and then analyzing options, before acting. too much traffic. Bring on the SLT and don't have any stoplights on it. People will stop; we don't have to force them.
36 37 38 39 40 41 42 43 44 45 46 47 48 49 50	The police state mentality, the big government mentality, the LPRs and other warrantless invasions on ordinary citizens I'd like some doctors to move back toward downtown. Why do they all have to be on Wakarusa? I don't like the plethora of unhealthy restaurantsthere are more going up all the time. Sprawl! Westside of Lawrence is pretty awful. Government decision making is pathetic. A handful of developers and Chamber-types run rough shod over common sense. City staff and elected officials seem incapable of gathering data, expert opinion, and then analyzing options, before acting. too much traffic. Bring on the SLT and don't have any stoplights on it. People will stop; we don't have to force them. development community domination of planning process.
36 37 38 39 40 41 42 43 44 45 46 47 48 49	The police state mentality, the big government mentality, the LPRs and other warrantless invasions on ordinary citizens I'd like some doctors to move back toward downtown. Why do they all have to be on Wakarusa? I don't like the plethora of unhealthy restaurantsthere are more going up all the time. Sprawl! Westside of Lawrence is pretty awful. Government decision making is pathetic. A handful of developers and Chamber-types run rough shod over common sense. City staff and elected officials seem incapable of gathering data, expert opinion, and then analyzing options, before acting. too much traffic. Bring on the SLT and don't have any stoplights on it. People will stop; we don't have to force them. development community domination of planning process. Ignoring land-use plans

54	To like to see us consider a different political process in which we have a consistent mayor rathe
	than a revolving door
55	Development of northwest Lawrence
56 57 58	Disoraganized road construction projects I don't like the constant handouts to the already wealthy developers. Businesses should shoulded their own risk, stop socializing the risk while privitizing the reward.
59	and the same of th
60 61 62	Stop giving away tax breaks to the Fritzels & Comptons & etc.
63 64	Developers make ugly neighborhoods. Developers are making downtown more ugly. Too much expansion - stop doing it The sidewalks are mathetic we must improve them. Treffic intersections dongerous for
65 66	The sidewalks are pathetic, we must improve them. Traffic intersections dangerous for pedestrians and bike riders.
67	
68	
69	
70	
71	
72 73	Too many tax incentives for big developers without requiring something in return
73 74	
7 5	I have never understood why we pay our school teachers less than they do in the surrounding towns and areas, e.g. Blue Valley Schools. Raise teacher pay. WE lose good teachers because of low pay, and quality education is essential to a town.
76	Yes, development of prime agricultural property for industrial and/or retail or uses other than agriculture.
77	
78	
79	Most of the sprawl west of Kasold is the same old humdrum development that you can see in Anywhere USA. Get back to square blocks with alleys.
80	New unneeded subdivisions and commercial centers that sap the economic vitality out of older neighborhoods and commercial districts.
81	Bad sidewalks and streets in some neighborhoodsseems like East and North Lawrence never
0.3	get repaired.
82	Although I like the fact that we have a hazardous household waste center, I wish we didn't have to call ahead and make an appointment. I wish we could just come during hours of operation
	and drop our stuff off.
83	
84	
85	
86	
87	Property taxes are out of control
88	I hate roundabouts!
89	
90	

91 92	Negativism by some citizens at public meetings or in media Slightly off subject but really not - get rid of our poor, regressive, anti-KU, State Governor.
93	Siightly on Subject but really not - get no of our poor, regressive, anti-ko, State Governor.
94	Low wages
95	Over building
96	The restrictive ideas about where art should and should not be and what is or is not art.
97	The restrictive lideas about where art should and should not be and what is or is not art.
98	Ugly businesses, like some of those on South Iowa (Payless Furniture) that pull our community
99	down while not contributing anything. Walkable sidewalks everywhere!
	Stop building unnecessary huge buildings downtown. Stop allowing so many track homes and
100	
101	large apartment complexes to be built in West Lawrence. More varied types of housing.
101	I'm concerned about growing blight and crime. Lawrence is not as safe as it was
102	I'm concerned about growing blight and crime. Lawrence is not as safe as it was.
103	de atuación a the a continuada
104	destroying the wetlands
105	Name to a way of any with the fact to the west Too any dependent. Also a select system that leave
106	Maybe too much growth too fast to the west. Too car-dependent. Also a school system that loses
407	its best teachers due to low pay.
107	Rampant commercial development, including housing
108	
109	
110	Loss religions on developments determine the londerness of the gree
111	Less reliance on developers to determine the landscape of the area
112	
113	situation anneaes to be favoring cortain builders, monthly utilities rates increase, influence of
114	city often appears to be favoring certain builders; monthly utilities rates increase; influence of
445	trends instead of what may be the best solutions to issues or concerns
115	and off that are described and all and be all forces bank as by Providence
116	get off that sports are the end all and be all for anybody who lives here.
117	The way that a few people own so many properties, rent them out and then don't keep them up
440	and the way that a few companies keep getting all the new construction bids.
118	I really hate that we lost the Wetlands.
119	More even distribution of basic shopping & other necessities (gas, groceries, etc)
120	
121	The state of the s
122	There should be a walkway/pedestrian mall along the south side of the river
123	23rd street needs to diversify to allow both commercial and green spaces. the same with Iowa. I
	would love to see a Walmart next to a park not next to a Target, Best Buy, and Home Depot.
404	Less cement and more green space.
124	
125	Poor sidewalks
126	
127	
128	not sure
129	
130	Bike hostile areas.
131	



132	affordable single family houses with yard.
134	Try to save trees and wildlife as we move forward
135	Try to save trees and whalle as we move forward
136	jos, and crime
137	The use of glyphosate and 2,4-D herbicides; the current and future development in the wetlands; no grocery store in East/North Lawrence.
138	
139	I would love for the city to follow city guidelines and codes and have fewer variances and exceptions to them. Say "no" more often.
140	
141	
142	More safe pedestrian and bike through-ways and more recycling access of more items (though curbside in October is a big step, thank you!)
143	Mood swings between business and residential.
144	
145	The iron-fisted control developers, landlords, and non-resident property owners have over the City Commission
146	insufficient news coverage in print/TV, etcneed community radio
147	Bland, generic, corporate, thoughtless architecture that detracts from our community, making us look just like everywhere else in Topeka/KC
148	SLT destruction of Wakarusa wetlands (done deal). Rock Chalk Park and other west Lawrence developments may create yet another stormwater disaster of Yankee Creek watershed unless mitigated in advance
149	
150	
151	
152	
153	Too much ownership/control by one developer.
154	
155	
156	
157	I think the Environmental Chapter in Horizon 2020 is an over-reach of government's authority.
158	·
159	
160	Pan handlers and dead beats downtown. Yard sprilklers watering the street.
161	We need more strong leaders with a vision of a vibrant, healthy economy. We spend too much time debating the protection of our current treasures, and not enough building future ones.
162	We need more trees along busy streets like 6th, 23rd, & Iowa.
163	suburban development west
164	better access to the river, more connected trails along and over the river, more development along the river.
165	
166	I don't like that there are residences for rent that are unsafe for habitation.
167	There are parts of our community that look blighted. Let's clean up 23rd St, and keep the medians and parks and other public areas mowed, let's encourage residents to take care of their properties, and let's enhance the entrances to our town



168	23rd Street between Iowa and Mass is an eye sore and needs overall planning and redevelopment
169	We are ruled by an excess of academic diarreha
170	Lack of career opportunities.
171	
172	
173	
174	I would like to see more turnover in the management of City/County government. Change is a healthy thing. We bring too many people up from the ranks and don't bring new ideas (ie current city mgr)
175	I don't like seeing pan handlers on streets who ask for charity.
176	Require apartment buildings and other multi-unit housing to provide on-site recycling bins as wel as the standard dumpsters.
177	
178	
179	
180	
181	
182	n/a
183	Get a new city manager that is professionally trained in city management and a political hack
184	Too much special interest to specific neighbornoods, i.e. Old Lawrence, East Lawrence district.
185	
186	
187	less government rules
188	
189	
190	
191	Funds going to developers rather than artists and others who are making our community better and more attractive through culture and art.
192	
193	
194	
195	The bike lanes end abruptly in many places and need to be extended properly.
196	
197 198	City bus system, less apartments, street quality Most of the development in western Lawrence, all of the soulless big box development along lowa, 6th Street, and 23rd Street.
199	iowaj our ou ceg una zora ou ceu
200	
201	Traffic planning seems bizarre. Tired of fighting for every little thing in regard to pedestrians, and
	the construction this year is very poorly planned.
202	Environmentally sensitive lands regulation is over-burdensome.
203	,
204	new downtown construction does not blend with existing downtown. buildings too tall. adds more issues to solar energy usage (but i am keeping my tall trees)
205	Big development close to downtown
206	I need more time to think.
207	more inclusive of lower in come



- 208 Putting money into things that are used only by a small number of wealthy residents --- focus on things that will improve the are for more/all residents
- 209 Some of the commercial stretches are both ugly and hard to navigate, particularly 23rd street and the east part of 6th.
- 210 Local entities are convinced that it is critical to "foster" eco-devo. The role of the city/county should be to provide appropriate infrastrucure and a manageable tax burden not pick winners and losers.
- 211 Commercialism, sprawl, profit being valued above people and the environment.

- 213 Electrical substation at waterfront should be moved.
- 214 Lack of affordable houseing and efficient and durable transitional housing. Local elected government officials who give support to developers who have little interest/regard for the unique/rich history and character of Lawrence.
- 215 if you drive a car often it is not the easiest to get across town.

216

217 The concentration of retail stores and large, boring areas with huge parking lots. This invites driving miles for every need.

218219

Stop prioritzing high-volume car traffic in road construction. If you build it, they will fill it up. We're adding lanes this year and will have to again in 5 years unless some pretty radical city planning changes occur. There's only so much space.

221222

- 223224 modern architecture=option to vote on design of new public buildings ie: new library....
- 225 Sprawl. Excessive building of apartments. Lack of concern for infrastructure of older parts of the city (sidewalks, streets).

226

227

- The need for the city commission to follow the plan. Listen to the community and no be so connected to developers and special interests such as contractors, profit-oriented groups.
- 229 The way Lawrence spends \$. I feel like the town builds because it can because there is apparently extra \$. I would like to see less new construction and more make what already exists better
- 230 Growing importance of money in politics too much deferrence to developers
- Insufficient nursing home beds for the needs of Lawrence, which will increase as the population ages and the city attracts retirees.

232

- They city takes too much time getting new businesses open. There are too many delays. This should not be happening!
- We need less expensive housing that doesn't all cater to students.
- 235 Too much government now
- 236 The struggle between motorists and cyclists on HWY 1055
- the bike lanes on Louisiana needs remarking with the bicyclist going contra flow, cut the trees hanging over the path

238

239 Too much traffic congestion.



- 240 Lack of marked parking spaces on my street (Ohio St. in Oread neighborhood)
- Don't like the idea that growth is not important. i've come here so we should help sustain Lawrence so the next group can move here!
- 23rd street and 6th street. Ugly and not "user friendly". Would like Tenn or Ken to have no parking and have a clear and usible bike lane. We have the oportunity to make Lawrence a pedestrian friendly place and we have not done much to improve it.

- There should be a better recycling program in town. There should be more street lights (especially for the student ghetto). I don't like having to drive 25-30 miles to go to a mall. A mall would be useful.
- 245 N/A

246

- 247 Better use of public transportation
- 248 grocery stores in/near comunities so more accessable to all
- 249 Collaboration of individuals w/ diverse perspective to find common goals/values
- 250 Tendency towards sprawl is not pastural.
- 251 Less focus on agriculture and natural resources
- 252 Do not like deterioration of older areas of city
- 253 dry-vit

254

- Gateways into our city. Need improvement to future "Lawrence" character. Public should have "ah ha" I'm in Lawrence when drive into any gateway.
- 256 Fewer box stores, less apartments, less commuters
- 257 The disconnective nature of west Lawrence to east Lawrence
- 258 A little less concrete downtown more green space
- We are letting large developers walk all over us, giving them tax breaks and other incentives and getting little or nothing in return
- Some intersections are dangerous and I hate trying to turn left with no turn arrow (Iowa/19th heading east on 19th turning left onto Iowa) and Iowa/Bob Billings heading west on Bob turning left on Iowa)
- 261 Dangerous roads like S. Lawrence Trafficway
- 262 Increase connectivity
- 263 The resistance to change and economic growth. The legislators, the Kansas "budget".
- 264 Sprawl. Growth doesn't need to be horizontal
- 265 I don't like the suburbian sprawl

266

267268

- I feel there is an attitude in Lawrence that only the interests of the City of Lawrence matter, not the whole county!
- 270 All the building towards Clinton Lake!
- 271 sprawl, destruction of the wetlands
- 272 This may not be a planning item, but few of the people I am aquanited with like the roundabouts

273

274 Better travel through Lawrence - SLT should help

275276

277 I am very distrubed by how little the Icoal decision makers adhere to the plan and public input.

- Rock Chalk Park should have gone to the public as a ballot measure.
- 278 Better traffic flow. Less cumbersome regulations for land use
- 279 More transparency. More commitment on basic services, utilities, fire/police, etc.
- 280 the eyesore of the missle in Centennial Park
- strongy wish Rock Chalk Park had never happened but too late to change that less pandering to lying, greedy developers. I don't like the riverfront is ignored.
- 282 Long term plans seem to work until a deverloper wants an execption. We (rep the City Commission) should respect the plans more.

284 stricter controls on deverlopers. Lawrnece Police and Sheriff should be merged

285

- I dont want to see a stream of cars leaving Lawrence every morning for workand shopping in KC and Topeka. We need to stop the "BEDROOM" community syndrome.
- 287 More pedestrian Downtown, fewer turn in's off 23rd St
- 288 Ugly apartment buildings filling whole "neighborhoods". I know we need places for people to live, but why can't the developers put in a little effort at quality and character.
- 289 zoning changes that permit thighs that don't fit
- 290 Economic Development going completely to real estate and not diversified
- 291 Stop Building and widening roads it increases speed of cars and impairs saftey
- 292 Fast Drivers!

293

- 294 The politics its all over town. So are hidden agendas the walls need to come down.
- 295 Loarge commercial developments are not necessary. People do not live in Lawrence for it's convenience or big-box shopping opportunities

296

- less gentrification that not all residents can afford. More emphasis on affordable has more enterprenueal approval and encouragement of local business that cultivates Lawrence such as good wages like Freestate Holdings
- 298 We need to increase the level of pay and less communting to other cities
- 299 no more tall buildings downtown

300 301

- Watkins and Carnegie aren't strong enough to garner widespread interest (weak tourism features)
- 303 Sprawl especially on south Iowa and west 6th St
- 304 no solution, but the panhandlers scare visitors to our city

- 307 See above
- 308 separation between east and west Lawrence. -support for mental health/housing
- 309 Let's make Lawrence the place we would be proudest of... reasonable wage job opportunities, safe, affordable housing in vibrant neighborhoods, innovative business, active arts and culture scene. No one would want to leave.
- 310 Roads to wide to walk across, sprawl style development
- 311 Door downtown that seniors could get into.
- More focus on ped/bike accessibility, increased focus on repairing and maintaining E Lawrence, allow more bars/non-food places on Mass, rezoning school district boundaries in a more sensible fashion.



- Slow down the urge to build up downtown with high rises.
- willingness to let developers drive the train at the expense of the environment.

- 317 Suburban "Anytown, USA" feel
- 318 I am not opposed to grwoth, just thoughtless growth. We shouldn't let developers determine what Lawrence looks like.

319

- 320 Overall, I'm pretty happy and glad I live here.
- Developers own the city council, usually. Stop giving abatements to big corporations (walmart) that don't provide a living wage, change city council to a proportional democracy.

322

- 323 Building of sterile neighborhoods on the west side that have no character
- 324 Concrete and western expansion.

325

326 327

- 328 lower speed limits in residential areas 5 10 mph
- 329 Squandering and destruction of ecosystems such as the Wakarusa Wetlands.

330

331 Faster work done on street repair and construction. Work should be completed in days and at most week and never months.

332

333 Less territorialism. More collaboration

334

- 335 Ugly (and mostly empty?) apartments, continued growth outward, and not very interesting or local growth inside the city (Marriott)
- 336 I'd like to see increased walkability and bike-ability.
- 337 High percentage of teenage/college drinking
- 338 The way developers are sometimes allowed to change the plan/zoning for an area.
- 339 The apartment complexes out west (massive and not attractive), lack of street connectivity, very few parks out west
- ensuring major avenues (31st, 23rd/Clinton, Bob Billings, 6th, Iowa, KY, TN) support the move through city traffic, while other streets are more people friendly.

341

342

- 343 Get a handle on sprawl and unnecessary retail and grocery development and redundancy!! Do we need six grocery stores within two miles of one another really?
- 344 Developers in the pocket of KU and vice versa. Projects need to be properly vetted and go through proper approval processes
- 345 I don't like that people do not fully appreciate the wealth of knowledge and opportunity provided by academics at KU. I would like to see the city explore business and industrial opportunities with KU to develop "green" businesses based on research @ KU.
- 346 I don't like the current way Lawrence is growing (ie strip malls, low density). There has also been no thought in all the developments that are being built.
- We need to support better community dialogue and help people be a more integral part of decisionmaking. I understand the challenges with this. More careful planning and strictures on

development that are carried through. Example: Rock Chalk sports complex

349

350 N/A

351

- 352 I would never have voted for Rock Chalk Park and think that it is reprehensible to accept only one bidder. Big downtown structures are also offensive. I would not want another mall with big, out of town stories
- 353 Build on the planning process we have; involve the development community so they see the value of conservation; involve the conservation folks so they can see the importance of integrating development in conservation
- 354 The transformation toward Johnson County suburban development as the city streets west. This has to stop or Lawrence is finished

355

- 356 better options for retail shopping / better transportation thoroughfares through the city / more bike lanes / more parks green space with trees and seating areas / higher standards for architecture and landscaping residential and commercial
- 357 Too many WalMarts

358

359

- 360 sprawl toward lake
- Pandering to develoeprs. Increase minimum wage for service workers. Do not develop the prime farmland northwest of Lawrence.
- 362 Allow alternative, reasonable construction practices. Ensure high-quality architecture and public spaces
- 363 Am looking foward to the K-10 bypass
- 364 Fossil fuel based industrial growth economy

365

- Leadership that bases growth and development on sound planning principles and not cronyism and economic expedience.
- 367 Island annexing of land! You learned your lession. No island annexation!

368

- 369 Would like more locally owned businesses & fewer big box chains & 23rd Street type development
- Only that we tend to think small sometimes. It's time for us to recognize this is a place where people enjoy living, and more people will enjoy living here too. We will have the capacity and the capability to do big, amazing things and set examples for ot
- 371 Negative attitude towards growth. Tired of the use of offensive words like "sprawl". We need to embrace a diversity of housing and commercial options and not control development through once size fits all restrictions.
- 372 Negative attitude toward growth. Tired of the use of offensive words like "sprawl". We need to embrace a diversity of housing and commercial options and not control development through one size fits all restrictions.
- 373 Smugness, I am embarassed by the smugness about the coolness of Lawrence I hear everywhere.

31. Are there any other comments that you wish to be taken into consideration regarding the Comprehensive Plan Update Process?

2	see above
3	See above
4	
5	Everywhere I go I run into KU grads who say they love Lawrence but they had to move away because of the lack of good paying professional jobs. Housing is expensive, and warehouse/industrial jobs will not pay the wages necessary to attract homebuyers to Lawrence.
6	warehouse/maastriar jobs will not pay the wages necessary to attract nomebayers to Lawrence.
7	Please fix the sidewalks in Monterey Estates. They are very dangerous and a liability to the city. My kids trip all of the time. They are sideways with many parts of the concrete elevated.
8	
9	
10	Don't let economic growth guide development.
11	
12	No
13	I would like to see Lawrence dedicate itself to basic sustainability principles, thus removing the pressure of perpetual growth. Growth can occur in various dimensions economically. By this I mean prosperity can be defined in many ways— some not necessarily materialistic. Clean water will allow us to prosper, for example. Old Indian proverb: "Indian build small fire. Stay warm by sitting close. White man build large fire. Stay warm by cutting wood." In the end, it is all about the carbon.
14	
15	
16	
17	I would like to see more efforts to combat the crime rate. Auto & home burglaries seem way up.
18	
19	
20	
21	The current survey often asks for a 1-5 or A through F rating without any room for explanation to qualify your choice. This leaves too much room to misinterpret data. For example one can support the arts but not the cultural arts district as currently proposed.
22	
23	
24	I am very disappointed in the wording of some of the questions, which seem to be attempting to guide the participant towards a somewhat skewed view of growth and development. It is clear that the group that drafted the questions had a negative bias towards suburban development and vehicle-based commuting. I would only hope that this process is not being hijacked by a vocal minority to impose artificial restrictions on growth and development.
25	·
26	
27	The city should look for additional resources from the state and government (and participate in
	initiatives) that build better communities. Social Services needs attention and full
	staffing/funding and better public school system (it is not that bad - but could be better).
28	
29	
30	
31	
32	This community is poised to capitalize on an aging Boomer population (the next one coming up is
-	not small), but to do so there will have to be active engagement with what will attract these

folks, who will be much healthier and more active in every way than their parents were, and possibly also have more spending capability. They'll want lifelong learning, arts and culture, high quality yet inexpensive housing on one level without stairs, with wide enough doors. Such people could be a huge resource for the community in many ways, but public transportation and affordable quality housing are issues. The medical infrastructure is already in place, KU and Haskell are here to offer lifelong learning opportunities, the arts and culture options are growing and improving all the time. Provide the other two items and aging could become a growth industry for Douglas County.

	affordable quality housing are issues. The medical infrastructure is already in place, KU and Haskell are here to offer lifelong learning opportunities, the arts and culture options are growing and improving all the time. Provide the other two items and aging could become a growth industry for Douglas County.
33 34 35	Better bicycle facilities in the county. Wide shoulders, etc
36 37	Keep accessibility in mind for housing, walking, transportation it does make a difference I'd hate to see Turner Hall at Ninth and Rhode Island become condemned and destroyed. It's a grand old building, but the cost to maintain it has been too high for the current owner. I'd love to see it become what it was originally - think of it as another park if you will, or community center. There has to be a way, and it has to make economic sense. Think harder!
38 39 40	no
41	I have another home in another city where I plan to retire. The other city has a real aggressive plan to improve and in the plan it includes emphasis on non-automobile transportation, including a real emphasis on pedestrian access. This has been sorely lacking in Lawrence. It really gets old walking in the streets to get anywhere.
42	
43	It does all seem a little futile. These plans are proposed and then the developers go to work making money by gaining exceptions to them.
44	
45 46	i need to review the comprehensive plan before I can make any other comments. Find ways to support participation by poor people and people with disabilities. Transparent procedures. Truly representative steering committee, not just the usual suspects. You need to address the strong distrust felt by people outside the development community. Nonrepeat players almost uniformly feel overpowered when they encounter the development juggernaut.
47	no
48 49	The plan is one thing adhering to it is another Nix the rental inspections!
50	
51	
52 53	
54	
55 56 57	Take care of our natural resources
58	

Why? They're just going to be ignored like comments the citizens make at Lawrence city commission meetings



59 60

62 63	Community College Health and Well-Being Marijuana Research / Decriminalizing of Marijuana
64 65	Thanks for the opportunity to voice my opinions. Please keep in mind that there are many people who walk in this city. They walk for a variety of reasons, enjoyment, economics, concern for the environment, and health. They need to feel safe when they venture out.
66 67	This survey was really, really open-ended. It's hard to tell if my comments are helpful or even on topic. I can't imagine that you'll be able to get much useful data out of this.
68 69 70 71	topic. Team timagine that you is be able to get mach aberar data out of this.
72 73 74	Lawrence needs to resist pressure to be "just like the rest of Kansas". We are different, and what makes us different is what makes many of us stay when frankly living in a less red state looks better and better all the time. If Kansas loses Lawrence, there may be no way to ever counter the destructive forces of ultra conservatism that are sweeping our state. Keep Lawrence Weird!
75 76 77	I have said it throughout, but why consider growth a good thing? We have limited space and natural resources. If you thought of a town as a space ship, you would focus on sustainability rather than growth and development.
78 79	I hope that the document improves, but am satisfied with the present document for the most part. I hope it actually guides our commissioners to develop our city and county in a sustainable way, and protects our Class 1 and 2 soils.
80 81	Representation on the steering committee is poor. Active organizations such as LAN and LWV are not represented while the real estate industry has multiple representatives. Efforts were taken to had a member to represent the health industry, but when LAN and LWV called for representation, it was rebuffed.
82 83 84 85	Thanks for giving me the opportunity to speak up about this plan.
87	City government has said that they want to attract seniors to retire in Lawrence. They also want to attract business to move to Lawrence/DG Cnty. Yet the property taxes in Lawrence continue to rise every year. Who wants to come to an area where costs are going out of control. If we want to fund new things and put them on the ballot, use sales taxes to do it, so that EVERYONE pays their share. That would make all people pause and think about approving things if they really have to pay for them. The streets and sidewalks and curbs in my neighborhood are a sorry excuse for a city. Yet this is the first place I have ever lived that did not fund these neighborhood improvements by using a benefit district to spread the cost to the people who use and benefit from the improvement. Funding it this way would let these repairs and improvements happen quicker and we would fairly share the costs.



88 89	
90	
91	
92	
93	As the footprint of Lawrence grows, it would be nice to make sure we have some large nature preserves.
94	Establish minimum wage and address the well being of low income workers who keep our city going. Negotiate low cost housing options with private real estate owners.
95	
96	
97	
98	
99	
100 101	
101	I can see the city growing to the northwest. I think the eastern leg of the South Lawrence Trafficway will bring economic and residential development to the southeast, which will help
	East Lawrence economically. I'd like to see North Lawrence become more economically stable and attractive for residential growth. For the last 20 years I have had to commute out of the city
	to maintain the level of income I had before I moved here. This factor reduces
	Lawrence/Douglas County's attractiveness for new residents, and can be overcome by attracting major employers who want a workable transportation system, educated workforce, progressive
	business climate, and favorable economic and regulatory environment.
103	business climate, and tavorable economic and regulatory environment.
104	
105	
106	I am thrilled that there will be increased inspection of rental units. I hope that codes are enforced.
107 108	Call upon people from the Extension Office, the public places, like the library, to get their input
109	
110	There is an anger happening with the longtime residents as we watch the governing groups of Lawrence provide unnecessary perks for a few, and not for the majority. For example, only a few will use a skate board park, and the Rock Chalk park is not open to all Lawrence citizens just for an elite few. The New library will enhance all of our lives and the new police headquarters is necessary. The kid gloves that the city is using with the Fritzell group is alarming and is the focus of Many, many informal conversations I have had. Would also like for the city to monitor the student ghetto areas of Kentucky St. And Tennessee St. There are beer bottles, trash houses left
	to rot. One last thing. North Lawrence needs it's own police station and fire department.
111	Please listen to all perspectives from all walks of life, not just those with financial incentives to the city.
112	
113	
114	To please take all age groups into the decision making; older adults need certain considerations as well as children but are often not in the discussion of how developments are laid-out, maintained or changed. The number of students at KU affects many aspects of the Lawrence community but should not dominate the decisions. Relations have definitely improved but the

city and county should work more closely in decisions as each effects the other but often it seems that Lawrence is the only town in the county and dominates the image of the area. Yes, it's the largest but should not dominate the county.

115116

117 No

- 118 We need to think about the things that set us apart from other towns. Our art scene immediately comes to mind. If we place an emphasis on environment and sustainable growth (as opposed to short-term profits), on community gardens and alternative energy, that would make us unique from other Kansas towns (and much of the US, as well). If we consider 100-200 years into the future, then we will be doing our grandchildren and great-grandchildren a favor.
- 119 Please think carefully about the logistics of multiple projects. The current array of road construction makes it nearly impossible to get from one end of town to the other in a remotely timely fashion. everything is closed at once. There has got to be a better way to get all this work done.

120

121

- There needs to be more thought to promoting safe walking/biking routes to schools and throughout the community.
- 123 Neighborhood groceries, shops, services amid residential and green spaces. Places where people can walk to do their shopping and feel safe walking down their streets. Phase out big mega stores and concentrate on local, small, friendly, sustainable, and community-based development.

124

- The Community Health Assessment conducted by the Lawrence-Douglas County Health
 Department obtained input from more than 1500 community members, and key issues/
 priorities included: -Access to healthy, affordable food -Physical activity -Poverty/ jobs -Access to
 mental health services -Access to health services More information can be found online here:
 http://ldchealth.org/information/about-the-community/community-health-improvement-plan/
 and
 - http://ldchealth.org/download/Information/About%20The%20Community/Community%20Health%20Improvement%20Plan/Community%20health%20assessment%202012%20for%20printing.pdf Thanks!

126

127

128 no

129

130 Please, no luxury hotels at Clinton Lake.

131

132 The traffic crossing lights do not stay lit enough for a handicapped person to safely cross the street. Also, the cracked sidewalks in the community discourage people from getting out and being active. This would help people of all ages participate fully in the community.

133

134 I understand that things change but please remember that mother nature is our friend. If we are going to destroy it we should think about this and the impact it has on the wildlife. I understand that humans have the right to consume everything with no thought but we are just passing by on this earth, let's make sure there is something for our children and their children besides concrete!

136	
137	Address food deserts in Lawrence. Locate grocery stores in North Lawrence and East Lawrence
138	
139	Use established US facts on the benefit of tax abatements and other tax breaks to private development. We have many research departments available at KUuse them.
140	
141	
142	Pay attention to the unique character and history of our town. Say NO to developers who just want to turn fields into new housing for students. Increase the quality of construction and management of student-aimed housing so they don't fall to pieces in five or ten years. Invest in older neighborhoods to draw families and students back to housing stock there. Increase walkability and bikeability of our community so people who choose to bike or walk CAN easily reach commerce areas for groceries and other sundries. Consider continuing to improve mass transport so it is a viable option for commuters. Protect our natural resources, including agricultural, so we DO have a sustainable future as a community.
143	The update process should have started with a vision, mission, and goals developed by the
144	community. Development should follow our vision, not the other way around.
145	The City of Lawrence needs to be dedicated to keeping neighborhoods from becoming slums through the uncontrolled avarice of landlords, non-resident owners, and the acts of feral student/tenants and others. This means an active and vibrant Code Enforcement staff who travel throughout the community to identify violations and proceed to remedy them.
146	Douglas County and Lawrence have the tremendous possibility of KU and HINU and Baker being of more support in very practical ways of improving living in the region. There is a need to seriously address the preservation of the ecosystem, etc. in county and to advocate such in policy at city, county and state.
147	
148	We need to work proactively to combat human-made climate change (droughts, floods, tornadoes?) by persuading local utility monopolies to practice social responsibility for long-term human health. Investigate escalating EMF radiation from "smart" utility meters, cell towers, etc. (see emfsafetynetwork.org). Tax local corporations higher than residential property owners and very small businesses to maintain and sustain infrastructures, public health, and schools. Do not assume drastically increasing population growth and plan instead for relatively stable population base.
149	
150	
151 152	
153 154 155	I appreciate making this survey open through the internet in addition to public meetings.
156 157	Horizon 2020 has been continually updated over it's life. As a result, it is kept somewhat updated already. I think the emphasis of the Update Process should be to reduce burdensome regulations and focus on streamlining ORDERLY growth. We ARE GOING TO GROW. Let's plan for it instead of assuming the update process is for the purposes of ADDING regulations that limit growth.

1	0

- 160 It should not favor one side or the other. We need new development, but it should be smart growth that allows/encourages infill development. More dense developments utilize the infrastructure better. The not in my backyarders need to be told no, this is the way we want to develop. Just because a new resident says there is too much traffic on her street doesn't mean we should not let a good development with good tax dollars slip away. There needs to be a mix of housing types in all sections of town. You can bus the service personel over to the west side. A larger sidewalk (say 20%) on both sides of the street should be allowed to be built after the improvements/structure are made. A larger sidewalk than what would normally be required. Less chance of it cracking.
- I believe that it is important to have consistently applied standards and laws, but that private property rights and entrepreneurship should be at the core of our community. Lawrence has a look and feel which wise developers will to continue to respect, reflect and use to promote their projects, but ultimately it must be left up to those who are taking the risks and putting up the capital to make the right decisions.

an economic development strategy focused on turning DougCo and Lawrence into a retirement community is short-sighted. making our county better for retirees should be only one piece of a broader strategy. other aspects can build on existing community assets - like research capacity at KU, unique soils and agricultural niches, natural resource beauty, proximity to larger urban areas (KC, Omaha) and a long-standing reputation and commitment to arts and artists - to attract more young professionals.

165

- 166 Unsure
- 167 Please help make our community sustainable. We cannot continue to increase sales taxes and property taxes to carry the services that we have and need. What we need is more growth, and the right kinds of it, to carry this burdon!
- Lawrence has the opportunity to not only be the leading city in the State of Kansas but also one of the top 50 small towns in America for culture, diversity and overall live-a-bility. We must protect our history and our values but, at the same time develop our outer periphery so that the community becomes more affordable and the tax burden shifts from the individual to the industrial base. We also must recruit business to relocate here to increase the number of higher paying jobs in our community.

169170

171 Get a central location for law/court/jail facility.

172173

- 174
- 175 I am very excited to see Kansas City developing Fiber Optic infrastructure through Google fiber. I would like Lawrence to jump onto the High Speed internet bandwagon. I fully support Wicked Fiber and wish they continue to grow as a company.

176177

there needs to be discussion / planning around creating more entry level homes and reduce the number of apartments.

180 I am not a fan of the statute regarding trailers, cars, campers, and boats needing to be parked on improved surfaces on one's property. I understand you cannot have a property turned into a junk yard, but of the yard is well maintained, I see no harm. I guess I am frustrated that I see people getting away with it all over town, yet I happen to live by someone who has reported me to the city for this 'violation'. It's like, I can park a trailer in my yard for months on end, as long as I live in the 'right' neighborhood. I would just like the wording changed so that as long as the area around the object is well kept, it's fine to have a trailer in your yard. 181 182 no 183 184 Put together a 'bucket list' and it's priorities and take into consideration the overall impact of real estate tax increases, as well as other taxes. 185 186 I question whether it will really impact any decisions The comprehensive plan is a guide and should be used as that. It should not have to updated 187 each time someone has a better concept that the plan shows. This is a huge waste of time and resource to update the plan each time. 188 189 190 191 192 193 194 195 Please consider ways that Lawrence could be more progressive towards companion animals. This includes more financial support for Lawrence Humane Society and a new, larger, more centrally located shelter, as well as a community-wide feral cat trap-neuter-return program that will humanly manage feral cat colonies in this county (see publications by Dr. Julie Levy at the University of Florida Veterinary School and the Operation Catnip program model of Alachua County, FL). Lawrence is progressive in many ways, but it pales in comparison to nearby Kansas City MO in regards to progressive programs for community cats and No Kill shelters for homeless pets. Thank you for your consideration. 196 197 198 199 I would like to see a conversation about the county-city both funding the public library in the future. 200 201 202 Do not attempt to redraw the map on nodal and area plans. Integrate into new plan only. Do not over emphasize arts and culture, just enforce the laws on the books today. Industrial design guidelines are a negative to new companies, in certain instances. Emphasize job creation and planned growth.



203 204

streets. bike paths, sidewalks that one doesn't trip on in the dark. sidewalks need to be level

Please try and keep East Lawrence a neighborhood for the families that have chosen to live there and raise their families, and grow old and not an extension of Downtown and a fun zone for the

and enough street lights so one does not fall. alleys are a mess

	art center and big developers
206	
207	
208	
209	It would be nice to see a followup survey with questions about specific proposals under consideration.
210	We need to be honest and determine whether this Plan is an actual guideline or just a document Obviously no Plan can cover every circumstance faced by the city/county in the next couple decades. Continuous improvement should always be an option. However, if we continue to create exceptions to the Plan it serves no useful purpose and we should not invest time pretending that we are creating a useful Plan.
211	The west side of Lawrence looks like Johnson County. I have no reason to go to that side of towr and that makes me sad because I want to love every part of this city.
212	,,
213	
214	The community would appreciate a commitment with affordable/transitional housing and great regard for Lawrence in regard to escalating gentrification
215	
216	
217	I would want public hearings where the results of these surveys were presented and the issues defined. On questions where 1-5 answers were asked, I wanted opportunity to explain using 2, 3 & 4 as responses.
218	
219	
220	Encourage intermodality! Build park and ride lots for bus commuters. No more giant warehouse stores. A municipal minimum (living) wage. Improve services for the homelessget them health care (medical and mental), get them jobs, get them homes. No more gigantic tax breaks for gigantic developersgive them to the little guys, instead.
221	
222	
223	
224	
225	Efforts should be made to gather diverse opinionsperhaps random questionnaires at places like schools, grocery stores, doctors offices. They should not be too lengthyperhaps focussing on only one topic at a time. I suspect the people who bother to respond to this survey will not be an averagely diverse group.
226 227	
22 <i>1</i> 228	Also, Lawrence needs moderate and lower cost housing
229	I would like to see transportation access through busing to Lecompton without new industrial or
	housing growth in this area. Lecompton is a unique community without much crime or drama - and I would like it to stay that way.
230	There should be stricter enforcement of Zoning & Codes with real penalties for violators.
231	·
232	
233	
234	Please, please, please take the need for affordable housing seriously. Also, is there more we could do to support social services? Also, is there a way we could support a year-round farmer's



market on a larger scale than the one at Cottin's Hardware? 235 More consideration to private ownership rights. Less to big gvt like zoning office -urban growth 236 I would love to see a sidewalk/bike path connecting Baldwin City to Douglas County Lake. This would enhance the living experience in and around the community. 237 238 239 240 Continue to pursue green energy technology where it is feasible. it is bold for an average citizen to know what this is about and to know what to comment on. it might be easier to comment on specific ideas rather than think of new ideas. Somehow balance those that don't want sprawl, with those that oppose infill development. 242 Write a smart plan and stick to it. 243 244 245 N/A 246 Please include bicycle and pedestrian infrastructure in site design 247 Large events and venues generating a crowd should be accessed by public transportation // example - the Douglas County Fair- people could pack downtown and take the "T" bus to the fair 248 249 These types of structured events on an ongoing to receive input from the community and help w/ future development beyond this review period. 250 More focus on North Lawrence and waterways. Walkability (per downtown) expanded. 251 252 253 254 I really appreciate and enjoy the view of the city when approaching from the South (US 59) or East (10/70). Gateways to the city are important. Skylines are important. 255 Perhaps make a suggestion to developers that they contact the community to show an interest in Lawrence/Douglas County as well as making an investment in our community. 256 257 Hang in there - KDOT stopped the Burroughs Trail - but we can do on our - connect north and east Lawrence to the downtown area 259 260 261 Fix your website to allow completing survey online - I was unable to do this online because after filling out the first page it didn't accept my answers it said I had done it before but I had not yet. 262 263 264 265 As an active cyclist it is dangerous and scary on the roads. Increasing bike lanes and making sure they are visible. Some lanes the lines are barely visible even on a bike, the bicycle connecting to North Lawrence cyclists are forced to the sidewalk which is not meant to be multi-use. So more consideration to cyclists. 266 267 Affordable housing for all Small business incentives to encourage neighborhood shops



What will it cost us as people

269	
270	This survey is excessively long please shorten it in the future. I am unfamiliar with Horizon 2020 and no effort was taken to educate me on its goals. It would have been nice to know the city's plans instead of being asked my opinion on something I don't know about.
271 272	I feel the area along the farmers turnpike is a prime location for industrial development. I do feel the area further north of the turnpike is a unique pristine area that I hope can be preserved
273	
274	
275	
276	Do not another cooling outton plan. Traditional aboutous impare another consents and a
277	Do not create a cookie-cutter plan. Traditional chapters ignore crossover concepts, such as interaction between transportation and ecological systems or the impact on transportation systems of putting the homeless shelter outside of downtown. If an issue is important to Douglas County give the issue its own chapter and explore all facets of the issue, including housing, transportation, economic development, ecology and so forth.
278	
279	Mandatory updating every 7-10 years.
280 281	
282	Developing in a way that enhances energy efficiency is a must. Avoid destruction of prime agricultural land.
283	
284	We must insure future water supplies, even if it retards growth
285	
286	This plan should allow land use category flexibility in order to take advantage of the capital outlay for the expansion of Hwy 59, the South Lawrence Trafficway and expansion of the sewer treatment system. The opportunity to attract diverse commercial, manufacturing, and technological development should be sold by civic leaders and staff to help pay for this infrastructure.
287	
288	
289	Duciosta un continuo alden un ciable cub ande and buildings like Dabley lefts and better them you
290	Projects reworking older neighborhoods and buildings like Pohler lofts are better than new, urban sprawl. They make Lawrence unique
291	The process thus far seems flawed - ALL public comments/submitted should be received and
	made part of public record. Taskforce appointees represent a bias towards development.
292	Establishment of "Areas of Change" and "Areas of Sustainability" so development is predictable;
	dense, diverse, sustainable and protective of historic structures, limit development on the fringes
293	Please keep community informed as decisions are made and have open forums like today for input to help guide and direct the committee.
294	There are some people in Lawrence that want it to remain the same - they need to realize it's just
	not going to happen - it's similar to the human body, it doesn't stay the same either.
295	Growth is going to happen. However, growth simply for the sake of growth is not appropriate for Lawrence. It must be carefully considered and always taken in context with what our community is about. A few steps down that slippery slope and there is no turning back. Let the big companies and stores stay in JoCo and Topeka - we will gladly drive to them if needed in order to

keep our lovely Lawrence character.

- 296 Thank you for making this an open process!!!
- 297 The diversity between per capita income and cost of living is really limited growth. Diversity of neighborhoods, retail jobs and especially affordable housing types could aid that
- 298 More bike trails & paths
- Our historic core is our best and most affordable housing stock. Take care not to destroy it through gentrification
- 300 Bike paths that go through neighborhoods Change the name of William Burroughs Trail. That dude was a creep.

- 302 1. Consider in your display/boards articulating the profoundly negative implications of not having a comp plan. 2. Consider articulating 2 or 3 of the most problematic aspects of the previous plan
 - 3. Consider expanding the "About the update process" board statement, paragraph 3, "there is opportunity to confirm certain concepts.." in other words, for example.
- 303 Housing options for low income residents

304 305 306

307 Again - emphasizing affordable housing. We need local and proactive attention for the future of the economic, social and environmental welfare for all of Lawrence, KS

308 309

310 -Bike/ped wise Columbia, MO is making strides as are even many communities in Kansas and other communities in the midwest. Boise, Idaho, Sacramento, CA and many other communities are making strides, communities I like - Madison, Boulder, Portland, Fort Collins is okay.

311

- 312 Stay green, folks! At all costs, avoud overcrowding retail like OP! Think like a bicyclist
- I reside outside N Lawrence and was involved a bit with development- Ch 7 revisions, and development of the NW sector plan. I believe the limitations for commercial/industrial development should be maintained and the protection of the class I & II soils should continue.
- Include a "no basis to rate" response for the forced-choice questions or allow me to leave them blank. Forcing me to make a decision on something I've never experienced is not good research. Offer the meetings on line in real time, not everyone can get back into town for the meetings and not everyone has (or wants) WOW. Along with the real time streaming, allow real-time interaction via webcam.

315

316317

318

- Perhaps ask/give neighborhood groups and organizations this info ask them to rate (or rank) what is important to them. We are NOT taking advantage of a great natural resource our river. San Antonio for example.
- 321 Promote hiking, camping, bicycle camping. NO development on class 1 & 2 soils. This whole survey is based on the assumption that the city will, and needs to grow. I don't believe that growth is in the best interest of the city. If we plan for growth when do we say stop. Maybe there should be an absolute threshold that we can't grow beyond. URBAN sprawl an MEGA-citys are a sustainability nightmare. Developers will not get rich with a zero growth economy. But we might all be happier and able to survive in an age of climate catastrophe.

322 Continue research & planning on the development of residential and limited commercial developments around the North 2nd Street corridor, especially around Johnny's Tavern and along the river - could continue residential, recreational and commercial somewhat like the San Antonio Riverwalk. Let's be forward thinking. 323 324 Flooding considerations; community tornado shelter education. 325 326 327 328 329 I appreciate the transparent process. City of Lawrence staff do excellent jobs informing the public of meetings, information, and services available, as well as managing and running those programs. 330 331 332 333 Would like to see a broad-based, comprehensive community visioning process focused on a multitude of issues. I think there are other areas of community development that affect our comprehensive planning that should be part of that process. 334 335 Attracting outside business is not the answer and has been proven to not increase jobs longterm. Focus on nurturing local business and prioritizing sustainability and preservation of natural resources. 336 Continued diligence to make it easy and positive to get information: websites, social media, public forums 338 No opinion. 339 Would like more in-depth discussion on key issues and trade-offs re:density. Especially in terms of quality of daily life! 340 Obviously, everything's a balance, but growth for growths sake will cause more headaches and could undermine what makes the area special. If keeping Lawrence unique and a desirable place to live (not just sleep before going to KC or Topeka) is the end goal, planning should support that and find ways to plan and encourage growth that don't disrupt that. 341 342 Please, look beyond the next 20 years in terms of preserving our soil, our water, air, natural areas. This is what will sustain us and make all the other wonderful things Lawrence has to offer possible. 344 It is somewhat incomprehensible to understand why this process is even necessary. Members of the community and city commissions spent incredible amounts of time and energy to create a vision and plan for Lawrence. To dismantle this is an insult to their work. Horizon 2020 is a contract the city created for what they wanted to achieve in this time, and to dismantle this is basically a breach of said contract. It is improper for the city commissions to want to change the rules so that they can accommodate the wishes of developers and other interested parties. They should insist that development is made along the lines of H2020 and what the city has envisioned

for itself. If changes are to be made, then this is the time to start working on the NEXT plan, starting in 2021 for the next 20 years, taking current ideas and population and citizens' input into consideration. Don't belittle all the work that came before, just because you don't agree with this

vision.

I will never understand how a city can have a theater (where people might want to go out to a nice dinner then the show) be surrounded by fast food restaurants and a car wash. It seems the city is just letting anything be built anywhere. Why are there not nicer restaurants, high density shopping, other cultural activities surrounding the theater. There needs to be more thought in where businesses are located.

347348

Develop a cadre of mediators/facilitators that work with community groups to build better, more productive dialogue. Support all kinds of housing, including more transitional, etc.

349350

351

- 352 I'm not sure that we need an expensive coordinator of the arts. We have lots of local talent.
- I think it would be good to hire professional facilitators to help the various interests to agree as much as they can; learn about each other; and then fight over anything left unsolved. Don't fight over everything.
- Who provides oversight if plan is not followed? A plan is only as good as who implements it or requires it be implemented.

355

356 I think Lawrence and Douglas County have a real opportunity to keep Lawrence growing and grow in a fashion and direction that keeps it's unique, local, identity alive and still allows for beautiful, thoughtful development and growth.

357 358

359 360

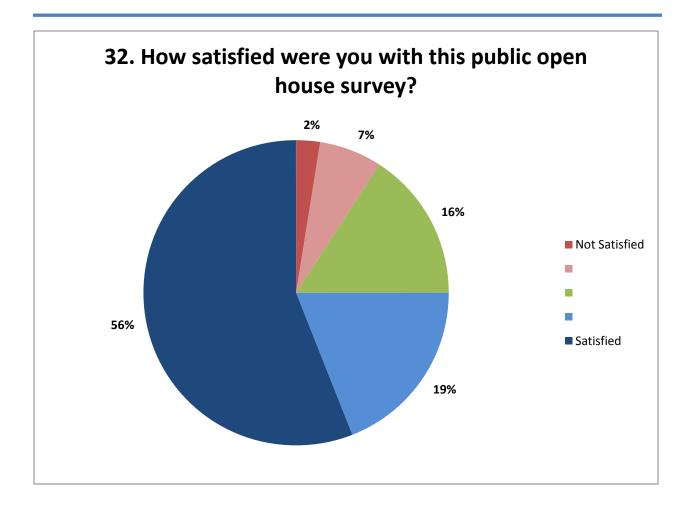
- Look at the future local food, high quality of life thru trails, green space, cultural opportunities all of this attracts highly educated residents with discretionary income. Industry is important, yes, but how can we make sure those spaces are also attractive and don't gulp up prime farmland.
- 362 Urban design is important
- 363 Will this plan incorporate the K-10 bypass and the environmental protections of the wetlands?
- 364 Give transportation considerations much greater emphasis. Petroleum accounts for about half of US fossil fuel use. The vat majority of that is single-occupancy autos. Those are one of the largest contributors to greenhouse gases. Incorporate into the Comprehensive Plan all the recommendations from the Lawrence Peak Oil and the Lawrence Climate Plan.
- 365 Keep seeking input
- 366 Planners and elected officials should meet with neighborhood groups. KU officials and students should be included to hold them accountable for degrading the quality of life in neighborhoods.
- 367 It seems like the developers are in charge of the plan instead of the people of Lawrence. Now that the land institute has property in NW Douglas County you need to be very careful in deciding what should go in this area of the county. You cannot put heavy industrial parks in this part of the county or it will be detrimental to the surrounding area.

368

369 370

370 I'll keep thinking but I can offer some suggestions for reading:) Christopher Alexander's "A Pattern Language" Jan Gehl's "Cities for People"

- 372 I would just urge the steering committee to embrace diversity and free market dynamism in growth and development. Not every resident desires the same type of housing and retail options. Ultimately, local government should not control the type and amount of growth and development with arbitrary restrictions. Downtown must be revitalized and protected, but the important South Iowa retial corridor and the new areas around the Rock Chalk Park have the potential to create retail destinations that will attract residents form other communities and keep more residents shopping locally. Some residents want more dense housing options and many love traditional suburban development.
- Please pay attention to the views of the League of Women Voters, They do the lard, boring work, non-partisan & are able to think long-term.



33. Is there anything we could do to improve the open house meetings?

2 stop presuming that you are the solution3

5 More meetings

6 7

4

8	
9	
10	No
11	
12	No
13	
14	
15	
16	
17	
18	
19	
20	
	Caliait actual and comment in a town meeting cotting
21	Solicit actual oral comment in a town meeting setting
22	
23	
24	Survey could have been drafted without biased and leading questions.
25	
26	
27	shorter! I like the questions - but it took me 30+ minutes to complete.
28	
29	
30	
31	
32	Have been unable to attend one thus far, but do plan to.
33	Some Free State beer would be nice. Just one!
34	
35	
36	
37	Sorry, I'm not qualified to answer.
38	make sure I hear about them I don't get the paper, perhaps through neighborhood facebook pages?
39	pages:
40	
41	
42	
43	Mandate public participation.
43 44	Manuale public participation.
45	no comment
46	
47	
48	
49	No
50	
51	
52	
53	
54	this is the first time I've seen ityou might try to leverage individuals to help promote responses

55 56	
57	Shorter Publicize
58	Shorter r doneize
59	
60	
61	
62	
63	I do not know about these. Please advertise these prominently in the newspaper and in city emails.
64	
65	Perhaps have more opportunities.
66	
67	
68	
69	
70	
71	
72	
73	
74	
75	?
76	Some survey questions should have had a "don't know" response option
77	Some survey questions should have had a "don't know "response option"
78	
79	No
80	Assure people that there will be ample opportunity to have input. It is not clear from a set of boards that the issues such as growth management will be addressed.
81	bourds that the issues such as growth management will be addressed.
82	
83	
84	
85	
86	
87	
88	
89	No
90	
91	
92	haven't been to one, yet.
93	, , , , , , , , , , , , , , , , , , ,
94	
95	
96	
97	
98	
99	
100	



101	
102	I have not attended but will put the dates on my calendar.
103	
104	
105	
106	
107	
108	
109	
110	
111	No
112	
113	
114	
115	
116	
117	No
118	INO .
119	
120	
121	
122	
123	
123	
125	
125	
127	
128	
129	
130	
131	The time and appearibility of the mosting places most to be improved
132	The time and accessibility of the meeting places need to be imporved.
133	LICTEN
	LISTEN
135	
136	N/A
137	N/A
138	
139	I appreciate the effort!
140	
141	
142	More opportunities to weigh in in this manner for those of us who are time and transportation limited.
143	More detailed coverage in the news. It's difficult for me to attend meetings. Maybe, televise discussions?
144	
145	Include neighborhood concerns and issues in the comment and planning process.
1/16	



147	
148	For those who can't attend, I hope that notes from all respondents may be posted on respective websites.
149	
150	
151	
152	
153	No haven't been able to attend one.
154	
155	
156	
157	
158	
159	
160	I am afraid the open house meetings information will be graded as more important than the survey.
161	
162	Make the presence more known via social media.
163	
164	
165	
166	Do more to advertise them
167	I haven't been to one yet, hopefully I can make it soon!
168	Make sure everyone's voice is heard and encourage people to participate by using non-traditional means such as local digital and social media
169	
170	
171	Don't know never knew of meeting
172	
173	
174	It would be nice to be able to comment after every question. Most people won't but many of these questions have caveats to a simple numerical answer.
175	Please announce them in advance to media.
176	
177	
178	some of the questions are rather vague
179	
180	
181	
182	locations that are easy to get to via bike
183	I hadn't heard a thing about the open house meetings until informed by a colleague.
184	
185	
186	
187	Have not been to a open house meeting
188	
189	
190	



191	
192	
193	
194	have never attended
195	N/A
196	
197	
198	Better advertising.
199	
200	
201	
202	
203	
204	have not attended
205	not sure
206	Provide more examples of other progressive communities, ways in which they have incorporated
	new ideas affecting quality of life for all.
207	
208	
209	
210	Survey submitted online, but very much appreciate the open house opportunities.
211	Don't know.
212	
213	
214	
215	
216	
217	Publicize them.
218	
219	
220	
221	
222	I'm new in town. Where do I find current philosophy and policies.
223	Thirtee in town. Where do thind current prinosophy and policies.
224	
225	Advertise widely. Make more accessible.
226	Navertise widely. Wake more decessione.
227	
228	
229	Mail out the questionaire to residents, I'm sure everyone in town has an opinion but they are too
223	busy or lazy ot unable to get around very well to come to an open house meeting
230	busy of lazy of dilable to get around very well to come to an open house meeting
231	
232	I would have liked to see a presentation where by the public sould engage in conversation with a
232	I would have liked to see a presentation where by the public could engage in conversation with a spokesperson and ask questions.
233	Make sure the dates and times are correct for the meetings! The website said 5-7 and its from 6-
۷33	8.
234	u.
4 34	



235	
236	All the materials and peoiple were great. More information/advertising leading to the event would be great.
237	
238	
239	
240	Publicize them on public radio.
241	dissapointed in turnout - is it worth coming to read 4 poster boards?? What inspires the public to come?
242	
243	
244	
245	Light music?
246	
247	
248	No
249	
250	
251	
252	
253	
254	
255	
256	Dromoto /advertice hotter!
	Promote/advertise better!
257	
258	The control of the observations were also an almost control of the observation of the obs
259	They could go to places where people are already gathered - churches, downtown, events at parkts
260	Survey is long but I understand its importance. More interaction with people or board may be nice.
261	Announce there w/ everyone's water bill. Too few citizens knew about this at all
262	
263	
264	
265	
266	The overview was very general. More specific info or examples would have been helpful. I was expecting a presentation and then a conversation with participants.
267	or processing in processing and an arrangement of the processing and t
268	It's fine
269	Figure out how to get more participation. Good luck!
270	Educate me on plans and current projects before seeking opinions.
271	Educate the off plans and current projects before seeking opinions.
272	I think its great you came to Lecompton
273	timikits great you came to becompton
274	
275	
276	
277	More analytical information would inform answers on this survey.
<u> </u>	more analytical illiorination would illiorin answers on this sulvey.



278 279	Low turnout. How to interpret some questions?
280 281	
282 283	a small group discussion would have helped me hone my ideas
284 285	Have a welcome statement at the start of the meeting.
286	At the next meeting, provide update (handout) on any policy ideas that have been generated by this open house meeting and survey.
287	Too much paperwork!
288	There are great questions here. I would have liked an opportunity to speak with other citizens in a moderated way about them. If each steering committee memeber ran a small discussion group around each of the signs with questions and people rotated
289 290	
291 292	Allow time for public to speak, record all commetns This only touches on critial planning issues. "How important is sustainability?" really- Do you need to ask that question? I don't think so. What is the goal of this questionnaire? Can this limited exercise provide a starting point?
293	As things progress, committee members share verbally at a short summary
294	Haven't developed enough yet - I look forward to the presentations
295 296	More process information. more staff interaction.
297 298	Real Town Halls
299	If you use specific examples regarding industrial development questions, it might help to answer the quetsions
300 301	
302	Take-away itempen, or pencil or paperclip or something as a reminder to stay tuned and stay involved
303 304	
305	
306	
307	
308	better advertisement
309	
310	More publicity it would be nice to reach more people
311	Talking to people.
312	Think @ having some tunes playing in the survey room
313	not at this time
314	
315	
316 317	
318	



319	
320	Wider spaces on these lines - perhaps have the questions online or in the paper so can reflect on questions prior to meeting.
321	
322	The questions on this survey could be published in advance of the actual meeting - in the LJW and on county and city websites; also posted in advance of the public library. That way the public could have a chance to consider how to express their wants, ne
323	
324	I do not know.
325	
326	
327	
328	
329	Perhaps provide a bit of conversational orientation and introduction, rather than only items to be read.
330	Didn't know open house meetings even occured in this town. Tough when using the LJW as my only news source. Probably just didn't see the notices in the paper.
331	Have mini ipads to complete survey. All these surveys now have to be transferred into digitial form by city cost. Why not have us do the typing onto an ipad and have it be digitally entered by
332	us.
333	We're missing a huge opportunity by not actually talking to people. While surveys are easy & quantifiable, you get much better info & build more trust into the process by engaging in dialogue with citizens. I didn't get any added value by coming to this.
334	dialogue with citizens. I didn't get any added value by conning to this.
335	
336	A weekend meeting so more people can attend.
337	A graphic of current development and zoning
338	A graphic of current development and zoning
339	More info on the plusses and trade-offs for different developers and options in the community.
340	inore into on the plasses and trade ons for anterent developers and options in the community.
341	
342	
343	
344	
345	
346	No
347	
348	See above comment
349	
350	Keep promoting them via all media channels including social media and postal mailers.
351	
352	Publicize them more. I am not aware of these opportunities.
353	Not really. Enjoyed the snickers bar!
354	Additional background reference asnd how existing plan has been implemented or not.
355	
356	N/A
257	



I apprecaite the opportunities. Later in evening would be helpful!
Make the survey available online in order to allow more time to consider answers to the questions
Play music - I would be less inclined to whisper. :-) Food would be a perk, but not essential.
Don't refer to them as "meetings." They are comment opportunities. "Meeting" implies and exchange of views.
Flexible times
This was great. Very comprehensive survey. Can't wait to see where the process goes and continue to provide input.
Chocolate was a great idea. It's always awkward for all concerned I think. Look for better models that are working in other communities.

34. Do you have a suggestion for the new plan's name?

```
1
 2
    Bucket o' Red Tape
 3
 4
   the name is ok
 6
    Horizon Lawrence.
 7
 8
 9
10 No
11
12 No
13
14
15
16 The minority Plan
    Lawrence Tomorrow
17
18
19
20
21
22
23 I like non jargony names. How about 2045 City/County Growth Plan?
24
    Horizon 2050.
25
```

```
26
27
28
29
30
31 Douglas County 2015
32 Just change the number, but review it a LOT more often. Things change annually, let alone over
    10, 15, or 20 years.
33 Greening Lawrence 2040
34
35
36
37 Horizon 20/40 - not very original, but people would know what it was all about.
38
    Sustainable Lawrence by 2030
39
40
41
42
43
    "Yet Another Futile Effort To Rationalize Planning for the Future"
44
45
   no
46
47
48
49
    N/A
50
51
52 Plan 2040
53
54 no, but a focus group to brainstorm this might be a good idea
55 Protect resources
56
57 Oh geez if we don't come up with a clever name then you will hire a consultant for BIG
    bucks....ummmm Connect Lawrence
58
59
60 Meet the new boss, same as the old boss
61
62
    Reaching Above Expectation
63
64 Quality over quantity
65
    Into the future.
66
67
68
69
70
71
```



```
72
 73
 74
 75
     2020 Plan for a Sustainable Future
 76
 77
 78
 79 The Future Is Now
 80
     I am indifferent to the name; the content is what is important.
 81
 82
 83
 84
 85
 86
 87
 88
 89
     No
 90
 91
 92
     no
 93
 94
 95
 96
 97
 98
99
100
101
102
     Horizon 2050 (This provides continuity while moving the focus into the future)
103
104
105
106
107
108
109
110
111
     Lawrence in the 21st century
112
113
114
115
     Lawrence/Douglas County 20 years from now....we did think about it in 2014....
116
     Organic Lawrence:People for Lawrence
117
118
119
```



```
120
121
122
123
124
125
126
127
128 Jayhawk Nation
129
130
131
132
     No
133
134
135
136
137 Lawrnece Area Wellness Revitalization Encouragement and New Community Enterprises
     (L.A.W.R.E.N.C.E) 2030
138 Lawrence Future Vision
139 Something that will instill pride in our city.
140
141
142 Lawrence For The Win 2040!
143
144
145
     Lawrence/Douglas County 2040 Community Plan
146
147
148
     Keep same name to avoid confusion.
149
150
151
152
153
     No.
154
155
156
157
158
159
160 Develode and beyond
161 Vision 2050
     Re-Envisioning Sustainability in Lawrence
163
164
165
166 Lawrence growth and sustainability plan
```



```
167
     No.
168
     Lawrence Tomorrow
169
170
171 No
172
173
174
     Joint City/County Long Term Strategic Plan
175
     No
176
177
178
179
180
181
182 no
183
     Tribute to Dave Corliss' Vision
184
185
186
187
     no
188
189
190
     Leading by Example
191
192
193
194
195 N/A
196
197
198
199
200
201
202
203
204
     no.
205
206
     "Our Whole Lives" A plan for a diverse intergeneraltional, culturally diverse community
207
208
209
210
     Not anything better than "Horizon..."
211
     No.
212
213
214
```

```
215
216
217
     Community Plan 2040
218
219
220
221
222
     Rise and Shine
223
224
225
    Lawrence for Tomorrow
226
227
228 Vista 2050
229
230
     Keeping Lawrence Lawrence
231
232
233
234
235
236
     Douglas County Comprehensive Plan
237
238
239
240 No.
241
     2030 Guide to Planning
242
243
244
245 No
246
     Vision Lawrence!
247
248
249
     Suggest not using a specific year in the name.
250
251
252 No year in name
253
254
255
256
257
     Encompass Lawrence
258
259
     Something that emphasizes sustainability ala "green future"
260
261
262
```



```
263
264
265
266
267
268
     Lawrence Has it All
269
270 Seems irrelevant as long as the goals are good and achieveable.
271
     Resource protection plan
272
273 Time Marches On
274
275
276 Douglas Co. Improvement Plan
277
     Ask grade schoolers to offer names in a competition. The plan will build the Lawrence & Douglas
     County that will be theirs.
278
279
280
281
282
283
284
285
286
     Lawrence: Open and Inclusive
287
     Project Awesome
288
289
290
291 Just DON'T pay a consultant to name it!
292 Blueprint Lawrence
293
     Horizon 2040 or 2050 - however far out projecting
294
295
296
     "Designed for Health"
297
298 Steve
299
     Using Our Past to Guide Our Future
300
301 Darth Vader
302
     Bright Future Plan, Generation 2030, Incomprehensive Plan (yuk yuk)
303
304
305
306
307
308
     Dorothy's Dream
309
     the over the rainbow plan
```



310	
311	
312	Live Lawrence Development Plan, My Lawrence Plan
313	no
314	Horizon 2030 or 2040
315	
316	
317	
318	Moving Inward
319	
320	
321	Keep-Growing-No-Matter-What-Cost-2020
322	Horizon 2050
323	
324	Livabililty and Affordability in Our Reach
325	
326	
327	
328	
329	2050 Vade Mecum
330	No No
331	
332	
333	
334	
335	Vision Lawrence. A Smart Tomorrow. Smart Community. Vision Do.Co. Tomorrow Together,
333	Bright Future, Planning Together
336	bright ratare, rianning rogether
337	
338	
339	Lawrence Douglas County Preservation and Development
340	Living Lawrence
341	Living Lawrence
342	
	Dayand the Harizan
343	Beyond the Horizon Horizon 2020 2.0, because who cares about that first version
344	norizon 2020 2.0, because who cares about that first version
345	No
346	No
347	Laurence /Deugles County Community Dlan Not incominative hystelle what it is
348	Lawrence/Douglas County Comprehensive Plan. Not imaginative, but tells what it is.
349 350	Something that speaks to the promotion of self-reliance, fostering community health, and the
330	
	idea that Douglas County could develop our local resources, skills and strengths to keep dollars in
254	the area.
351	
352	Together 20E0
353	Together 2050
354	



355	
356	something with the word Freestate or Firebird in it
357	
358	
359	
360	
361	Keep Lawrence Local
362	
363	
364	
365	
366	Lawrence-Douglas Co 2020 and beyond
367	It is pretty upsetting when a developer can clear cut 160 acres of wooded land in the county without some regulations. We are reactory instead of proactive!
368	
369	
370	Growing for Good or Good Growing.
371	
372	Vision 2050
373	I think we should sell a sponsorship (like renaming Rock Chalk Park). How about Verizon 2040?







Please answer the following questions as you move through the stations:

County – The unincorporated areas of the county have a unique character. The following questions address issues reflected in planning for the county's long-term future.

A.	How would you describe the character of Douglas County?					
В.	Are you satisfied with the character of Douglas County? Satisfied Not Satisfied 51					
C.	If you are not satisfied with the character, how would you want to change it?					
D.	How important is it to maintain or expand agricultural uses in the county? Very Important 51					
E.	Why is it important or not important to maintain or expand agricultural uses in the county?					
F.	What are two issues facing Douglas County that should be addressed in the updated comprehensive plan?					





Please answer the following questions as you move through the stations:

Vision – A comprehensive plan expresses a community's desires about the future growth of the community. It provides the foundation and framework for making physical development and policy decisions as future populations are accommodated.

1.	How would you describe the character of Lawrence?				
2.	Would you like that character to change, and if so, how?				
3.	Describe your vision for Lawrence and Douglas County in 20 years?				
Growth Management – Lawrence has grown 22,305 (34%) over the last 20 years. The comprehensive plan helps guide and manage where, when, and how development occurs.					
4.	1. As Lawrence has grown over the last several decades, how satisfied are you with the type and quality of development?				
	Satisfied Not Satisfied 51				
5.	I believe Lawrence should grow in a denser fashion to aid in growth management.				
	Agree Disagree 51				
6.	Give us an example of a city you have lived in or visited where you think growth has been managed well?				
7.	What did you particularly appreciate about that city?				





Residential Development – Lawrence and Douglas County have traditionally been strong and desirable residential communities. As growth continues to occur it will be important to guide how and where residential areas develop.

8.	8. How important is it to mix housing types in neighborhoods (single-family, duplex, mult family)?						
	Very I	mportant 4	3	2	Not Important 1		
	 9. Which of the following do you believe need to be improved as it relates to residential development? (circle as many as you like) a. Pedestrian connections b. Street connectivity c. Mix of housing types d. Sense of place unique to each neighborhood e. Inclusion of neighborhood commercial uses f. Higher architectural quality for apartment structures g. Higher architectural quality for single-family & duplex structures h. Inclusion of parks, trails, & open space 10. What do you like best about your neighborhood? 						
funding	g to del		oopulation grows,		nunity's needs and provide emand to provide additional		
11.	comm a. b.	unity grows? (circle Commercial along	e as many as you g a street corridor distinct node at a	like) (e.g. E. 23 rd St major intersect	ion (e.g. Clinton Pkwy. and		
12.	uses.	town is a mix of en What would enhar nce?	nce Downtown and	d its relationshi	ping/eating/entertainment p with the rest of		





Industrial/Economic Development - Over time, the City of Lawrence and portions of unincorporated Douglas County have experienced business and industrial development and growth. As Douglas County continues to grow, there is a recognized need for more industrial and business development in order to provide local job opportunities and contribute to the regional economy.

ional econ	omy.	r Job opportunities	and contribute to the	
13. How s	atisfied are you with the following as unity:	it relates to indust	trial development in the	
a. Physical compatibility with commercial and residential land uses				
Satisfic	ed 3	2	Not Satisfied 1	
b.	Location			
Satisfio 5	ed 33	2	Not Satisfied 1	
c.	Diversity of types of employment			
Satisfion	ed 33	·2	Not Satisfied 1	
d.	Architectural quality of development	t		
Satisfic 5	ed 3	·2	Not Satisfied 1	
	of the following do you believe will dopment opportunities? (circle as many		rove economic	
b. c. d.	Stronger public investment into attr Less process and regulation as proj Stronger public investment nurturin	racting employers ects are developed g new and existing	g small businesses	

incubator) g. Other____





Transportation – As the region grows, multiple modes of transportation will be necessary – vehicular, pedestrian, bicycle, and transit(bus). A healthy transportation network is necessary to accommodate future growth.

15. How	How important is it that development provide pedestrian, bicycle and transit options?					
	/ Important	4	3	2	Not Important 1	
16. How	ı important i	is it to be ab	ole to walk/bicy	cle to work?		
Very 5	/ Important	4	3	2	Not Important 1	
	•		•	tion improvement w	ould you make in the next	
18. How	ı satisfied ar	e you with	vehicular roadv	vay options when tr	aveling across town?	
	sfied	4	3		Not Satisfied	
Parks, Red developed a	creation an	I d Open Sp quire recrea	J	d Facilities – As La nities.	wrence grows, newly	
		•	<i>J</i> ,	Chaparral Park)		
	sfied	4	3	·2	Not Satisfied 1	
	b. Neighbo	rhood (e.g.	Deerfield Park	& Lyons Park)		
	sfied	4	3	2	Not Satisfied 1	
	c. Commur	nity (e.g. So	uth Park & Wa	tson Park)		
	sfied 	4	3	2	Not Satisfied 1	
	d. Regiona	l (e.g. Clinto	on Lake)			
Sati	sfied	4	2	2	Not Satisfied	





e. Linear (e.g. Burroughs's Creek Trail)

	Satisfied 532222	Not Satisfied
		1
	f. Dog Parks	
	Satisfied 522	Not Satisfied 1
	g. Bike Trails/ Walking Paths	
	Satisfied 53222	Not Satisfied
	27	1
20.	Which of the above types of parks would you like to see mogrows?	ore of as the community
21.	What would enhance the parks system?	
22.	What would enhance recreation trails?	
not jus a struc the Cit	ic Resources – Historic and cultural resources play a vital resources play a vital resources play a vital resources play a vital resonomically, but also in more subtle ways. Lawrence's old tural foundation for the City's development, both past and further important visual history and the review of new developments unique.	ler structures literally provide uture. The preservation of
23.	Rank the following in terms of importance:	
	a. Protecting Historic & cultural resources in the city an	nd county
	Very Important 522	Not Important 1
	b. Enhancing the cultural arts in Lawrence and Douglas public art into projects, supporting cultural arts distr	
	Very Important 5222	Not Important





c. Appropriately integrating historic places into new development

	Very Important 54	3	2	Not Important 1
24.	If you only had 1 day to visit and why?	t Lawrence & Dou	glas County, what,	/where would you visit
resour	onment – Horizon 2020 contacts, and sustainability in the last the community grows.			•
25.	How important is the protect	tion of natural res	ources to our com	munity?
	Very Important	3	2	Not Important
26.	How important are the followa. Conserving agricultur	wing to you, as th	_	_
	Very Important 54	3	2	Not Important 1
	b. Integrating natural re	esource protection	n into all types of d	evelopment
	Very Important 54	3	2	Not Important 1
	c. Incentivizing the pro	tection of natural	resources past a m	ninimal threshold
	Very Important 54	3	2	Not Important 1
	d. Using natural resource	ces, such as sand	and rock, to suppo	ort future development
	Very Important 54	3	2	Not Important 1
27.	What would you like to see	done to protect ou	ur natural resource	s?





28.	Moving forward, what is the most important way the community can enhance its sustainability?				
29.	Are there things about Lawrence/Douglas County that you really like and would like to see more?				
30.	Are there things you don't like and would like changed?				
31.	Are there any other comments that you wish to be taken into consideration regarding the Comprehensive Plan Update Process?				
32.	How satisfied were you with this public open house meeting?				
	Satisfied Not Satisfied 51				
33.	Is there anything we could do to improve the meetings?				
34.	Do you have a suggestion for the new plan's name?				

Thank you for your time!

Welcome to the Open House

At today's open house, you will be asked to give input on various topics regarding the vision for our growing community. These topics will be presented in a series of stations that ask you to provide your thoughts through a series of questions on a corresponding survey. This open house is designed to be a self-guided experience, and in order for your comments to be recorded and presented to the Steering Committee your comments must be written.

There are no wrong answers. Comments will be shared with the Steering Committee.

Staff will be present to answer any questions that you may have.

Topic Stations



- Background
- Vision
- Growth Management
- Residential Development
- Commercial Development
- Industrial / Economic
- Transportation
- Parks, Recreation, & Open
 Space
- Historic Resources
- Environment



How Long will this Take?

30+ Minutes



What Does it Do?

The comprehensive plan is a policy guide that describes in text and displays in graphics the **community's vision** for directing future land development. A plan includes several components:

It is a **policy plan**, stating the community's desires for directing land use decisions through the identified goals and polices. It must be flexible to adjust to changing conditions.

It is long-range, considering Lawrence and Douglas County's **expected growth in the future**. Future land use maps graphically display potential development of the community.

It is comprehensive, considering issues such as **demographic**, **economic and transportation factors** that have shaped and will continue to influence land development in Lawrence and the unincorporated areas of Douglas County.

Why Do We Need it?

"Why" we need one: it becomes our road map. It provides the community's vision for accommodating increasing population growth in the coming years and how we want to get there.

Using data about population growth, city infrastructure, and the needs & desires of the community, the **vision for the future** of Douglas County & Lawrence is created.

How is it Used?

The city and county use the comprehensive plan to:

- Evaluate development proposals
- Coordinate development at the fringes of the county's cities
- Form the **foundation** for specific area plans
- Project future service and facility needs
- Meet requirements for federal and state grant programs

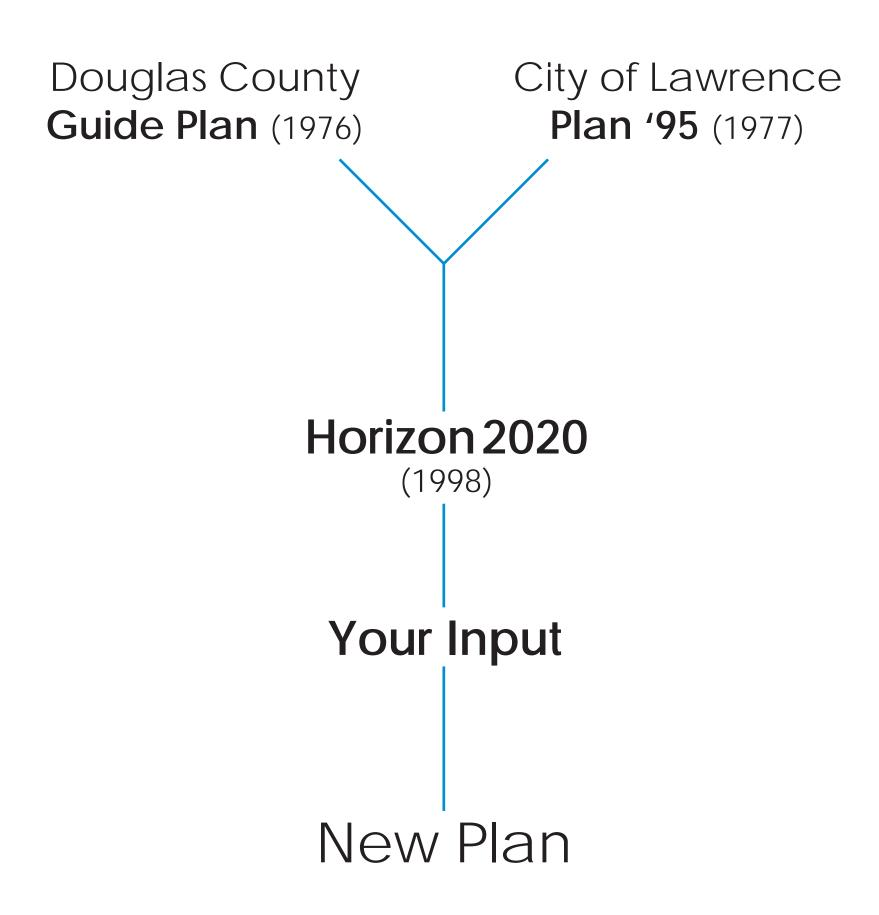


Adoption

Started in 1992, *Horizon 2020* was adopted in **1998** as the first comprehensive plan to govern both unincorporated Douglas County and City of Lawrence.

Amendments

Since *Horizon 2020's* formal adoption, the document has been amended **46 times**, or about **3 times per year**. Through these amendments, many whole chapters of Horizon 2020 have been added or rewritten to ensure it is keeping with the trends and times of the community.



What's Changed?

In the 16 years since *Horizon 2020* became the guiding document for the community, both Lawrence & Douglas County have **experienced changes** in population growth, evolving community facility needs, and many new visions for our community. Some of these were anticipated, others were not.



Why the Update?

Some of the changes in Lawrence and Douglas County since *Horizon 2020* became the guiding document 16 years ago, especially in population growth and facility needs, were anticipated; others were not.

Given the plan's age, recent efforts with water and wastewater master planning, and with the recent 2010 Census data, staff believes a more comprehensive public review is appropriate.

Because the plan has been continuously amended to address changing conditions since adoption, a major rewrite of the plan is not necessary. The recently added and amended chapters, and incorporated sector plans, were developed with significant public input and compromises. The basic tenets of the plan are sound, but there is opportunity to confirm certain concepts or discuss new trends and concepts for future growth and development.

Steering Committee

The Steering Committee is a **10 member advisory board** appointed by the City and County Commissions. It is comprised of **city and county residents** with the primary focus to guide the process for amending *Horizon 2020*. This includes public education, issue identification, and prioritization of issues to submit to the Governing Bodies of the City and County for review, and reviewing the draft and final plan product.

- Chair (City): Mike Amyx
- Chair (County): Nancy Thellman
- Planning Commission (City): Stan Rasmussen
- Planning Commission (County): Clay Britton
- Neighborhood (City): John Gascon
- Business Community (County): Scott Zaremba
- At-Large (City): Bill Ackerly
- At-Large (County): Lisa Harris
- Real Estate/Development (Joint): Kyra Martinez
- School District: Dr. Rick Doll


Thank You!

Your input today is the most valuable guidance anyone can give in this process! Make sure to follow up with the plan as it proceeds to completion.

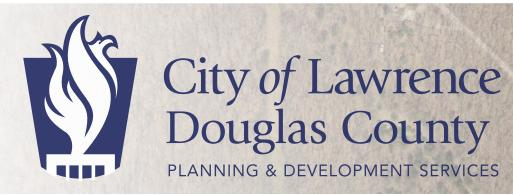

















Update Process Timeline

February

Douglas County and City of Lawrence create the **Horizon 2020 Steering Committee** to oversee and guide the process for reviewing the draft and final plan products, including public education, and issue identification and prioritization.

April - July

Open House Meetings throughout Douglas
County and Lawrence to gather input, ideas, and
comments about the future of our community.
Public Input Opportunity

Winter/Spring

Development of the **Issues Action Report** for Steering Committee and other governing bodies. Planning Commission, City Commission, and County Commission will adopt the report.

Public Input Opportunity

Fall

Horizon 2020 Steering Committee will review the Draft Comprehensive Plan against the Issues Action Report.

2014

Spring/Summer

Meetings with the **Community** and **Stakeholders** to get ideas, thoughts, and input on the future of Douglas County and Lawrence.

Public Input Opportunity

Fall/Winter

Horizon 2020 Steering Committee and Planning Staff will collect and study the comments and suggestions to understand the issues and needs of the community.

2015

Throughout 2015

Planning Staff will work on writing and developing the identified plan revisions, with guidance from the Horizon 2020 Steering Committee.

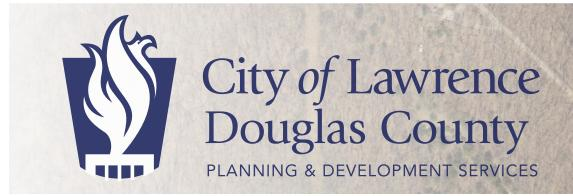
Fall/Winter

Draft Comprehensive Plan will be scheduled for consideration by the Planning Commission, Lawrence City Commission, and the Douglas County Commission.

Public Input Opportunity

Winter 2016

Adoption of the Comprehensive Plan
Public Input Opportunity

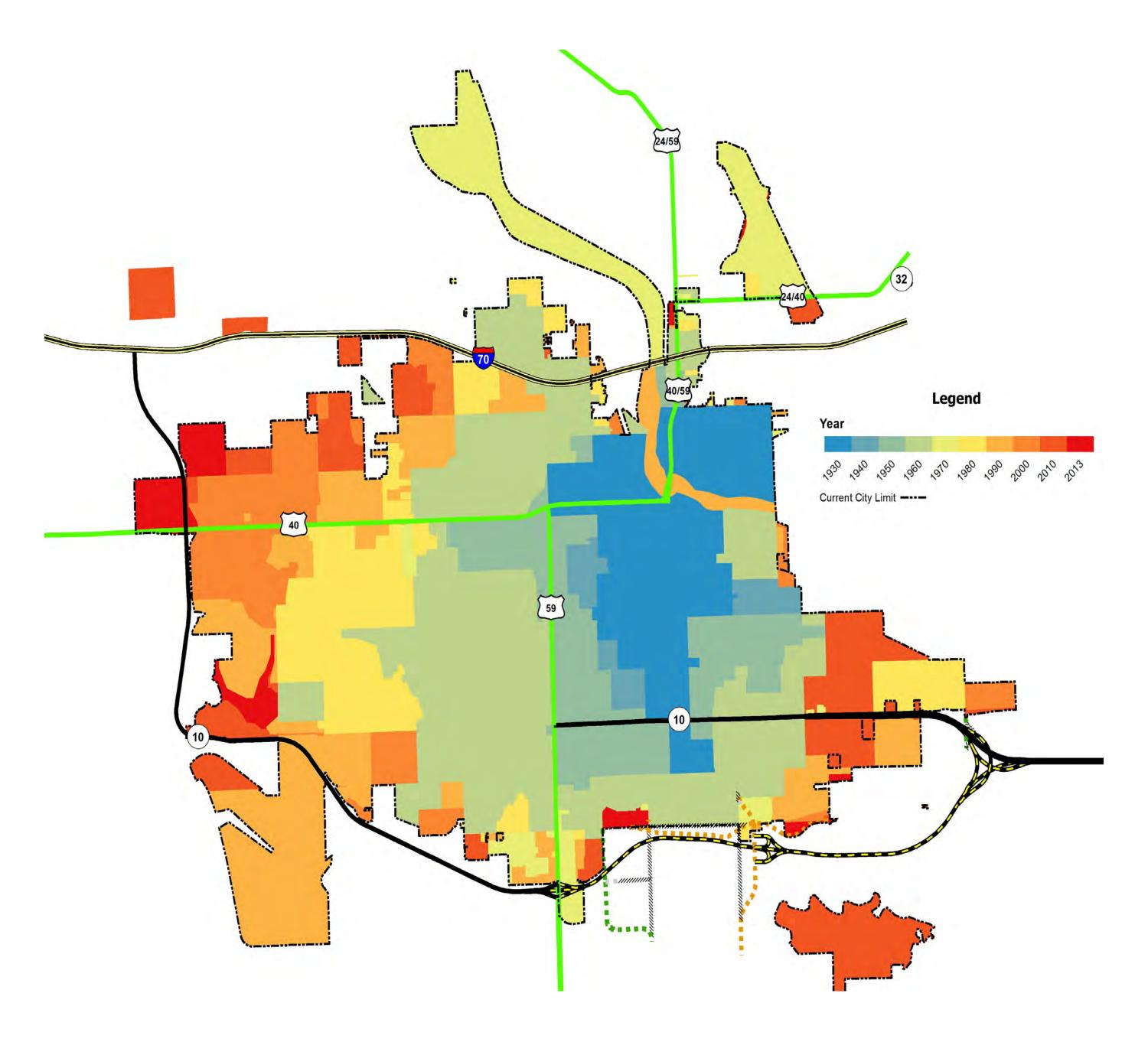




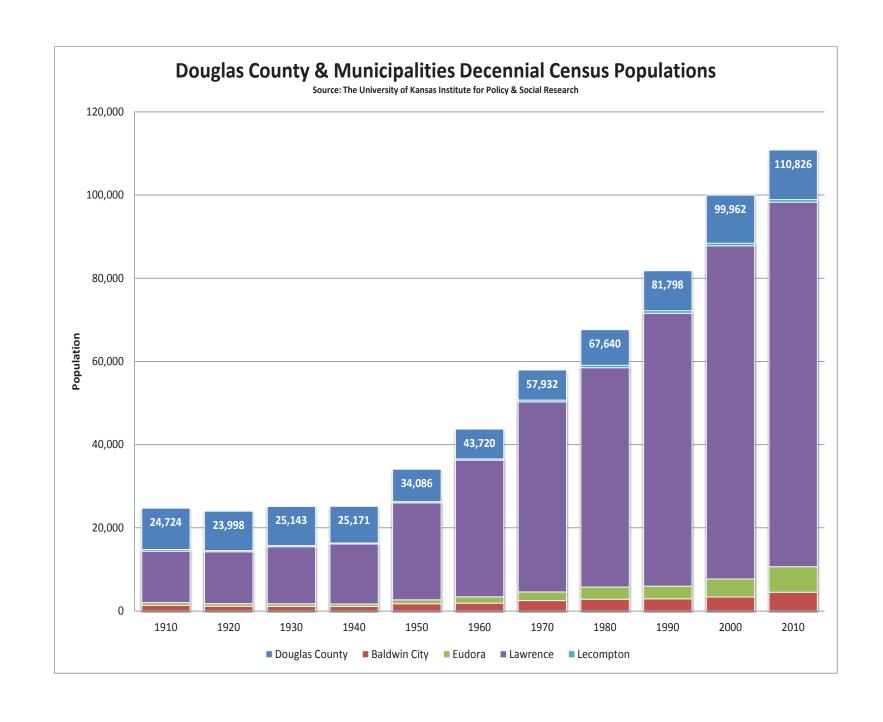




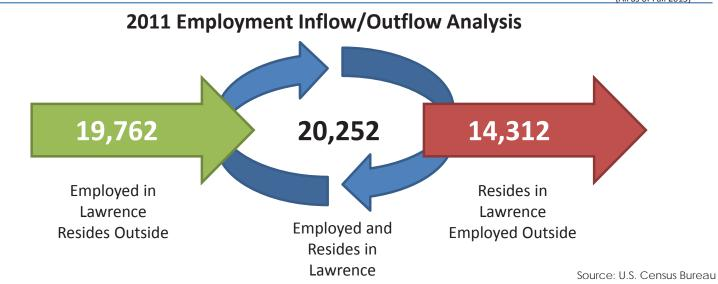
Lawrence's Growth: 1930 to Present

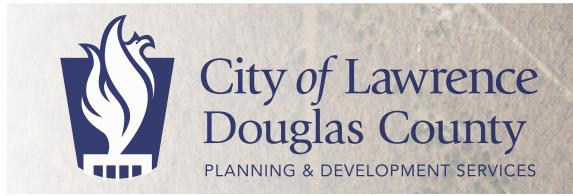


Growth & Demographics Today



	Douglas County	Lawrence
Total Population	110,826	87,643
Median Age	26.7	28.4
Age 65 +	8%	9%
Labor Force	65,623 (59% of Total Pop.)	52,702 (60% of Total Pop.)
2013 Avg. Unemployment	5.3%	5.6%
Owner-Occupied Housing	49%	44%
School Age Children	22,096 (20% of Total Pop.)	16,943 (19% of Total Pop.)
KU Enrollment: 24,435	HINU Enrollment: 1,000+	Baker Enrollment: 940 (All as of Fall 2013)











The unincorporated areas of the county have a unique character. The following questions address issues reflected in planning for the county's long-term future.

Question A: How would you describe the character of Douglas County?

Question C: If you are not satisfied with the character, how would you want to change it?

Question D: How important is it to maintain or expand agricultural uses in the county?

5—4—3—2—1 Very Not Important

Question E: Why is it important or not important to maintain or expand agricultural uses in the county?

Question F: What are two issues facing Douglas County that should be addressed in the updated comprehensive plan?





A comprehensive plan expresses a community's desires about the future growth of the community. It provides the foundation and framework for making physical development and policy decisions as future populations are accommodated.

Question 1: How would you describe the character of Lawrence?

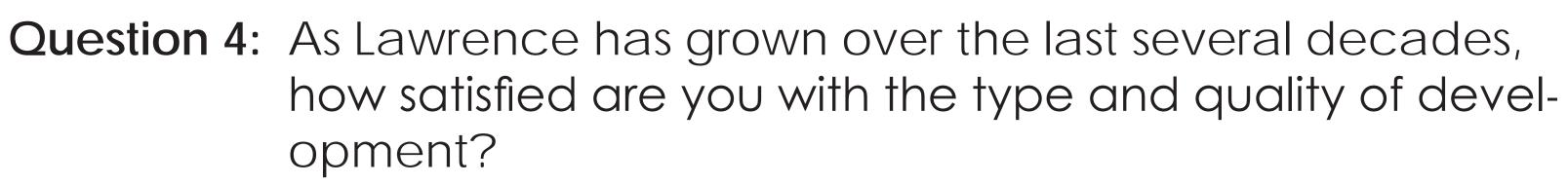
Question 2: Would you like that character to change, and if so, how?

Question 3: Describe your vision for Lawrence & Douglas County in 20 years.



Growth Management

Lawrence's population has grown by 22,035 (34%) people over the last 20 years. The comprehensive plan helps guide and manage where, when, and how development occurs.





Question 5: I believe Lawrence should grow in a denser fashion to aid in growth management.

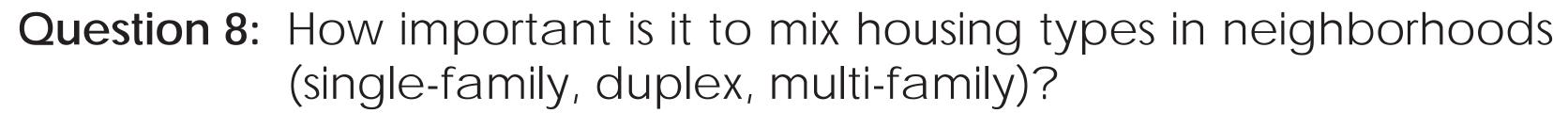
Question 6: Give us an example of a city you have lived in or visited where you think growth has been managed well?

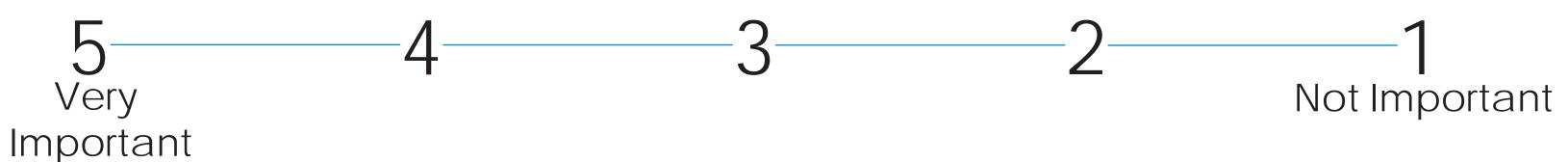
Question 7: What did you particularly appreciate about that city?



Residential Development

Lawrence and Douglas County have traditionally been strong and desirable residential communities. As growth continues to occur it will be important to guide how and where residential areas develop.





Question 9: Which of the following do you believe need to be improved as it relates to residential development?

(Circle as many as you like)

- A. Pedestrian connections
- B. Street connectivity
- C. Mix of housing types
- D. Sense of place unique to each neighborhood
- E. Inclusion of neighborhood commercial uses
- F. Higher architectural quality for apartment structures
- G. Higher architectural quality for single-family & duplex structures
- H. Inclusion of parks, trails, & open space

Question 10: What do you like best about your neighborhood?



Commercial Development

Commercial uses support a community's needs and provide funding to deliver services. As population grows, there will be demand to provide additional commercial (service and retail) developments.

- **Question 11:** Which of the following types of commercial development do you prefer?
 - A. Commercial along a corridor (e.g. E. 23rd St., S. Iowa St.)
 - B. Commercial in a distinct node at major intersections (e.g. Clinton Pkwy. & Kasold Dr.)
 - C. Integrated into neighborhoods at a smaller scale

Question 12: Downtown Lawrence is a mix of employment, residential, and shopping/eating/entertainment uses. What would enhance Downtown and its relationship with the rest of Lawrence?



Industrial/Economic Development

Over time, the City of Lawrence and portions of unincorporated Douglas County have experienced business and industrial development and growth. As Douglas County continues to grow, there is a recognized need for more industrial and business development in order to provide local job opportunities and contribute to the regional economy.

Question 13: How satisfied are you with the following as it relates to industrial development in the community:

Physical compatibility with commercial and residential land uses




- Question 14: Which of the following do you believe will do the most to improve economic development opportunities? (Circle as many as you like)
 - A. Greater availability of industrially zoned property
 - B. Increasing the skilled workforce
 - C. Stronger public investment into attracting employers
 - D. Less process and regulation as projects are developed
 - E. Stronger public investment nurturing new and existing small businesses
 - F. Creation of various types of employment incubators (like KU's bioscience incubator)
 - G. Other (explain)






As the region grows, multiple modes of transportation will be necessary – vehicular, pedestrian, bicycle, and transit (bus). A healthy transportation network is necessary to accommodate future growth.





Question 16: How important is it to be able to walk/bicycle to work?



Question 17: If money were no object, what transportation improvement would you make in the next 20 years?

Question 18: How satisfied are you with vehicular roadway options when traveling across town?





Parks, Recreation, & Open Space

As Lawrence & Douglas County grows, newly developed areas will require recreational opportunities.

Question 19: How satisfied are you with the following types of parks:

Mini/Play-lots (e.g. Ludlam Park & Chaparral Park)

Neighborhood (e.g. Deerfield Park & Lyons Park)

Community (e.g. South Park & Watson Park)

Regional (e.g. Clinton Lake)

Linear (e.g. Burrough's Creek Trail)

Dog Parks

Bike Trails / Walking Paths

Question 20: Which of the above types of parks would you like to see more of as the community grows?

Question 21: What would enhance the parks system?

Question 22: What would enhance the recreation trails?





Historic and cultural resources play a vital role in our day-to-day lives, not just economically, but also in more subtle ways. Older structures literally provide a structural foundation for development in the county and city, both past and future. The preservation of important visual history and the review of new development ensure the county and the city remains unique.

Question 23: Rank the following in terms of importance:

Protecting historic & cultural resources in the city and county				
5 Very Important	4	3	2	Not Important
•		rs in Lawrence are projects, support	•	3 · O
Appropriate 5 Very Important	ely integrating4	historic places in 3	to new deve	lopment 1 Not Important

Question 24: If you only had 1 day to visit Lawrence & Douglas County, what/where would you visit and why?





Horizon 2020 contains goals and policies related to water resources, natural resources, and sustainability in the human/built-environment. Environmental protection is of value as the community grows.

Question 25:	How important is the protection of natural resources to
	our community?

5——4——3——2——1 Not Important

Question 26: How important are the following to you, as the community grows:

Conserving agricultural lands

Integrating natural resource protection into all types of development

5		I	<i>J</i> 1	l l
		2		1
S	4	5		
Very				Not
Important				Important

Incentivizing the protection of natural resources past a minimal threshold

	•		•	
5	4	3	2	1
Very	-			Not
Important				Important

Using natural resources, such as sand and rock, to support future development

<u> </u>	/\	2	 1
J	4	J	
Very			Not
mportant			Important

Question 27: What would you like to see done to protect our natural resources?

Question 28: Moving forward, what is the most important way the community can enhance its sustainability?





February

Douglas County and City of Lawrence create the Horizon 2020 Steering Committee to oversee and guide the process for reviewing the draft and final plan products, including public education, and issue identification and prioritization.

Public Input Opportunity

April - July

Open House Meetings
throughout Douglas
County and Lawrence
to gather input, ideas,
and comments about the
future of our community.
Public Input Opportunity

Winter/Spring

Development of the

Issues Action Report for
Steering Committee and
other governing bodies.
Planning Commission,
City Commission, and
County Commission will
adopt the report.
Public Input Opportunity

Fall

Horizon 2020 Steering
Committee will review
the Draft Comprehensive
Plan against the Issues
Action Report.

2014

Spring/Summer

Meetings with the Community and Stakeholders to get ideas, thoughts, and input on the future of Douglas County and Lawrence.
Public Input Opportunity

Fall/Winter

Horizon 2020 Steering
Committee and Planning
Staff will collect and
study the comments and
suggestions to understand
the issues and needs of the
community.

2015

Throughout 2015

Planning Staff will work on writing and developing the new comprehensive plan, with guidance from the Horizon 2020 Steering Committee.

Fall/Winter

Plan will be scheduled for consideration by the Planning Commission, Lawrence City Commission, and the Douglas County Commission.

Public Input Opportunity

Winter 2016

Adoption of the Comprehensive Plan
Public Input Opportunity

Name this Plan

A new plan certainly needs a new name! We welcome your suggestions on what this plan for the community's future should be called.

What Happens Next

These meetings are the foundation for ensuring the new comprehensive plan includes the community's thoughts and vision. Staff will take all the input received, and with the help of the Steering Committee, will prioritize the issues. After prioritizing the issues, a draft Comprehensive Plan will be developed.

Email

If you think of another idea later, you can email us at:

CompPlanUpdate@lawrenceks.org

On the Web

Find more information on the Plan's website

lawrenceks.org/pds/horizon-2020update-process

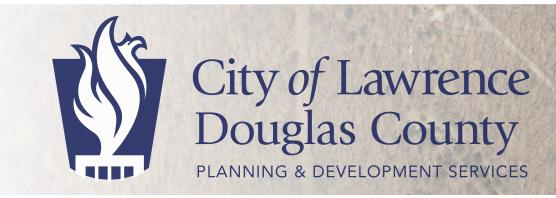
Stay Up-to-Date

Would you like to be notified of upcoming Plan Events? Get email notifications at:

http://lawrenceks.org/subscriptions

Thank You!

Your input today is the most valuable guidance anyone can give in this process! Make sure to follow-up with the plan as it proceeds to completion.





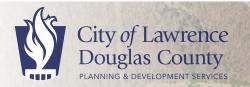


Public Input Analysis Report



Comprehensive Plan Update









Executive Summary

Overview

With two survey instruments of varying methods and inputs captured, this report is intended to provide a quick overview of the key findings of both surveys. While both surveys were completed with differing goals and methods, there were consistent issues that were readily apparent in both results.

ETC Survey

This <u>survey</u> was conducted by the ETC Institute in the spring of 2014 of residents of unincorporated Douglas County and also residents within the City of Lawrence. With the intent of capturing a statistically valid finding, the ETC Institute conducted a random sample of households throughout both the Lawrence and Douglas County that returned 1,046 surveys. The sample and survey was constructed to ensure the findings were both consistent with the socio-economic construct within the community and that the findings were quantitatively measurable.

Open House Survey

To provide a forum for written input, gain more open-ended comments, and compliment the findings of the ETC Survey, the Horizon 2020 Steering Committee and Planning Staff conducted a series of Open House Forums to supplement the quantitative results with qualitative input. This survey was gathered over the course of four months, both during the nine public forums as well as online.

Results

Both surveys resulted issues that the community felt was the most important. As a way to concisely identify the key issues, this report was created to provide a list of 16 of the key issues. The following analysis includes questions on both surveys that highlighted these topics, the chapters in *Horizon 2020* that speak to those issues, and staff's professional opinion of how strong the existing Horizon 2020 document addresses these issues.

	Policy
Issue	Strength in
13340	Horizon
	2020
1 Create Employment Opportunities	High
2 Downtown Stability	High
3 Quality Housing for All Incomes	Low
4 Managing Future Lawrence Growth	Medium
5 Better Protection of Natural Resources	High
6 Sidewalks/Trails/Walking Paths	High
7 Arts & Cultural Amenities	Low
8 Bicycle & Pedestrian Safety	High
9 Utilizing Existing Retail Space	Medium
10 Small Neighborhood Retail	Medium
11 Major In-Fill Redevelopment	Medium
12 Increasing Height/Density	Low
13 Parks, Recreation, and Open Space	Medium
14 Preserving Historic Buildings & Structures	Medium
15 Expansions of Downtown Retail	High
16 Maintaining Agricultural Uses in Douglas County	Medium

Issue 1: Create Employment Opportunities

Analysis:

<u>Description</u>: Throughout both the Open House survey and also the ETC Survey,

employment/job creation was the major issue that was a constant concern

throughout Douglas County and Lawrence.

Input: Open House Survey: Question 13c, 14

ETC Survey: Question 1m/2, 3i/4, 5i, 16d

Reference: Horizon 2020: Chapter 7: Industrial and Employment-Related Land Use, 12:

Economic Development

<u>Horizon 2020 Policy Strength</u>: **High** || *Horizon 2020* devotes an entire chapter to this issue. The main focus of existing policies and goals is principally oriented towards attracting and growing existing businesses through ensuring the availability of appropriately zoned land and other similar land use related policies, stressing the need for diverse categories of employment uses. One area, however, that could be better represented in the plan is options for funding economic development.

Issue 2: Downtown Stability

Analysis:

Description: Expressed in both the write-in sections as well as the questions

themselves, this topic was a principal concern throughout the Open House

process.

Input: Open House Survey: Question 12, 24

ETC Survey: Question 1c/2, 1h/2, 3f/4, 3g/4, 5o/6, 12, 16f, 15a

Reference: Horizon 2020: Chapter 6: Commercial Land Use, 11: Historic Resources

Horizon 2020 Policy Strength: High || The prominence of Downtown Lawrence as a commercial and cultural commodity is strongly worked into Horizon 2020 at present, especially its place as the dominant commercial and cultural center for Lawrence. Chapter 11: Historic Resources is in need of updating with respect to the utilization of historic resources to enhance economic development and to foster our sense of place by the identification, evaluation, documentation, and preservation of historic resources.



Issue 3: Quality Housing for All Incomes

Analysis:

<u>Description</u>: The concern most commonly expressed regarding this issue was availability, but also geography in the community was also significant.

Input: Open House Survey: Question 8, 9c

ETC Survey: Question 1c/2, 1e/2, 3h/4, 5g/6

Reference: Horizon 2020: Chapter 4 (partial): Growth Management, 5 (partial):

Residential Land Use

Horizon 2020 Policy Strength: Low || While the current plan does have a chapter on residential uses, affordable housing has a minimal appearance (Chapter 5: Policy 4.6). With some of the recent situations within the national and local economy, affordable housing is an issue that is both a concern within Lawrence, but also throughout Douglas County.

Issue 4: Managing Future Lawrence Growth

Analysis:

<u>Description</u>: This was a main concern during the creation of *Horizon 2020*, and a strong concern for both residents within Lawrence, as well as those outside of it in survey responses. This issue also dovetails with the desire to maintain agricultural uses in the county.

Input: Open House Survey: Question 4, 5, 6/7, 26a, 27

ETC Survey: Question 1c/2, 1o/2, 3p/4, 3q/4, 5d/6, 5k/6, 16b, 16e

Reference: Horizon 2020: Chapter 4: Growth Management, 5: Residential Land Use, 6:

Commercial Land Use, 7: Industrial and Employment-Related Land Use, 8:

Transportation, 12: Economic Development

<u>Horizon 2020 Policy Strength</u>: Medium || The significance of this issue has not declined and it showed in both surveys. While *Horizon 2020* does contain significant goals and policies towards managing growth, revisions and additions may be necessary to bring them more in-line with best practices, the current state of the economy, and the physical reality of the community.



Issue 5: Better Protection of Natural Resources

Analysis:

<u>Description</u>: An issue that received strong responses in both surveys, which is also seen to be of interest for both residents within the rural and urbanized areas of Douglas County.

<u>Input</u>: Open House Survey: Question 5, 25, 26a, 26b, 26c, 26d, 27

ETC Survey: Question 1a/2, 1l/2, 1o/2, 3j/4, 3q/4, 5d/6, 5n/6, 16a, 16e

Reference: Horizon 2020: Chapter 16: Environment

<u>Horizon 2020 Policy Strength</u>: **High** || The recent creation of Chapter 16: Environment provides up-to-date policy language, giving *Horizon 2020* a strong stance on this topic.

Issue 6: Sidewalks/Trails/Walking Paths

Analysis:

<u>Description</u>: In both surveys, residents expressed the need for more bicycle and pedestrian infrastructure.

<u>Input</u>: Open House Survey: Question 9a, 9h, 15, 16, 19e, 19g, 20, 22

ETC Survey: Question 1f/2, 1i/2, 3d/4, 5c/6, 7e/8, 7f/8, 7g/8, 7h/8, 7i/8, 7j/8

Reference: Horizon 2020: Chapter 8: Transportation, 10: Community Facilities, 16

(partial): Environment

<u>Horizon 2020 Policy Strength</u>: **High** || Through the incorporation of T2040 in Chapter 8: Transportation, an importance is placed on the development of infrastructure for multiple modes of transportation. New efforts related to multi-modal issues were incorporated in T2040, leading to new policies for developing complete streets and other initiatives in the City of Lawrence.

Issue 7: Arts & Cultural Amenities

Analysis:

<u>Description</u>: A major topic of concern and/or interest within the Lawrence & Douglas

County community, even though there was not a high number of

questions dedicated specifically for this topic.

<u>Input</u>: Open House Survey: Question 10, 23b, 29

ETC Survey: Question 1j/2, 3u/4, 5a/6, 5l/6

Reference: N/A

<u>Horizon 2020 Policy Strength</u>: Low || While there are a few indirect policies that have an effect on this issue, there is not a set of direct policies that address the concerns and issues expressed by the respondents regarding arts and culture.

Issue 8: Bicycle & Pedestrian Safety

Analysis:

<u>Description</u>: While many responses see the availability of facilities as an issue, an equal, if not stronger, concern is the safety people feel while using bicycle and pedestrian facilities.

Input: Open House Survey: Question 9a, 15, 16, 17, 21, 22, 29, 30

ETC Survey: Question 1f, 1i/2, 3d/4, 5c/6,7e, 7f, 7g, 7h, 7m/8

Reference: Horizon 2020: Chapter 4 (partial): Growth Management, 8: Transportation,

10: Community Facilities, 16 (partial): Environment

<u>Horizon 2020 Policy Strength</u>: **High** || Chapter 5 of T2040 (Chapter 8: Transportation) devotes a considerable number of policies that speak to the safety of both modes of transportation.

Issue 9: Utilizing Existing Retail Space

Analysis:

<u>Description</u>: While not as clear in the response from the surveys, there is considerable strength in the views and desires of a sizeable portion of respondents to encourage the use of existing retail spaces before creating new space.

Input: Open House Survey: Question 12, 28, 29

ETC Survey: Question 1q/2, 3p/4, 15a, 15d, 16b, 16c, 16e, 16f



<u>Reference</u>: Horizon 2020: Chapter 4 (partial): Growth Management, 6: Commercial Land Use, 12 (partial): Economic Development

<u>Horizon 2020 Policy Strength</u>: Medium || There are currently many policies that speak to a more general set of policies and goals, but specifically prioritizing the utilization of existing retail space over the creation of new spaces may need to be addressed.

Issue 10: Small Neighborhood Retail

Analysis:

<u>Description</u>: Responses indicated that residents wanted the inclusion of small retail centers within their neighborhoods.

<u>Input</u>: Open House Survey: Question 5, 9e, 11c

ETC Survey: Question 3s/4, 5b/6, 15c, 15d, 16c, 16g

Reference: Horizon 2020: Chapter 4 (partial): Growth Management, 6: Commercial

Land Use

<u>Horizon 2020 Policy Strength</u>: Medium || While the framework for inclusion of small neighborhood retail centers exists, locational and prioritization policies may need to be incorporated into the update.

Issue 11: Major In-Fill Redevelopment

Analysis:

<u>Description</u>: The topic was mentioned in both surveys in terms of importance to the community. Promoting major in-fill development utilizes existing land resources before developing undisturbed areas.

Input: Open House Survey: Question 5, 11, 12, 28, 30

ETC Survey: Question 1q/2, 3p/4, 3s/4, 11/12, 15d, 16

<u>Reference</u>: *Horizon 2020*: Chapter 4: Growth Management, 5: Residential Land Use, 6: Commercial Land Use, 7: Industrial and Employment-Related Land Use

<u>Horizon 2020 Policy Strength</u>: Medium || Policies exist that encourage and accommodate in-fill redevelopment, but may need to be reviewed to give them strength.



Issue 12: Increasing Height/Density

Analysis:

<u>Description</u>: Respondents of the survey indicated that they were willing to accept developments of increased heights and density.

Input: Open House Survey: Question 5, 28, 30

ETC Survey: Question 1q/2, 3p/4, 15a, 16b, 16e, 16f, 16g

Reference: Horizon 2020: Chapter 4: Growth Management

<u>Horizon 2020 Policy Strength</u>: Low || Some policies exist to allow for developments of increased height and density as an effective growth management strategy. More policies are needed to address how and where they are located.

Issue 13: Parks, Recreation, and Open Space

Analysis:

<u>Description</u>: Provisions for parks, recreation and open space contribute to the overall livability of a community.

Input: Open House Survey: Question 9h, 19 a-g, 20, 21, 22, 24

ETC Survey: Question 1f/2, 1n/2, 3c/4, 3d/4, 3t/4, 5h/6

Reference: Horizon 2020: Chapter 9: Parks, Recreation, Open Space Areas and

Facilities, 10: Community Facilities, 16 (partial): Environment

<u>Horizon 2020 Policy Strength</u>: Medium || The promotion of and provision for parks, recreation, and open space are included in the comprehensive plan but may need to be updated to reflect current amenities, trends, and future needs.

Issue 14: Preserving Historic Buildings & Structures

Analysis:

<u>Description</u>: An issue for both Douglas County as well as the City of Lawrence, ensuring the structures and landscapes that help define both the history and character of the community are kept for future generations.



Input: Open House Survey: Question 9d, 23 a-c, 24

ETC Survey: Question 1b/2, 5j/6

Reference: Horizon 2020: Chapter 5 (partial): Residential Land Use, 6: Commercial

Land Use, 11: Historic Resources

<u>Horizon 2020 Policy Strength: Medium || Chapter 11: Historic Resources is a chapter that is completely dedicated to this issue; however, it is in need of updating and revision.</u>

Issue 15: Expansions of Downtown Retail

Analysis:

<u>Description</u>: In a similar line as the stability of Downtown Lawrence, the concern with the mixture of the commercial uses, with other uses, within the core is also a notable concern among a larger portion of survey respondents.

<u>Input</u>: Open House Survey: Question 11, 12, 30

ETC Survey: Question 1h/2, 3f/4, 15a, 15d, 16f

Reference: Horizon 2020: Chapter 6: Commercial Land Use, Chapter 11: Historic

Resources

<u>Horizon 2020 Policy Strength</u>: **High** || The stability, and ensuring the prominence of the Downtown within the community is addressed, by encouraging and supporting the development of a broad mix of land uses, with an emphasis on retail as a major land use, the provision of parking facilities, improved accessibility, and the expansion of Downtown Lawrence while maintaining the integrity of surrounding neighborhoods.

Issue 16: Maintaining Agricultural Uses in Douglas County

Analysis:

<u>Description</u>: This item entails both the preservation of prime agricultural soils (Type I & II), and ensuring that the historic land use that has been the predominant feature of Douglas County for many decades is not permanently or inappropriately lost to development.

<u>Input</u>: Open House Survey: Question D, E, F, 5, 26a, 27, 28, 29, 30



ETC Survey: Question 1a/2, 1o/2, 1q/2, 3q/4, 5q/6, 16a, 16b, 16e

Reference: Horizon 2020: Chapter 4: Growth Management, 7: Industrial and

Employment-Related Land Use, 9 (partial): Park, Recreation, Open Space

Areas and Facilities, 16: Environment

Horizon 2020 Policy Strength: Medium || Due to agriculture's place and prominence in the county, there is similar prominence given to it throughout various chapters of the existing comprehensive plan. Chapter 7: Industrial and Employment-Related Land Use and Chapter 16: Environment both contain policies that address preservation of high-quality agricultural soils, but the plan may need to incorporate more policies regarding growth management/sprawl that address the economic importance of agriculture to the community.



Public Forum Analysis Report



Comprehensive Plan Update

ATTENTION ALL **DOUGLAS COUNTY RESIDENTS**

Are these issues important to you?

- Job Creation
- Development
- Quality Housing

- Retail Development
- Parks, Recreation & Open Space



We need



November 5 | 6-8 p.m.

Lawrence High School Cafeteria Topics for Discussion: Downtown Lawrence Issues, Quality Housing for all Incomes, Maintaining Agricultural Uses in Douglas County and Growth Management

November 12


Lawrence High School Cafeteria **Topics for Discussion: Creation of Employment** Opportunities, Retail Development Issues, Parks, Recreation & Open Space and Arts & Cultural

Each forum will be divided into four, 20-minute discussion sessions with a moderator. Your thoughts on the future of Lawrence and Douglas County is valued and important! Visit our Comprehensive Plan update website at lawrenceks.org/pds/horizon-2020-update-process.

Connect with Us!

lawrenceks.org • (785) 832-3150

Public Forum **Analysis Report**







Public Forum Highlights

Facilitators

November 5, 2014

- o Bill Ackerly
- o John Gascon
- Kyra Martinez
- o Lisa Harris
- o Mike Amyx
- o Nancy Thellman
- o Rick Doll
- Scott Zaremba

November 12, 2014

- o Bill Ackerly
- o Charlie Bryan
- o Clay Britton
- o John Gascon
- o Kyra Martinez
- o Mike Amyx
- o Scott Zaremba
- o Stan Rasmussen

Total Attendance: 72

November 5th: 37
 November 12th: 35

"Name that Plan" Suggestions

- 1. A Lawrence, Douglas County, Kansas conversation and guide to the future of our community.
- 2. City and County View a Lawrence, Douglas County, Kansas conversation and guide to the future
- 3. Dorothy's Dream
- 4. Horizon 2030
- 5. Sense of Place
- 6. Sustainable Growth is an Oximoron
- 7. "TFIN": The Future is Now 2050
- 8. 2040 Vision
- 9. 2080 Douglas County
- 10. Ad Astra Exaspera
- 11. Destination: Lawrence
- 12. Douglas County Feel the Bounty
- 13. Horizon 2.0
- 14. Lawrence Ahead
- 15. Liveable Community
- 16. Our Town 2040

Public Forum No. 1

November 5, 2015

6pm to 8pm

Lawrence High School Cafeteria

1. Downtown Lawrence Issues (6th St. to 11th St., Vermont St. to Rhode Island

St.) (NOVEMBER 5)

- What are we doing right? (e.g.: events/parades, variety of uses, historic quality)
 - 1. Active, vibrant, walkable
 - 2. Walkable, variety, diversity of restaurants/eatery
 - 3. Infill development living/working
 - 4. Vertical
 - 5. Events, Final Fridays, Runs
 - 6. Farmers markets
 - 7. Locally-owned downtown retail/eatery
 - 8. Library destination
 - 9. Parking downtown
 - 10. South Park
 - 11. Arts Corridor/Murals
 - 12. Variation/balance of business
 - 13. Community involvement young population a plus
 - 14. Mass. St. doesn't seem to struggle
 - 1. What effect does new commercial have on Mass?
 - 15. Mass. St. vibrant and attractive to new residents
 - 16. Distinctive from north and south
 - 17. Christmas Parade
 - 18. Enjoyable parking ticket experience

- 19. New garages are assets
- 20. Lighting safe for early walking
- 21. Sidewalk dining good = vibrancy
- 22. Like it the way it is
- 23. Maintain
- 24. Prime example of placemaking cluster development
- 25. Diversity mixed use
- 26. Affordable Housing
- 27. Series of events
- 28. Parks and Recreation upkeep/planters
- 29. Parking spaces starting to keep up with demand
- 30. Mix of uses (so many businesses)
- 31. More residential key to vitality
 - 1. Balance how tall we go?
 - 2. Identify right places for height
- 32. Events draws own residents and visitors
- 33. Holiday lights!
- 34. Parades
- 35. Fireworks
- 36. Events
- 37. Safety
- 38. Important draw
- 39. A hub/heart of Lawrence
- 40. Downtown boutique flavor

- 41. Mix of residential but not heavily
- 42. Senior citizens important to draw
- 43. Should not be focused on bars/night clubs
- 44. Downtown as a venue
- 45. Infill development
 - 1. 9th and New Hampshire area
- 46. Supporting requests for incentives
- 47. Outside dining
- 48. Public art
- 49. Landscaping

2. What could we be doing better?

- 1. Encourage less cars use bus system
- 2. Large number of pars, eatery (health of retail versus eatery)
- 3. RIVERFRONT
- 4. Office space $(1^{st} floor)$ less vibrancy, less space for retail
- 5. No thru streets downtown staged areas for events
- 6. Dedicated area for events
- 7. Lawrence residents part of all decisions
- 8. Parking and lighting of garages (affects area neighborhoods)
- 9. Need of grocery (any size) North Lawrence, Downtown Lawrence
- 10. Year round structures ex. farmers market
- 11. Parks and Recreation coordinate events. Is events too much in Downtown?
- 12. More benches in right places

- 13. Homeless use of benches
- 14. Vermont and New Hampshire wayfinding for businesses, needs signage, also side streets
- 15. Pay for parking
- 16. Businesses are heightened shopping versus buying
- 17. Better coordination with city/businesses for outside dining
- 18. Better organization of paper dispensers
- 19. More walkable
- 20. More access sidewalk dining
- 21. Encourage small specialty shops more affordable
- 22. Growth
 - 1. North of the River
 - 2. 9th Street Corridor
 - 3. Up cluster like downtown
- 23. Focus on Millennials/Retired
- 24. Close Mass. St. create living room to businesses (activity area)
 - Ex. 16th St. Denver CO, Santa Monica, Pearl Boulder, Ft. Collins, Austin
 - 2. Try in stages education
 - 3. Buy-in from Downtown Lawrence Association business owners
- 25. Another parking garage
- 26. Rapid Transit (climate change)
- 27. More infill/increased density compatibility
- 28. Grocery/pharmacy

- 29. Sidewalk maintenance wider/ADA
- 30. More public seating
- 31. Bicycle parking
- 32. Parking ADA and close proximity to doors underground or elevated parking
- 33. Sidewalk walkability reduced by sidewalk dining encroachment
- 34. Parking/safety issues with events
- 35. Development should include adequate parking
 - 1. Solutions: trolley/shuttle
- 36. Height should maintain
- 37. Covered parking within scale of existing buildings
- 38. Remove 90 foot tall building height cap
- 39. Perceived parking problem
- 40. Better plan for parking in area
 - 1. Ex. Iowa City, IA; Lincoln, NE; Columbia, MO
 - 2. Future costs?
- 41. Mobility to core services residential density on side streets

3. What threatens Downtown Lawrence?

- 1. Court house (HRC), keep watch no obstructions. Watkins
- 2. Bar outnumber retail, housing
- 3. Safety issues doe to number of bars/college-age
- 4. Transient population/homeless safety issue
- 5. Retail of entire city versus concentration downtown
 - 1. Periphery/edges challenges downtown growth

- 6. Big box versus small business encroachment
 - Like to see big box parking than other development like downtown versus corporate retail.
- 7. Neighborhood anchoring retail (walkable)
- 8. Crime
- 9. Noise
- 10. Legends
- 11. Competition from large developments
- 12. Late night activity (bars closing)
- 13. Balance of too many bars
- 14. Rising rental costs (leasing) threatens small local business
 - 1. Rent control for mom & pop's?
- 15. Too much commercial on fringe some are appropriate on fringe
- 16. Large infill development
- 17. Meeting local retail needs better
- 18. Events that cut off access
- 19. Businesses that don't pay their way
- 20. No/little support for existing businesses
 - 1. Tax incentives?
- 21. Smart support for businesses balance!
- 22. Accessibility to amenities centrally located
- 23. Lacking?
 - 1. Larger shopping
 - 2. Range of retail options

- 3. Range of choices
- 24. Downtown became more than Massachusetts St.
- 25. One bridge draws non-shoppers

2. Quality Housing for All Incomes (NOVEMBER 5)

1. How do you define affordable housing?

- 1. Happy this questions is a concern
- 2. Higher end of cost versus Topeka and Baldwin
- 3. More is needed emphasize family supply needed versus students
- 4. Difficult to find affordable family housing on lower income wage
- 5. Problem with substandard housing
 - 1. Safety
 - 2. Especially students
- 6. Share studies via HUD/Section 8
- 7. Shouldn't imply renting real ownership
- 8. Costs too high and causes more rental
- 9. Why is income lower and housing costs higher? (Major issue)
- 10. More "habitat" type housing
- 11. safe, warm, transportation/walk, transit oriented development
- 12. affordable housing for a large family
 - 1. combination of housing types in neighborhoods
 - 2. Infill
 - 3. Different types of housing cooperative housing too
- 13. High property taxes
- 14. Rents are high
- 15. Student loan debt will become bigger issue to ownership harder to quality

- 16. Trend to more rentals (millennials)
- 17. More than 30% of income on HSG
 - Low wages play into it impart from limited work hours due to health law
- 18. Single mom with 3 kids 3 bedroom apartment
- 19. Family
- 20. Decent/livable
- 21. Income not enough to meet housing needs
- 22. Income dwindles or doesn't go as far after retirement
- 23. Property tax cap?
- 24. Downsizing
- 25. Maintenance free
- 26. Housing stock that meets these needs
- 27. Close to amenities Lawrence has to offer
- 28. Walkability near public transportation
- 2. What role should Douglas County and the City of Lawrence play in ensuring affordable housing is available throughout the community?
 - 1. Tenants to Homeowners
 - 2. Renters to Homeowners (Lease to own options)
 - Development like downtown project, that provides low + moderate incomes that receive city funding, subsidy, zoning requirements (give and take)
 - 4. Truly understanding where we are
 - 1. Assessments/investigate

- 5. 40% of students are on free/reduced lunch
- 6. Homeless numbers are growing (high school students)
- 7. Attract developers to build affordable
- 8. Incentives/"subsidized housing"
- 9. Harder to enter market
- 10. Increase density/tiny homes
- 11. Marketing need a desire with facilitated development applications
- 12. Accessory Dwelling Units, houses, apartments, duplexes all types
- 13. Require in all new development include infill
- 14. Require percent affordable
- 15. Rental registration program
- 16. City Hall to provide
 - 1. Landlord /renters
 - 2. Subsidy to help economic development for housing
 - 3. Energy efficiency
 - 4. Housing first modifications (Tenants to Homeowners)
- 17. Density up not out
- 18. Provide homes for homeless
 - 1. 400+ on waiting list some graduate to homeownership
- 19. New units need to be funded in new ways
- 20. Look at new housing types co-ops
- 21. Certain percentage of units for new development have to be affordable or tied to receiving public incentives
- 22. Decrease threshold

- 23. Rental registration good helps quality
- 24. Closely involved with type and quality
- 25. Track building permit data make public and easily accessible to citizens
- 26. Objective based affordability is the goal
- 27. Vacancies could become affordable options for tax abatement instances
- 28. Set guidelines (general)
- 29. Revitalization
- 30. Strongest building code in the state
 - 1. Why? Safety + aesthetics
- 31. Insulation to major streets with density
- 32. Floodplain: north and south/rocky to west
- 33. Strengthen support for downtown residences
- 34. Concerns with inclusionary zoning requirements
- 35. Apartments our response to affordable housing?
- 36. Architectural quality
 - 1. Maintenance
 - 2. Impact on land values
 - 3. Owners/renters (economy)
- 37. Subdivision regulation
 - 1. Cul-de-sac design versus grid design
- 3. Should affordable housing be concentrated in certain areas or scattered throughout the community?
 - Scattered/wide-range is embraced (ref. mixed housing options square feet, RM12, diversity mix is healthy)

- Development comes in and only put apartments among houses how to make happen without push back
- Embrace redevelopment/rehabilitation through easier with incentives, tax breaks, zoning
- Mix (high density with less houses, townhomes, apartments, flow correctly, zoning mix allowances)
 - Ex. The Summit who make sure percent goes to affordable housing (condition of incentives)
- 5. Affordable housing scattered, also clustered
- 6. Lawrence is more diverse with housing
- 7. Middle housing is missing more choices, 100,000 300,000 range
- 8. Sites should be scattered
- 9. Community wide!
- 10. Accessory Dwelling Units
- 11. Recommendations from UN Report
- 12. Living wage
- 13. Scattered throughout the community = diversity
- 14. "Small town" communities/neighborhoods

3. Maintaining Agricultural Uses in Douglas County (NOVEMBER 5)

1. Is maintaining agriculture uses important to you? Why?

- 1. Big Yes
- 2. Growing food is a priority
- 3. Advocate for LOCAL food systems
 - 1. Urban fringes
- 4. Maintain sustainability for local foods
- 5. Needs to be protected/encouraged
- 6. Ways to farm soil (lease affordable land)
- Forbid growing on class 1 soils (conserve/preserve land away from development)
- 8. Type 1 soils (next to city) challenge to prioritize soil not resources
- Currently important future use may change need. Should not be overly regulated
- 10. "Staple of life"
- 11. Need to encourage but NOT by zoning
- 12. Conservation/open space buy by city to keep step-up
- 13. Essential Use. Local Food support regulatory control
- 14. Access to local foods important: yes
- 15. Keep farmers market huge economic boon
- 16. Maintaining local food chain is huge
- 17. Garden project good
- 18. Yes

- 1. Grows food local
- Cost of growth is not equal to losing agricultural land (infill with increased density)
- 3. Sprawl is never preferable
- 19. Yes! Policies to protect
 - 1. Soil quality
 - 2. Community created incentives to maintain?
 - 3. Open space requirements
 - 4. Small community farms
- 20. Income for the county = 80% agricultural uses
 - 1. Consideration key when expanding
 - 2. 2 food deserts in Lawrence (North/East)
 - 1. Bus mobility bag limit key limitation
- 2. Do you think local food systems should be enhanced?
 - 1. Building on Class 1 soils
 - 2. Keeling land preserved for agricultural land
 - 1. Ex. Delaware Tribe land
 - 1. Transportation
 - 2. Ideal for development plan pushes city/county to keep as agriculture/finding up port?
 - 3. Connects with downtown (farmer's market/eatery)
 - 4. Dedicate funding
 - Regulatory processes (zoning, funding) in place to preserve (Class 1 and 2 soils) but flexible for ideas.

- 6. Local foods have many benefits
 - 1. Eatery (local products)
 - 2. Small business
 - 3. Ag-farmers
 - 4. Farms to preschool
 - 5. Healthy population
- 7. Food hub is critical
 - 1. Quantity
 - 2. Reliable source
- 8. Preservation of soils/see Food Policy recommendation
- 9. Find ways to restrict unwanted uses
- 10. Needs to stay a priority
- 11. Food hub incentives food policy council 16-26
- 12. Reserve top quality soils for production
- 13. Conservation for fair value to protect because it is limited
- 14. Some regulations too restrictive and discourage producers
- 15. Exclusivity of market
- 16. Protect Class 1 and 2 County to preserve others follow
- 17. Proposed food hub in North Lawrence or Douglas Co.
- 18. Access to local foods in schools
- 19. Maintain and/or expand Common Ground
- 20. Preserve green space as percent
- 21. Promote diversity of crops
- 22. Ways to help homeowners have gardens

- 23. Models for way to preserve/identifying area focus on in plan
- 24. Natural resources tall grass (what makes us Kansas)
 - 1. River underutilized resources
 - 2. Education about Kansas Land Trust conservation easement
- 25. Using local food to decrease cost making more affordable
 - 1. Better utilization of perishables
 - 2. Distance
- 26. Take away sales tax on food and tax soda
- 27. Important to keep this active
- 28. Trade agriculture for other industry? Not so much.
- 29. Encourage locally produced foods
- 30. Language in the comp plan proactive
- 31. School gardens
- 32. Define agriculture terms (wording in code/plan)
- 33. Young farmers incubator at Common Ground
 - 1. Cost of land key factor to expansion/growth
- 34. Used as tool to limit growth, not agricultural
 - 1. Encourage preservation/land trusts
 - 2. Best use of land economically consideration
- 35. Special issues flood plain
- 36. Type 1 and 2 soils
 - 1. Organic farming potential
- 3. What are some challenges to creating this throughout the community?
 What are the solutions to those challenges?

- 1. Agriculture versus housing land use
- 2. Technology increased productivity
- 3. Supporting efforts of food policy must be economically viable for the producer.
- 4. Urban growth
 - 1. Cluster development beyond agriculture
- 5. No development in the floodplains
- 6. Don't grow out into prime agricultural land
- 7. Transfer of Development Rights could be used
- 8. People who want to do support small farmer economic development access to land land costs
- 9. Transportation
- 10. Urban Growth Boundary
- 11. Attract younger farmers help stare/make business side easy
- 12. Cap on number of acres removed from agriculture per year
- 13. Balance between agriculture erosion versus loss of business (ex. Berry Plastics)
- 14. Resources do more with less
- 15. Assess the assets/plan to develop these areas wisely
 - 1. Rate by quality
- 16. Historic use maintain traditional
- 17. Cost of land
- 18. Preservation incentive
- 19. Higher density

- 20. Infrastructure incentives
- 21. Encourage infill development first
 - 1. But with green public spaces provided
- 22. Changes in built environment to support
 - 1. Building designs
 - 2. Street designs/alleys

4. Growth Management (including increasing height/density of developments)

(NOVEMBER 5)

1. Do you have a concern about increasing density in your neighborhood?

- 1. Pohler Building is Smart Development
- 2. Need intense building (walkability)
- 3. Classes of people (poor) affordable housing shouldn't stick out
- 4. Int. pocket neighborhoods
- 5. New development: more square feet/corporate/big box (not friendly)
- 6. Don't want to replicate west side everywhere
- 7. Mix use priority
- 8. Live/work (business/commercial) walkability
- 9. Green space/growth
- 10. Some neighborhoods are maxed
- 11. Park in every neighborhood
- 12. Add density ok
- 13. Type between single family and apartments
- 14. Guarantee of quality character replacements
- Redbud Lane ripe for redevelopment (crime, poor condition of buildings)
- 16. Affordability component incentives, all
- 17. Blends in with neighborhood
- 18. Commercial/industrial growth key

- 1. Jobs city pro-active infrastructure for this growth
- 2. Share philosophy on city
- 3. Cooperation with incoming business/development
- 4. Have/develop standards
- 5. Market study requirement
- 6. Intermodal benefit
 - 1. Connection to Intermodal proximity could be plus

2. Is managing growth important to you?

- 1. Complete streets equal users: vehicles, bikers, walkers
- 2. Need capital improvement plan direct development
- Lot size and development + parking need to be assessed to increase.
 Not in all areas.
- 4. More dense = less dependence on car
- 5. Fewer derelict buildings
- 6. Complete streets
- How to get around places to go within a distance multi-modal transportation
- 8. Greater diversity of types
- 9. Increase density and cluster development to reduce sprawl
- 10. Banning freshmen from bringing cars to city
- 11. Reluctance to change can affect ability to increase density
- 12. Why don't we have a rooftop café?
- 13. Very!
 - 1. Where?

- 2. Property rights versus regulation
- 3. Common good balance
- 4. Regulations preventing chaos is in common good
- 14. Assertively addressed in comp plan
- 15. Infrastructure conductive to infill, bike and pedestrian paths
- 16. Grow into neighborhoods versus sprawl
- 17. Density grow "in" versus grow "out"

3. What do you see as the impacts for not managing growth?

- 1. Another Topeka or Junction City
- 2. Traffic jams
- 3. Loss of nature if no preservation of green spaces
- 4. Who is investing in community versus living and moving away
- 5. More and more streets
- 6. Loss of environment
- 7. Need good controls
- 8. Increased property tax
- 9. Dependence on cars
- 10. Pressure on schools, utilities
- 11. Crime/fire (had to manage when sprawl)
- 12. Lack of services
- 13. More cars?
- 14. More students with cars
- 4. What methods would you propose to manage growing urban populations? (smart growth strategies, greater density infill)

- 1. Managing aging population
- 2. Less car culture (transportation systems)
- 3. Plan for future alternative
 - 1. Wakarusa/Bob Billings imagine downtown feel
- 4. Neighborhood retail (small versus corporation)
- 5. Gathering places/spaces
 - 1. Bar/coffee shop
 - 2. Johnson Co. builds flow: green spaces, housing, retail, options
- Public dollars dedicated to create a growth design for public spaces,
 mixed use, parks, retail, congregate
 - Ex. Santa Barbara children playgrounds, families, teenagers (mix of ages)
 - 2. Ex. Make sure spaces are for all, "not gated feel"
- 7. Vertical development downtown, all areas
 - 1. Favor building up versus building out keeps downtown vibrant
- 8. Greater density infill/strategic
- 9. Vertical buildings
- 10. Walkability
 - 1. Ex. Austin, TX, Portland OR
- 11. Limit incentives
- 12. Define intensive development and open space
- 13. Fewer areas zoned very low density
- 14. No leapfrogging
- 15. Balance density to hold down education costs

- 16. Encourage other modes incentives
- 17. Offer other services
- 18. "Woonerf street" (complete street)(design)
- 19. City work with KU
- 20. Make sure we reinvest in urban core so we don't have "flight" that larger cities have dealt with
- 21. Boulder, CO growth zones
 - 1. Density increasing providing choice incentivize
 - 2. Increasing industrial/jobs
- 22. Development could occur in blighted areas
- 23. Growth based on goals (community goals)
- 24. Concern with Horizon 2020 not enforced
 - 1. Neglected portions of Lawrence? East Lawrence/North Lawrence?
- 25. Why do you choose to live in Lawrence?
 - 1. Friendly
- 26. Community investment as guide to direct growth ok
 - 1. Good coordination with subdivision regs and zoning
 - 2. Infrastructure provision key
 - 3. Quality of infrastructure consideration
- 27. Spend money downtown and on major streets
- 28. Economics under-utilized spaces
- 29. Perceptions to welcoming new business
- 30. "Make it a win-win"
- 31. Adding more regulations don't with Horizon 2020

Public Forum No. 2

November 12, 2015

6pm to 8pm

Lawrence High School Cafeteria

5. Creation of Employment Opportunities (NOVEMBER 12)

- 1. How can the City/County most effectively foster and develop the diversity of employment opportunities?
 - 1. How much do we accommodate our Comp Plan needs?
 - 2. Venture park a positive makes Lawrence a viable location
 - 3. Education a priority (KU)
 - Diversity aspects of Richard Florida "creative class", "innovation models"
 - 5. Commute out (ex. Sprint) close enough but love Lawrence/KU
 - 6. Focus on small/homegrown businesses
 - 7. More professional jobs or others requiring higher education
 - 8. Focus more on Bioscience
 - 1. More important (national/state)
 - 9. Spin-offs from KU
 - 10. Tourism sector
 - 1. Student employment opportunities
 - 11. Retiree attraction
 - 1. Utilizing things available on campus
 - 12. Room to expand business parks in East Lawrence?
 - 13. Diverse job opportunities
 - 14. Collaborative industries
 - 15. How happy are you with the current diversity?

- 1. Retail trade
- 16. Highly educated population = resource leaving Lawrence
- 17. Underemployed population based on degree
- 18. Service industry seems to dominate
- 19. Environment green jobs
 - 1. Lawrence could be a cluster for green jobs
- 20. Labor jobs integrate with technical/educated
- 21. Underemployment STEM jobs
 - 1. Smaller percentage of students study STEM (US/local)
- 22. Must increase diversity of employment
- 23. Number 1 job in largest: leisure lowest pay for employees (Restaurants/bars, etc.)
- 24. Need manufacturing business
- 25. Denial of retail is message to outside
- 26. Peasley Center positive direction
- 27. Bridge KU and City to create businesses convert patents to market
- 2. What incentives/concessions would be appropriate to utilize in encouraging major employers to locate within the community?
 - Make easy for business that want to locate without incentives less red tape at government processes
 - 2. Businesses look for quality place to live for employees
 - Need to do a better job describing "creative" economy quantity to depict for outside interests to see Lawrence
 - 4. Need skill program for all wage

- 5. But need to prioritize the "creative class"
- 6. Attract jobs that focus on manufacturing or \$30-40K "type" jobs
 - 1. Mid level jobs
 - 2. Need high wage jobs
 - 3. Enough of lower "retail" wage
- Take consensus into account poverty rates high, need to look for skilled (mid-level)jobs
- Diverse skill set but no local opportunities challenge 4.5-5 years ago but
 still exists need employment opportunities
- Government does not have a significant role in economic development –
 but infrastructure built to attract
- 10. More affordable housing
 - 1. Affects segments of the community
 - 2. Manufacturing
- 11. Education system strong point
 - 1. Technical college skilled labor
- 12. Incentives for infrastructure of technology important
- 13. Marketing partnering with county/chamber
- Lawrence has good incentives for business to come roads, rails, marketing
- 3. Should a dedicated funding source be created as a source to attract employers to Douglas County/Lawrence?
 - Difficult to be competitive without dedicated funding source for relocating employers

- 2. Need to increase that funding and not limit to large employers
- 3. Very cautions
 - 1. Coffeyville, KS Amazon example
- 4. City/County involvement with business entities "pay in partners"
- 5. Step in the right direction bioscience center, partnering with KU
- 6. Other partnerships that are not associated with KU
- 7. Other types of partnering
- Pay attention to how incentives work reassessing periodically and to measure payback
- 9. Transparency as a cornerstone for incentives
- 10. Put money into economic development
- 11. Is there enough industrial land?
- 4. What actions could be undertaken to nurture new and existing small business in the community?
 - 1. Take care of existing business first
 - 2. Take care of startups
 - 3. Little opportunity to advance in higher wage jobs in Douglas County
 - 4. Gaps in wages/housing costs
 - 5. Affordable housing high takers (lacks industry and business cause and effect)
 - 6. Lack of commercial office space
 - More business opportunity business tax versus residential tax = upside down currently
 - 8. Focus more on creating new employers, not re-locating established

- 9. Task force?
- 10. "Buy Local" mentality
- 11. (Chamber driven) would like to see more
- 12. Existing businesses hire more people
- 13. Community desirable risk paying employees less

6. Retail Development Issues (NOVEMBER 12)

- What are we doing right with retail? (e.g.: location, mix, architectural design)
 - 1. 11th and Indiana retail/living lucrative incentives
 - 2. Corner commercial lots (positive) functional design
 - Retail allows more people to stay local or attract outside counties to come to Lawrence
 - 4. Downtown allows enjoyable day excursions/atmosphere
 - Don't want to lose small business to big box retail, that's what makes Lawrence unique
 - 2. Fine balance that needs to be monitored
 - 5. Mass St. pull from Kansas as a destination place
 - 6. Downtown is a commercial draw because of its uniqueness
 - 7. Neighborhoods commercial zones
 - 1. Nodes
 - 8. Local needs met?
 - 1. Desire for more downtown than restaurants
 - 2. Grocery?
 - 9. Importance of development along major thoroughfares? Yes
 - 10. Focus on Local
- 2. What could we be doing better?
 - 1. Explore our mixed-use code

- 2. Look to communities that have successful mixed-use
- Retail at neighborhood scale No CN2 because want to keep big boxes (corporations) but smaller or micro-business in
- 4. Walkable retail (multi-modal)
- 5. You aren't buying the products, you're buying the "experience" that's what missing.
- 6. Need more research on big box retail
- 7. Downtown incubator space or affordable space (booths/areas)
- 8. More inclined to think our plan is for a reason better be a good reason to make a change
- 9. Changes to comprehensive plan should make sense
 - 1. Community input/public hearings
 - 2. More exceptions are existing today
- 10. How does e-commerce come into play?
- 11. Maintain partnerships with big and small
- 12. "Raven v. Borders" build with precision/place
- 13. Consider Downtown Pedestrian Corridor with a trolley or bus
- 14. Protect the historic buildings but allow for modern design
- 15. "Bedroom community" development
- 16. Incentivize "new urbanism" development
- 17. Pedestrian mall downtown Boulder, CO example
- 18. Revitalize Tanger Mall site
- 19. Conference Center?
 - 1. Riverfront Center

- 2. Untapped areas
- 20. Growth continuing as it has in past concerns?
- 21. Retiree growth in population
- 22. Urban areas with very good transportation TOD
- 23. Mix of retail downtown balance
- 24. More residents downtown plus or minus
- 25. Retail in neighborhoods
- 26. Old nursery
 - 1. Grocery, gas, pharmacy
- 27. Pocket development makes it walkable
- 28. Some areas are ok for low development
- 29. Generational changes to affect development
- 30. Recognize economic need for developers to make decisions
 - 1. How much will City contribute?
 - 2. Incentives needed!
- 31. Build on unique character of community
- 32. Limit land use controls that restrict tenants Home Depot example
- 33. What kind of retail/goods needed for different demographics. Where does it need to be?
- Do you support more neighborhood-scale retail within your neighborhood and what would that look like? (e.g.: walkable, types of businesses)
 - 1. Local business know me as a customer experience
 - 2. Millennials want walkability

- 3. Allow for handicap drop-off
- 4. Neighborhood "Mini Downtowns"
 - 1. Walkability + mobility
- 5. Especially in new development
- 6. Infill as in Barker/North Lawrence
- 7. Millennials lowest driving population
 - 1. Good business strategy
- 8. Would not detract from Downtown
 - 1. Catch Topeka commuters
- 9. Where are new developments filled from current residents versus new residents
- 10. Demand in underused areas example: 19th and Haskell
- 11. Convenience
- 12. Urban infill growth
- 13. Millennials/retirees/20 somethings bicycle/pedestrian access
- 14. Incentives for smaller neighborhood retail

7. Parks, Recreation, & Open Space (including sidewalks/trails/walking paths)

(NOVEMBER 12)

1. What are we doing right?

- 1. 9th Street Corridor is an example opportunity
- Recent bond issue supporting schools connects to built infrastructure in place
- 3. Support multimodal (walkable)
- 4. Appreciate linear parks (run, bike)
 - 1. Tulsa, OK a great example of linear parks
 - 2. New York small areas, but easy access
 - 1. Sense of scale (micro parks) needs to be created.
- 5. Love the Levee
- 6. New bike trails but connections would be better
- 7. Soft trail surfaces like at Rock Chalk Park
 - 1. Nature trails preferred
- 8. Huge selling point for community
- 9. Quality of life amenity
- 10. Preserving park space at Inverness and Clinton Parkway
- 11. Well-kept parks
- 12. Scale of 1 to 10 doing it right? 7-8
- 13. Assets (assess and emphasize these)
 - 1. River

- 2. Vacant lots and opportunity for open space
- 3. Woodlands
- 4. Natural habitat
- 14. Burroughs Trail
- 15. Connections
- 16. Sidewalks repair/gap program
 - 1. Community provide dollars towards repair
- 17. Paths help make Lawrence unique
- 18. Good maintenance
- 19. Good job with planting
 - 1. Downtown, Parks, Street medians

2. What could we be doing better?

- Education for drivers/bikers/pedestrians to use area that promote healthy activity (behavior/areas)
- Economic development issues miles are less in Douglas County and need the interconnected system per demographics – students, aging, walkers
- Parks & Rec needs to be part and economic development projects to create green spaces/parks/infrastructure (interconnected sustainable projects)
- 4. Less silos, work together on "like" issues
- 5. Infrastructure who is responsible for what?
- A lot of moving parts that need to coordinate resources/efforts (committees/economic development/infrastructure)

- 7. Complete streets ordinance need design guidelines
- 8. Inadequate bike lanes
- 9. "I drive places to safely run" linear parks needed
- 10. Problems could be associated with backfill that have been cause of mini parks
- 11. Make as destination
- 12. Connect trails
- 13. Splash parks
- 14. Bike etiquette needed for walkers/runners
- 15. Need infrastructure to really feel safe, especially with families
- 16. Cars/bikers public don't think to look (educate)
- 17. Infrastructure not existing therefore the people "users" are fully there
- 18. East Lawrence more access to parks, but getting there is an issue
- 19. Better interconnectivity to all parks
- 20. West Lawrence needs more play areas/green space "walkable parks"
- 21. Open pace easy to get to multi-modal
- 22. East sidewalks (infrastructure design needed)
- 23. West intersections wide, traffic faster less available
- 24. Parks & Rec models are focused on acres versus small pockets of green space, better distributed
- 25. Green space is important
- 26. Open space prairie grass paths
- 27. Connectivity especially with walking and biking trails
- 28. Pocket parks encourage more

- 29. More infill parks Crestline at Bob Billings (Meadowbrook)
- 30. More pocket parks/commons
- 31. Charge fee for use at SPL to improve other facilities
- 32. Managed more for wildlife/natural plants
 - Buffer river
 - 2. Maintain wetlands stop mowing them
- 33. Maintain Kaw area
- 34. More bike trails
- 35. Connect parks Perry to Rock Chalk Park
- 36. Natural surface trails
- 37. Encourage walking/movement
- 38. More trees along sidewalks land development code requirements
- 39. Wakarusa Greenbelt park
- 40. Trails
- 41. More connecting facilities better flow between parks and neighborhoods
 - 1. Bike, walk, run in networks
 - 2. Crosses for 6th Street and Iowa (examples)
- 42. Don't build gaps in connectivity moving forward
- 43. Safety well lit trails
- 44. Classes at Parks & Rec more balance of classes in various locations
- 45. How does Lawrence compare to state/US?
- 46. Support sidewalk staff position
- 47. Sidewalks expensive for residents
- 48. Support pedestrian coalition employment opportunity

- 49. More public lighting streets/sidewalks public buildings ex. 12th
 Street
- 50. Communication between Parks & Rec and neighborhoods, schools
 - 1. Add neighborhood Woody Park notice by Facebook wrong
- 51. Hospital needs parking structure
- 52. Other stuff: traffic circles
- 3. What should Lawrence and Douglas County do to ensure adequate open space for everyone, including rural citizens?
 - 1. Manhattan, KS has a unique experience with hillside trails
 - 2. Most important places to build?
 - Encourage/engage citizens to use buses/trails/biking to lessen costs of infrastructure (incentivize)
 - 4. Incentivize developers to include paths and open spaces
 - 5. City purchasing open space for 10-20 years on
 - 6. Creating riverside park walkable and rideable
 - 7. Bicycle/walking bridge across river
 - 8. Pocket parks –positive, important to the neighborhoods
 - 9. City purchase parks use grants
 - 10. Need to develop infrastructure up front of development
 - 11. Identify/plan for park/open space
 - 12. Set specific goal x% of development

8. Arts & Cultural Amenities (NOVEMBER 12)

- 1. What role should Lawrence and Douglas County have in developing and fostering the arts & culture community, and how active should they be?
 - 1. Promote investment and continue private/public funding
 - 2. Would like to see public art integrate into park and bus area/spaces
 - 3. Integrate make utility area beautiful
 - 4. Allow mixed spaces in CN1, CN2 type areas
 - 5. STEM concept for arts movement promotion, engagement
 - 6. Event space need to be planned more efficiently
 - Opportunity for arts/cultural activities so they can be profitable but integrate in connectivity
 - 8. Markers, furniture, HRC elements need to be taken into account
 - 9. Compliments education, economic development and is a revenue driver
 - Beauty inspires, community allows citizens to belong to educate to connectivity – all connect via initiatives and development.
 - 11. Keep HRC priority and invest
 - 12. Provides an outlet for youth/education
 - 13. It's a business/economic issue
 - 14. Arts should be spread out, not just downtown
 - 15. Very little
 - 16. Grants to help with public support (matching dollars)

- 17. Continue programs that are currently in place
- 18. Limit too much government role
- 19. Negative not so much government impact that squeezes artists out
- 20. Good
 - 1. Accessibility
 - 2. Final Fridays
 - 1. More like this
 - 2. Extend to west side
 - 3. Work more with KU and Haskell to enhance
 - 4. Vango
 - 5. 9th Street grant
- 2. How important of a role do you feel the arts and culture play in creating Lawrence and Douglas County's sense of community?
 - River trails are great but not seen as the opportunity it is explore development
 - 2. River area less vibrant need to regain its strength
 - 3. Explore concept of bundling sales tax like Topeka, OKC to support like programs about at both forums
 - 4. Walking bridge riverfront
 - 5. Incorporate more arts into infrastructure and other development
 - 6. Require art to be incorporated into large development projects
 - 7. Murals? Map of art installations?
 - 1. An arts/history/culture app could direct people to attractions/sites
 - 8. Example percent for art

- 9. Art = important
 - 1. Mix of art and manufacturing
- 10. Build connections
- 3. What could we be doing better to support arts and culture in the community?
 - 1. Support accessory and affordable housing
 - 2. Look at incentives for artists that promote growth for arts and culture (housing, areas, sub, hans) federal, state, local opportunities
 - 3. See less as a charity but as an economic driver
 - 4. Good idea to hire a full-time arts & culture coordinator
 - 5. Maybe local food producers and sales should be treated as a cultural resource?
 - 6. Enhance area around Theatre Lawrence
 - 1. Create another cultural district land around key
 - 2. Prevent certain uses to enhance location
 - 7. "Final Fridays" need showing venue Downtown
 - 8. River Arts District Asheville, NC example
 - 1. Topeka/Wichita examples plans coming
 - 9. Music scene is present
 - 10. Buskerfest example
 - 11. KU Connections key
 - 12. Get the word out better create directory of events
 - 1. Bozeman, MT example
 - 13. Steamboat Springs, CO symposium example

- 14. Amphitheatre at Centennial Point
- 15. Does arts and culture warrant a chapter in Horizon 2020? -Yes
- 16. Affordability for artists housing
- 17. Arts Center asset
- 18. KU Art Guild
- 19. Music
- 20. Other: transportation complete streets. Downtown = city identifier
- 21. Concerns
 - 1. Neighborhood involvement early!
 - 2. Negative gentrification
 - 3. Transparent process
 - 1. Make 9th Street grant details clear and known
- 22. Good to have free parking!
 - 1. Accessibility to Arts Center
- 23. Planning process resources
 - Grant dollars
 - 2. Public dollars
 - 3. Private dollars
- 24. Inclusive groups
- 25. Dollars/Economic Development to build
- 26. Warehouse district good model attract similar development
- 27. Not just arts but also historic