

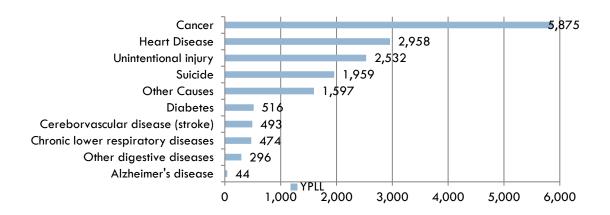


COMMUNITY HEALTH PLAN Lawrence-Douglas County Horizon 2020 Steering Committee October 13, 2014



What is "community health?"

Top 10 Deaths: Years of Potential Life Lost: Douglas County 2007-2011



57% of deaths (Douglas County) attributable to cancer, heart disease and stroke, diabetes and chronic lower respiratory diseases (Kansas Information for Counties)

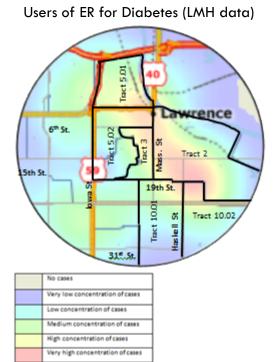


What is "community health?"











Community Health at LDCHD

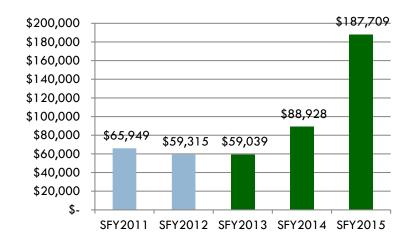
FTE History					
2010	0.8				
2011	1.2				
2012	2.1				
2013	2.9				
2014* 3.3					
2015*	6.4				
*budgeted					

Expenditures

2010	2011	2012	2013	2014	2015
Actual	Actual	Actual	Actual	Budget	Budget
\$93,065	\$119,183	\$216,691	\$304,814	\$284,307	



Partnerships to Improve Community Health (\$1.3 million over 3 years)





Million Hearts Award (\$50k to LDCHD through KDHE)

Chronic Disease Risk Reduction Grant (KDHE)



What drives health & well-being in Douglas County?






















What drives health & well-being in Douglas County?




Community Health Issue	Concerns Survey	Focus Groups	Interviews	Health Status Report	Photovoice
Lack of access to affordable healthy foods		•		•	
Limited access to dental services		•		•	
Insufficient access to health care and other services	•			•	
Poverty/ too few job opportunities	•	•	•	•	
Limited access to safe*, affordable housing	•	•			
Frequent abuse of alcohol (including binge drinking and drinking and driving)	•	•	•	•	
Lack of access to health insurance coverage	•		•	•	
Disparities in health outcomes and quality of life		•	•	:	
Inadequate recognition of mental health issues and access to mental health services	•	•	•		
Limited knowledge of available health and other services	•	•	. ₩0		
Lack of physical activity		•	•		
Inadequate transportation linking people to services, jobs, and recreation		•	•		
Prevalence of abuse and intimate partner violence	•				

*Safe housing includes absence of environmental toxins including mold and lead.



What drives health & well-being in Douglas County?



Five community health priorities for 2013-2018:

- Access to health care services
- Mental health
- Physical activity
- Access to healthy foods
- Poverty/too few jobs



This plan was endorsed by the Board of County Commissioners and the governing bodies of all Douglas County municipalities in 2013.



Where is health & well-being in Horizon 2020?



HORIZON 2020

The Comprehensive Plan for Lawrence and Unincorporated Douglas County

May 16, 2014
Amendment

Plan prepared by the Lawrence/Douglas County Metropolitan Flanning Office based upon recommendations from the HORIZON 2003 Steering Committee. Adopted by the Parming Commission on May 22, 1996.
Adopted by the Parming Commission and May 22, 1996.
Adopted by the Oily Commission May 18, 1997.
Douglas County Board of County Commissions May 18, 1998.

"The overall community goal for planning is to provide, within the range of democratic and constitutional processes, for the optimum in *public health*, safety, convenience, general social and physical environment and individual opportunities for all the residents of the community, regardless of racial, ethnic, social or economic origin."

-Chapter One, Horizon 2020



Health in Horizon 2020

- *
 - 1. Creation of Employment Opportunities
 - 2. Downtown Lawrence Issues (stability, expansion)
- 3. Growth Management (including increasing height/density of developments)
- 4. Retail Issues (In-Fill, small neighborhood)
- 5. Parks, Recreation & Open Space (including sidewalks/trails/walking paths)
- 6. Maintaining Agricultural Uses in Douglas County
- 7. Quality Housing for All Incomes
- 48. Arts & Cultural Amenities

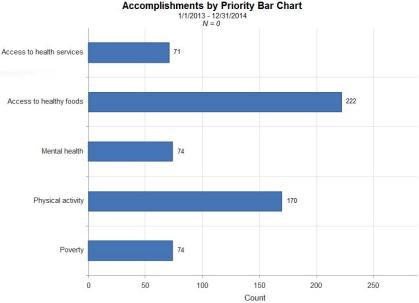


Implementing and tracking progress

Roadmap to a Healthier Douglas County

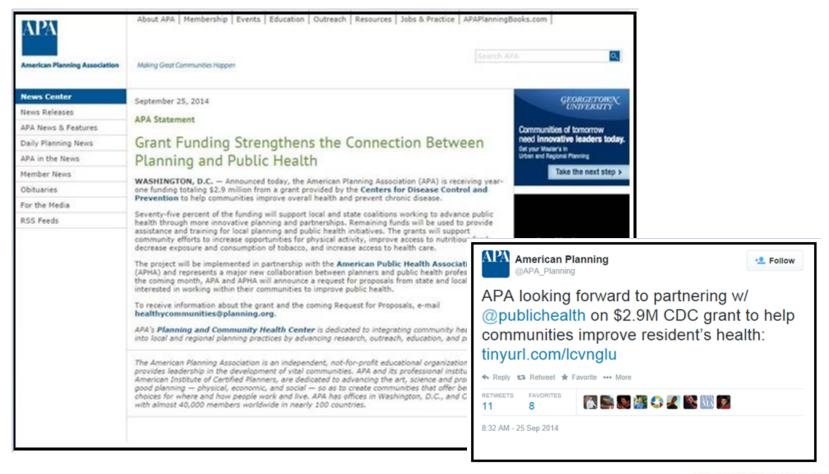


www.healthydouglascounty.org





Planning and public health





Horizon 2020

Thank you!

Chris Tilden
Director of Community Health
ctilden@ldchealth.org
www.ldchealth.org

