

THOMAS M. MARKUS CITY MANAGER City Offices PO Box 708 66044-0708 www.lawrenceks.org 6 East 6^{th St} 785-832-3000 FAX 785-832-3405 CITY COMMISSION

MAYOR MIKE AMYX

COMMISSIONERS

LESLIE SODEN STUART BOLEY MATTHEW J. HERBERT LISA LARSEN

July 7, 2016

The Honorable Mayor and City Commission City of Lawrence, Kansas City Hall

Dear Mayor and City Commissioners:

Along with the City's executive team and budget team, I am pleased to present the 2017 Operating and Capital Improvement Budget, which I believe is reflective of City Commission and community goals and priorities, including the continuance of quality city services and programs. I would like to thank the City Commission for its work and guidance on the 2017 budget preparation to date. Also, I would like to express my appreciation to a number of the City's advisory boards, community organizations, and citizens who have been very engaged in the budget process, providing valuable input and recommendations and helping to guide the priorities for 2017.

The City Commission, in identifying its goal areas of public safety, mental health, infrastructure, non-motorized transportation/transit, affordable housing, and economic development, has set the direction for this budget. The budget reflects shifts to these goal areas from other areas of the City budget,

without increasing the mill levy. Throughout the process to date, a significant amount has been cut from departmental and outside agency requests, and capital improvements program requests, while additional resources have been added in the goal areas. This has been accomplished, while preserving core services, through a structurally balanced budget.

This year, the method by which funds are budgeted changed rather dramatically. This was done in an effort to reduce some of the transfers occurring between funds, which complicated the ability to fully understand the budget. Another purpose for the restructuring was to include funds that were previously not budgeted, such as grant funds, in order to increase transparency to the public. Also, staff has worked to organize the budget in a more programmatic fashion, providing a more realistic view of the cost of services. Additionally, the City's

The City Commission, in identifying its goal areas of public safety, mental health, infrastructure, non-motorized transportation/transit, affordable housing, and economic development, has set the direction for this budget.

capital improvement program (CIP) changed dramatically this year. Now the CIP reflects all City projects costing \$75,000 or more with a life expectancy of five or more years, from all funding sources, for the period 2017-2021. All of these things provide a greater context within which the City Commission can make policy decisions about priorities. By being able to view this context more thoroughly and comprehensively, better decisions can be made, and resources directed to priorities. Another benefit is the ability to put mid-year off-budget requests into the larger context.



Context is an important theme for this proposed budget. It is important to note that over a number of years, the City has been budgeting a projected structural General Fund deficit, with expenditures slated to outpace revenues. In most years, a balance was achieved by year-end through spending constraints or reallocation of some expenditures to other funds. Without resolving the structural deficit, reserves in some of the other funds have been reduced, making it additionally challenging to balance the General Fund. In order to continue to properly fund the traditional core City services, as well as maintain social service funding and direct resources to the other new goal areas of the City, budget cuts in other areas were required.

An additional \$1.5 million in General Fund reductions have been made recently in order to balance this recommended budget. As this transmittal will further explain, these structural cuts, which will be able to be sustained in future years, have included staffing reductions and other operational cuts. These cuts are difficult to make, but required in order to achieve structural balance and place the City on a more firm financial footing moving into 2018, the first year of the new tax lid requirements. The new property tax lid will generally cap the growth in property tax revenue by the increase in the consumer price index. If the property tax lid were in place for 2017, property

Context is an important theme for the 2017 budget. The new budget format and more comprehensive capital improvements programming enable the City Commission, community, and staff to view the larger picture and context of spending decisions, and budgeting priorities.

tax revenue growth would have been limited to 1.6%. Instead, we have utilized 3.8% growth in property tax revenues in preparing the 2017 budget. This illustrates the pressures that will continue to be on the City as we move forward to 2018, despite the cuts that are being recommended for 2017. In fact, additional cuts for 2017 could have been made to help replenish some of the capital reserves that have been significantly reduced over time.

Overview of the 2017 Recommended Budget

The total 2017 recommended City budget is \$189,247,606. The recommended budget meets the goal of maintaining a stable property tax mill levy rate. Several of the City's enterprise funds include proposed rate adjustments. However, the General Fund is structurally balanced and sets the City on the right course for future years, particularly as the City will be facing a property tax lid for the 2018 budget and beyond. The tax lid will create enormous pressures moving forward. Achievement of a structurally balanced General Fund budget has not been easy. My recommended budget includes cuts to existing personnel and other ongoing cuts. Also, I recognize that there remains a number of unmet needs and items that the community wishes it could afford. We simply need to make these adjustments in order to place the City on a solid financial footing for the future.

City Commission Goals and Areas of Focus for the 2017 Budget

As previously mentioned, the budget was developed with the City Commission goal areas of public safety, mental health, infrastructure, non-motorized transportation/transit, affordable housing, and economic development, in mind. The following section of this transmittal will outline and categorize some of the major expenses funded by the proposed budget in these goal areas.

Public Safety

<u>Police Resources</u>. This budget continues recent efforts to provide increased resources and equipment for the Police Department. \$435,200 is included in the 2017 budget to support the over-hire of eight police officers authorized in 2016.

The 2017 budget also includes the addition of a Mental Health squad consisting of a police officer, a existing reassigned police officer, a clinical case manager (to be employed with Bert Nash) and a sergeant position. The total net new costs for this unit is \$256,449.

<u>Fire/Medical Resources.</u> The 2017 recommended budget includes funding for continued support for our Fire/Medical Department. The rehabilitation of Fire Station No. 1 is a major capital item, along with the replacement of the training burn tower, upgrades to the emergency vehicle traffic signal preemption system and other equipment.

Mental Health

In response to the City Commission goal of investment in mental health services, \$321,815 is included in the 2017 budget to support the Bert Nash WRAP (Working to Recognize Alternative Possibilities) mental health program, providing mental health services in the local schools. Prior City funding for this program was redirected to other City priorities in 2008. Prior City Commission discussion has identified this item as a priority in order to make progress on the issue of addressing mental health service needs. As previously mentioned, nearly \$50,000 of funding for a clinical case manager (to be employed with Bert Nash) as part of the Mental Health squad is also recommended. Funding for Bert Nash of \$143,970 for case managers to assist individuals facing homelessness in our community is recommended as well.

Infrastructure

The 2017 budget includes approximately \$12 million in residential street maintenance, major street projects, contract milling, and other street improvements. These items are detailed later in this memorandum. The 2017 budget also includes approximately \$29 million in utility infrastructure improvements related to the new Wakarusa Wastewater Treatment Plant and other water and sewer system repair and improvements. These projects are also detailed later in this transmittal.

Non-Motorized Transportation/Transit

The 2017 budget includes \$450,000 for bicycle/pedestrian/ADA ramp improvements, \$100,000 for the sidewalk gap program, and \$200,000 for traffic calming. The budget also includes match toward a multi-modal transit center, for which a federal grant application is pending. Additional funding for transit amenities and shelters, and fixed route bus replacement is also included.

Affordable Housing

The 2017 budget includes \$300,000 in general obligation bond debt funding for affordable housing. These funds can be utilized to leverage additional funding, or other purposes. This is a step toward addressing this important issue. Staff is also presently working with the City Commission on several policy issues that could help encourage the development of affordable housing.

Economic Development

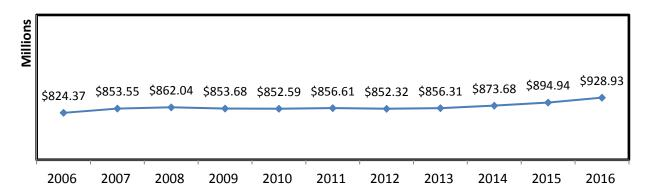
The recommended budget includes continued level funding for economic development activities including the contract with the Lawrence Chamber of Commerce, the joint community and university efforts of the Bioscience and Technology Business Center (BTBC), and Peaslee Tech. These investments enable the community to grow and retain local businesses, recruit new businesses, encourage entrepreneurial activities, leverage our valuable university assets, and provide training for quality workforce in response to needs of local employers. Additional funding in the amount of \$50,000 is recommended for Peaslee Tech. Also, the BTBC requested an additional \$75,000 to create a fund for building improvements and tenant finish that could be allocated to new tenants as needed. The recommended budget includes funding this item at \$25,000 for 2017. Downtown Lawrence is recommended to be funded at \$49,000 for 2017, which is the same as 2016.

2017 Revenue Highlights

Property Tax. The assessed valuation used to build the 2017 budget is \$928,929,602. This reflects an approximately 3.8% increase over the assessed valuation used to build the 2016 budget. This means that one mill will generate approximately \$928,929. As shown below, this is the third consecutive year that assessed valuation has grown at least two percent. Prior to 2014, assessed valuation remained relatively flat dating back to 2008. During the 2015 legislative session, the Kansas Legislature

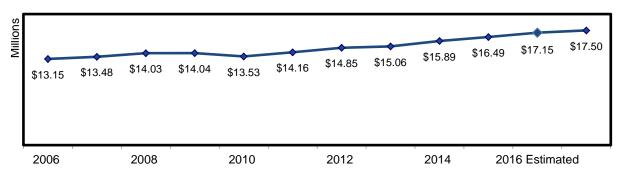
implemented a property tax lid for local governments to be effective January 1, 2018. The lid will require increases in year over year property tax revenue, adjusted for various allowed exemptions, to be within the consumer price index, or increases will require voter referendum to approve. The effect of the property tax lid will be felt beginning with the 2018 budget.

Assessed Valuation 2004 - 2016



Sales Tax. Another of the City's largest revenue sources is sales tax proceeds. The proceeds from the 1% City Sales Tax are shown below. The City has seen fairly steady growth in this revenue source over the past ten years and the 2017 budget assumes growth of 2.0% over our estimated 2016 proceeds.

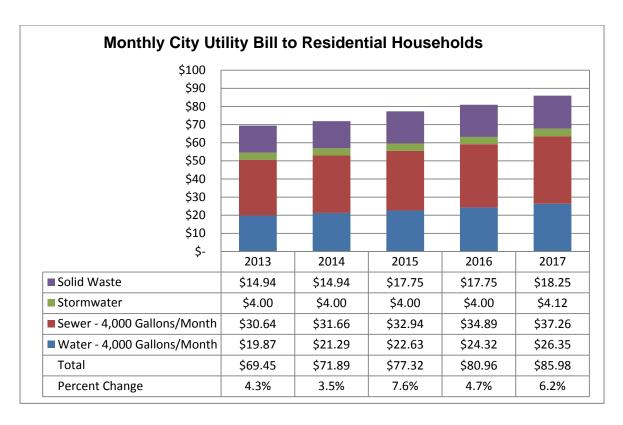
Proceeds from the City 1% Sales Tax - 2004 - 2016 Projected

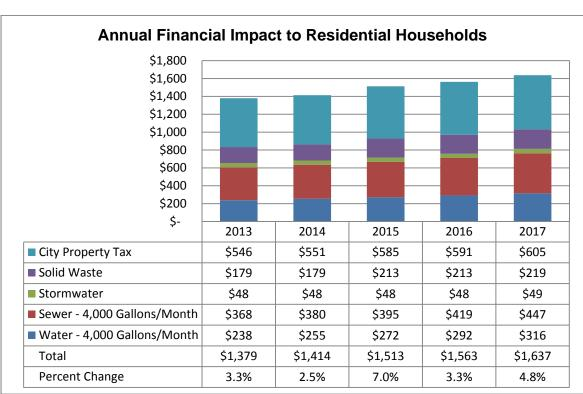


As the budget situation with the City continues to tighten and certain revenue sources are statutorily constrained, growing revenues through the growth in tax base will become increasingly important to the City. Growth in tax base can be achieved through a growing economy. Growth related to new valuation will be exempt from the property tax lid. It is important to note that the property tax rate for industrial and commercial property is double the rate for residential property. This issue will require continued attentiveness to economic development and retail development to enhance the City's property tax base and pull factor for regional sales tax.

Cost Impacts on Citizens/Ratepayers

It is important for the City to be mindful of the impact of various City-imposed utility rates and taxes upon the ratepayers and citizens of Lawrence. The charts below demonstrate the impact of City utility rates for the average ratepayer and the annual financial impact to residential households.





Employee Position Adjustments for 2017

In order to bridge the \$1.5 million gap that originally existed between projected revenues and expenditures in 2017, staff was required to examine difficult decisions for 2017 that would result in permanent sustainable budget cuts. With the bulk of expenses in the General Fund particularly relating to personnel, this has required a reduction in force. The 2017 proposed budget eliminates 98.5 FTE, with 54.5 of these positions being currently unfilled or vacated prior to the beginning of 2017.

However, four of the positions have incumbents, requiring a reduction in force of those positions. <u>98.5</u> FTE represents approximately 1% of the City's total FTEs.

Positions with Incumbents: 4 FTE

Director of Arts & Culture- City Manager's Office

City Auditor

Assistant Director of Finance- Finance Department

Small Business Facilitator- Planning & Development Services Department

Unfilled positions to be eliminated: 54.5 FTE

Communications Specialist (Guest Tax) - City Manager's Office

Unfilled Parks and Recreation Director position- Parks and Recreation

Part-time Waste Reduction/Recycling Specialist- Solid Waste Division/Public Works

Administrative Support II – City Clerk

Administrative Support III- Fire/Medical Department

Project Engineer – Public Works

Positions Added with 2017 Budget:

<u>Mental Health Squad- Police Department</u>: In order to meet the priorities of public safety and mental health, I am recommending inclusion of a Mental Health Squad in the Police Department, as previously noted. This will enable a more coordinated response to mental health issues and engage a mental health professional to work closely with law enforcement. The net new cost of these positions is \$256,449.

<u>Utilities Department positions</u>: Five new positions are included in the Utilities Department 2017 budget, funded from utility rates and included in the rate model for the approved 2017 rates. These positions include four positions for the new Wakarusa Wastewater Treatment Plant operations, and one position for service level improvements in water quality and water testing. The total for these positions is \$294,500.

<u>Stormwater Program Culvert Inspection Crew</u>: The 2017 budget includes the addition of two positions for a culvert inspection crew. Funding for these positions, in the amount of \$130,0000 is included in the Stormwater Fund and is paid through stormwater utility rates.

Planning and Development Services reallocation of grant funded positions: The 2017 budget includes the General Fund absorption of a portion of two three grant-funded positions—0.25 FTE of a Planner I position and 0.25 FTE of the Community Development Manager, to reflect nongrant related work performed by these positions. There is no change to the total number of FTEs, however, This does result in the reallocation of \$50,000 to the General Fund.

<u>Senior Building Inspector (Fee Supported)</u>: The 2017 budget includes \$80,000 to add a Senior Building Inspector position, which is needed to keep pace with building projects in the community. The position cost will be offset by building permit revenue, and so the budget impact is neutral.

<u>Fire/Medical positions related to Eudora/Douglas County proposal for ambulance service</u> (<u>intergovernmental revenue offutsets expenses</u>): The City of Lawrence provides County-wide ambulance service through an intergovernmental agreement with Douglas County. There is a proposal pending with the Douglas County Commission for the 2017 budget for \$924,645, related to providing ambulance service in the City of Eudora, which would be supported by Douglas County funding. In order to have the spending authority to initiate such service, funding for the positions and equipment are included in the City's 2017 budget, along with

offsetting revenue, to be budget neutral. Initiation of this service is dependent upon budget authorization by Douglas County.

Employee Compensation and Benefits

City employees are our greatest asset and continued reinvestment in our employees is a key focus in this recommended budget. Without their hard work, dedication, and expertise, the city would be unable to provide the high quality services it provides to its residents. As a result of funds for merit and market adjustments included in the 2016 budget, city compensation is substantially in line with the market. This is important for recruiting and retaining quality employees.

I am recommending a 2% merit pool for general employees for next year. This is roughly \$800,000 total, with approximately \$400,000 impacting the General Fund. The recommended budget also includes the 2017 funding for employees covered by Memorandum of Understanding (MOU) agreements, the Lawrence Professional Firefighters/IAFF Local 1596 and the Lawrence Police Officers Association (LPOA), in accordance with multi-year agreements that began in 2016. The new compensation related to the Fire Pay Plan for 2017 is \$455,400 and the new compensation for the Police Pay Plan is \$291,200.

The City has maintained a longevity program for a number of years. This program has provided \$48 for each year of service to all employees who have been with the City for five years or longer in recognition of tenure with the City. The program has always been discretionary for the City Commission to consider annually. For 2017, I am recommending a modest adjustment in this program to reduce the payment of \$48 per year to \$40 per year, approximately a 16.6% reduction. Also, I am recommending discontinuance of the program for those employees beginning employment after January 1, 2017. The reduction in the program results in a nearly \$87,000 savings overall, with \$57,000 of the savings in the General Fund.

Contributions to employee healthcare from all City funds will increase a total of \$979,000 or 12%. An overall 12% increase in total employee contributions, through a combination of premium increases, increased deductibles, and plan design changes, are also planned for 2017. The healthcare plan will include increases to employee deductibles for 2017, but no further plan coverage changes are planned. I am thankful to Lori Carnahan, Human Resources Manager, and Michelle Spreer, Benefits Specialist, for their work in managing the employee healthcare program and I also appreciate the extensive work of the employee Healthcare Committee in reviewing plan status and making recommendations for the coming budget cycle.

City contributions to employee retirement are decreasing from the 2016 budget. The 2017 budget includes a decrease of \$552,678, or -17%, for contributions to the Kansas Public Employee Retirement System (KPERS) and a decrease of \$740,930, or -16%, for contributions to the Kansas Police and Fire Retirement System (KP&F). Though this is a budget decrease, the City is funding these retirement systems at the rates set by KPERS and KP&F.

<u>Unfunded Requests in this Recommended Budget</u>

The Commission received a number of requests for 2017 funding from City departments and advisory boards, economic development agencies, social service agencies, and other community groups. Many of these requests are included in this recommended budget, but some are not. Several new positions that were requested were unable to be accommodated within existing funding.

Department Unfunded Needs

There were many needs identified by City departments in their budget submittals for 2017 that were unable to be funded with existing resources. Similarly, there were a number of capital projects that were unable to be funded through the City's five-year Capital Improvement Plan. In some instances, existing department budget expenditures were reduced or entirely eliminated from the budget. These items are shown are the table below.

	Partially Funded, Unfunded, or	
Department	Reduced Budget Requests	Amount
City Attorney's Office	Adequate Security Measures	281,600
City Attorney's Office	Reduction of Contracted Legal Services	21,600
Fire/Med	6.0 additional FTEs	
Fire/Med	Replace 3 Vehicles	94000
Fire/Med	Station Security Video System	50000
Fire/Med	Concrete Replacement at Fire Med facilities	500,000
Fire/Med	Additional Contractuals and Commodities Expenditures	100,000
Fire/Med	Additional Building Maintenance	100,000
Human Resources	Additional Resources for Employee Relations Council	10,000
Human Resources	Reduction of Part-Time Temporary Salaries	4,000
Human Resources	Additional 1.0 FTE-Human Resources Specialist or Admin. III	
Human Resources	Additional 0.5 FTE-Admin. Position	
Human Resources	Reduction of Part-Time Temporary Salaries	8,000
Human Resources	Reduction of Printing/Publications/Advertising Budget	3,000
Information Technology	Additional Network Technician position	56,700
Information Technology	New Telecommunications/VoIP Specialist position	
Information Technology	New Administrative Support position	
Information Technology	Replace Server Room Halon Fire System	26,730
Information Technology	Reduction of Part-Time Temporary Salaries	17,000
Planning & Development		
Services	Reduction of Full-Time Position to Part-Time Position	38,970
	Additional 10.0 Investigations FTEs-Police Sergeant (1),	
Police	Detective (6), Police Officer (2), Admin. Support (1)	1,054,357
Police	5 Vehicles for Additional Investigations Personnel (shown above)	168,500
	CIT Squad-4 positions requested, 3 positions funded (1 officer	
Police	will be reassigned)	74,553
Police	Vehicle Replacement-14 requested, 10 funded	112,000
Police	Reduction of Police Over Hire	100,000
Police	Reduction of Contractuals and Commodities Expenditures	168,700
Public Works	Increase Salt Funding	150,000
Public Works	Pavement Maintenance	360,000
Public Works	Fiber Improvements	110,000
Public Works	Equipment Replacements	500,000
Public Works	Facility Maintenance	500,000
Public Works	Pavement Markings and Cross Walks	130,000
Public Works	Video Detection Upgrades	200,000
Public Works	Cartgraph Software	60,000

Public Works	Improved Central Garage Facilities	
Public Works	Reclassify a Traffic Position for Fiber Tech	60,000
	Equipment and Vehicle Upgrades (5 vehicles, 4 pieces of	
Utilities	equipment)	364,000
	Unfunded CIP Projects	14,937,738
Total		-20,361,448
		20,217,448

Other Items Reduced to Balance Budget

In addition to the Department cuts outlined above, the following cuts were made to outside agency funding requests in order to balance the budget:

- Reduce Arts Center facilities maintenance request from \$100,000 to \$55,000- savings of \$45,000
- Remove the Reinvent Retirement funding for 2017- savings of \$40,000
- Reduce Bioscience Technology Business Center Incentive Fund request from \$75,000 to \$25,000 *savings of \$50,000*.

Social Service Agency Funding Allocations

The Social Service Funding Advisory Board reviewed the applications for 2017 social service agency and special alcohol funding. Recommended 2017 social service funding and special alcohol funding combined totals \$1.181 million, an amount that is roughly equivalent to the 2016 budgeted total. The Social Service Funding Advisory Board recommendations for how to allocate the funds assuming level funding for social service agencies are included in this recommended budget as follows:

Alcohol Funds	Budget 2016	Request 2017	2017 Request vs. 2016 Budget	2017 Recommended Budget (Social Service Funding Advisory Board Recommendations)	Fund	Mill Levy Needed to Fund Full Request
Ballard Community Services	\$13,210	\$20,000	51%	\$16,702	Special Alcohol Funds	0.004
Bert Nash WRAP Program	\$350,000	\$350,000	0%	\$321,815	Special Alcohol Funds	0.03
Big Brothers Big Sisters	\$8,710	\$10,000	15%	\$9,570	Special Alcohol Fund	
Boys and Girls Club	\$95,710	\$107,100	12%	\$98,372	Special Alcohol Fund	0.009
Communities in School	NA	\$15,000		\$-	Special Alcohol Funds	0.016
DCCCA First Step at Lake View	\$37,180	\$37,180	0%	\$37,180	Special Alcohol Fund	
DCCCA Lawrence Outpatient Treatment Services	\$93,534	\$93,534	0%	\$93,524	Special Alcohol Fund	
Douglas County Court Services	NA	\$57,756		\$-	Special Alcohol Funds	0.062
Health Care Access	NA	\$30,000		\$6,946	Special Alcohol Funds	0.025
Hearthstone	\$7,500	\$7,000	-7%	\$7,000	Special Alcohol Fund	
Heartland Community Health Center	\$30,000	\$30,000	0%	\$30,000	Special Alcohol Fund	
KU Leadership Involvement and Leadership Center	NA	\$25,000		\$-	Special Alcohol Fund	0.027
Van Go, Inc.	\$26,273	\$26,273	0%	\$26,273	Special Alcohol Fund	
Willow Domestic Violence Center	\$17,710	\$19,000	7%	\$18,618	Special Alcohol Fund	
Total:	\$679,827	\$827,843	22%	\$666,000		0.174

Non-Alcohol Funds	Budget 2016	Request 2017	2017 Request vs. 2016 Budget	2017 Recommended Budget(Social Service Funding Advisory Board Recommendations)	Fund	Mill Levy Needed to Fund Full Request
Bert Nash Community Mental Health Center	\$153,208	\$178,208	16%	\$143,970	General Fund	0.037
Big Brothers Big Sisters	\$17,580	\$26,000	48%	\$17,637	General Fund	0.009
Boys and Girls Club	\$119,328	\$148,800	25%	\$115,978	General Fund	0.035
Communities in Schools	\$2,280	\$10,000	339%	\$2,290	General Fund	0.008
Douglas County CASA	\$22,780	\$30,000	32%	\$21,520	General Fund	0.009
Douglas County Dental Clinic	\$15,000	\$15,000	0%	\$15,000	General Fund	
Health Care Access	\$24,410	\$26,800	10%	\$23,331	General Fund	0.004
Heartland Community Health Center	NA	\$60,000		\$31,167	General Fund	0.031
Housing and Credit Counseling	\$15,580	\$17,100	10%	\$15,650	General Fund	0.002
Just Food of Douglas County	NA	\$27,200		\$5,000	General Fund	0.024
Lawrence Community Food Alliance	\$6,830	\$15,000	120%	\$5,748	General Fund	0.01
Salvation Army of Douglas County-Bus Passes	NA	\$8,000		\$2,375	General Fund	0.006
Salvation Army of Douglas County-Pathway of Hope	NA	\$15,000		\$5,083	General Fund	0.011
Sexual Trauma and Abuse Care Center	\$8,200	\$8,200	0%	\$8,200	General Fund	
Shelter, Inc.	\$29,150	\$32,000	10%	\$28,575	General Fund	0.004
Success by 6 Coalition of Douglas County	\$25,050	\$55,000	120%	\$25,033	General Fund	0.032
TFI Family Services	\$6,380	\$9,000	41%	\$6,503	General Fund	0.003
The Willow Domestic Violence Center-Work Clothes	\$3,640	\$2,500	-31%	\$2,500	General Fund	
The Willow Domestic Violence Center-Outreach	\$5,470	\$5,500	1%	\$5,500	General Fund	
Van Go, Inc.	\$31,890	\$31,890	0%	\$29,460	General Fund	0.003
Warm Hearts	\$5,470	\$5,470	0%	\$4,480	General Fund	0.001
Total:	\$492,246	\$726,668	48%	\$515,000		0.227

Other Outside Agency and City Advisory Board Funding

The proposed 2017 budget also includes other funding for various outside agencies, and City boards.

Other Outside Agency Budget Requests	Budget 2016	Request 2017	2017 Request vs. 2016 Budget	2017 Recommended Budget	Fund	Mill Levy Needed to Fund Full Request
Bioscience and Technology Business Center (BTBC)	\$200,000	\$200,000	0%	\$200,000	General Fund	
BTBC-Economic Development Incentive Fund	NA	\$75,000		\$25,000	General Fund	0.054
BTBC-Incubator	\$75,000	\$75,000	0%	\$75,000	General Fund	
Destination Management Inc. (DMI)	\$90,000	\$30,000	-67%	\$30,000	Guest Tax Fund	
Douglas County Health Department	\$671,401	\$713,343	6%	\$671,401	General Fund	0.045
Douglas County Senior Services RelNVENT	\$47,500	\$47,500	0%	\$7,500	General Fund	0.043
Douglas County Special Olympics	\$250	\$500	100%	\$500	Special Recreation Fund	
Downtown Lawrence Inc.	\$49,000	\$49,000	0%	\$49,000	General Fund/ Guest Tax Fund	
eXplore Lawrence	\$880,000	\$990,000	12.50%	\$990,000	Guest Tax Fund	
K-10 Connector	\$120,000	\$327,800	173%	\$120,000	Transit Fund	0.223
KU Small Business Development Center	\$20,000	\$20,000	0%	\$20,000	General Fund	
Lawrence Alliance	\$4,000	\$4,000	0%	\$4,000	Special Recreation Fund	

Other Outside Agency Budget Requests (cont.)	Budget 2016	Request 2017	2017 Request vs. 2016 Budget	2017 Recommended Budget	Fund	Mill Levy Needed to Fund Full Request
Lawrence Arts Center Facilities Maintenance	\$110,000	\$156,343	42%	\$55,000	General Fund	0.109
Lawrence Arts Center Scholarships	\$30,000	\$60,000	100%	\$30,000	Special Recreation Fund	0.032
Lawrence Chamber of Commerce	\$200,000	\$200,000	0%	\$200,000	General Fund	
Lawrence Children's Choir	\$8,200	\$5,000	-39%	\$5,000	Special Recreation Fund	
Lawrence Community Shelter Inc.	\$100,000	\$150,000	50%	\$100,000	General Fund	0.054
Lawrence Community Shelter Inc.	\$84,000	\$169,500	102%	\$84,000	Special Alcohol Fund	0.092
Lawrence Community Shelter Inc.	\$15,600	\$15,600	0%	\$15,600	Public Transportation Fund	
Lawrence Cultural Arts Commission	\$41,500	\$43,820	5.60%	\$41,500	Special Recreation Fund	0.002
Lawrence Humane Society	\$360,000	\$360,000	0%	\$360,000	General Fund	
Lawrence Public Library	\$3,750,000	\$4,050,000	8%	\$3,763,542	Library Fund	0.308
Peaslee Center-Growth	NA	\$50,000		25,000	General Fund	0.027
Peaslee Center-Technical Training Center	\$100,000	\$145,105	45%	\$125,000	General Fund	0.022
Ryan Gray Playground	NA	\$25,000		\$15,000	Special Recreation Fund	0.011
Sister Cities Advisory Board	\$8,000	\$8,000	0%	\$8,000	Guest Tax Fund	
Watkins Museum	\$30,000	\$40,000	33%	\$40,000	Guest Tax Fund	
Total	\$6,994,451	\$8,010,511	15%	\$7,060,043		1.021

Library Fund

The Library has requested \$4,050,000 in funding in 2017. The 2017 recommended budget includes \$3,763,542, which is the amount projected to be generated from the current mill levy and existing fund balance. The fund balance for the Library Fund will be essentially depleted. Funding the Library at its requested level would require a 0.31 property tax mill levy adjustment.

Guest Tax Fund

eXplore Lawrence (Convention & Visitors' Bureau) has requested \$990,000 in funding from guest tax to conduct its marketing and promotion of Lawrence as a destination. The fund also includes \$30,000 for Destination Management, Inc. (DMI) for Freedom's Frontier National Heritage Area. Guest Tax funds will also be used to fund \$150,000 in special events grants, \$71,500 for a Communications Specialist position which will jointly support the city's outreach and marketing efforts as well as support those functions of the convention and tourism bureau, and support the second year of a \$150,000 commitment to the Junior Olympic event to be held in the summer of 2017. The Guest Tax will also support the Sister Cities program, and the final year of a commitment to the Watkins Museum's third floor core permanent exhibit on the history of Lawrence and Douglas County. Other items of note include funding for \$150,000 of debt service for Sports Pavilion Lawrence and \$95,000 in debt service for the Carnegie Building project.

Transit Fund

The 2017 transit budget includes continued support for transit operations and activities. Funding of up to \$4 million toward a new transit hub has been earmarked from proceeds from the transit sales taxes, pending the grant application for a joint parking/transit center facility with the University of Kansas. The fund also includes funding 30-minute service on two additional routes, bringing 6 of 11 city funded routes to this improved level of service. Capital outlay also includes funding for additional buses and amenities.

In 2015 and 2016, the City Commission authorized the payments of \$120,000 for the City share of the Johnson County Transit-operated K-10 Connector. The recommended 2017 budget includes \$120,000 as a continued local contribution to this service. While this amount is less than what has been requested by Johnson County Transit to support the service, it attempts to strike a balance between assisting with funding for the service and keeping local route needs a priority, which is the suggestion of the city's Public Transit Advisory Committee. It is unknown at this point what potential impact keeping this contribution level may create and we will continue to be in contact with Johnson County Transit on the issue.

Recreation Fund

The Recreation Fund provides funding for a broad cross-section of recreation programs and services that meet the needs of the citizens of Lawrence. The division is directly responsible for staffing, scheduling, operating and programming of four recreation centers, two historic buildings, four swimming facilities, a nature center and lake, softball, baseball, soccer, football complexes and a wide variety of multipurpose play areas. Additionally, this fund also provides maintenance funding for two our biggest operations, which are the four aquatic facilities and Sports Pavilion Lawrence at Rock Chalk Park. This account is funded primarily by user fees as well as through a transfer from the City's share of the countywide sales tax, which is recommended to be increased slightly in 2017.

Special Recreation Fund

The Special Recreation Fund provides funding for various recreation activities. Additionally, funding is provided for scholarships for the Lawrence Arts Center, the Lawrence Alliance which organizes the community's Festival of Cultures, and the Lawrence Cultural Arts Commission (LCAC) and its programs, such as the Outdoor Downtown Sculpture Exhibition, Phoenix Awards and community art grant program.

Water and Wastewater Fund

In 2013, the City Commission adopted new Master Plans for the Water and Wastewater Utilities along with the 2013-2017 Capital Improvement Program. These plans outline the capital projects necessary to provide the City with a safe and reliable system with sufficient capacity to serve our community into the future, including a substantial commitment to repair and maintain existing facilities. The multi-year plan included construction of a new Wastewater Treatment Plant, which was approved in 2015 and expected to be operational in early 2018. The plan also accompanied a five year rate plan to provide continued funding for reinvestment in the utility infrastructure. Rate adjustments to fund 2016 and 2017 operations and capital improvements were approved by the City Commission during 2016. For typical residential customer usage of 4,000 gallons water and sewer, the 2017 rates represent a \$4.40 total annual monthly cost increase (or 7.4% increase) between adopted 2016 and 2017 rates.

Parking Fund

The Parking Fund continues to experience growth in expenditures while revenues remain fairly flat. Beginning in 2016, expenditures and staffing related to beautification and numerous amenities specific to downtown were moved from the Parking Fund to the Guest Tax Fund, reducing on-going expenditures in this fund. 2017 also includes a \$150,000 payment toward debt related to the Vermont Street parking garage. Staff recommends discussions this upcoming year related to the parking system, including a discussion about modernization through technology.

Capital Improvement Reserve Fund

The Capital Improvement Reserve Fund is slated to cover the funding for the annual vehicle replacement program, at \$500,000. It should be noted that by the end of 2017, the Capital Improvement Reserve Fund will essentially be depleted.

Debt Service Fund

In 2017, the Debt Service Fund budget includes a \$2.5 million reduction in the debt service fund reserves, however that is based on future debt that will be paid off in the near future and is balanced with the requirements of the City's CIP. It should be noted that while the City maintains debt capacity, that capacity is tempered by the need to maintain adequate reserves in the Debt Service Fund in order to protect the City's bond rating. This is discussed in more detail in the next section of the transmittal.

A Note about Fund Balances

It is important for the City to maintain appropriate fund balances in its operating funds. Fund balance is key to having the flexibility to continue operations if revenues decrease unexpectedly, or if additional operations are required unexpectedly. In today's climate, funding from state and federal levels is subject to immediate rescission and also unfunded mandates from these other levels of government are realities. Appropriate fund balances also play a major role in the City's credit rating, which determines the rates at which it can issue debt. Differences in interest rates as a result can mean hundreds of thousands, or even millions in additional costs. Moody's, one of the largest municipal credit rating agencies, derives a credit score from financial and demographic information on the city. Thirty percent (30%) of that score is based on the City's finances, and in particular four major areas (% related weighting of the rating score):

10% = Fund Balance

05% = 5-Year change in Fund Balance

10% = Cash Balance

05% = 5-Year change in fund balance

In its publication "Rating Methodology of US Local Government General Obligation debt", Moody's states:

"Fund balance describes the net financial resources available to an entity in the short term. The input for this factor isn't simply General Fund balance; we include all reserves that our analysis finds is available for operating purposes. The specific funds that will be included will vary by credit, although almost all will include at least the General Fund unassigned plus assigned fund balance. The fund balance communicates valuable information about both the past and the future. The existing balance depicts the cumulative effects of the local government's financial history. It also identifies the liquid resources available to fund unforeseen contingencies as well as likely future liabilities. The strength of a given level of fund balance varies depending on the particular local government and its respective operating environment. Larger balances may be warranted if budgeted revenues are economically sensitive and therefore not easily forecasted, or to offset risk associated with tax base concentration, unsettled labor contracts, atypical natural disaster risk, and pending litigation. Alternately, municipalities with substantial revenue-raising flexibility may carry smaller balances without detracting from their credit strength; this weakness is offset by their ability to generate additional resources when necessary. We include both restricted and unrestricted fund balance unless there is reason to believe the restricted portions are not usable for operating purposes."

In its June rating report for the City of Lawrence, Moody's specifically notes that material declines in reserve levels is one factor that could lead to a downgrade in credit rating.

2017-2021 Capital Improvement Program

The 2017 Capital Improvement Program (CIP) process was significantly revamped from prior years. Rather than simply a general obligation debt funding plan, the CIP was expanded to include all capital projects \$75,000 and with a life expectancy of at least 5 years, to be funded from any source or combination of sources. The projects were reviewed and scored by the City's management team staff using a priority matrix.

Prior to discussing projects recommended for funding, it should be noted that the CIP process yielded a significant number of unfunded projects, which despite their merits did not rise to the priority level given the funding available. The total of unfunded projects for 2017 reached approximately \$15 million, with the 5 year total reaching nearly \$100 million of unfunded projects.

The 2017 recommended CIP projects are those that by virtue of priority and need, are recommended for inclusion in the 2017 budget. Included for funding are approximately \$78 million in projects, with a significant emphasis on infrastructure reinvestment in the City's water and wastewater systems, street and facility maintenance, and operational equipment and vehicles. Highlights of the 2017 recommended projects include:

Public Safety

<u>Fire Station No. 1/Senior Center Rehabilitation (8th & Kentucky):</u> \$6 million in funding is included in the budget, with \$5.48 million from general obligation bonds and \$520,000 planned from intergovernmental sources to complete the upgrades at this facility, to include expansion of the bunk room and other operational areas, and maintenance to the exterior of the building, along with HVAC improvements.

<u>Fire/Medical Projects:</u> \$350,000 is included in 2017 and 2018 to replace the training burn tower. \$719,000 in general obligation debt is planned for emergency vehicle traffic signal preemption systems, and \$50,000 from the equipment reserve fund is planned for the replacement of an air compressor for self-contained breathing apparatus at Fire Station No. 1.

<u>Police Equipment:</u> \$672,100 is included in 2017 for mobile data computer replacements, \$392,000 for police vehicle replacements, and \$95,000 for a crime scene scanner.

Police Facility Design: \$1.5 million is included in the 2017 budget for the design of a police facility.

Infrastructure

<u>Street Maintenance:</u> The 2017 recommended Capital Improvement Budget includes a total of \$3.84 million for residential street maintenance, contract milling for in-house pavement rehabilitation, and the State of Kansas connecting links program (KLINK). An additional \$8.3 million in funding, from a combination of the capital improvement reserve fund, infrastructure sales tax, and general obligation bonds, is included for major street projects, outlined as follows:

- Kasold Reconstruction- 6th Street to Bob Billings Parkway
- Wakarusa Drive Reconstruction- Inverness to 6th Street
- Queens Road Improvements- 6th Street to City Limits

It should be noted that the 19th Street Reconstruction Project from Harper to O'Connell, originally included in the draft CIP for 2017, has been moved to 2018.

<u>Public Works Equipment:</u> Approximately \$2 million is included in the 2017 budget to fund the city's vehicle replacement program, and other major equipment such as a street sweeper, three dump trucks, a rubber tire loader, video detection equipment and a skid-steer loader.

<u>Stormwater Improvements:</u> \$650,000 in stormwater funding is included in the 2017 to fund a storm sewer video inspection unit, 13th/Brookcreek Drainage Improvements, and stormwater culvert lining.

<u>Airport Improvements:</u> The 2017 budget includes \$80,500 for a city match of \$724,500 in Federal Aviation Administration funding for the construction of a wildlife fence at the Lawrence Municipal Airport. \$136,000 in funding is included to reconstruct the terminal apron.

<u>Utilities Projects and Equipment:</u> The 2017 budget includes \$29.3 million for the completion of the Wakarusa Wastewater Treatment Plant and conveyance corridor projects, and approximately \$12.9 million for the rehabilitation and replacement of water tanks, water lines, sewer infrastructure, pump stations, manholes and plant maintenance.

Affordable Housing

<u>Affordable Housing Initiatives:</u> \$300,000 is included in the 2017 budget for affordable housing initiatives to meet the demand for affordable housing investment in Lawrence. These funds could be available to leverage additional funding or for targeted projects. Future years funding is listed as \$300,000 in 2018 and \$350,000 per year in 2019-2021, for a total of \$1.65 million over the five year period. Staff believes that this funding is a start to address needs in this area, while balancing what the City can afford at this time.

Non-Motorized Transportation/Public Transit

<u>Bicycle Pedestrian Improvements:</u> The 2017 Plan includes \$450,000 for bicycle/pedestrian/ADA ramp improvements, \$100,000 for the sidewalk gap program, and \$200,000 for traffic calming.

<u>Multi-Modal Transit Center:</u> The 2017 Plan includes up to \$4 million from the City towards a \$28 million project with the University of Kansas to construct a transit center and parking garage on the University of Kansas campus. This project is pending while awaiting word on the status of the grant application.

<u>Transit Shelters and Amenities:</u> The 2017 budget includes \$150,000 in additional transit shelter and amenity funding to enhance the public transit system for riders.

<u>Fixed Route Transit Buses:</u> The 2017 budget includes \$1.5 million in funding for bus replacements for the transit system.

Other

<u>Parks and Recreation Projects:</u> \$700,000 is included in the 2017 budget for general maintenance and repairs for parks and recreation facilities. \$330,000 is included for the replacement of HVAC units at the Indoor Aquatic Center. \$120,000 is included to install additional ADA compliant restroom facilities at the Youth Sports Complex. \$75,000 is included for downtown brick paver replacement. \$500,000 is included to upgrade facilities at the Eagle Bend Golf Course, to be paid though golf revenues. \$75,000 is budgeted to install a trail to connect 29th Street to Haskell, and \$85,000 is included to replace a bus for the recreation division.

<u>One Stop Shop:</u> \$30,000 toward the creation of a one-stop shop for the Planning & Development Services function is included in the 2017 budget. This will enable staff to evaluate opportunities to consolidate operations and improve customer service.

Other Projects: Other projects in the 2017 CIP include:

- Downtown Canopy Lighting Sidewalk & Roofing (\$350,000 from General Obligation Debt)
- Community Health Boiler (\$112,500 from General Obligation Debt)/Chiller (\$162,500 from General Obligation Debt)/Building Stabilization (\$37,500 from General Obligation Debt)
- Solid Waste vehicles—automated side load refuse truck, dual purpose front load and automated side load refuse truck, rear load refuse truck, roll-off container truck replacement (\$800,500 from solid waste fund)
- Solid waste facility on Kresge (\$2,700,000 from solid waste fund)
- Parking garage pay stations (\$99,000 from public parking)
- Parking garage assessments/maintenance (\$150,000 from public parking)
- Roof replacement at Fire/Medical Station #3 (\$140,000 from General Obligation Debt)
- Roof and Drainage Maintenance for Fire/Medical (\$90,000 from General Obligation Debt)

Conclusion

My recommended budget for 2017 emphasizes prioritization of City Commission goal areas, while continuing support of core city services and facilities. While the budget may not be able to fund everything that may be desired by the community, it strikes an appropriate balance between

addressing important needs and priorities and what the community is able to afford. The budget also has been reorganized in order to enhance transparency and create context within which to make important priority decisions during a time of limited resources and moving forward into future years.

I want to thank the department directors for their work preparing their 2017 budget requests. I also want to thank our budget team- Bryan Kidney, Brandon McGuire, Casey Toomay, Diane Stoddard, and Danielle Buschkoetter for their efforts in managing a successful budget process. This group has worked many long hours to bring this budget forward to this stage. As always, we look forward to implementing the City Commission's priorities in 2017 and our upcoming discussions on strategic planning.

Next steps

The City Commission will consider setting the maximum mill levy for the budget public hearing notice publication at its July 19, 2016 meeting. From that point, the property tax mill levy can be reduced, but cannot be increased. The budget public hearing, first reading of the ordinance adopting the 2017 budget, and various first readings of ordinances establishing fees related to the 2017 budget, will be considered at the August 2, 2016 City Commission meeting. Second reading of the budget ordinances will be considered for final adoption on August 16, 2016.

Thomas M. Markua

Respectfully submitted,

Thomas M. Markus

City Manager