Masonic Temple - NRA

Project Summary	
Capital Investment in Plant:	\$800,000
Annual Local Expenditures by Firm:	\$1,575,000
Retained Jobs:	10
Average Wage per Retained Job:	\$25,000
Indirect Jobs Created:	1
Average Wage of Indirect Jobs:	\$51,651
Total New Households:	1
Discount Rate:	7.25%
Cost and Revenue Escalation:	1.00%
Number of Years Evaluated:	15
Incentives	
IRB Offered	No
Value of IRB Construction Sales Tax:	\$0
Tax Rebate:	95% declines over 15 years
Length of Tax Abatement/s:	15 Years

Site Infrastructure:

Loans/Grants:

Facility Construction:

Summary of Results

Other Incentives

Value of Tax Abatements, Total:

Value of All Incentives Offered:

Value of Incentives in Hourly Pay:

Value of All Incentives per Job per Year:

Value of Incentives per Dollar Invested:

Returns for Jurisdictions	Lawrence	Douglas County	USD 497	State of Kansas
Revenues	\$333,741	\$218,831	\$201,939	\$829,632
Costs	\$60,292	\$25,829	\$0	\$0
Revenue Stream, Pre-Incentives	\$273,449	\$193,002	\$201,939	\$829,632
Value of Incentives Offered	\$122,546	\$99,882	\$110,773	\$60,072
Revenue Stream with Incentives	\$150,903	\$93,120	\$91,166	\$769,560

\$345,274

\$48,000

\$393,274

\$2,622

\$1.26

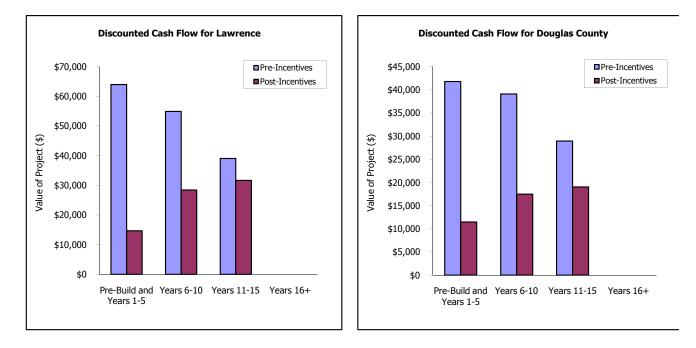
\$0.49

\$0

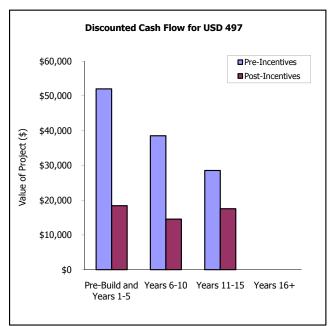
\$0

Returns for Jurisdictions, Discounted	Lawrence	Douglas County	USD 497	State of Kansas
Discount Rate	7.25%			
Discounted Cash Flow, Without Incentives	\$157,872	\$109,827	\$119,136	\$497,743
Benefit/Cost Ratio, Without Incentives	4.58	6.54	N/A	N/A
Discounted Cash Flow, With Incentives	\$74,733	\$47,993	\$50,559	\$460,554
Benefit/Cost Ratio, With Incentives	2.69	3.42	N/A	N/A

Masonic Temple - NRA



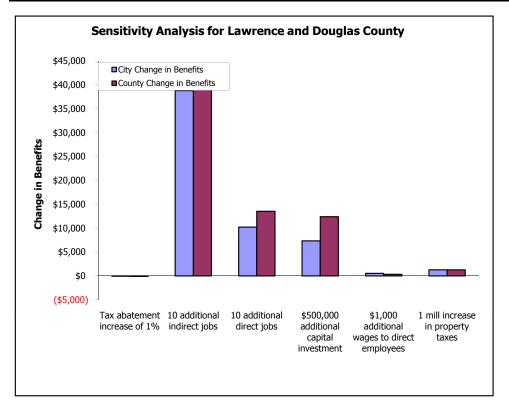
Graphs of Benefits and Costs by Time Period, with and Without Abatement



\$250,000 \$200,000 \$150,000 \$100,000 \$50,000 \$0 Pre-Build and Years 6-10 Years 11-15 Years 16+ Years 1-5

Discounted Cash Flow for Kansas

Sensitivity Analysis



APPENDIX 1: Annual Results (not Discounted)

	Lawi	rence			
Year	Revenues	Costs	Incentives	Net	Cumulative
Pre-Operation	\$0	\$0	(\$12,000)	(\$12,000)	(\$12,000)
1	\$27,718	(\$27,108)	(\$3,600)	(\$2,989)	(\$14,989)
2	\$22,116	(\$2,220)	(\$11,280)	\$8,616	(\$6,373)
3	\$22,337	(\$2,242)	(\$10,948)	\$9,147	\$2,774
4	\$22,561	(\$2,265)	(\$10,610)	\$9,686	\$12,460
5	\$22,786	(\$2,287)	(\$10,263)	\$10,236	\$22,696
6	\$23,014	(\$2,310)	(\$9,909)	\$10,795	\$33,491
7	\$21,224	(\$2,333)	(\$9,547)	\$9,344	\$42,834
8	\$20,757	(\$2,357)	(\$9,178)	\$9,222	\$52,057
9	\$20,964	(\$2,380)	(\$8,800)	\$9,784	\$61,840
10	\$21,174	(\$2,404)	(\$8,415)	\$10,355	\$72,196
11	\$21,386	(\$2,428)	(\$4,421)	\$14,537	\$86,732
12	\$21,599	(\$2,452)	(\$4,018)	\$15,129	\$101,861
13	\$21,815	(\$2,477)	(\$3,608)	\$15,731	\$117,592
14	\$22,034	(\$2,502)	(\$3,188)	\$16,344	\$133,936
15	\$22,254	(\$2,527)	(\$2,760)	\$16,967	\$150,903

Douglas County

Year	Revenues	Costs	Incentives	Net	Cumulative
Pre-Operation	\$0	\$0	\$0	\$0	\$0
1	\$15,073	(\$14,138)	\$0	\$936	\$936
2	\$13,632	(\$782)	(\$10,290)	\$2,559	\$3,495
3	\$13,768	(\$790)	(\$9,846)	\$3,132	\$6,627
4	\$13,906	(\$798)	(\$9,392)	\$3,716	\$10,343
5	\$14,045	(\$806)	(\$8,928)	\$4,311	\$14,654
6	\$14,185	(\$814)	(\$8,454)	\$4,918	\$19,571
7	\$14,327	(\$822)	(\$7,969)	\$5,536	\$25,107
8	\$14,470	(\$830)	(\$7,474)	\$6,166	\$31,274
9	\$14,615	(\$839)	(\$6,968)	\$6,809	\$38,082
10	\$14,761	(\$847)	(\$6,451)	\$7,463	\$45,545
11	\$14,909	(\$855)	(\$5,923)	\$8,130	\$53,675
12	\$15,058	(\$864)	(\$5,384)	\$8,810	\$62,485
13	\$15,208	(\$873)	(\$4,834)	\$9,502	\$71,987
14	\$15,360	(\$881)	(\$4,272)	\$10,207	\$82,194
15	\$15,514	(\$890)	(\$3,698)	\$10,926	\$93,120

	USD 4	197			
Year	Revenues	Costs	Incentives	Net	Cumulative
Pre-Operation	\$0	\$0	\$0	\$0	\$0
1	\$12,545	\$0	\$0	\$12,545	\$12,545
2	\$12,671	\$0	(\$11,412)	\$1,259	\$13,804
3	\$12,797	\$0	(\$10,920)	\$1,878	\$15,682
4	\$12,925	\$0	(\$10,416)	\$2,509	\$18,191
5	\$13,055	\$0	(\$9,901)	\$3,153	\$21,344
6	\$13,185	\$0	(\$9,375)	\$3,810	\$25,154
7	\$13,317	\$0	(\$8,838)	\$4,479	\$29,633
8	\$13,450	\$0	(\$8,289)	\$5,162	\$34,795
9	\$13,585	\$0	(\$7,728)	\$5,857	\$40,652
10	\$13,721	\$0	(\$7,154)	\$6,566	\$47,218
11	\$13,858	\$0	(\$6,569)	\$7,289	\$54,507
12	\$13,996	\$0	(\$5,971)	\$8,025	\$62,532
13	\$14,136	\$0	(\$5,361)	\$8,775	\$71,307
14	\$14,278	\$0	(\$4,738)	\$9,540	\$80,847
15	\$14,420	\$0	(\$4,101)	\$10,319	\$91,166
	State of k	lancac			
Year	Revenues	Costs	Incentives	Net	Cumulative
Pre-Operation	\$0	\$0	\$0	\$0	\$0
1	\$74,260	\$0	\$0	\$74,260	\$74,260
2	\$50,535	\$0	(\$6,189)	\$44,346	\$118,607
3	\$51,041	\$0	(\$5,922)	\$45,119	\$163,725
4	\$51,551	\$0	(\$5,649)	\$45,902	\$209,628
5	\$52,067	\$0	(\$5,370)	\$46,697	\$256,325
6	\$52,587	\$0	(\$5,084)	\$47,503	\$303,828
7	\$53,113	\$0	(\$4,793)	\$48,320	\$352,148
8	\$53,644	\$0	(\$4,495)	\$49,149	\$401,297
9	\$54,181	\$0	(\$4,191)	\$49,990	\$451,287
10	\$54,722	\$0	(\$3,880)	\$50,843	\$502,130
11	\$55,270	\$0	(\$3,562)	\$51,707	\$553,837
12	\$55,822	\$0	(\$3,238)	\$52,584	\$606,421
13	\$56,381	\$0	(\$2,907)	\$53,473	\$659,895
14	\$56,944	\$0	(\$2,569)	\$54,375	\$714,270
15	\$57,514	\$0	(\$2,224)	\$55,290	\$769,560
	. ,			. ,	

Masonic Temple - NRA

APPENDIX 2: Annual Results (Discounted)

	Lawrence				
	Discounted	Discounted	Discounted		
Year	Revenues	Costs	Incentives	Net	Cumulative
Pre-Operation	\$0	\$0	(\$12,000)	(\$12,000)	(\$12,000)
1	\$25,844	(\$25,274)	(\$3,357)	(\$2,787)	(\$14,787)
2	\$19,226	(\$1,930)	(\$9,806)	\$7,490	(\$7,297)
3	\$18,105	(\$1,817)	(\$8,874)	\$7,413	\$117
4	\$17,049	(\$1,711)	(\$8,018)	\$7,320	\$7,437
5	\$16,055	(\$1,612)	(\$7,231)	\$7,212	\$14,649
6	\$15,119	(\$1,518)	(\$6,510)	\$7,091	\$21,740
7	\$13,000	(\$1,429)	(\$5,848)	\$5,723	\$27,463
8	\$11,854	(\$1,346)	(\$5,241)	\$5,266	\$32,729
9	\$11,162	(\$1,267)	(\$4,686)	\$5,209	\$37,939
10	\$10,511	(\$1,193)	(\$4,177)	\$5,141	\$43,079
11	\$9,899	(\$1,124)	(\$2,046)	\$6,729	\$49,808
12	\$9,321	(\$1,058)	(\$1,734)	\$6,529	\$56,337
13	\$8,778	(\$997)	(\$1,452)	\$6,330	\$62,666
14	\$8,266	(\$938)	(\$1,196)	\$6,131	\$68,798
15	\$7,784	(\$884)	(\$965)	\$5,935	\$74,733

Douglas	County			
Discounted	Discounted	Discounted		
Revenues	Costs	Incentives	Net	Cumulative
\$0	\$0	\$0	\$0	\$0
\$14,054	(\$13,181)	\$0	\$872	\$872
\$11,850	(\$680)	(\$8,945)	\$2,225	\$3,097
\$11,159	(\$640)	(\$7,980)	\$2,539	\$5,636
\$10,508	(\$603)	(\$7,097)	\$2,808	\$8,444
\$9,896	(\$568)	(\$6,290)	\$3,037	\$11,481
\$9,319	(\$535)	(\$5,553)	\$3,231	\$14,712
\$8,775	(\$504)	(\$4,881)	\$3,391	\$18,102
\$8,264	(\$474)	(\$4,268)	\$3,521	\$21,624
\$7,782	(\$446)	(\$3,710)	\$3,625	\$25,249
\$7,328	(\$420)	(\$3,203)	\$3,705	\$28,954
\$6,901	(\$396)	(\$2,742)	\$3,763	\$32,717
\$6,498	(\$373)	(\$2,324)	\$3,802	\$36,519
\$6,119	(\$351)	(\$1,945)	\$3,823	\$40,342
\$5,763	(\$331)	(\$1,603)	\$3,829	\$44,171
\$5,426	(\$311)	(\$1,294)	\$3,822	\$47,993
	Discounted Revenues \$0 \$14,054 \$11,159 \$10,508 \$9,896 \$9,319 \$8,775 \$8,264 \$7,328 \$6,901 \$6,498 \$6,119 \$5,763	RevenuesCosts\$0\$0\$14,054(\$13,181)\$11,850(\$680)\$11,159(\$640)\$10,508(\$603)\$9,896(\$568)\$9,319(\$535)\$8,775(\$504)\$8,264(\$474)\$7,782(\$446)\$7,328(\$420)\$6,901(\$396)\$6,498(\$373)\$6,119(\$351)\$5,763(\$331)	Discounted RevenuesDiscounted CostsDiscounted Incentives\$0\$0\$0\$14,054(\$13,181)\$0\$11,850(\$680)(\$8,945)\$11,159(\$640)(\$7,980)\$10,508(\$603)(\$7,097)\$9,896(\$568)(\$6,290)\$9,319(\$535)(\$5,553)\$8,775(\$504)(\$4,881)\$8,264(\$474)(\$4,268)\$7,782(\$446)(\$3,710)\$7,328(\$420)(\$3,203)\$6,901(\$396)(\$2,742)\$6,498(\$373)(\$2,324)\$6,119(\$351)(\$1,945)\$5,763(\$331)(\$1,603)	Discounted RevenuesDiscounted CostsDiscounted IncentivesNet\$0\$0\$0\$0\$14,054(\$13,181)\$0\$872\$11,850(\$680)(\$8,945)\$2,225\$11,159(\$640)(\$7,980)\$2,539\$10,508(\$603)(\$7,097)\$2,808\$9,896(\$568)(\$6,290)\$3,037\$9,319(\$535)(\$5,553)\$3,231\$8,775(\$504)(\$4,881)\$3,391\$8,264(\$474)(\$4,268)\$3,521\$7,782(\$446)(\$3,710)\$3,625\$7,328(\$420)(\$3,203)\$3,705\$6,901(\$396)(\$2,742)\$3,802\$6,498(\$373)(\$2,324)\$3,802\$6,119(\$351)(\$1,945)\$3,823\$5,763(\$331)(\$1,603)\$3,829

APPENDIX 2: Annual Results (Discounted) (Continued)

12

13

14

15

\$24,090

\$22,686

\$21,363

\$20,117

	USD 4	97			
	Discounted	Discounted	Discounted		
Year	Revenues	Costs	Incentives	Net	Cumulative
Pre-Operation	\$0	\$0	\$0	\$0	\$0
1	\$11,697	\$0	\$0	\$11,697	\$11,697
2	\$11,015	\$0	(\$9,921)	\$1,094	\$12,791
3	\$10,372	\$0	(\$8,850)	\$1,522	\$14,313
4	\$9,768	\$0	(\$7,871)	\$1,896	\$16,209
5	\$9,198	\$0	(\$6,976)	\$2,222	\$18,431
6	\$8,662	\$0	(\$6,159)	\$2,503	\$20,934
7	\$8,157	\$0	(\$5,413)	\$2,743	\$23,677
8	\$7,681	\$0	(\$4,733)	\$2,948	\$26,625
9	\$7,233	\$0	(\$4,115)	\$3,119	\$29,743
10	\$6,811	\$0	(\$3,552)	\$3,260	\$33,003
11	\$6,414	\$0	(\$3,041)	\$3,374	\$36,377
12	\$6,040	\$0	(\$2,577)	\$3,463	\$39,840
13	\$5,688	\$0	(\$2,157)	\$3,531	\$43,371
14	\$5,356	\$0	(\$1,777)	\$3,579	\$46,950
15	\$5,044	\$0	(\$1,435)	\$3,609	\$50,559
	<i>State of K</i> Discounted	<i>ansas</i> Discounted	Discounted		
Year	Revenues	Costs	Incentives	Net	Cumulative
Pre-Operation	\$0	\$0	\$0	\$0	\$0
1	\$69,238	\$0	\$0	\$69,238	\$69,238
2	\$43,931	\$0	(\$5,380)	\$38,551	\$107,788
3	\$41,369	\$0	(\$4,800)	\$36,569	\$144,358
4	\$38,957	\$0	(\$4,269)	\$34,688	\$179,046
5	\$36,685	\$0	(\$3,783)	\$32,902	\$211,947
6	\$34,546	\$0	(\$3,340)	\$31,206	\$243,153
7	\$32,532	\$0	(\$2,936)	\$29,596	\$272,749
8	\$30,635	\$0	(\$2,567)	\$28,068	\$300,817
9	\$28,848	\$0	(\$2,231)	\$26,617	\$327,434
10	\$27,166	\$0	(\$1,926)	\$25,240	\$352,674
11	\$25,582	\$0	(\$1,649)	\$23,933	\$376,607
	. ,				

\$0

\$0

\$0

\$0

(\$1,397)

(\$1,170)

(\$964)

(\$778)

\$22,693

\$21,516

\$20,399

\$19,339

\$399,300

\$420,816

\$441,215

\$460,554